Enhanced Watershed Management Program

City of Los Angeles
City of Beverly Hills
City of Culver City
City of Santa Monica

County of Los Angeles
City of Inglewood
City of West Hollywood
Los Angeles County Rood Control
District





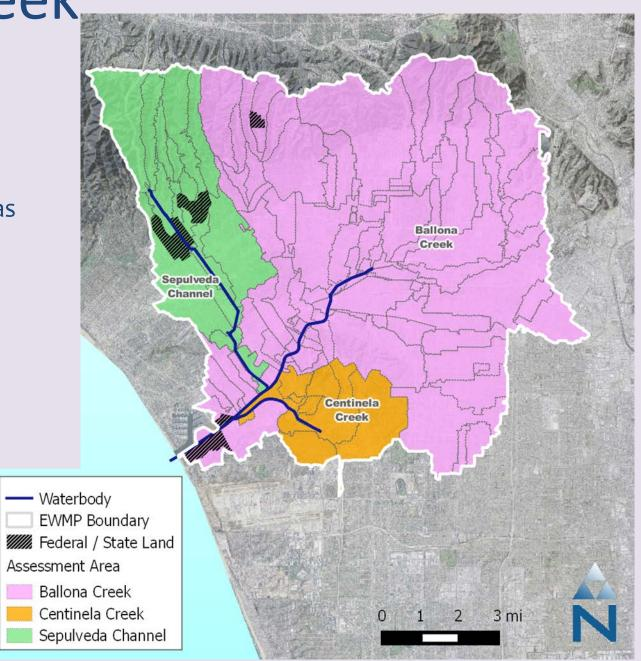
Presentation Overview

- EWMP Overview
- Early action project, LID Ordinances,
 and Green Street Policies
- Financial Strategy
- Stakeholder Outreach
- Environmental Review
- Briefing of Elected Officials




Ballona Creek Watershed

- 128 sq. miles
- Three Assessment Areas
 - Ballona Creek
 - Centinela Creek
 - Sepulveda Channel
- 115 subwatersheds
- Unique "recipe for compliance" for each subwatershed
- Standalone recipe for each jurisdiction



EWMP Elements Water Quality **Priorities** Monitoring, Watershed Assessment, Control Adaptive Measures Management **EWMP** Reasonable Compliance Assurance Schedule Analyses



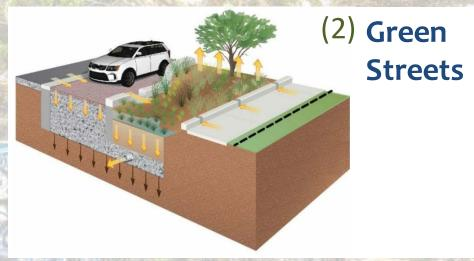


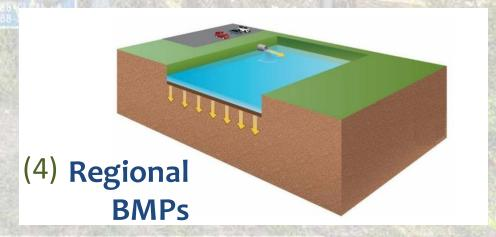
Watershed Control Measures

- Four primary categories of control measures:
- (1) Institutional BMPs e.g., Enhanced sweeping

(3) Low Impact Development







Regional BMPs

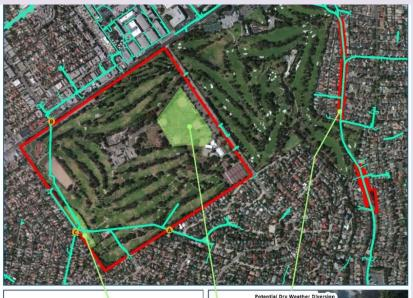
- Regional projects on public land are one of the most cost-effective options
- Over 400 parcels selected out of ~3500 screened
 - 26 very high
 - 42 high
 - 341 medium
- 68 regional projects selected
- Scheduling based on categories of Very High, High and Medium and on Compliance dates



10 Regional "Signature" Projects

Example: Rancho Park Golf Course & Cheviot Hills Recreation Center















Note: Currently a working version of concepts at project site. Ballona Creek Enhanced Watershed Management Plan BMP Site Investigation Rancho Park Golf Course



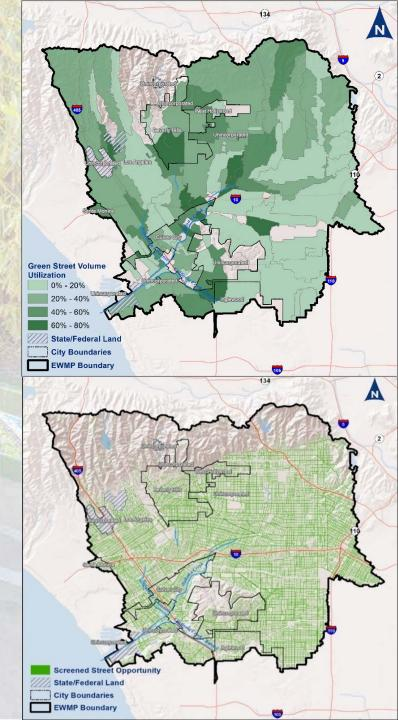
Green Streets

- Identified percent of streets for retrofit by subwatershed
- Identified right-of-way opportunities throughout watershed based on soils and slope
- Constitutes 17% of strategy



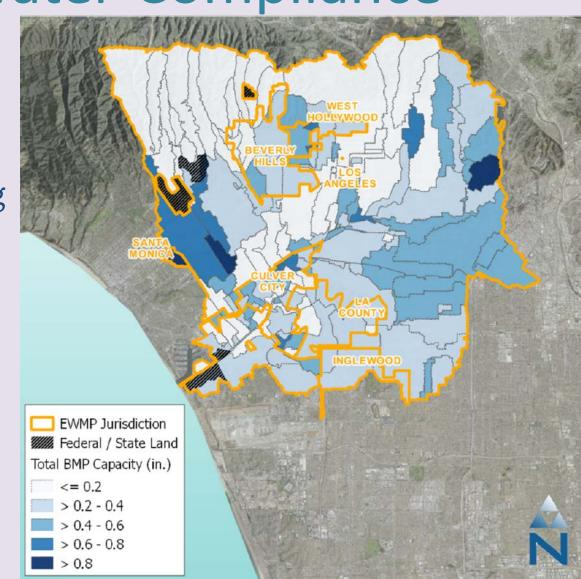


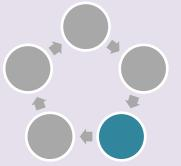






- RAA demonstrates compliance
- Utilizes Watershed
 Management Modeling
 System (WMMS)
- Consistent with RAA Guidelines
- Map shows control measure "density" by subwatershed





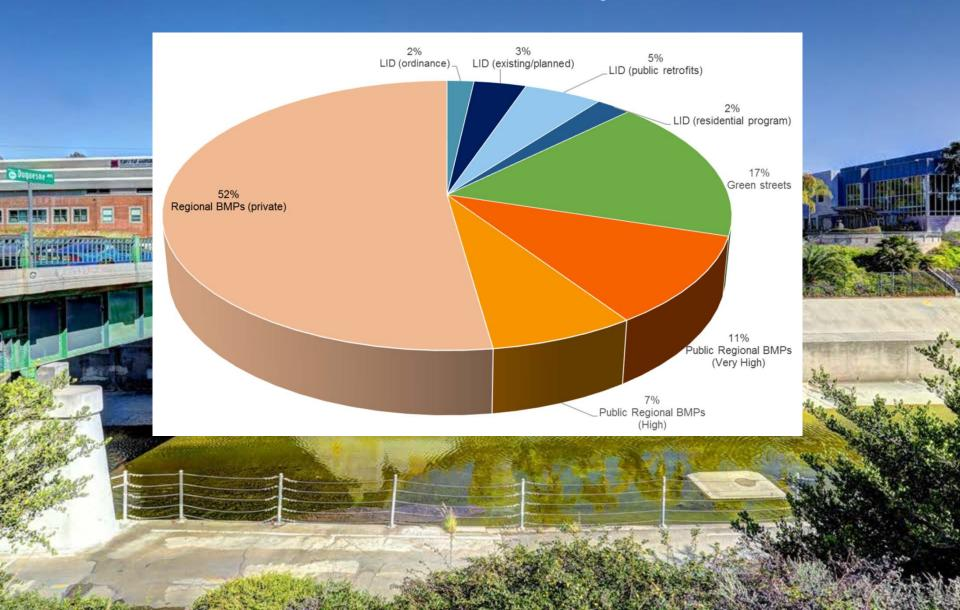
RAA- Recipe for Compliance



	COMPLIANCE TARGETS: MEASURABLE AND ENFORCEABLE BMP GOAL For For Metals Bacteria		EWMP IMPLEMENTATION PLAN: APPROACH TO ACHIEVE COMPLIANCE TARGETS, SUBJECT TO ADAPTIVE MANAGEMENT (BMP capacity expressed in units of acre-feet) For Metals Attainment by 2021 For Metals Attainment by 2021												
0	24-hour Volume 67 Managed (acre-ft) 750	Additional 24-hour G Volume to be 00 Managed (acre-ft) 17	% Load Reduction Critical Condition	Low-Impact Development			Streets	Regional BMPs			ξį				
Subwatershed ID				Ordinance	Planned LID	Public LID	Residential LID	Green Streets	Very High (public, owned)	High (public, owned)	Medium (public, non-owned)	Private	Total BMP Capacity (acre-ft)	Regional BMPs (private) Total BMP Capacity (acre-ft)	
102322	0.12	0.87	8%	0.03	0.06	0.00	0.11	0.00	0.00	0.00	0.00	0.00	0.2	0.87	1.1
102422	16.50	0.00	95%	0.22	0.60	0.23	0.37	3.81	0.00	0.11	0.00	7.19	12.5	0.00	12.5
102522	12.59	0.00	86%	0.06		0.06	0.01	0.01	0.00	0.37	0.00	2.51	3.0	0.00	3.0
102622	5.22	0.00	94%	0.04		0.00		0.00	0.00	0.01	0.00	4.08	4.1	0.00	4.1
102722	8.19	0.00	90%	0.09		0.70		0.58	0.00	0.00	0.00	4.96	6.3	0.00	6.3
102822	0.02	0.68	6%	0.05		0.00	0.00	0.00	0.00	0.00	0.00	0.00	0.0	0.68	0.7
Total	42.6	1.5	86%	0.5	0.7	1.0	0.5	4.4	0.0	0.5	0.0	18.7	26.3	1.5	27.8



Relative BMP Capacities



Stormwater Storage





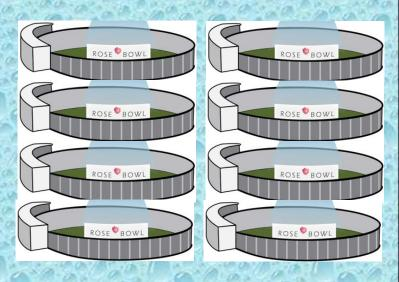
Rose Bowl Stadium

Seating Capacity:

92,542 fans Volume:

259 acre-feet





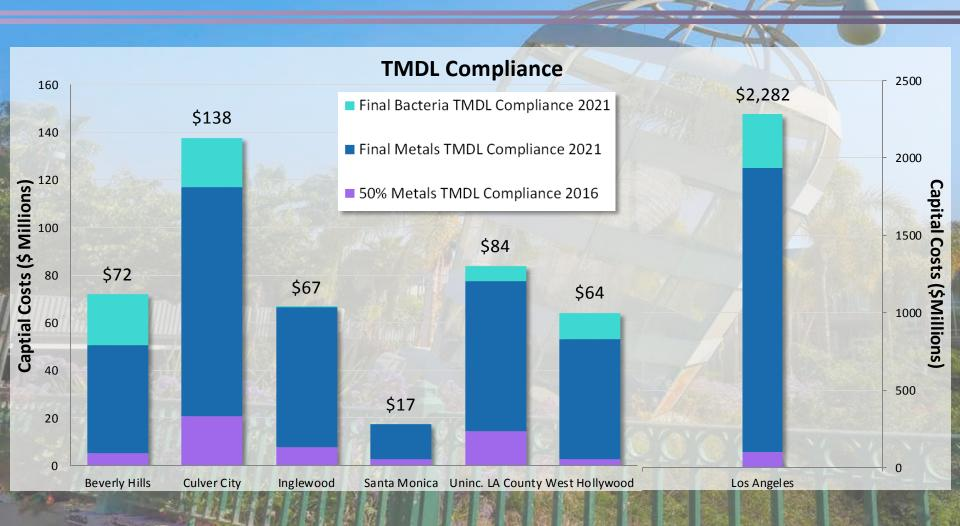
The volume of 8 stadiums!

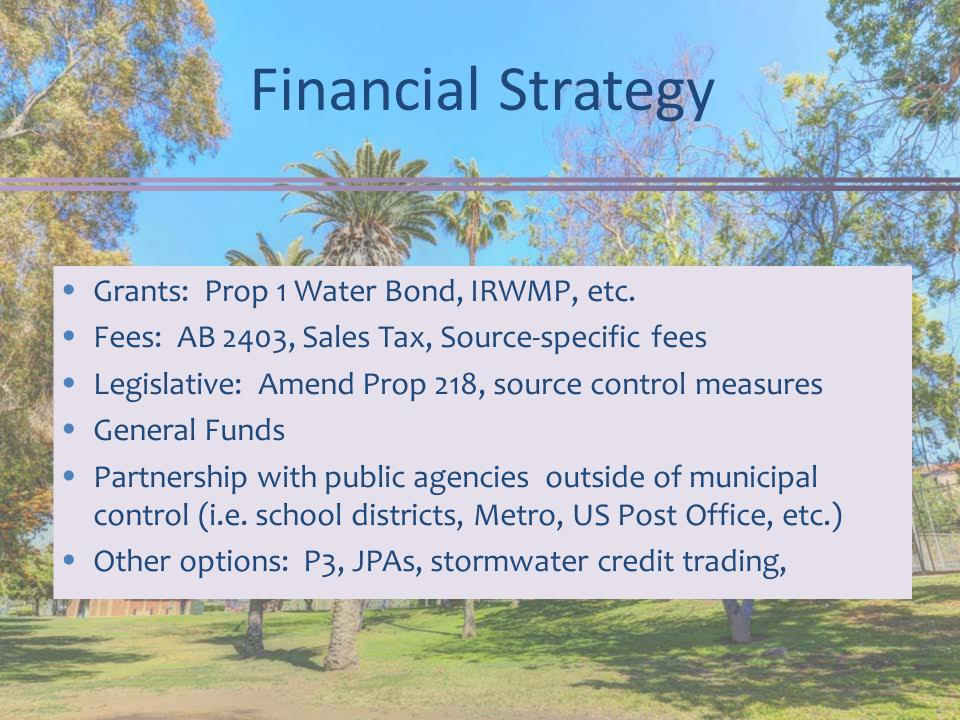
Equivalent to 6 billion gallons

Scheduling for Compliance



Implementation Co\$ts by Jurisdiction







Low Impact Development and Green Street Policy

Agency	LID Adoption Date	Green Street Policy Adoption Date
County	January 2009	July 2011
Los Angeles	October 2011	July 2011
Culver City	November 2014	November 2014
Beverly Hills	April 2013	June 2015
Inglewood	June 2015	(pending)
West Hollywood	June 2015	August 2013
Santa Monica	July 2010	July 2010

Early Action Project

Mar Vista Recreation Center Stormwater BMPs Phase 2

- Currently in design
- Completion by end of 2016











- Three large workshops at LA Zoo:
 - April 10, 2015,
 - March 19, 2015
 - November 20, 2014,
- Additional individual meetings



Briefing and Support of Elected Officials

- BC City Managers
 Meeting held May
 17, 2015
- EWMP Funding meeting held May 28, 2015



	Agency	Board/Council EWMP Submittal Approval Date
	County	May 26, 2015
1	Culver City	June 8, 2015
	West Hollywood	June 15, 2015
	Beverly Hills	June 16, 2015
	Los Angeles	June 16, 2015
	Inglewood	June 23, 2015

Questions?

Contact

- Huub Cox: <u>hubertus.cox@lacity.org</u>
- Susie Santilena: susie.santilena@lacity.org
- Ryan Thiha: ryan.thiha@lacity.org