# AHMANSON RANCH WELL No. 1

Photo Documentation of Sampling Procedure June 17, 2003 Ahmanson Well 1








#### Artesian Flow from Corroded Well




# Assembling the Sampler



## Single Sampler Assembled



# Two Samplers Assembled in Tandem



#### Vacuum Line Attached



#### Wire Line Attached



## Samplers Lowered by Wire



#### Van Containing Wire Line Equipment









#### Controlling & Monitoring Equipment



#### Depth Readout on Monitor



## **Retrieving Samplers**



# **Retrieving Samplers**





## Presubsampling Decon Rinse



## Lower Sampler Valve



## **Opening Lower Sampler Valve**



# Opening Upper Sampling Valve




# Collecting Subsamples





## Disassembly for Decon



## Disassembly for Decon



## **Deconning Sampler Parts**



## Filling for Equipment Blank



## Collecting Deeper Sample



# Lower & Upper Depth Samples

