#### **Ways to Participate**

Watch only: Visit video.calepa.ca.gov

#### **Submit a comment:**

Email <u>safer@waterboards.ca.gov</u> with subject "AGM Public Comment," and follow instructions in return email to join the meeting.



Technical or language interpretation assistance: <a href="mailto:safer@waterboards.ca.gov">safer@waterboards.ca.gov</a>




# **Meeting Logistics**

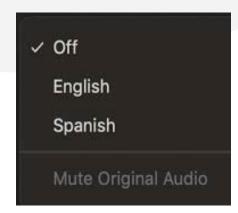


## Language Interpretation through Zoom

Click the Interpretation icon in your meeting controls

- Navigate to Language Channels
- You must select English or Spanish
- Mute Original Audio



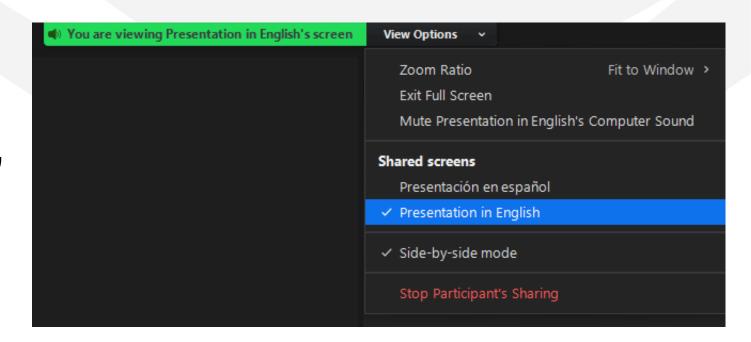


For technical assistance, email: SAFER@waterboards.ca.gov

#### **View Options on Zoom**

Click on View Options at the top of your screen and select:

- "Presentación en español"
   OR
- "Presentation in English"



For technical assistance, email: SAFER@waterboards.ca.gov

#### **Ways to Participate**

Watch only: Visit video.calepa.ca.gov

#### **Submit a comment:**

Email <u>safer@waterboards.ca.gov</u> with subject "AGM Public Comment," and follow instructions in return email to join the meeting.



Technical or language interpretation assistance: safer@waterboards.ca.gov



#### **Water Boards' Mission**

Preserve, enhance, and restore the quality of California's water resources and drinking water for the protection of the environment, public health, and all beneficial uses, and to ensure proper water resource allocation and efficient use, for the benefit of present and future generations.

#### **Meeting Agenda**

**2024 Needs Assessment Results Draft Priorities for the Fund Expenditure Plan SAFER Program Updates SAFER Advisory Group Members Announcements Public Comments** 

#### **Meeting Guidelines**

- Take breaks as needed
- Speak slowly
- Raise your hand for comments or questions
- Keep your comments concise and to the point
- For technical support:
   safer@waterboards.ca.gov



#### **Introductions and Warmer**

- Your name
- Your affiliation
- Your location
- Warmer: What are your plans for the Memorial Day Weekend?





## **Agenda**

- OVERVIEW OF NEEDS ASSESSMENT
- FAILING LIST CRITERIA UPDATES
- 3 RISK ASSESSMENTS
- COST ASSESSMENT & FUNDING GAP ANALYSIS
- 5 AFFORDABILITY ASSESSMENT



# Safe and Affordable **Drinking Water Fund**

Up to \$130 million per year through 2030.

The annual **Fund Expenditure** Plan prioritizes projects for funding, documents past and planned expenditures, and is "based on data and analysis drawn from the drinking water **Needs Assessment**" (Health and Safety Code §116769).



#### Needs Assessment and the SAFER Program



#### NEEDS ASSESSMENT

Identifies Failing &
At-Risk water
systems.
Quantifies interim &
long-term needs.



## SAFER ADVISORY GROUP

Uses the Needs
Assessment to
advise State Water
Board SAFER
Priorities.



#### SAFER FUND EXPENDITURE PLAN

Needs Assessment & SAFER Advisory Group inform funding priorities for the Fund.



# **COMMUNITY ENGAGEMENT**

Staff & technical assistance providers engage with Failing & At-Risk communities.



# ACHIEVE HUMAN RIGHT TO WATER

SAFER funding & technical assistance used to implement long-term solutions.

#### **Needs Assessment Components**

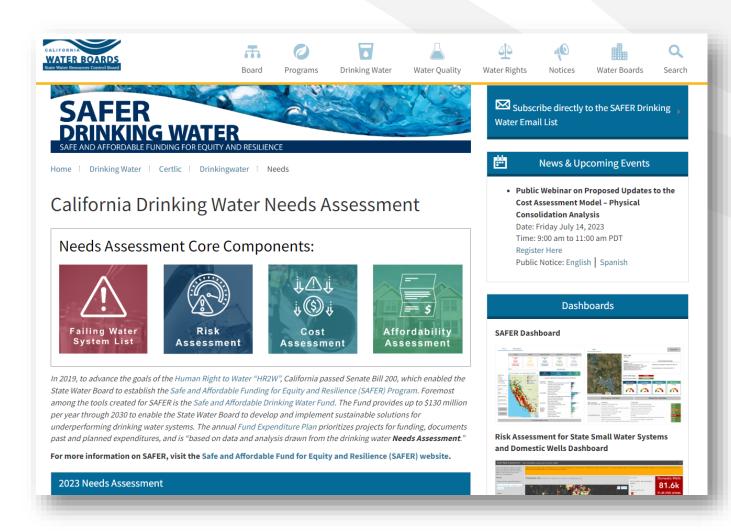








#### 2021 – 2023 Drinking Water Needs Assessment



#### Access reports online:

- 2021: bit.ly/SAFER-NA-Report-21
- 2022: bit.ly/SAFER-NA-Report-22
- 2023: bit.ly/SAFER-NA-Report-23

#### **Needs Assessment webpage:**

https://bit.ly/SAFER-NA

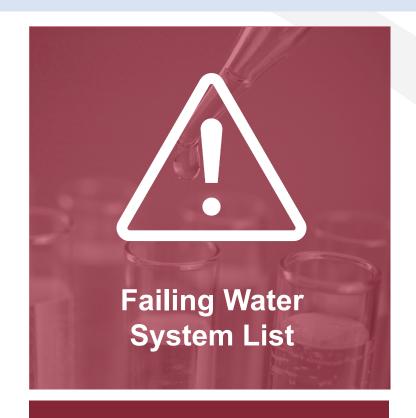
## **Needs Assessment Interested Parties Engagement**

NEEDS ASSESSMENT COMPONENTS	2019	2020	2021	2022	2023
Failing List		1	1	1	2
Risk Assessment: Public Water Systems	1	3	1	2	3
Risk Assessment: State Small Water Systems & Domestic Wells	1	4	2	2	3
Cost Assessment	3	2	2	3	5
Affordability Assessment		2	1	5	3

# **Failing List**



#### **Failing List Purpose**



Community Water Systems & K-12 Schools

Identify and assess failing water systems:

- Out of compliance
- Consistently out of compliance

Failing
Water Systems

At-risk water systems and domestic wells

Potentially at-risk water systems and domestic wells

Not at-risk water systems and domestic wells



# **Failing Water Systems**

State Water Board has been tracking failing water systems since **2017**.

There are currently 386 Failing systems.

Online dashboard: <a href="mailto:bit.ly/SAFER-Dashboard">bit.ly/SAFER-Dashboard</a>

## **Expanded Criteria for Failing Water Systems**

Criteria	Before 2021	2024
Primary Maximum Level Contaminant (MCL) Violation with an open Enforcement Action	Yes	Yes
Secondary MCL Violation with an open Enforcement Action	Yes	Yes
E. coli Violation with an open Enforcement Action	No	Yes
Treatment Technique (TT) Violations	Partially	Yes
Monitoring and Reporting Violations (MCL and TT)	No	Expanded
NEW: Source Capacity & Water Outage Violations with an open Enforcement Action	No	Yes

# Expanded Failing Criteria: Source Capacity & Water Outage Violations


Water systems with a violation and open enforcement action will be added to the Failing water system list.

Safe Drinking Water Information System Analyte Data Field Code	Violation Type Code	Description
C277	WW	Water system fails to have adequate source capacity.
C278	WW	Water system fails to have adequate source capacity due to curtailments.
C279	WW	Water system fails to have adequate pressure, leading to outage caused by drought.
C295	WW	Water system fails to have adequate pressure, leading to outage not related to drought.

Approximately 18 systems will be added to the Failing list with expanded criteria.

# Risk Assessments Public Water Systems, State Small Water Systems & Domestic Wells

#### Risk Assessment Purpose



- Identify "public water systems, community water systems, and state small water systems that may be at risk of failing to provide an adequate supply of safe drinking water."
- Estimate "number of households that are served by domestic wells or state small water systems in high-risk areas."

### **SAFER Program Priority System**

Failing
Water Systems

At-risk water systems and domestic wells

Potentially at-risk water systems and domestic wells

Not at-risk water systems and domestic wells

#### 2024 Risk Indicators for Public Water Systems: No Change

#### WATER QUALITY

E. Coli Presence

Increasing Presence of Water Quality
Trends Towards MCL

Treatment Technique Violations

Past Presence on the Failing List

Percentage of Sources Exceeding an MCL

Constituents of Emerging Concern

#### **ACCESSIBILITY**

Number of Sources

Absence of Interties

DWR – Drought & Water Shortage Risk Assessment Results

Critically Overdrafted Groundwater Basin

Bottled or Hauled Water Reliance

Source Capacity Violations

#### **AFFORDABILITY**

% Median Household Income

**Extreme Water Bill** 

Household Socioeconomic Burden

# Technical, Managerial, Financial or TMF CAPACITY

Operator Certification Violations

Monitoring and Reporting Violations

Significant Deficiencies

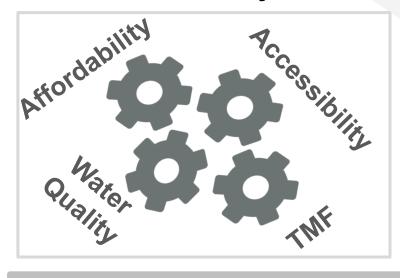
Income

**Operating Ratio** 

Days Cash on Hand

#### Public Water System Risk Assessment Methodology

#### **Public Water System**







#### **RISK INDICATORS**

Quantifiable measurements of key data



#### **RISK INDICATOR THRESHOLDS**

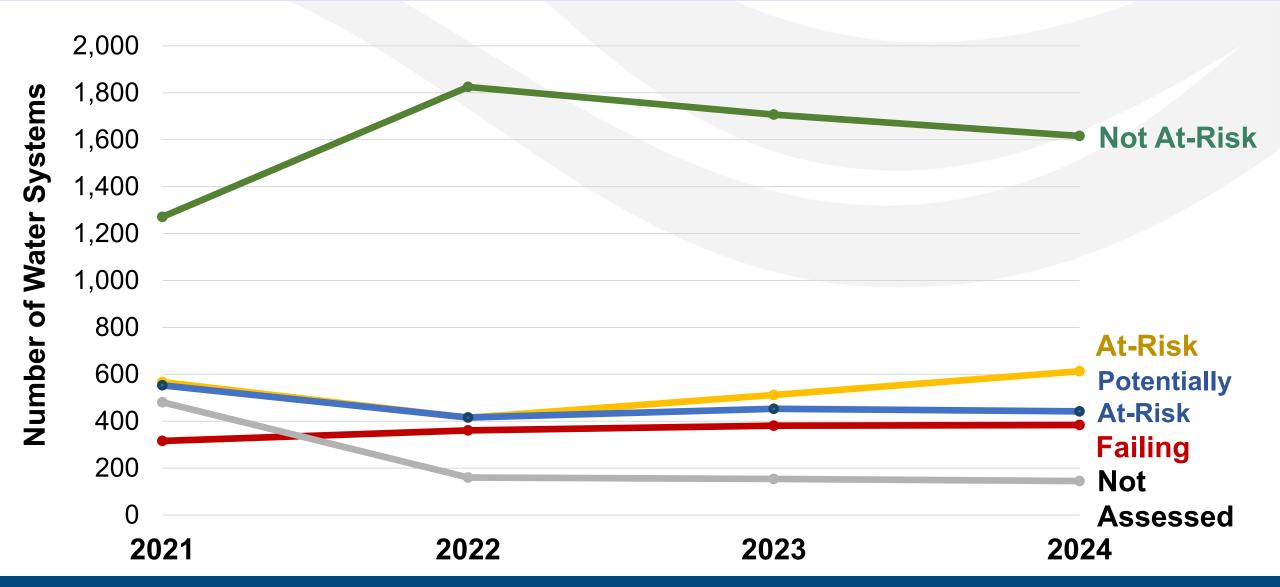
Values associated with a risk indicator



#### **WEIGHTS / SCORES**

Weight of each risk indicator

#### Public Water System Risk Assessment 2024 Results

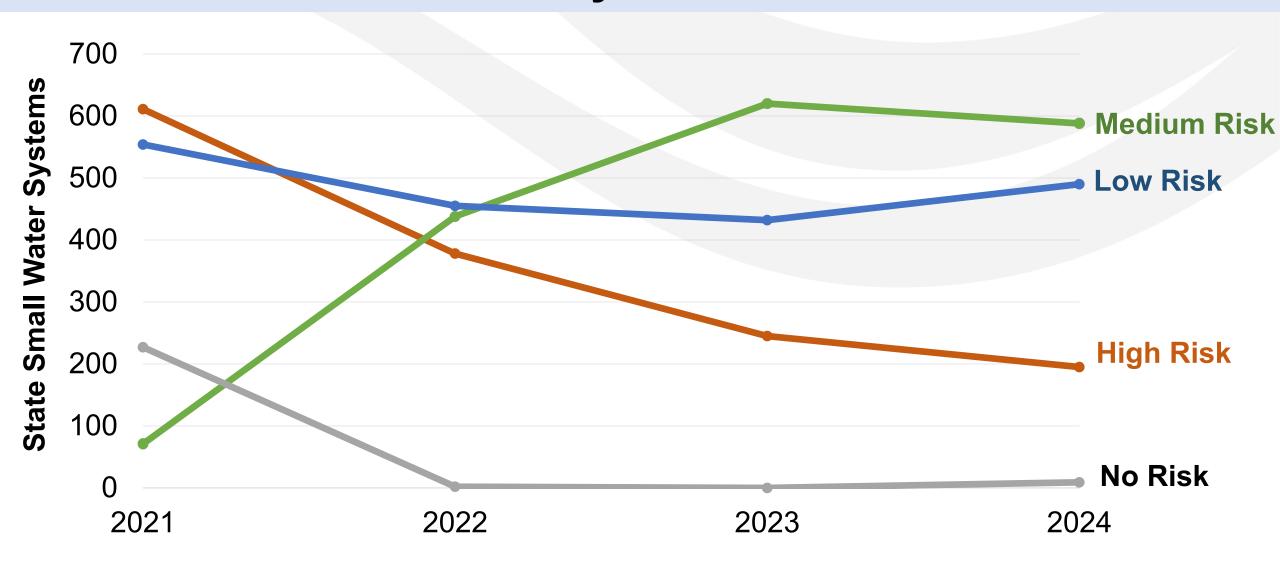


# State Small Water Systems & Domestic Wells Risk Assessment

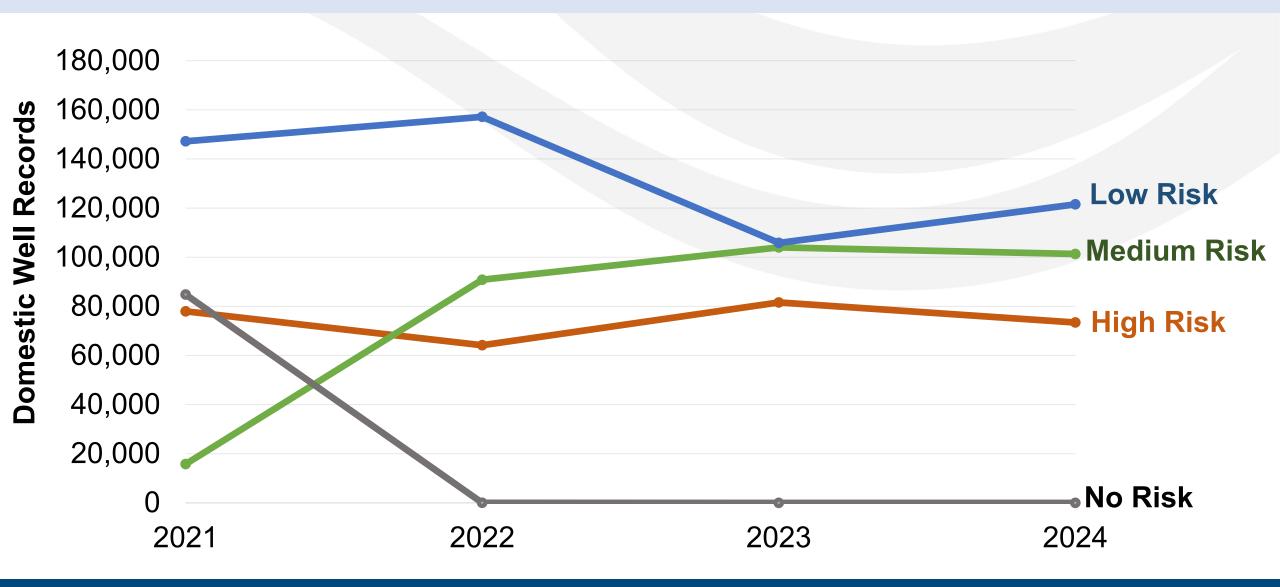
The State Water Board and the Office of Environmental Health Hazard Assessment (OEHHA) developed the new Socioeconomic Risk Layer.



#### State Small Water System Risk Assessment



#### **Domestic Wells Risk Assessment**



# **Cost Assessment**



#### **Cost Assessment Purpose**



Failing & At-Risk Water Systems & Domestic Wells



To inform the prioritization of existing SAFER funding.



NOT intended to inform local decisions.

#### **Cost Assessment Model**



# SYSTEMS INCLUDED

Failing & At-Risk public water systems; high-risk state small water systems & domestic wells.

• 0000



# CHALLENGES IDENTIFIED

Water quality
violations or risk;
treatment
violations; watershortage risk;
managerial failure;
etc.

0 • 0 0 0



# MODEL SOLUTIONS

Model sustainable long-term and interim solutions to address identified challenges.

00 • 00



# CALCULATE COST ESTIMATES

Capital,
operational, and/or
managerial
assistance
cost estimates for
each modeled
solution.

00000



# AGGREGATE ESTIMATES

Sum estimated costs per system and aggregate statewide.

0000

#### State Water Board Public Workshops

- 08-04-2022: Proposed Changes for the Cost Assessment
- 07-14-2023: Physical Consolidation Analysis
- 10-05-2023: Modeled Treatment Analysis
- 12-20-2023: Other Essential Infrastructure, Administrative Needs, and Interim Solutions



# Systems Included in the Cost Assessment

#### **Failing**



Public Water Systems

#### **Violations of:**

- Primary MCL
- Secondary MCL
- E. coli
- Treatment Technique
- Monitoring & Reporting

#### At-Risk



Public Water Systems

#### Risks:

- Water Quality
- Accessibility
- Affordability
- Technical, Managerial, Financial (TMF)

#### At-Risk



**State Small Systems** 

#### Risks:

- Water Quality
- Drought

#### At-Risk



**Domestic Wells** 

#### Risks:

- Water Quality
- Drought

# Public Water Systems Modeled Long-Term Solutions

	FAILING Primary or Secondary MCL	<b>FAILING</b> E.Coli	<b>FAILING</b> Treatment Technique	<b>FAILING</b> Monitoring & Reporting	AT-RISK Public Water Systems
<b>Physical Consolidation</b>	✓	✓	$\checkmark$	✓	✓
<b>Centralized Treatment</b>	✓	✓	✓		
<b>Decentralized Treatment</b>	✓		$\checkmark$		
Other Essential Infrastructure	✓	✓	✓	✓	✓
<b>New Public Supply Well</b>	✓	✓	✓	✓	✓
Technical Assistance	✓	✓	✓	✓	✓
Administrator Assistance	✓	✓	✓	✓	✓

# State Small Water Systems and Domestic Wells Modeled Long-Term Solutions

	}	<b>HIGH RISK</b> Water Quality Only	HIGH RISK Water Shortage Only	HIGH RISK Water Quality & Water Shortage
Physical Consolida	ation	✓	✓	✓
Decentralized Treatment		✓		✓
Bottled Water		✓		✓
New Private Well			✓	✓
Technical Assistan	ce	✓		✓

## **Updating Cost Assumptions**

Cost Assessment Model estimates long-term and interim capital costs and operations & maintenance costs.

#### ✓ Research to review:

- 2021 Cost Assessment Model documentation.
- U.S. EPA "Work Breakdown Structure" Models.
- State Water Board funding projects.

#### ✓ Consultations with:

- Internal workgroup of Division of Drinking Water engineers and Division of Financial Assistance staff.
- External water systems to collect/confirm cost data.
- Vendors and consulting firms.

#### **2024 Cost Assessment Results**

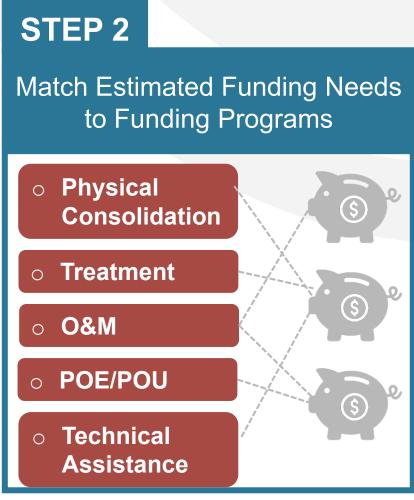
Gathering data, information coming soon.

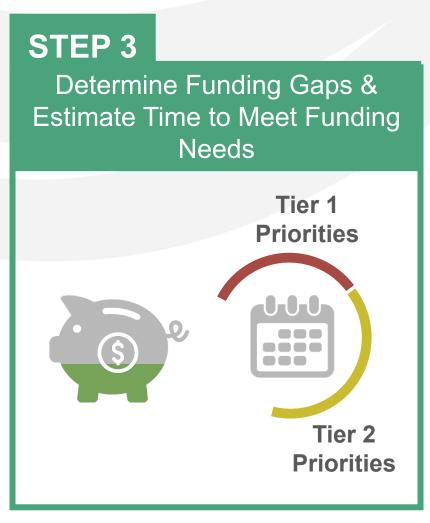
# **Funding Gap Analysis**



# Funding Gap Analysis – Steps







# 2024 Funding Gap Analysis

Gathering data, information coming soon.

# **Affordability Assessment**



# **Affordability Assessment Purpose**



Identify disadvantaged community water systems, with customer charges that exceed the "Affordability Threshold."

#### **Affordability Threshold:**

- Not defined by Legislation.
- State Water Board approach.

## **Affordability Definitions**



#### 1) Households:

Financial capacity to pay for an adequate supply of water.

#### 2) Community:

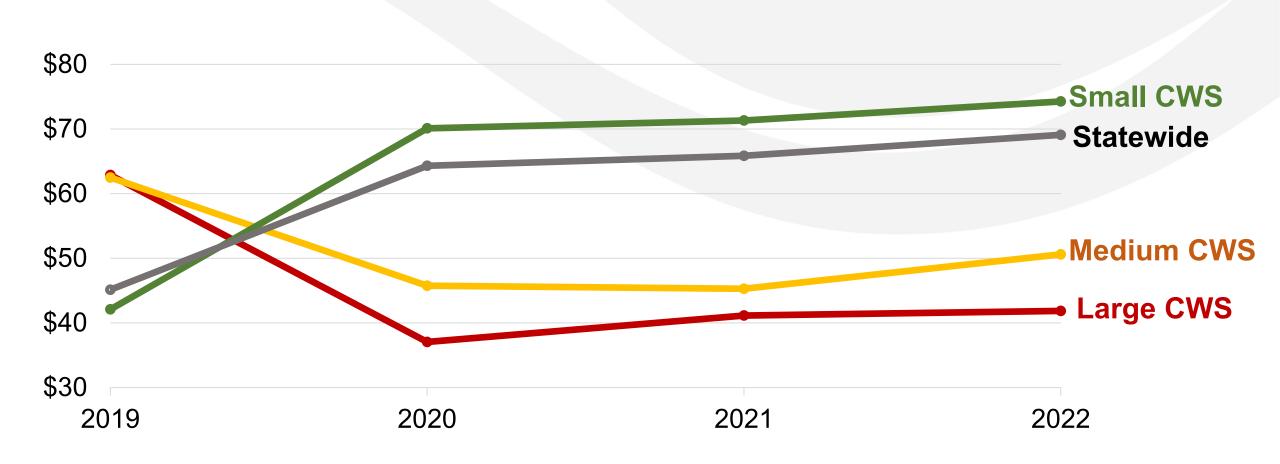
Financial capacity to support a resilient water system.

#### 3) and 4) Water System:

Financial capacity to provide safe drinking water now and in the future with the needed operations and infrastructure.

This affects future rate impacts on households.

#### Average Monthly Residential Customer Charges for 600<sup>3</sup> Feet



**CWS: Community Water Systems** 

# Affordability Assessment Methodology: No Change

Based on the total sum of thresholds met for all affordability indicators.

HIGH

3
Indicator
Thresholds
Exceeded

**MEDIUM** 

Indicator
Thresholds
Exceeded

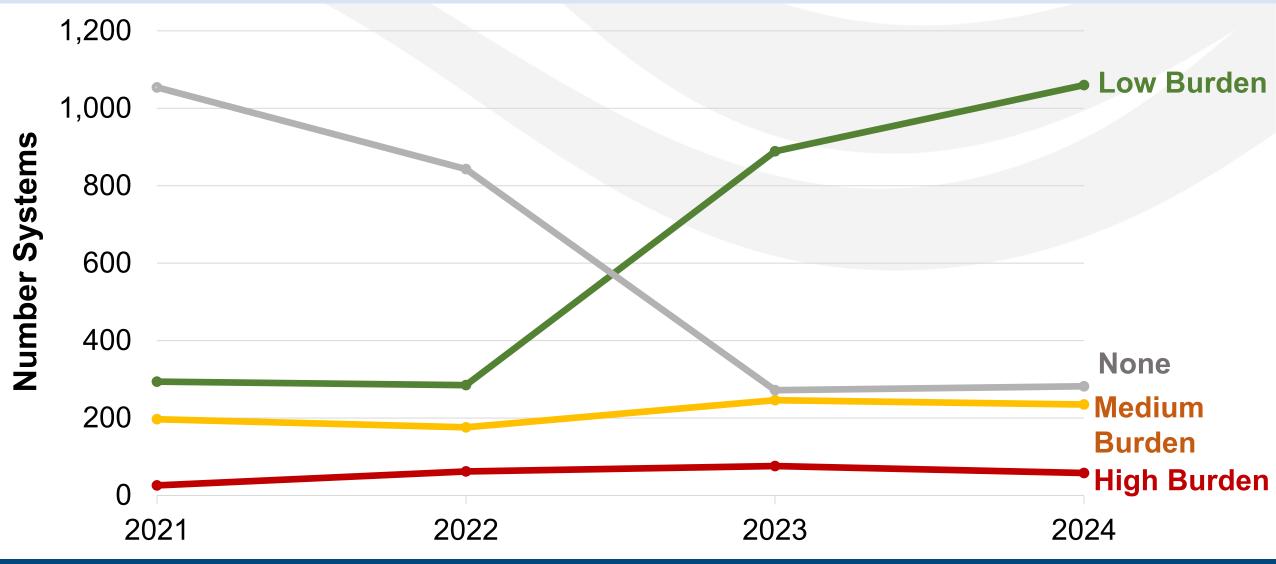
LOW

Indicator
Threshold
Exceeded

NONE

Indicator
Thresholds
Exceeded

# 2024 Affordability Assessment Results: Disadvantaged Communities (DAC) Only

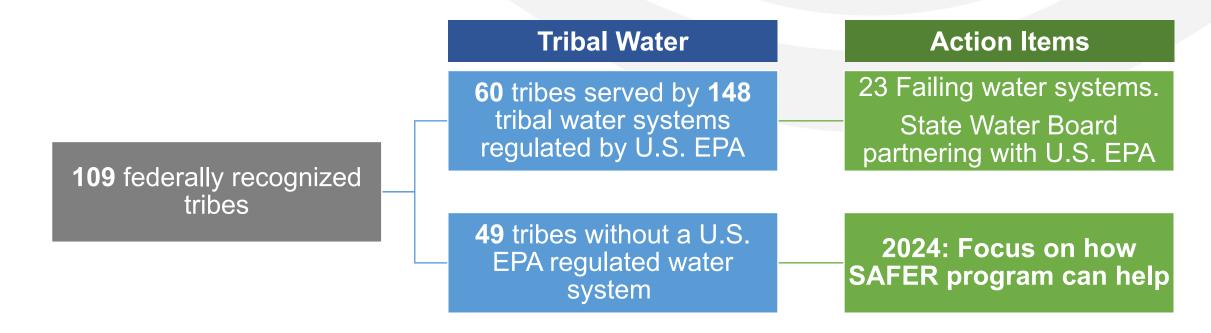


# **Tribal Needs Assessment**

Elizabeth Herrera
Tribal Affairs Specialist
Office of Public Participation

#### **Tribal Needs Assessment**

Collaboration with U.S. Environmental Protection Agency (U.S. EPA) and Indian Health Service to better understand tribal drinking water needs.



#### **Tribal Needs Assessment**

Results of SAFER Needs
Assessment criteria for tribal
water systems

**Outreach efforts** 

Collaboration with state and federal partners

#### Unique funding opportunities

- Funding Shortfall
- Ineligible Costs
- Emergency/Urgent Needs
- Operations and Maintenance
- Staffing Capacity

#### 2024 Needs Assessment Results Questions and Answers



- Raise your hand to ask questions
- Wait for your turn
- Turn on microphone
- Speak slowly
- Limit your questions to 3 minutes
- Turn off microphone

Public comment or technical assistance? Please email: <a href="mailto:safer@waterboards.ca.gov">safer@waterboards.ca.gov</a>

#### **BREAK**

Please return by: TIME



#### 2023-24 Priorities



Emergency funding needs.



Water systems that are consistently out of compliance with primary drinking water standards.



Accelerate consolidations and regional-scale planning for consolidations.



Expedite planning through technical assistance.



Interim solutions and planning for long-term solutions for state smalls and domestic wells.

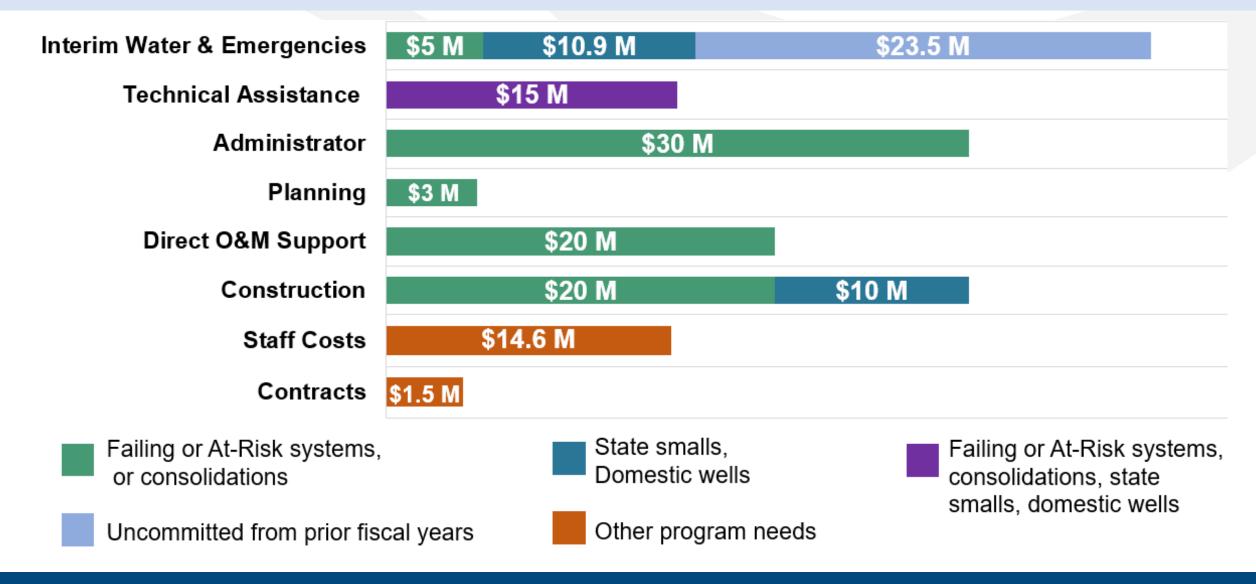


Provide direct operation and maintenance (O&M) support to water systems with the highest affordability burdens.



Ensure assistance is consistent with the State Water Board's Racial Equity Resolution.

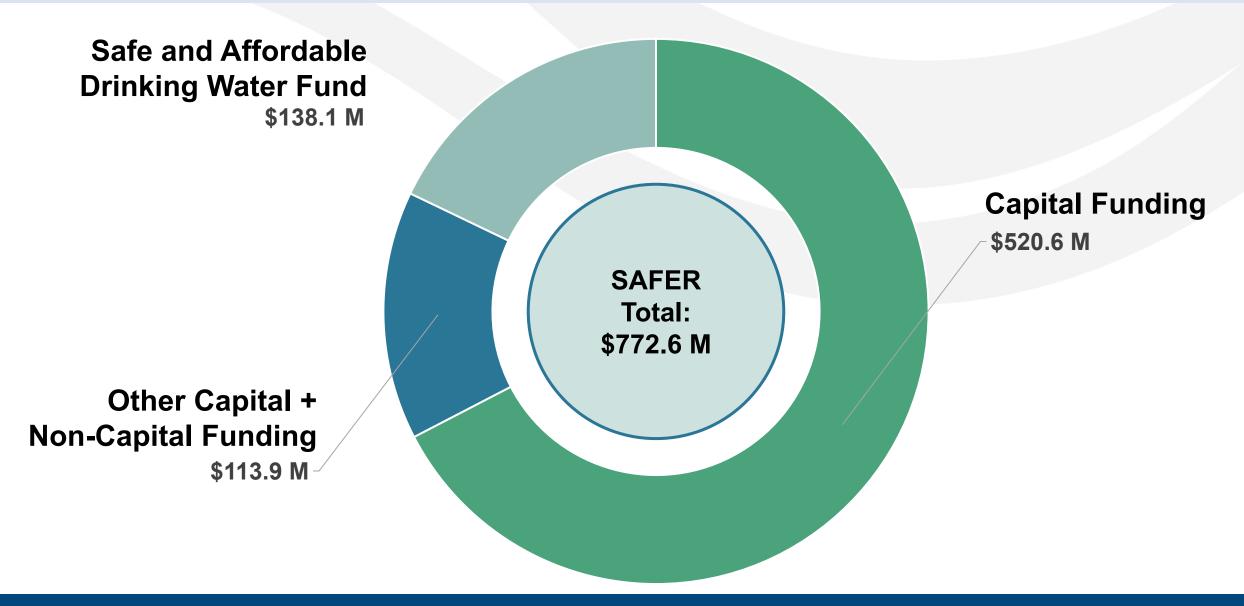
# Fiscal Year 2023-24 SADW Fund Targets



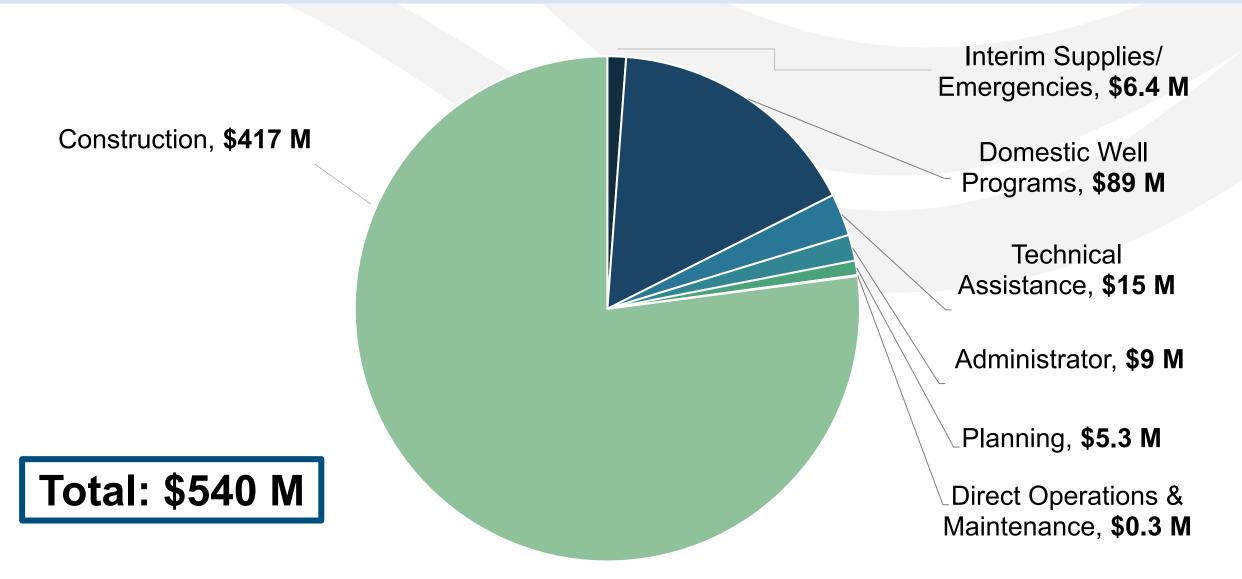
# Fiscal Year 2023-24 SAFER Highlights

Category	Updates
Expedited Drinking Water Grant Program	<ul> <li>9 agreements executed</li> <li>3 agreements issued</li> <li>15 projects pending</li> </ul>
Drought Funds	> \$105M fully committed
Administrator	> 10 water systems with designated administrators
Direct Operations & Maintenance	<ul><li>Group 1: 30 systems notified</li><li>Applications under review</li></ul>
Technical Assistance	> 47% of failing systems
<b>Urgent Drinking Water Needs</b>	Long-term solutions funding for 6 projects (\$1.8M)
<b>Advanced Funding Guidelines</b>	➤ In progress

#### Fiscal Year 2023-24 SAFER Anticipated Funding



#### Fiscal Year 2023-24 SAFER Fund Commitments



# SAFER Program Accomplishments since 2019



\$37.1 M 292 Water Systems 117,000 People



Technical
Assistance
\$74.1 M
501 Water Systems
515,000 People

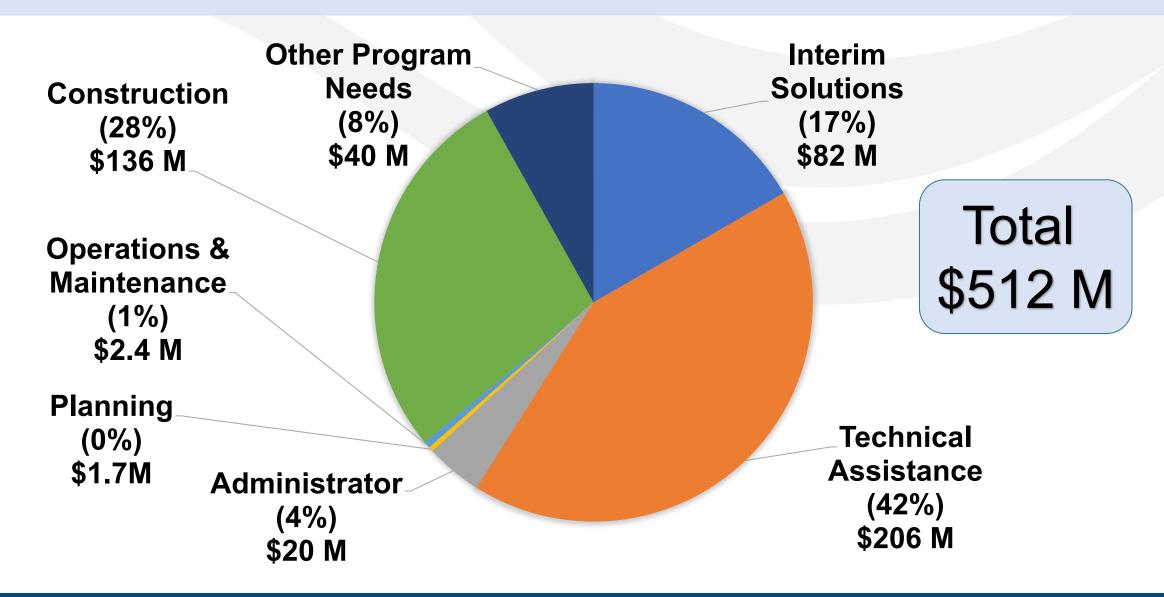


Planning \$38 M 60 Water systems 422,000 People



Construction \$673.2 M 148 Water Systems 440,000 People

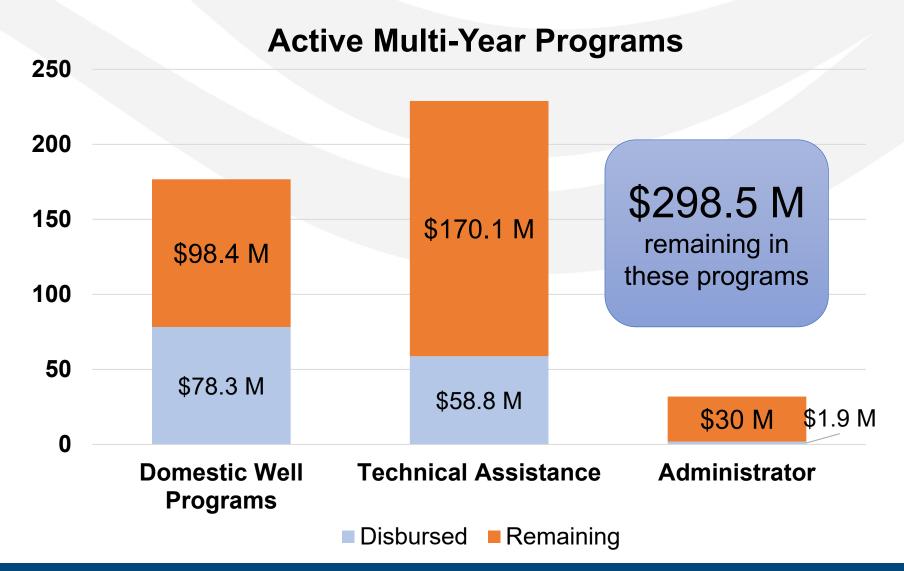
#### SADW Funding by Project Type (Fiscal Year 2019-20 to 2022-23)



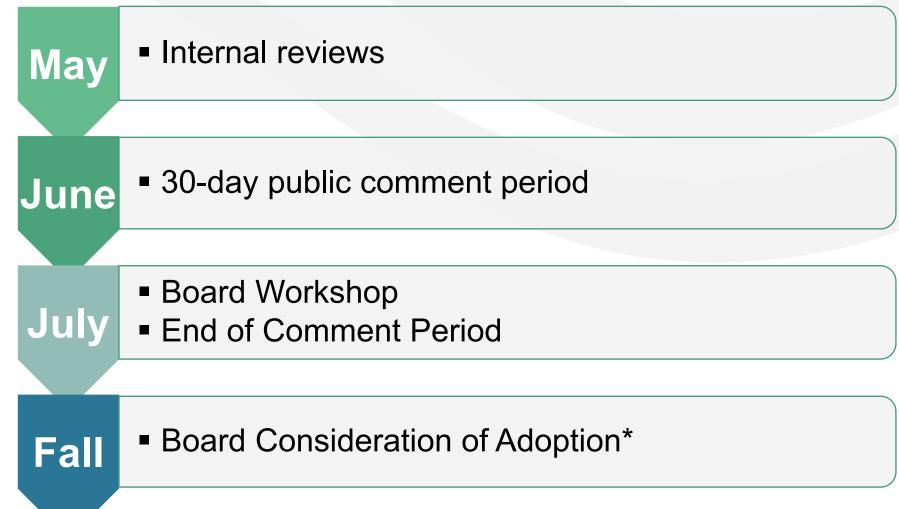
#### **Funding Projections and Existing Programs**

\$1.1 B

Anticipated funding for drinking water projects over next three fiscal years



#### Fiscal Year 2024-25 Fund Expenditure Plan Timeline



\* Subject to change

# Draft Priorities for the Fund Expenditure Plan Questions and Answers



- Raise your hand to ask questions
- Wait for your turn
- Turn on microphone
- Speak slowly
- Limit your questions to 3 minutes
- Turn off microphone


Public comment or technical assistance? Please email: <a href="mailto:safer@waterboards.ca.gov">safer@waterboards.ca.gov</a>



## **Open the Microsoft Form**

#### **Instructions**


- 1. Open the form on your connected device
- 2. Select the language at the top right corner
- 3. Start the survey



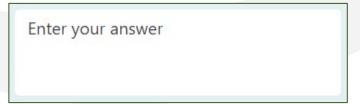
#### **Provide Feedback on Microsoft Form**

#### Provide your answers clicking or tapping on:

One of the options proposed.



 The comment box and type your answer.



 A block and drag it to the position you want or use the up and down arrows.



#### **LUNCH**

Please return by: TIME



#### **BREAK**

Please return by: TIME



# **Hexavalent Chromium Board Adoption**

The State Water Resources Control Board added a new standard of public health protection to California's drinking water by **adopting a maximum contaminant level of 10 parts per billion for hexavalent chromium** as a single constituent.

- ✓ Based on updated data, economic feasibility analysis.
- ✓ Considers the range of impacts on water systems.
- ✓ Must be finalized by the Office of Administrative Law before going into effect, which is expected by October 1, 2024.



#### 2024 SAFER Calendar

- **June**: Draft Fiscal Year 2024-25 Fund Expenditure Plan release for public comment
- July 1: SAFER Advisory Group Application Process start.
- **July 11**: SAFER Advisory Group meeting #3
- Mid-July: Draft Fiscal Year 2024-25 Fund Expenditure Plan Board Workshop
- End of July: Draft Fiscal Year 2024-25 Fund Expenditure Plan Public comment period ends
- August 31: SAFER Advisory Group Application Process deadline.
- Fall: Board considers adoption of Fiscal Year 2024-25 Fund Expenditure Plan
- December 5: SAFER Advisory Group meeting #4

<sup>\*</sup>Dates subject to change



# **SAFER Advisory Group Members Announcements**

- Project/Event title
- Timeline/Event date
- Purpose/Objective
- Next steps
- Please limit 3 minutes per announcement





#### **Public Comments Guidelines**



#### In-person

- 1. Raise your hand
- 2. Wait to be called on
- 3. Speak slowly
- 4. Limit comments to 3 minutes



#### Remote

- Email comment to: <u>safer@waterboards.ca.gov</u>.
- 2. Follow instructions in the return email to join Zoom.
- 3. Wait to be called on. Speaking time is limited to 3 minutes
- 4. For technical or language assistance, email:

safer@waterboards.ca.gov.



# Follow-up from SAFER Advisory Group Meeting #1

- ✓ SAFER program videos dubbed to Spanish.
- ✓ 2024 Advisory Group Meeting calendar provided.
- ✓ Form 700 does not need to be completed by SAFER Advisory
  Group Members.

# Adjourn Thank you!

# safer@waterboards.ca.gov 916-445-5615