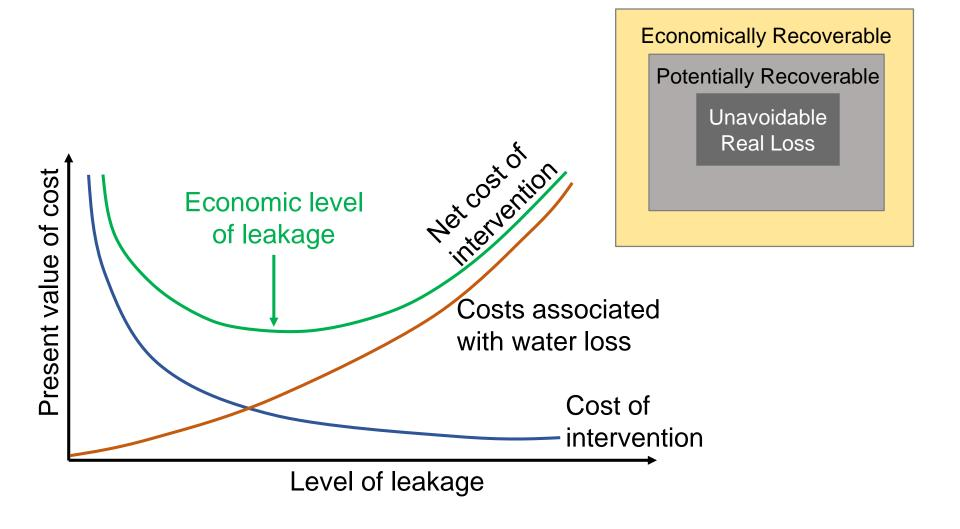


Kartiki Naik

State Water Resources Control Board



Economic Level of Leakage



Cost of Compliance









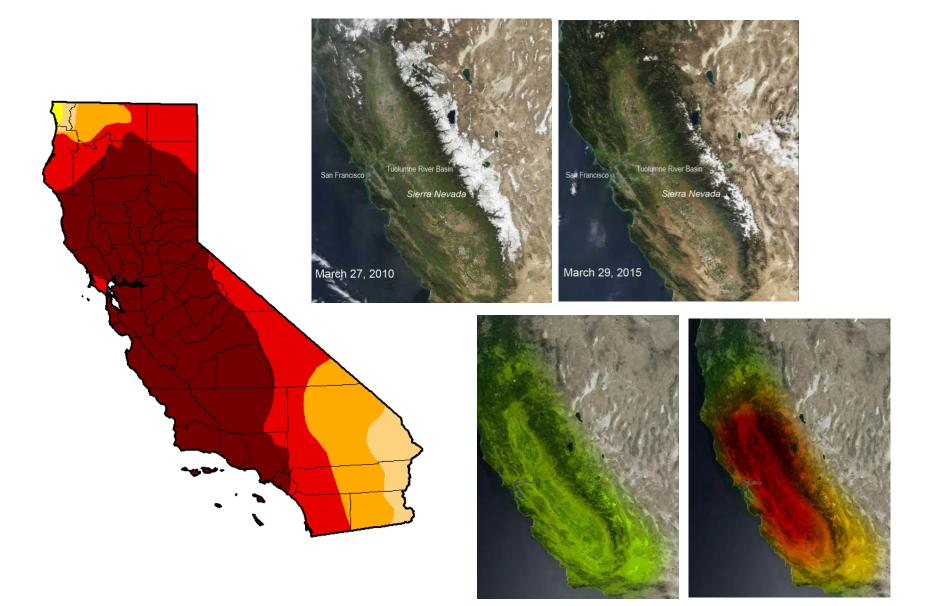
Intervention costs







Need for a Long-term Approach



Benefits from Compliance

Avoided cost of water





Benefits from Compliance





Avoided cost of outages



Avoided damages

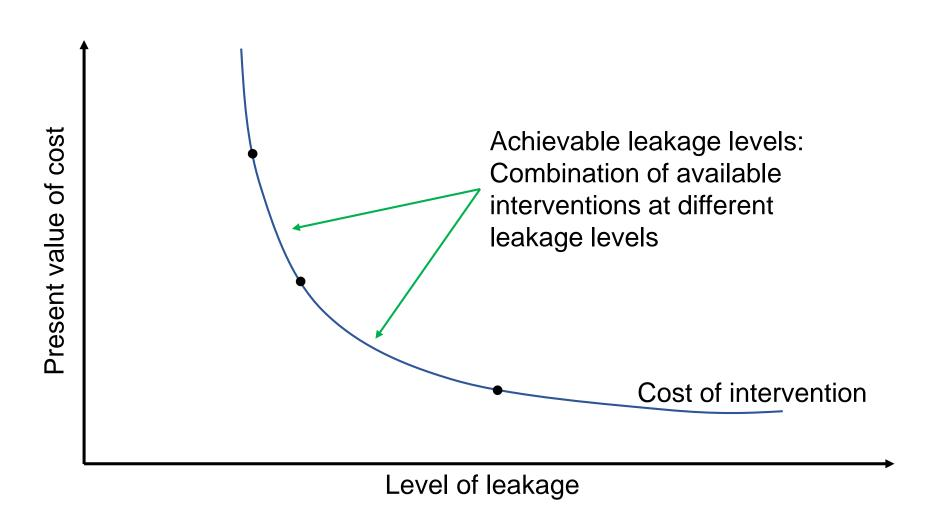


Impacts on traffic

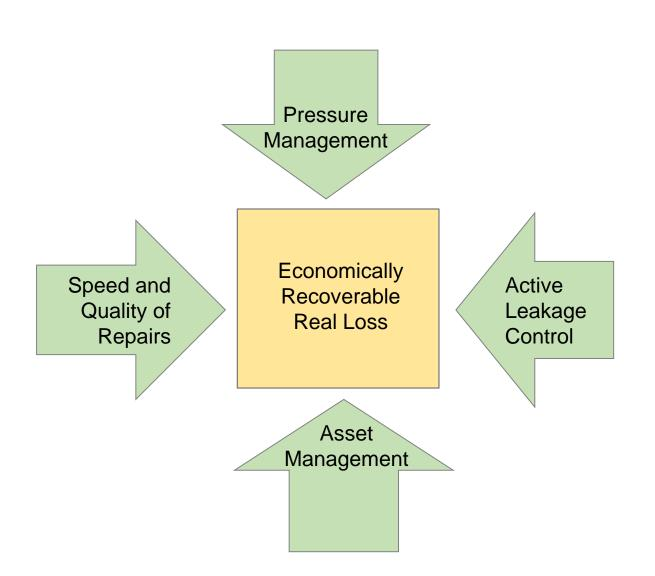


Customer satisfaction

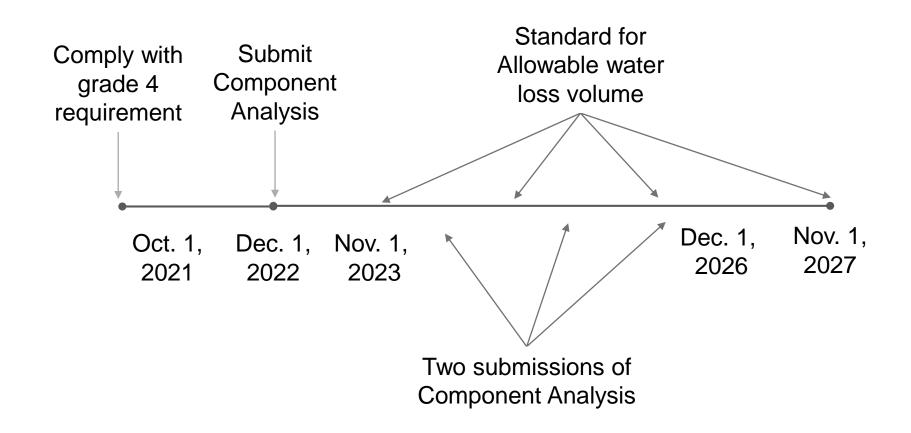
Intervention Toolbox



Intervention Toolbox



Monitoring and Initial Implementation Phases 1 and 2



Initial Performance Standards

Water Loss Audits

Electronic Annual Reports

Case studies

Literature



- Water loss estimates
- System characteristics
- Intervention costs at different leakage levels
- Reduction through different interventions
- Cost of water
- Avoided costs:
 Outages, Damages, Energy, Capacity



Costs for Monitoring and Analysis

- Component Analyses
- Pressure Monitoring



Cost of Interventions for reducing losses at a given level of leakage

v/s

Avoided cost of lost water

Adjustments for Phases 1 and 2

Phase 1

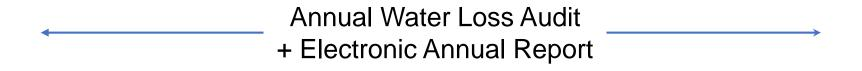
- Compliance date for:
 - Grade 4 for Average Operational Pressure (AWWA audit)
 - Submission of Component Analysis
- Allowable water loss volume for Phase 2
 - Adjustment requests based on audit data

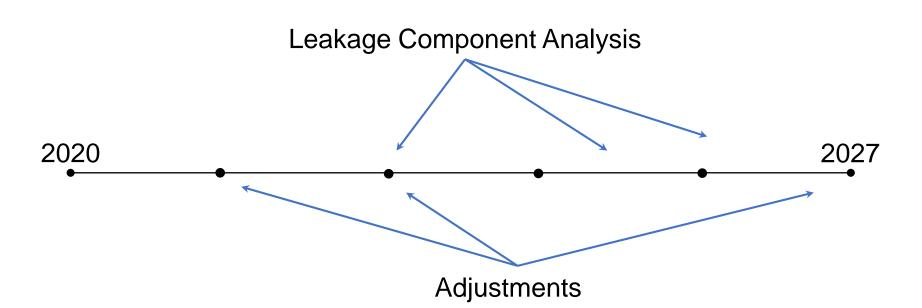
Phase 2

Allowable water loss volume for Phases 3 and 4

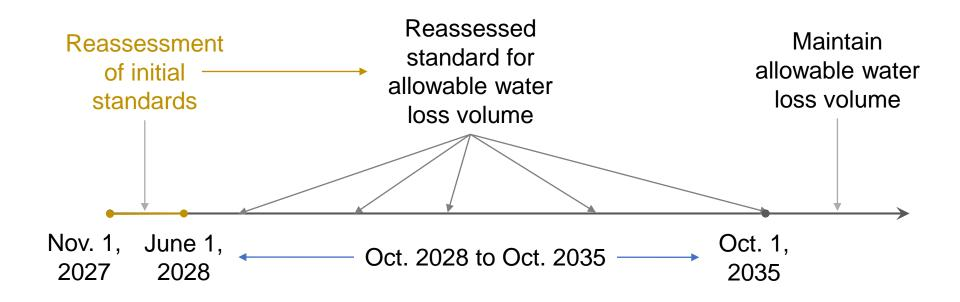
Submission of adjustment requests based on initial implementation

Additional Data from Phases 1 and 2





Systemwide Implementation Phase 3



Reassessed Performance Standards

Water Loss Audits
Initial implementation

Electronic Annual Reports Comp Adjustments Case studies

Component Analysis





- · Water loss estimates
- System characteristics
- Intervention costs at different leakage levels
- Leakage profile

- Reduction through different interventions
- Cost of water
- Avoided costs:
 Outages, Damages, Energy, Capacity
- Implementation constraints



Costs for Monitoring and Analysis

- Component Analyses
- Pressure Monitoring



Cost of Interventions for reducing losses at a given level of leakage

v/s

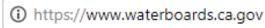
Avoided cost of lost water

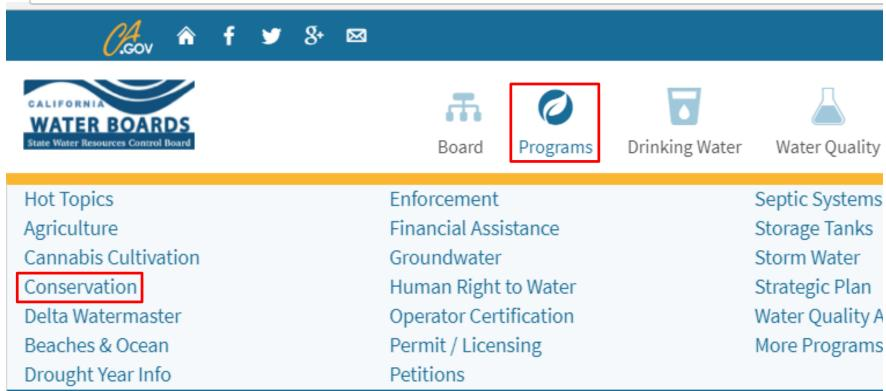
Summary of Proposed Framework

- Long term phased approach
 - Adjustments in compliance requirements
 - Findings from initial implementation
- Cost-effective implementation from intervention toolbox
 - Data from water loss audits, Component Analysis, initial Implementation, case studies, literature
 - System characteristics, leakage profile, water loss estimates, intervention efficiencies, water cost profile
- Benefits
 - Revenue
 - Avoided costs of damage, outages, energy and capacity
 - Customer satisfaction

Next steps

- Spring 2019 workshop on economic model: May - June 2019
- Formal rulemaking process expected to begin: Early July 2019





Kartiki Naik

Kartiki.Naik@waterboards.ca.gov

https://www.waterboards.ca.gov/water_issues/programs/conservation_portal/water_loss_control.html