


# Ventura Countywide Stormwater Quality Management Program

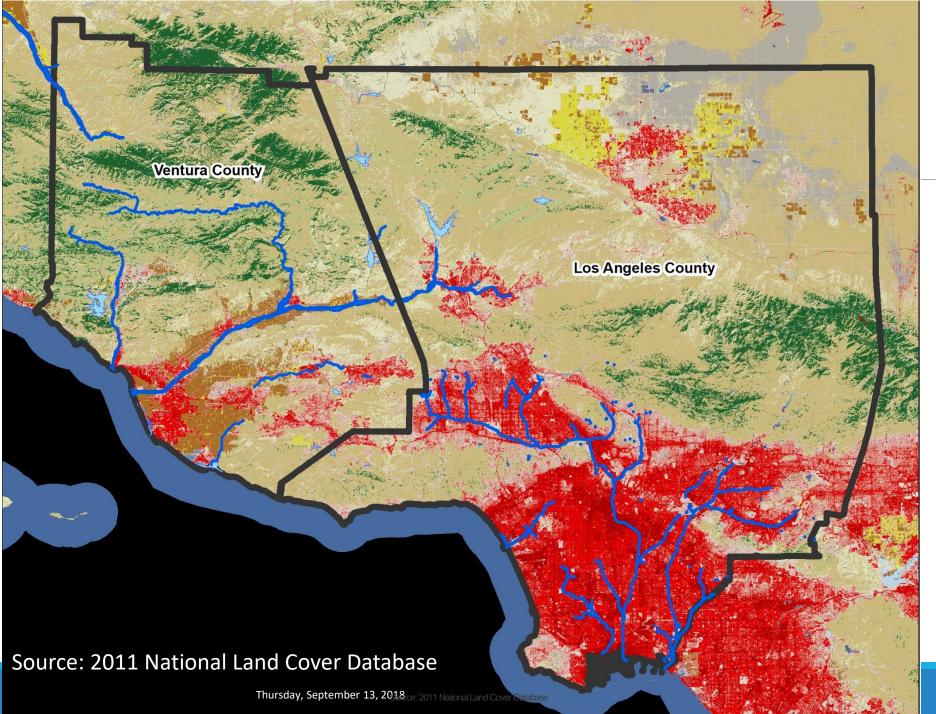
CAMARILLO
COUNTY OF VENTURA
FILLMORE
MOORPARK
OJAI
OXNARD
PORT HUENEME
SANTA PAULA
SIMI VALLEY
THOUSAND OAKS
VENTURA
VENTURA COUNTY WATERSHED PROTECTION DISTRICT

Thursday, April 11, 2019

# Ventura Countywide Stormwater Quality Management Program (VCSQMP)

- Current Sources of Funding
- Historical Budgets
- Future Costs
- BMP Project Budgets vs Actual Costs
- Challenges and Opportunities

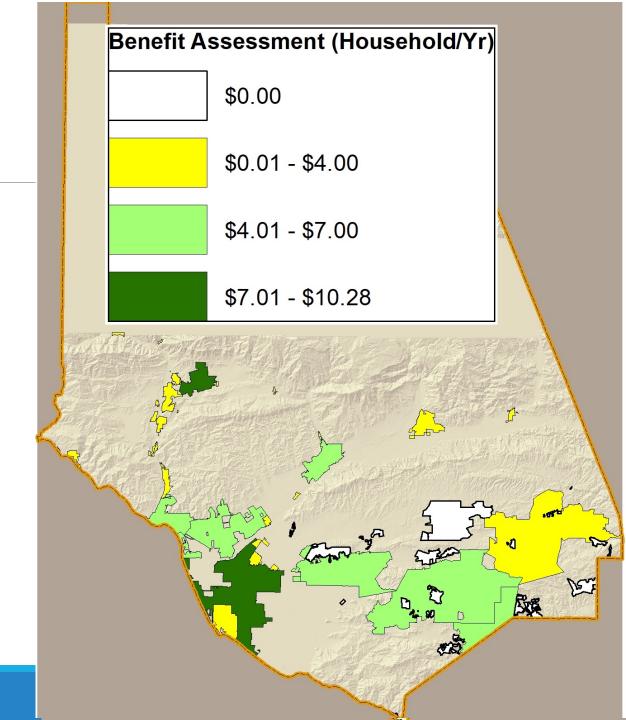




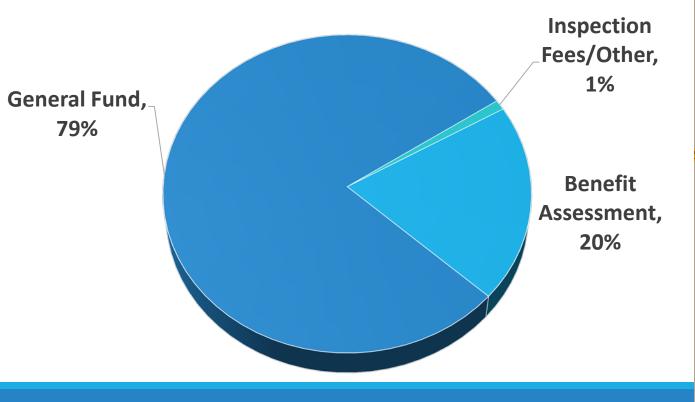


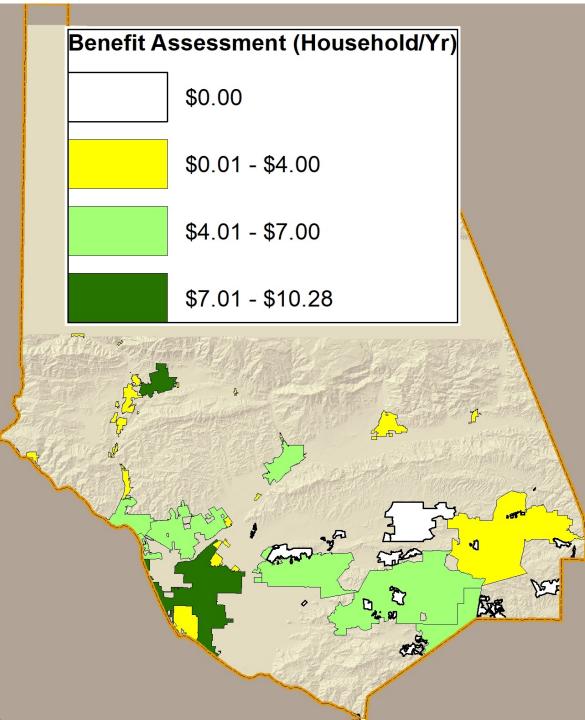
- **E** Development
- Agriculture
- Open Space

- Watershed Protection District Benefit
   Assessment Program
  - Assessments locked since 1996 due to Prop. 218 (rate increase requires majority approval from property owners)
- •General Funds
- Grants
- Inspection Fees/Other

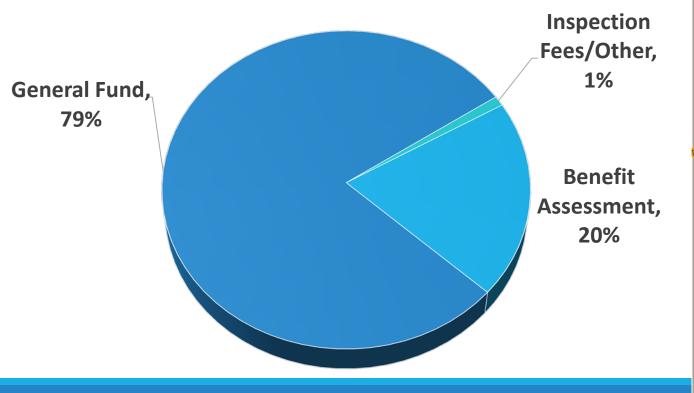


\$15,600,000 budgeted countywide FY 18/19



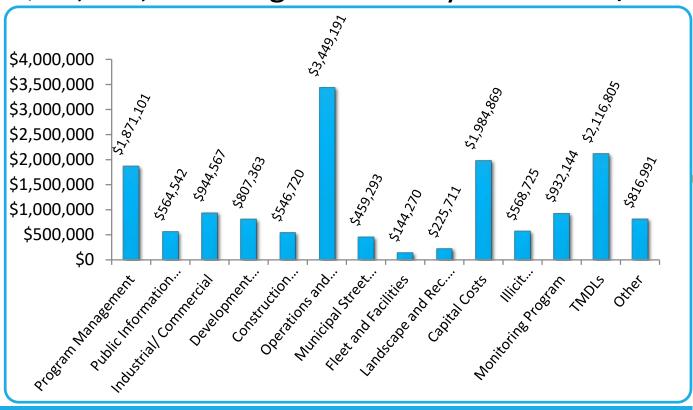


#### \$15,600,000 budgeted countywide FY 18/19



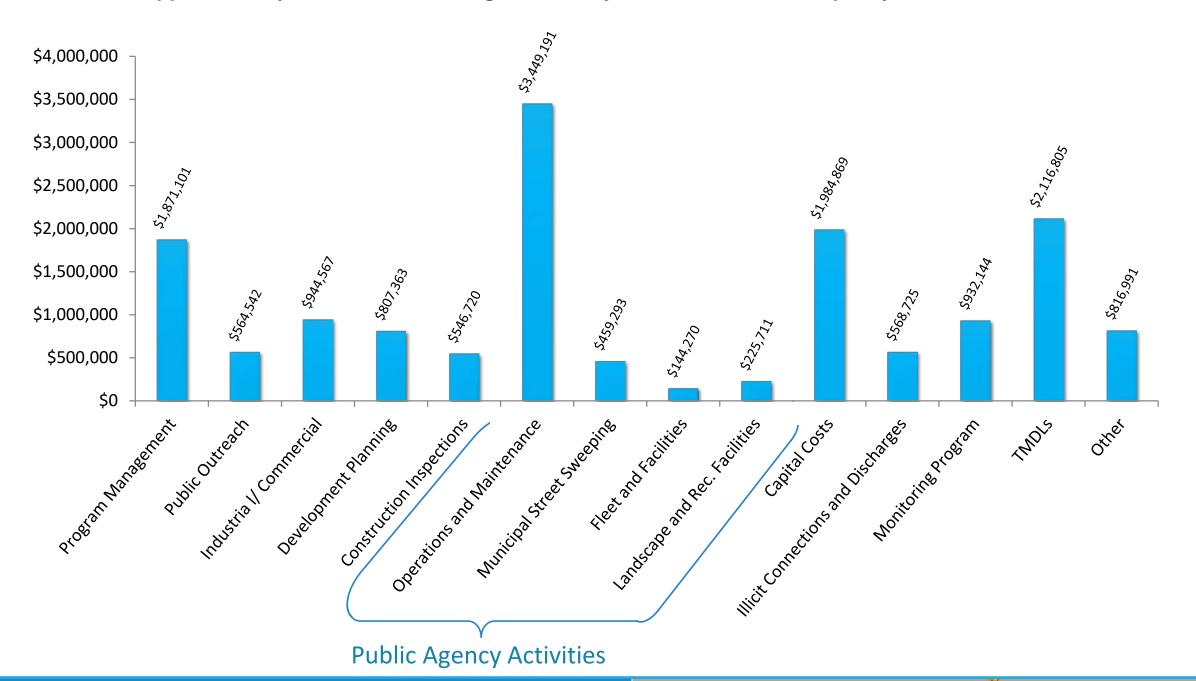
	Ventura	County Statistics		
Downsitte o	Demulation	A (Ca. N.4; )	Annual Dudget	
Permittee	Population	Area (Sq. Mi.)	Annual Budget	
Camarillo	69,229	19.68	\$1,512,162	
County of Ventura	92,063	24	\$3,936,200	
Fillmore	15,610	3.36	\$106,074	
Moorpark	36,828	12.44	\$552,869	
Ojai	7,500	4.50	\$139,790	
Oxnard	207,906	26.89	\$1,567,000	
Port Hueneme	22,399	4.40	\$241,500	
Ventura	110,790	33.00	\$1,468,000	
Santa\Paula \	31,138	5.40	\$200,500	
Simi Valley	126,788	42.00	\$1,619,328	
Thousand Oaks	128,995	55.03	\$980,000	
VCWPD \	-	-	\$3,024,884	
		7		
		The state of the s		(E.)

#### \$15,600,000 budgeted countywide FY 18/19



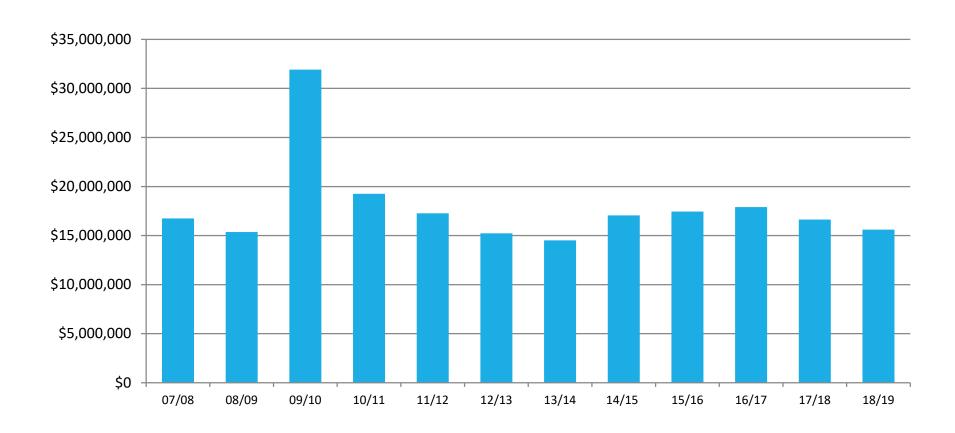
	Ventura C	ounty Statistics	
Permittee	Population	Area (Sq. Mi.)	Annual Budget
Camarillo	69,229	19.68	\$1,512,162
County of Ventura	92,063	24	\$3,936,200
Fillmore	15,610	3.36	\$106,074
Moorpark	36,828	12.44	\$552,869
Ojai 、	7,500	4.50	\$139,790
Oxnard	207,906	26.89	\$1,567,000
Pokt Hueneme	22,399	4.40	\$241,500
Ventura	110,790	33.00	\$1,468,000
Santa Paula	31,138	5.40	\$200,500
Simi Valley	126,788	42.00	\$1,619,328
Thousand Oaks	128,995	55.03	\$980,000
VCWPD \	-	-	\$3,024,884

#### Approximately \$15,600,000 is budgeted countywide for stormwater quality FY 18/19



# Historical Budgets


#### **Annual Adopted Budgets for Ventura County Permittees**





#### **Build on Past Efforts**

#### **TMDL Implementation Plans**



Thursday, September 13, 2018 Slide 10



#### Build on Past Efforts

Prepared for

Ventura Countywide Stormwater Quality Management Program

Ventura Countywide Municipal Stormwater Resource Plan

Ventura County, CA

Prepared by

Geosyntec consultants

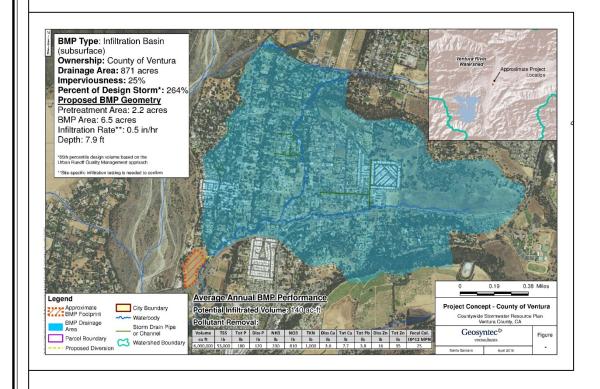
engineers | scientists | innovators



924 Anacapa Street, Suite 4A Santa Barbara, CA 93101

Geosyntec Project Number: LA0364

September 20, 2016



Thursday, September 13, 2018 Slide 11

# Estimate of Future Costs Through 2040

Estimated from relevant sources:

- Capital Costs
  - EWMPs
  - Final TMDL Implementation Plan
- O&M costs as percent of Capital costs
- Continued Minimum Control Measures
- Compliance Schedules
  - TMDLs
  - 20 years

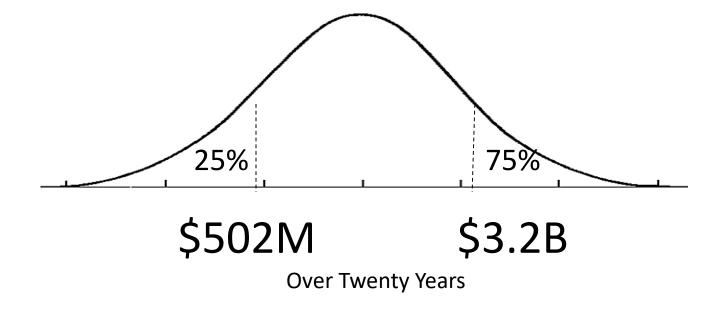
# Estimate of Future Costs Through 2040?

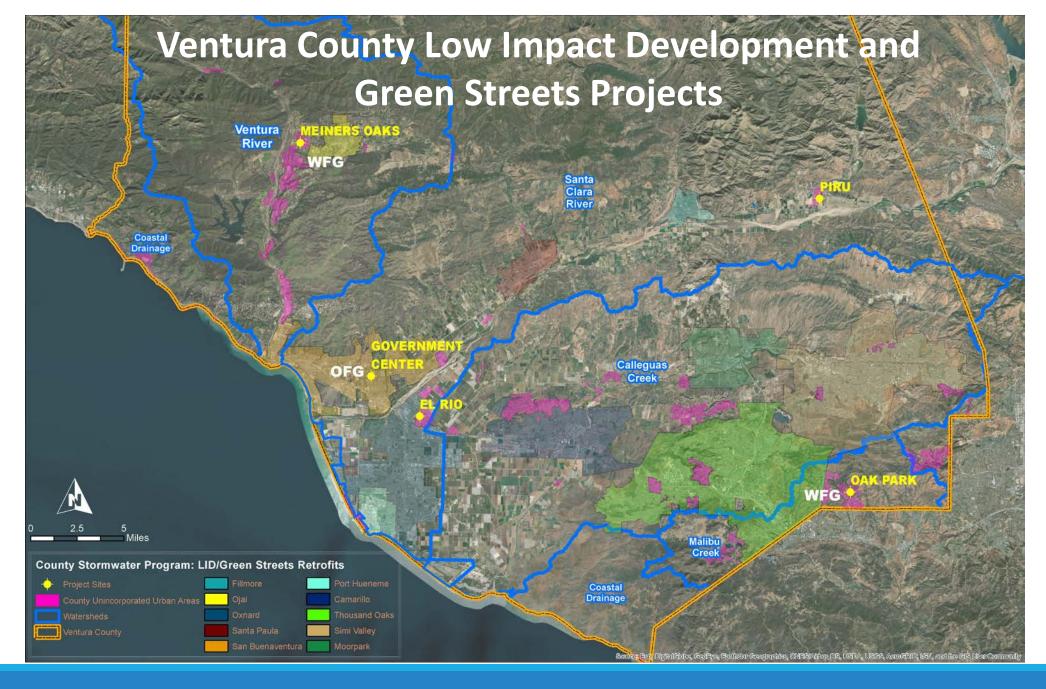
#### Costs estimated:

- Develop Watershed Management Plans
- Design and Build BMP CIP Projects
- Operations & Maintenance
- Monitoring
- Minimum Control Measure

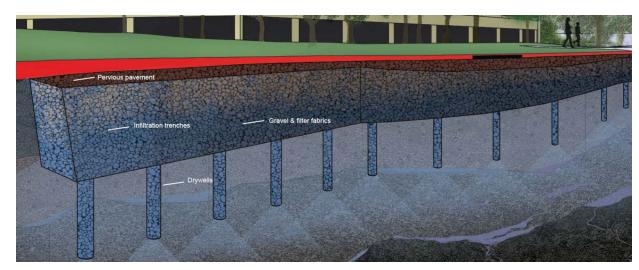
#### Does not include:

- Trash Amendments
- Purchasing property for BMPs






#### **Green Streets Retrofits – Pervious Gutters**













### **Green Streets Urban Retrofits vs. Low Impact Development**







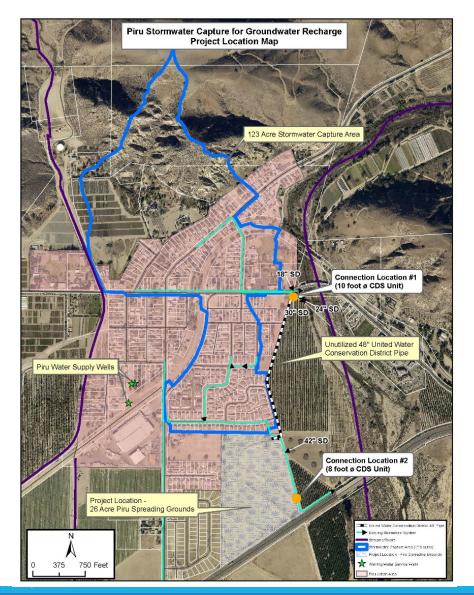




# Piru Stormwater Capture for Groundwater Recharge









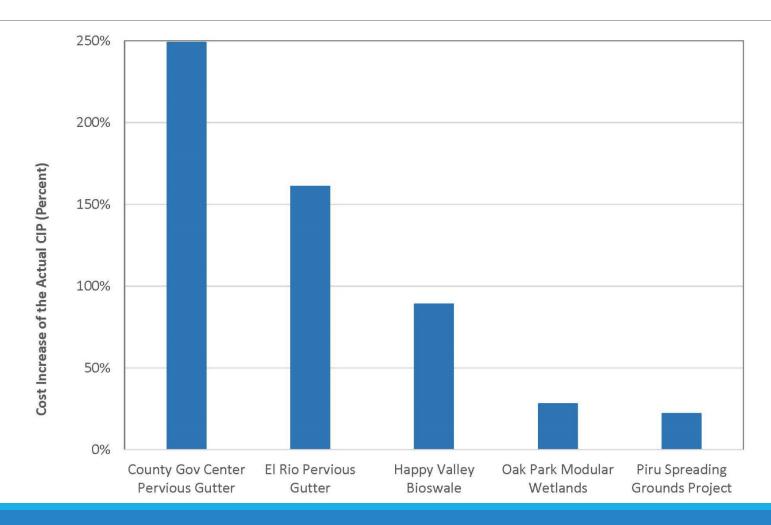








# County Stormwater Projects Estimated Cost vs. Actual Cost



# Challenges to increasing revenue

### **Public Approval**

- Prop 23
- Prop 218

#### 2004 Survey of Public Support

- Property related fee
- To protect streams and the ocean from pollution
- 60% supported \$18 per household or \$6.4M Countywide

# 2016 Measure AA

"Measure AA sets aside \$198 million for preserving and improving real Led to County's natural environment . . . fur4s30%-5 preserve open space and reduce stormwater runoff."



### Existing Partnerships/MOAs

- Over 20 TMDL MOA Parties and Partners
- •Including:
  - MS4s
  - Ag Dischargers
  - Water Districts
  - Sanitary Districts
  - US Navy
  - Caltrans
  - Land Conservancies
  - State Parks
  - CSUCI







Channel Islands

CALIFORNIA STATE UNIVERSITY

































Agricultural Irrigated Lands Group

CAMROSA WATER DISTRICT

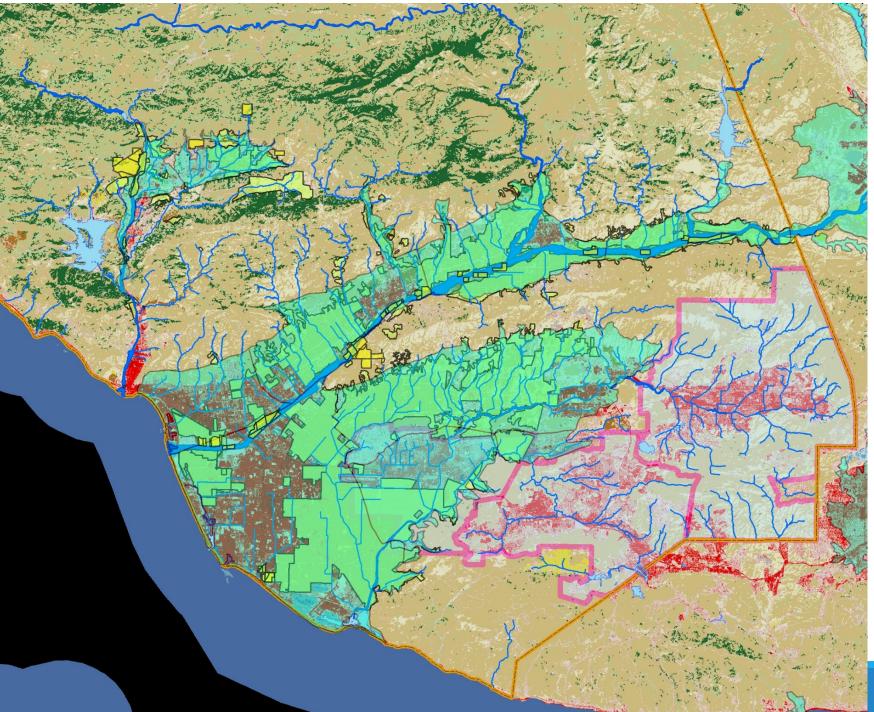
BUILDING WATER







- Park & RecDistricts
- Agriculture
- •Groundwater Basins
- LandConservancies





CITY OF SIMI VALLEY



