



# North Coast Regional Water Quality Control Board

## ORDER NO. R1-2019-0020 NPDES NO. CA0023078 WDID NO. 1B840830MEN

#### WASTE DISCHARGE REQUIREMENTS

#### FOR THE

# FORT BRAGG MUNICIPAL IMPROVEMENT DISTRICT NO. 1 FORT BRAGG WASTEWATER TREATMENT FACILITY MENDOCINO COUNTY

The following Permittee is subject to waste discharge requirements (WDRs) set forth in this Order:

# Table 1. Permittee Information

| Permittee            | Fort Bragg Municipal Improvement District No. 1                                                                                                                                                                                                                                                                                                                                                    |  |  |  |
|----------------------|----------------------------------------------------------------------------------------------------------------------------------------------------------------------------------------------------------------------------------------------------------------------------------------------------------------------------------------------------------------------------------------------------|--|--|--|
| Name of Facility     | Fort Bragg Wastewater Treatment Facility                                                                                                                                                                                                                                                                                                                                                           |  |  |  |
|                      | 281 Jere Melo Street                                                                                                                                                                                                                                                                                                                                                                               |  |  |  |
| Facility Address     | Fort Bragg, CA 95437                                                                                                                                                                                                                                                                                                                                                                               |  |  |  |
|                      | Mendocino County                                                                                                                                                                                                                                                                                                                                                                                   |  |  |  |
| Type of Facility     | Publicly Owned Treatment Works (POTW)                                                                                                                                                                                                                                                                                                                                                              |  |  |  |
| Facility Design Flow | Current Wastewater Treatment Facility:<br>1.0 million gallons per day (mgd) (average dry weather treatment capacity)<br>2.2 mgd (average monthly wet weather treatment capacity)<br>Upgraded Wastewater Treatment Facility:<br>0.8 mgd (average dry weather treatment capacity)<br>4.9 mgd (peak daily wet weather treatment capacity)<br>2.2 mgd (average monthly wet weather treatment capacity) |  |  |  |

#### Table 2. Discharge Locations

| Discharge<br>Point | Effluent Description            | Discharge Point<br>Latitude (North) | Discharge Point<br>Longitude (West) | Receiving Water |
|--------------------|---------------------------------|-------------------------------------|-------------------------------------|-----------------|
| 001                | Secondary Treated<br>Wastewater | 39° 26' 25"                         | 123° 49' 4"                         | Pacific Ocean   |

VALERIE L. QUINTO, CHAIR | MATTHIAS ST. JOHN, EXECUTIVE OFFICER

## Table 3. Administrative Information

| This Order was adopted on:                                                                                                                                                                                                                                                                     | June 19/20, 2019 |
|------------------------------------------------------------------------------------------------------------------------------------------------------------------------------------------------------------------------------------------------------------------------------------------------|------------------|
| This Order shall become effective on:                                                                                                                                                                                                                                                          | August 1, 2019   |
| This Order shall expire on:                                                                                                                                                                                                                                                                    | July 31, 2024    |
| The Permittee shall file a Report of Waste Discharge as an application for<br>reissuance of WDRs in accordance with title 23, California Code of Regulations,<br>(CCR) and an application for reissuance of a National Pollutant Discharge<br>Elimination System (NPDES) permit no later than: | August 1, 2023   |
| The U.S. Environmental Protection Agency (U.S. EPA) and the California Regional Water Quality Control Board, North Coast Region have classified this discharge as follows:                                                                                                                     | Minor            |

IT IS HEREBY ORDERED, that Waste Discharge Requirements (WDR) Order No. R1-2015-0024 and Monitoring and Reporting Program (MRP) No. R1-2015-0024, are rescinded upon the effective date of this Order except for enforcement purposes, and in order to meet the provisions contained in division 7 of the California Water Code (Water Code) (commencing with section 13000) and regulations and guidelines adopted thereunder, and the provisions of the federal Clean Water Act (CWA) and regulations and guidelines adopted thereunder, the Permittee shall comply with the requirements of this Order. This action in no way prevents the North Coast Regional Water Quality Control Board (Regional Water Board) from taking enforcement action for past violations of the previous permit.

I, Matthias St. John, Executive Officer, do hereby certify that this Order with all attachments is a full, true, and correct copy of the Order adopted by the California Regional Water Quality Control Board, North Coast Region, on **June 19/20, 2019.** 

Matthias St. John, Executive Officer

19\_0020\_FortBragg\_NPDES\_Proposed

#### Contents

| I.   | Faci  | lity Information<br>lings<br>harge Prohibitions                  | 4   |
|------|-------|------------------------------------------------------------------|-----|
| II.  | Find  | lings                                                            | 4   |
| III. | Disc  | harge Prohibitions                                               | 4   |
| IV.  | Efflu | lent Limitations and Discharge Specifications                    | 5   |
|      | A.    | Effluent Limitations – Discharge Point 001                       | 5   |
|      | B.    | Land Discharge Specifications and Requirements – Not Applicable  | 7   |
|      | C.    | Water Recycling Specifications and Requirements – Not Applicable | 7   |
|      | D.    | Other Requirements – Not Applicable                              | 7   |
| V.   | Rec   | eiving Water Limitations                                         | 7   |
|      | A.    | Surface Water Limitations                                        | 7   |
|      | B.    | Groundwater Limitations                                          | 9   |
| VI.  | Prov  | <i>v</i> isions                                                  | .10 |
|      | A.    | Standard Provisions                                              |     |
|      | B.    | Monitoring and Reporting Program Requirements                    | .11 |
|      | C.    | Special Provisions                                               | .11 |
| VII. | Con   | pliance Determination                                            | .18 |

# Tables

| Tublob                                                                            |   |
|-----------------------------------------------------------------------------------|---|
| Table 1. Permittee Information                                                    | 1 |
| Table 2. Discharge Locations                                                      | 1 |
| Table 3. Administrative Information                                               |   |
| Table 4. Effluent Limitations – Discharge Point 001 (Monitoring Location EFF-001) |   |
|                                                                                   |   |

# Attachments

| Attachment A – Definitions                            | 1 |
|-------------------------------------------------------|---|
| Attachment B – location MapB-                         |   |
| Attachment C – Flow Schematics and Plan view          |   |
| Attachment D – Standard Provisions                    |   |
| Attachment E – Monitoring and Reporting Program (MRP) | 1 |
| Attachment F – Fact Sheet                             |   |

# I. FACILITY INFORMATION

Information describing the Fort Bragg Municipal Improvement District No. 1 (Permittee) Fort Bragg Wastewater Treatment Facility (Facility) is summarized in Table 1 and in sections I and II of the Fact Sheet (Attachment F). Section I of the Fact Sheet also includes information regarding the Facility's permit application.

# II. FINDINGS

The California Regional Water Quality Control Board, North Coast Region (Regional Water Board), finds:

- A. Legal Authorities. This Order is issued pursuant to section 402 of the federal Clean Water Act (CWA) and implementing regulations adopted by the U.S. Environmental Protection Agency (U.S. EPA) and chapter 5.5, division 7 of the California Water Code (commencing with section 13370). It shall serve as a NPDES permit authorizing the Permittee to discharge into waters of the United States at the discharge location described in Table 2 subject to the Waste Discharge Requirements (WDRs). This Order also serves as WDRs pursuant to article 4, chapter 4, division 7 of the Water Code (commencing with section 13260).
- **B. Basis and Rationale for Requirements.** The Regional Water Board developed the requirements in this Order based on information submitted as part of the Permittee's application, monitoring and reporting programs, and other available information. The Fact Sheet (Attachment F) contains background information and rationale for the requirements in this Order and is hereby incorporated into this Order and constitutes Findings for this Order. Attachments A through E are also incorporated into this Order.
- **C. Provisions and Requirements Implementing State Law.** The provisions/requirements in subsections III.E, III.F, V.B, and VI.C.5.a of this Order and section X.E.1 of the MRP are included to implement state law only. These provisions/requirements are not required or authorized under the federal CWA; consequently, violations of these provisions/requirements are not subject to the enforcement remedies that are available for NPDES violations.
- **D.** Notification of Interested Parties. The Regional Water Board has notified the Permittee and interested agencies and persons of its intent to prescribe WDRs for the discharge and has provided them with an opportunity to submit their written comments and recommendations. Details of the notification are provided in the Fact Sheet.
- **E. Consideration of Public Comment.** The Regional Water Board, in a public meeting, heard and considered all comments pertaining to the discharge. Details of the Public Hearing are provided in the Fact Sheet.

# **III. DISCHARGE PROHIBITIONS**

- **A.** The discharge of any waste not disclosed by the Permittee or not within the reasonable contemplation of the Regional Water Board is prohibited.
- **B.** Creation of pollution, contamination, or nuisance, as defined by section 13050 of the Water Code is prohibited.
- **C.** The discharge of sludge or digester supernatant is prohibited, except as authorized under section VI.C.5.c of this Order (Sludge Disposal and Handling Requirements).

- **D.** The discharge of untreated or partially treated waste (receiving a lower level of treatment than described in section II.A of the Fact Sheet) from anywhere within the collection, treatment, or disposal systems is prohibited, except as provided for in Attachment D, Standard Provisions G (Bypass) and H (Upset).
- **E.** Any sanitary sewer overflow (SSO) that results in a discharge of untreated or partially treated wastewater to (a) waters of the state or (b) land and creates pollution, contamination, or nuisance, as defined in Water Code section 13050(m) is prohibited.
- **F.** The discharge of waste to land that is not owned by the Permittee, governed by District ordinance, or under agreement to use by the Permittee, or for which the Permittee has explicitly permitted such use, is prohibited, except for use for fire suppression as provided in title 22, section 60307(b) of the CCR.
- **G.** The discharge of waste at any point not described in Finding II.B of the Fact Sheet or authorized by a permit issued by the State Water Resources Control Board (State Water Board) or another Regional Water Board is prohibited.
- **H.** The average dry weather flow of waste through the Facility shall not exceed 0.8 million gallons per day (mgd), measured daily and averaged over a calendar month. The peak average daily wet weather flow of waste through the Facility shall not exceed an average daily wet weather flow of 4.9 mgd, measured daily. The peak monthly wet weather flow of waste to the Facility shall not exceed an average monthly wet weather flow of 2.2 mgd. Compliance with this prohibition shall be determined as defined in sections VII.J, VII.K, and VII.L of this Order.
- I. The discharge of any radiological, chemical, or biological warfare agent into waters of the state is prohibited under Water Code section 13375.
- J. The discharge of sludge directly into the ocean or into a waste stream that discharges to the ocean is prohibited.
- **K.** The bypassing of untreated wastes containing concentrations of pollutants in excess of those of Ocean Plan Tables 1 or 2 (2018) is prohibited.
- **L.** The acceptance of septage to a location other than an approved septage receiving station is prohibited.

# IV. EFFLUENT LIMITATIONS AND DISCHARGE SPECIFICATIONS

# A. Effluent Limitations – Discharge Point 001

- 1. Final Effluent Limitations Discharge Point 001
  - **a.** The discharge of treated wastewater shall maintain compliance with the following effluent limitations at Discharge Point 001, with compliance measured at Monitoring Location EFF-001, as described in the Monitoring and Reporting Program (MRP) (Attachment E).

|                                                                                                                                     |                    | Effluent Limitations <sup>1</sup> |                   |                  |                          |                          |                   |
|-------------------------------------------------------------------------------------------------------------------------------------|--------------------|-----------------------------------|-------------------|------------------|--------------------------|--------------------------|-------------------|
| Parameter                                                                                                                           | Units              | Average<br>Monthly                | Average<br>Weekly | Maximum<br>Daily | Instantaneous<br>Minimum | Instantaneous<br>Maximum | 6-Month<br>Median |
| Biochemical<br>Oxygen Demand<br>5-day @ 20°C<br>(BOD5)                                                                              | mg/L               | 30                                | 45                |                  |                          | -                        |                   |
| Oil and Grease                                                                                                                      | mg/L               | 25                                | 40                |                  |                          | 75                       |                   |
| Total Suspended<br>Solids (TSS)                                                                                                     | mg/L               | 30                                | 45                |                  |                          |                          |                   |
| Settleable Solids                                                                                                                   | ml/L               | 1.0                               | 1.5               |                  |                          | 3.0                      |                   |
| Turbidity                                                                                                                           | NTU                | 75                                | 100               |                  |                          | 225                      |                   |
| рН                                                                                                                                  | Standard<br>Units. |                                   |                   |                  | 6.0                      | 9.0                      |                   |
| Ammonia<br>Nitrogen, Total<br>(as N)                                                                                                | mg/L               |                                   |                   | 122              |                          | 306                      | 30.6              |
| Chlorine, Total<br>Residual                                                                                                         | μg/L               |                                   |                   | 408              |                          | 3,060                    | 102               |
| Table Notes:         1.       See Definitions in Attachment A and Compliance Determination discussion in section VII of this Order. |                    |                                   |                   |                  |                          |                          |                   |

# Table 4. Effluent Limitations – Discharge Point 001 (Monitoring Location EFF-001)

- **b. Percent Removal**. The average monthly percent removal of BOD<sub>5</sub> and TSS shall not be less than 85 percent. Percent removal shall be determined from the monthly average value of influent wastewater concentration in comparison to the monthly average value of effluent concentration for the same constituent over the same time period as measured at Monitoring Locations INF-001 and EFF-001, respectively.
- **c. Disinfection**. Disinfected effluent discharged from the Facility through Discharge Point 001 to the Pacific Ocean shall not contain bacteria exceeding the following concentrations, as measured at Monitoring Location EFF-001:<sup>1</sup>

# i. Enterococci

- (a) The 6-week rolling geometric mean of enterococci shall not exceed 30 colony forming units (CFU) per 100 mL; and
- (b) No sample shall exceed a CFU of 110 per 100 mL.

# ii. Total Coliform Organisms

- (a) The median value of total coliform bacteria shall not exceed an MPN of 70 per 100 mL in a calendar month; and
- (b) No sample shall exceed an MPN of 230 per 100 mL.

<sup>&</sup>lt;sup>1</sup> See section VII.H of this Order regarding compliance with bacteriological limitations.

# 2. Interim Effluent Limitations – Not Applicable

This Order does not establish interim effluent limitations or schedules for compliance with final limitations.

# B. Land Discharge Specifications and Requirements – Not Applicable

This Order does not authorize discharges to land.

# C. Water Recycling Specifications and Requirements – Not Applicable

This Order does not authorize discharges of recycled water.

# D. Other Requirements - Not Applicable

# V. RECEIVING WATER LIMITATIONS

Receiving water limitations are based on water quality objectives contained in the Ocean Plan (Surface Water Limitations) and the Basin Plan (Groundwater Limitations) and are a required part of this Order. Receiving water conditions not in conformance with the limitations are not necessarily a violation of this Order. Compliance with receiving water limitations shall be measured at monitoring locations described in the MRP (Attachment E). The Regional Water Board may require an investigation to determine cause and culpability prior to asserting that a violation has occurred.

## A. Surface Water Limitations

Discharges from the Facility shall not cause the following in the receiving water upon completion of initial dilution:

# 1. Ocean Plan

#### a. Bacterial Characteristics

- i. Water-Contact Standards. Within a zone bounded by the shoreline and a distance of 1,000 feet from the shoreline or the 30-foot depth contour, whichever is further from the shoreline, and in areas outside this zone designated for water contact recreation use by the Regional Water Board, but including all kelp beds, the following bacteriological objectives shall be maintained throughout the water column:
  - (a) A 30-day geometric mean of fecal coliform density not to exceed 200 per 100 mL, calculated based on the five most recent samples from each site, and a single sample maximum not to exceed 400 per 100 mL.
  - **(b)** A 6-week rolling geometric mean of enterococci not to exceed 30 CFU per 100 mL, calculated weekly, and a statistical threshold value of 110 CFU per 100 mL not to be exceeded by more than 10 percent of the samples collected in a calendar month, calculated in a static manner.
- **ii. Shellfish Harvesting Standards.** At all areas where shellfish may be harvested for human consumption, as determined by the Regional Water Board, the following bacterial objectives shall be maintained throughout the water column:

(a) The median total coliform density shall not exceed 70 per 100 mL, and not more than 10 percent of the samples shall exceed 230 per 100 mL.

## iii. Physical Characteristics

- (a) Floating particulates and oil and grease shall not be visible.
- **(b)** The discharge of waste shall not cause aesthetically undesirable discoloration of the ocean surface.
- (c) Natural light shall not be significantly reduced at any point outside the initial dilution zone as the result of the discharge of waste.
- (d) The rate of deposition of inert solids and the characteristics of inert solids in ocean sediments shall not be changed such that benthic communities are degraded.

# iv. Chemical Characteristics

- (a) The dissolved oxygen concentration shall not at any time be depressed more than 10 percent from that which occurs naturally, as the result of the discharge of oxygen demanding waste materials.
- **(b)** The pH shall not be changed at any time more than 0.2 units from that which occurs naturally.
- **(c)** The dissolved sulfide concentration of waters in and near sediments shall not be significantly increased above that present under natural conditions.
- (d) The concentration of substances set forth in chapter II, Table 1 of the Ocean Plan shall not be increased in marine sediments to levels which would degrade indigenous biota.
- (e) The concentration of organic materials in marine sediments shall not be increased to levels that would degrade marine life.
- (f) Nutrient materials shall not cause objectionable aquatic growths or degrade indigenous biota.
- (g) Discharges shall not cause exceedances of water quality objectives for ocean waters of the state established in chapter II, Table 1 of the Ocean Plan.
- (h) Discharge of radioactive waste shall not degrade marine life.

# v. Biological Characteristics

- (a) Marine communities, including vertebrate, invertebrate and plant species, shall not be degraded.
- **(b)** The natural taste, odor, and color of fish, shellfish, or other marine resources used for human consumption shall not be altered.
- (c) The concentration of organic materials in fish, shellfish, or other marine resources used for human consumption shall not bioaccumulate to levels that are harmful to human health.

## vi. General Standards

- (a) The discharge shall not cause a violation of any applicable water quality standard for the receiving waters adopted by the Regional Water Board or the State Water Board as required by the CWA and regulations adopted thereunder.
- **(b)** Waste management systems that discharge to the ocean must be designed and operated in a manner that will maintain the indigenous marine life and a healthy and diverse marine community.
- (c) Waste discharged to the ocean must be essentially free of:
  - (1) Material that is floatable or will become floatable upon discharge.
  - (2) Settleable material or substances that may form sediments which will degrade benthic communities or other aquatic life.
  - (3) Substances which will accumulate to toxic levels in marine waters, sediments or biota.
  - (4) Substances that significantly decrease the natural light to benthic communities and other marine life.
  - **(5)** Materials that result in aesthetically undesirable discoloration of the ocean surface.
- (d) Waste effluents shall be discharged in a manner which provides sufficient initial dilution to minimize the concentrations of substances not removed in the treatment.
- **(e)** Location of waste discharges must be determined after a detailed assessment of the oceanographic characteristics and current patterns to assure that:
  - (1) Pathogenic organisms and viruses are not present in areas where shellfish are harvested for human consumption or in areas used for swimming or other body-contact sports.
  - (2) Natural water quality conditions are not altered in areas designated as being of special biological significance or areas that existing marine laboratories use as a source of seawater.
  - (3) Maximum protection is provided to the marine environment.
  - (4) The discharge does not adversely affect recreational beneficial uses such as surfing and beach walking.

#### **B.** Groundwater Limitations

1. The collection, treatment, storage, and disposal of wastewater shall not cause degradation of groundwater quality unless a technical evaluation is performed that demonstrates that any degradation that could reasonably be expected to occur, after implementation of all regulatory requirements (e.g., Basin Plan) and reasonable best management practices

(BMPs), will not violate groundwater quality objectives or cause impacts to beneficial uses of groundwater.

- **2.** The collection, treatment, storage, and disposal of wastewater shall not cause or contribute to levels of chemical constituents in groundwater that exceed the maximum and secondary maximum contaminant levels (MCLs and SMCLs) established for these pollutants in the CCR, title 22, Table 64431-A, Table 64444-A, Table 64449-A, and Table 64449-B.
- **3.** The collection, treatment, storage, and disposal of wastewater shall not cause or contribute to levels of radionuclides in groundwater in concentrations that cause nuisance or adversely affect beneficial uses, nor in excess of the MCLs and SMCLs established for these pollutants in the CCR, title 22, Table 64442 and Table 64443.
- **4.** The collection, treatment, storage, and disposal of wastewater shall not cause groundwater to contain taste- or odor-producing substances in concentrations that cause nuisance or adversely affect beneficial uses.
- **5.** The collection, treatment, storage, and disposal of wastewater shall not cause the median of the most probable number of coliform organisms over any 7-day period to exceed 1.1 MPN/100 mL or 1 colony/100 mL in groundwaters used for domestic or municipal supply (MUN).
- 6. The collection, treatment, storage and disposal of wastewater shall not cause groundwater to contain toxic substances in concentrations that are toxic to, or that produce detrimental physiological responses in humans, or that adversely affects beneficial uses. This limitation applies regardless of whether the toxicity is caused by a single substance or the synergistic effect of multiple substances.

# VI. PROVISIONS

# A. Standard Provisions

- **1. Federal Standard Provisions.** The Permittee shall comply with all Standard Provisions included in Attachment D of this Order.
- 2. **Regional Water Board Standard Provisions.** The Permittee shall comply with the following Regional Water Board standard provisions. In the event that there is any conflict, duplication, or overlap between provisions specified by this Order, the more stringent provision shall apply:
  - **a.** Failure to comply with provisions or requirements of this Order, or violation of other applicable laws or regulations governing discharges from this Facility, may subject the Permittee to administrative or civil liabilities, criminal penalties, and/or other enforcement remedies to ensure compliance. Additionally, certain violations may subject the Permittee to civil or criminal enforcement from appropriate local, state, or federal law enforcement entities.
  - **b.** In the event the Permittee does not comply or will be unable to comply for any reason, with any prohibition, final effluent limitation, receiving water limitation, or provision of this Order that may result in a significant threat to human health or the environment, such as inundation of treatment infrastructure, breach of pond containment, sanitary

sewer overflow, etc., that results in a discharge to a drainage channel or a surface water, the Permittee shall notify Regional Water Board staff within 24 hours of having knowledge of such non-compliance. Spill notification and reporting shall be conducted in accordance with section V.E of Attachment D and section X.E of the MRP (Attachment E).

# B. Monitoring and Reporting Program Requirements

The Permittee shall comply with the MRP, included as Attachment E to this Order, and future revisions thereto.

#### C. Special Provisions

- 1. Reopener Provisions
  - **a. Standard Revisions.** If applicable water quality standards are promulgated or approved pursuant to section 303 of the CWA, or amendments thereto, the Regional Water Board may reopen this Order and make modifications in accordance with such revised standards.
  - **b. Reasonable Potential.** This Order may be reopened for modification to include an effluent limitation if monitoring establishes that the discharge causes, or has the reasonable potential to cause or contribute to, an excursion above a water quality criterion or objective applicable to the receiving water.
  - **c.** Whole Effluent Toxicity. As a result of a Toxicity Reduction Evaluation (TRE), this Order may be reopened to include a narrative or numeric chronic toxicity limitation, a new acute toxicity limitation, and/or a limitation for a specific toxicant identified in the TRE. Additionally, if a numeric chronic toxicity water quality objective is adopted by the State Water Board, this Order may be reopened to include a numeric chronic toxicity effluent limitation based on that objective.
  - **d. 303(d)-Listed Pollutants.** If an applicable total maximum daily load (TMDL) (see Fact Sheet, section III.D) program is adopted, this Order may be reopened and effluent limitations for the pollutant(s) that are the subject of the TMDL may be modified or imposed to conform this Order to the TMDL requirements.

#### 2. Special Studies, Technical Reports and Additional Monitoring Requirements

a. Disaster Preparedness Assessment Report and Action Plan. Natural disasters, extreme weather events, sea level rise, and shifting precipitation patterns, some of which are projected to intensify due to climate change, have significant implications for wastewater treatment and operations. Some natural disasters are expected to become more frequent and extreme according to the current science on climate change. In order to ensure that Facility operations are not disrupted, compliance with conditions of this Order are achieved, and receiving waters are not adversely impacted by permitted and unpermitted discharges, the Permittee shall submit a Disaster Preparedness Assessment Report and Action Plan to the Regional Water Board by June 1, 2022, for Executive Officer review and approval. The Permittee shall: (1) conduct an assessment of the wastewater treatment facility, operations, collection, and discharge systems to determine areas of short- and longterm vulnerabilities related to natural disasters and extreme weather, including sea level rise and other conditions projected by climate change science, if applicable; the assessment shall consider, as applicable, impacts to plant operations due to changing influent and receiving water quality, rising sea level, storm surges, fires, floods, earthquakes, tsunamis, back-to-back severe storms, and other extreme conditions that pose a risk to plant operations and water quality; (2) identify control measures needed to protect, improve, and maintain wastewater infrastructure, waste discharge compliance, and receiving water quality in the event of a natural disaster or, if applicable, under conditions resulting from climate change; (3) develop a schedule to implement necessary control measures. Control measures shall include, but are not limited to, emergency procedures, contingency plans, alarm/notification systems, training, backup power and equipment, and the need for planned mitigations to ameliorate potential risks associated with extreme weather events and changing conditions resulting from climate change; and (4) implement the necessary control measures per the approved schedule of implementation.

## 3. Best Management Practices and Pollution Prevention

## a. Pollutant Minimization Program (PMP)

- i. The Permittee shall, as required by the Regional Water Board Executive Officer (hereafter Executive Officer), develop and conduct a PMP, as further described below, when there is evidence (e.g., sample results from analytical methods more sensitive than those methods required by this Order, presence of whole effluent toxicity, health advisories for fish consumption, results of benthic or aquatic organism tissue sampling) that a priority pollutant is present in the effluent above an effluent limitation and either:
  - (a) The concentration of the pollutant is reported as "Detected, but Not Quantified" (DNQ) and the effluent limitation is less than the reporting limit (RL);
  - **(b)** A sample result is reported as non-detect (ND) and the effluent limitation is less than the method detection limit (MDL), using definitions described in Attachment A and reporting protocols described in MRP section X.B.5.
- **ii.** The PMP shall include, but not be limited to, the following actions and submittals acceptable to the Regional Water Board:
  - (a) An annual review and semi-annual monitoring of potential sources of the reportable priority pollutant(s), which may include fish tissue monitoring and other bio-uptake sampling;
  - **(b)** Quarterly monitoring for the reportable priority pollutant(s) in the influent to the wastewater treatment system;

- (c) Submittal of a control strategy designed to proceed toward the goal of maintaining concentrations of the reportable priority pollutant(s) in the effluent at or below the effluent limitation;
- (d) Implementation of appropriate cost-effective control measures for the reportable priority pollutant(s), consistent with the control strategy; and
- (e) An annual status report that shall be submitted as part of the Annual Facility Report due **March 1st** to the Regional Water Board and shall include:
  - (1) All PMP monitoring results for the previous year;
  - (2) A list of potential sources of the reportable pollutant(s);
  - (3) A summary of all actions undertaken pursuant to the control strategy; and
  - (4) A description of actions to be taken in the following year.

## 4. Construction, Operation and Maintenance Specifications

- a. **Proper Operation and Maintenance.** This Order (Attachment D, Standard Provision I.D) requires that the Permittee at all times properly operate and maintain all facilities and systems of treatment and control (and related appurtenances) that are installed or used by the Permittee to achieve compliance with this Order. Proper operation and maintenance includes adequate laboratory quality control and appropriate quality assurance procedures.
- **b. Operation and Maintenance Manual.** The Permittee shall maintain an updated Operation and Maintenance (O&M) Manual for the operational components of the Facility. The Permittee shall update the O&M Manual, as necessary, to conform to changes in operation and maintenance of the Facility. The Permittee shall operate and maintain the Facility in accordance with the most recently updated O&M Manual. The O&M Manual shall be readily available to operating personnel onsite and for review by state or federal inspectors. The O&M Manual shall include the following.
  - i. Description of the Facility's organizational structure showing the number of employees, duties and qualifications, and plant attendance schedules (daily, weekends and holidays, part-time, etc.). The description should include documentation that the personnel are knowledgeable and qualified to operate the Facility so as to achieve the required level of treatment at all times.
  - **ii.** Detailed description of safe and effective operation and maintenance of treatment processes, process control instrumentation and equipment.
  - iii. Description of laboratory and quality assurance procedures.
  - iv. Process and equipment inspection and maintenance schedules.
  - **v.** Description of safeguards to assure that, should there be reduction, loss, or failure of electric power, the Permittee will be able to comply with requirements of this Order.

- vi. Description of preventive (fail-safe) and contingency (response and cleanup) plans for controlling accidental discharges, and for minimizing the effect of such events. These plans shall identify the possible sources (such as loading and storage areas, power outage, waste treatment unit failure, process equipment failure, tank and piping failure) of accidental discharges, untreated or partially treated waste bypass, and polluted drainage.
- c. New/Upgraded Facility Certification Report. All proposed new treatment facilities and expansions of existing treatment facilities shall be completely constructed and operable prior to initiation of the discharge from the new or expanded facilities. The Permittee shall submit a certification report for each new treatment facility, expansion of an existing facility, and design capacity re-ratings, prepared by the design engineer. For design capacity re-ratings, the certification report shall be prepared by the engineer who evaluated the treatment facility design capacity. The signature and engineering license number of the engineer preparing the certification report shall be affixed to the report.
  - i. The certification report shall:
    - (a) Identify the dates when testing and full operation of the new treatment facilities occurred.
    - **(b)** Demonstrate that the Facility was constructed to meet the design criteria and identify any changes that occurred in relation to the original design plans. This may include submittal of the as-built drawings and a narrative description of any changes that occurred in relation to the original design plans.
    - **(c)** Identify and certify the design capacity of the treatment facility, including wet- and dry-weather flow capacities; and
    - (d) Certify the adequacy of each component of the treatment facility to meet requirements of this Order.

# 5. Special Provisions for Municipal Facilities (POTWs Only)

# a. Wastewater Collection Systems

# i. Statewide General WDRs for Sanitary Sewer Systems

The Permittee has coverage under, and is separately subject to, the requirements of State Water Board Order No. 2006-0003-DWQ, Statewide General WDRs for Sanitary Sewer Systems, as amended by Order No. WQ 2013-0058-EXEC, and any subsequent revisions. As such, the Permittee provides notification and reporting of SSOs in accordance with the requirements of Order Nos. 2006-0003-DWQ and WQ 2013-0058-EXEC and any revisions thereto for operation of its wastewater collection system.

#### b. Source Control and Pretreatment Provisions

i. **Source Control Program Technical Report.** The Permittee shall submit a source control program technical report to the Executive Officer that describes the

Permittee's source control program, including identification of staff and budget resources, and a written plan for ensuring that the Permittee is adequately assessing industrial, commercial, and residential discharges to the Facility. The written plan shall address how the Permittee will implement the specific source control provisions identified in items ii.(a) through (e), immediately below. The source control program technical report shall be submitted to the Executive Officer by **August 1, 2020**.

- **ii.** The Permittee shall perform source control functions and provide a summary of source control activities conducted in the Annual Report (due **March 1st** to the Regional Water Board). Source control functions and requirements shall include the following:
  - (a) Implement the necessary legal authorities to monitor and enforce source control standards, restrict discharges of toxic materials to the collection system and inspect facilities connected to the system.
  - **(b)** If waste haulers are allowed to discharge to the Facility, establish a waste hauler permit system, to be reviewed by the Executive Officer, to regulate waste haulers discharging to the collection system or Facility.
  - (c) Industrial Waste Survey (IWS). The results of the IWS and priority pollutant monitoring conducted during the term of Order R1-2015-0024 shall be submitted to the Regional Water Board in a written report no later than March 4, 2020. The written report shall include a certification report indicating whether the Facility receives pollutants from any industrial user (IU) that would require the Permittee to establish a pretreatment program in accordance with 40 C.F.R. part 403.
  - (d) Industrial Waste Inventory. The Permittee shall continuously track changes in the commercial and industrial user base to maintain an up-to-date record of all industrial and commercial users discharging waste to the Permittee's collection system. The Permittee shall use all appropriate methods which may include but not be limited to additional IWS, reviewing water and sewer billing records, City building permit reviews, and drive-by and walk-in inspections. The Permittee shall provide an updated inventory of all identified industrial users in the service area by category (i.e., SIU, NSCIU, etc.) and permitting status in its annual report to the Regional Water Board. At a minimum, the inventory shall identify the following information for each industrial user: the user name, whether it qualifies as a significant user; the average flow rate; the SIC code; any pretreatment being implemented by each industrial user; and whether or not the Permittee has issued a permit to any of the identified industrial users.
  - (e) Perform public outreach to educate industrial, commercial, and residential users about the importance of preventing discharges of industrial and toxic wastes to the wastewater treatment plant, at least once per year.

- (f) Perform on-going inspections and monitoring, as necessary, to ensure adequate source control.
- **iii.** In the event that the Permittee identifies industrial wastes subject to regulation under the NPDES Pretreatment Program being discharged to the wastewater treatment plant, or the Regional Water Board or its Executive Officer determines that circumstances warrant pretreatment requirements in order to prevent interference [40 C.F.R. §403.3(j)] or Pass Through [40 C.F.R. §403.3(n)] with the wastewater treatment Facility, then:
  - (a) The Permittee shall notify the Regional Water Board within 30 days after there are discharges that trigger the pretreatment requirements;
  - (b) The Permittee shall submit a revised ROWD and the pretreatment program for the Regional Water Board's review and approval as soon as possible, but not more than one year after the Permittee's notification to the Regional Water Board of the need for pretreatment requirements being triggered;
  - **(c)** The Permittee shall enforce the federal categorical pretreatment standards on all categorical industrial users (CIUs);
  - (d) The Permittee shall notify each CIU of its discharge effluent limits. The limits must be as stringent as the pretreatment standards contained in the applicable federal category (40 C.F.R. part 400-699). The Permittee may develop more stringent, technology-based local limits if it can show cause; and
  - (e) The Permittee shall notify the Regional Water Board if any CIU violates its discharge effluent limits.
- **iv.** The Regional Water Board retains the right to take legal action against an industrial user and/or the Permittee where a user fails to meet the approved applicable federal, state, or local pretreatment standards.
- v. The Regional Water Board may amend this Order, at any time, to require the Permittee to develop and implement an industrial pretreatment program pursuant to the requirements of 40 C.F.R. part 403 if the Regional Water Board finds that the Facility receives pollutants from an IU that is subject to pretreatment standards, or if other circumstances so warrant.

# c. Sludge Disposal and Handling Requirements

i. Sludge, as used in this Order, means the solid, semisolid, and liquid residues removed during primary, secondary, or advanced wastewater treatment processes. Solid waste refers to grit and screenings generated during preliminary treatment. Biosolids refers to sludge that has been treated, tested, and demonstrated to be capable of being beneficially and legally used pursuant to federal and state regulations as a soil amendment for agriculture, silviculture, horticulture, and land reclamation activities.

- **ii.** All collected sludges and other solid waste removed from liquid wastes shall be removed from screens, sumps, ponds, and tanks as needed to ensure optimal plant operation and disposed of in accordance with applicable federal and state regulations.
- **iii.** The use and disposal of biosolids shall comply with all of the land application and disposal requirements in 40 C.F.R. part 503, which are enforceable by the U.S. EPA, not the Regional Water Board. If during the life of this Order, the state accepts primacy for implementation of 40 C.F.R. part 503, the Regional Water Board may also initiate enforcement where appropriate.
- iv. Sludge or biosolids that are disposed of in a municipal solid waste landfill or used as daily landfill cover shall meet the applicable requirements of 40 C.F.R. part 258. In the annual self-monitoring report, the Permittee shall report the amount of sludge placed in a landfill and the landfill(s) which received the sludge or biosolids.
- **v.** The Permittee shall take all reasonable steps to prevent and minimize any sludge use or disposal in violation of this Order that may adversely affect human health or the environment.
- **vi.** Solids and sludge treatment, storage, and disposal or reuse shall not create a nuisance, such as objectionable odors or flies, and shall not result in groundwater contamination.
- **vii.** Solids and sludge treatment and storage sites shall have facilities adequate to divert surface water runoff from adjacent areas, protect the boundaries of the site from erosion, and prevent drainage from the treatment and storage site. Adequate protection is defined as protection from a design storm with a 100-year recurrence interval and 24-hour duration.
- **viii.** The discharge of sewage sludge and solids shall not cause waste material to be in a position where it is, or can be, conveyed from the treatment and storage sites and deposited in the waters of the state.
- **ix.** For the land application of biosolids as soil amendment, the Permittee shall submit a report of waste discharge or the Permittee may dispose of biosolids at another appropriately permitted facility.
- **x.** New sludge treatment and storage facilities must comply with the requirements of the Water Code and title 27 of the CCR for the protection of water quality.

# d. Operator Certification

Supervisors and operators of municipal wastewater treatment facilities shall possess a certificate of appropriate grade in accordance with title 23, CCR, section 3680. The State Water Board may accept experience in lieu of qualification training. In lieu of a properly certified wastewater treatment facility operator, the State Water Board may approve use of a water treatment facility operator of appropriate grade certified by DDW where water recycling is involved.

## e. Adequate Capacity

If the Facility will reach capacity within 4 years, the Permittee shall notify the Regional Water Board. A copy of such notification shall be sent to appropriate local elected officials, local permitting agencies, and the press. Factors to be evaluated in assessing reserve capacity shall include, at a minimum, (1) comparison of the wet weather design flow with the highest daily flow, and (2) comparison of the average dry weather design flow with the lowest 30-day flow. The Permittee shall demonstrate that adequate steps are being taken to address the capacity problem. The Permittee shall submit a technical report to the Regional Water Board showing how flow volumes will be prevented from exceeding capacity, or how capacity will be increased, within 120 days after **providing notification to the Regional Water Board**, or within 120 days after receipt of Regional Water Board notification that the Facility will reach capacity within 4 years. The time for filing the required technical report may be extended by the Regional Water Board. An extension of 30 days may be granted by the Executive Officer, and longer extensions may be granted by the Regional Water Board itself. [CCR title 23, section 2232].

# 6. Other Special Provisions

## a. Storm Water

For the control of storm water discharges from the Facility, if required, the Permittee shall seek separate authorization to discharge under the requirements of the State Water Board's Water Quality Order No. 2014-0057-DWQ, NPDES General Permit No. CAS000001, General Permit for Storm Water Discharges Associated with Industrial Activities (or subsequent renewed versions of the NPDES General Permit CAS000001), which is not incorporated by reference in this Order.

BMPs to control the run-on of storm water to the Facility site shall be maintained and upgraded as necessary. The Permittee shall describe the effectiveness of these storm water BMPs, as well as activities to maintain and upgrade these BMPs during the previous year, in its annual report to the Regional Water Board.

#### 7. Compliance Schedules – Not Applicable

This Order does not establish interim effluent limitations or schedules of compliance for final numeric effluent limitations.

#### VII. COMPLIANCE DETERMINATION

Compliance with the discharge prohibitions and effluent limitations contained in sections III and IV of this Order, respectively, will be determined as specified below.

# A. Compliance with Effluent Limitations

**1. Single Constituent Effluent Limitations.** The Permittee is out of compliance with the effluent limitation if the concentration of the pollutant (see section VII.C) in the monitoring sample is greater than the effluent limitation and greater than or equal to the reported Minimum Level (ML).

2. Effluent Limitations Expressed as a Sum of Several Constituents. The Permittee is out of compliance with an effluent limitation which applies to the sum of a group of chemicals (e.g., PCBs) if the sum of the individual pollutant concentrations is greater than the effluent limitation. Individual pollutants of the group will be considered to have a concentration of zero if the constituent is reported as non-detect (ND) or detected but not quantified (DNQ).

# B. Multiple Sample Data

When determining compliance with an AMEL for priority pollutants, and more than one sample result is available, the Permittee shall compute the arithmetic mean unless the data set contains one or more reported determinations of "Detected, but Not Quantified" (DNQ) or "Not Detected" (ND). In those cases, the Permittee shall compute the median in place of the arithmetic mean in accordance with the following procedure.

- **1.** The data set shall be ranked from low to high, ranking the reported ND determinations lowest, DNQ determinations next, followed by quantified values (if any). The order of the individual ND or DNQ determinations is unimportant.
- 2. The median value of the data set shall be determined. If the data set has an odd number of data points, then the median is the middle value. If the data set has an even number of data points, then the median is the average of the two middle values, unless one or both of the points are ND or DNQ, in which case the median value shall be the lower of the two data points where DNQ is lower than a value and ND is lower than DNQ and a value of zero shall be used for the ND or DNQ value in the median calculation for compliance purposes only. Using a value of zero for DNQ or ND samples does not apply when performing reasonable potential or antidegradation analyses.

# C. Average Monthly Effluent Limitation (AMEL)

If the average (or when applicable, the median determined by subsection B, above, for multiple sample data) of daily discharges over a calendar month exceeds the AMEL for a given parameter, this will represent a single violation, though the Permittee will be considered out of compliance for each day of that month for that parameter (e.g., resulting in 31 days of non-compliance in a 31-day month). If only a single sample is taken during the calendar month and the analytical result for that sample exceeds the AMEL, the Permittee will be considered out of compliance for that calendar month. The Permittee will only be considered out of compliance for days when the discharge occurs. If there are ND or DNQ results for a specific constituent in a calendar month, the Permittee shall calculate the median of all sample results within that month for compliance determination with the AMEL as described in section VII.B, above.

# D. Average Weekly Effluent Limitation (AWEL)

If the average (or when applicable, the median determined by subsection B, above, for multiple sample data) of daily discharges over a calendar week exceeds the AWEL for a given parameter, this will represent a single violation, though the Permittee will be considered out of compliance for each day of that week for that parameter, resulting in 7 days of non-compliance. If only a single sample is taken during the calendar week and the analytical result for that sample exceeds the AWEL, the Permittee will be considered out of compliance for that calendar week. The Permittee will only be considered out of compliance for days when the discharge occurs. If there are ND or DNQ results for a specific constituent in a calendar week, the Permittee shall calculate

the median of all sample results within that week for compliance determination with the AWEL as described in section VII.B, above.

# E. Maximum Daily Effluent Limitation (MDEL)

If a daily discharge (or when applicable, the median determined by subsection B, above, for multiple sample data of a daily discharge) exceeds the MDEL for a given parameter, the Permittee will be considered out of compliance for that parameter for that 1 day only within the reporting period.

# F. Instantaneous Minimum Effluent Limitation

If the analytical result of a single grab sample is lower than the instantaneous minimum effluent limitation for a parameter, the Permittee will be considered out of compliance for that parameter for that single sample. Non-compliance for each sample will be considered separately (e.g., the results of two grab samples taken within a calendar day that both are lower than the instantaneous minimum effluent limitation would result in two instances of non-compliance with the instantaneous minimum effluent limitation).

If the Permittee monitors pH continuously, pursuant to 40 C.F.R. section 401.17, the Permittee shall be in compliance with the pH limitation specified herein provided that both of the following conditions are satisfied: (1) the total sum of time during which the pH values are outside the required range of pH values shall not exceed 7 hours and 26 minutes in any calendar month; and (2) no individual excursion from the range of pH values shall exceed 60 minutes.

# G. Instantaneous Maximum Effluent Limitation

If the analytical result of a single grab sample is higher than the instantaneous maximum effluent limitation for a parameter, the Permittee will be considered out of compliance for that parameter for that single sample. Non-compliance for each sample will be considered separately (e.g., the results of two grab samples taken within a calendar day that both exceed the instantaneous maximum effluent limitation would result in two instances of non-compliance with the instantaneous maximum effluent limitation).

If the Permittee monitors pH continuously, pursuant to 40 C.F.R. section 401.17, the Permittee shall be in compliance with the pH limitation specified herein provided that both of the following conditions are satisfied: (1) the total sum of time during which the pH values are outside the required range of pH values shall not exceed 7 hours and 26 minutes in any calendar month; and (2) no individual excursion from the range of pH values shall exceed 60 minutes.

# H. Bacteriological Limitations (Fecal Coliform Bacteria, Enterococci, and Total Coliform Bacteria)

- **1.** The geometric mean<sup>2</sup> for enterococci in section IV.A.1.c.ii(a) shall be calculated weekly based on six or more effluent sample results collected within the last rolling 6-week period.
- **2. Median.** The median is the central tendency concentration of the pollutant. The data set shall be ranked from low to high, ranking the ND concentrations lowest, followed by quantified values. The median value is determined based on the number of data points in

<sup>&</sup>lt;sup>2</sup> See definition in Attachment A.

the set. If the data set has an odd number of data points, then the median is the middle value. If the data set has an even number of data points, the median is the average of the two middle values, unless one or both points are ND or DNQ, in which case the median value shall be the lower of the two middle data points. DNQ is lower than a detected value, and ND is lower than DNQ.

# I. Chronic Toxicity

Compliance with the accelerated monitoring and TRE provisions shall constitute compliance with the chronic toxicity requirements, as specified in the MRP (Attachment E, sections V.A and V.B).

## J. Average Dry Weather Flow

Compliance with the average dry weather flow prohibition in section III.H of this Order will be determined once each calendar year by evaluating all equalized influent flow data collected at Monitoring Location INF-002 in a calendar year. The flow through the Facility, measured daily and averaged monthly, must be 0.8 mgd or less for the month with the lowest average monthly flow.

# K. Peak Daily Wet Weather Flow

The peak daily wet weather flow is the maximum flow rate that occurs over a 24-hour period. Compliance with the peak daily wet weather flow prohibition in section III.H of this Order will be determined daily by measuring the daily average equalized influent flow at Monitoring Location INF-002. If the measured daily average flow exceeds 4.9 mgd, the discharge does not comply with Prohibition III.H of this Order.

#### L. Peak Monthly Wet Weather Flow

The peak monthly wet weather flow is the highest average monthly influent flow that is allowed. Compliance with the peak monthly wet weather flow prohibition in section III.H of this Order will be determined by averaging all of the average daily flows at Monitoring Location INF-001 each calendar month. If the calculated average monthly flow exceeds 2.2 mgd in any calendar month, the discharge does not comply with Prohibition III.H of this Order.

# M. Six-Month Median Effluent Limitations

The six-month median effluent limitations shall apply as a moving median of daily values for any 180-day period in which daily values represent flow weighted average concentrations within a 24-hour period. For intermittent discharges, the daily value shall be considered to equal zero for days on which no discharge occurred.

## **ATTACHMENT A – DEFINITIONS**

#### Areas of Special Biological Significance (ASBS)

Those areas designated by the State Water Resources Control Board (State Water Board) as ocean areas requiring protection of species or biological communities to the extent that alteration of natural water quality is undesirable. All Areas of Special Biological Significance are also classified as a subset of STATE WATER QUALITY PROTECTION AREAS.

## Arithmetic Mean (µ)

Also called the average is the sum of measured values divided by the number of samples. For ambient water concentrations, the arithmetic mean is calculated as follows:

Arithmetic mean =  $\mu$  =  $\Sigma x / n$  where:  $\Sigma x$  is the sum of the measured ambient water concentrations, and n is the number of samples.

## **Average Monthly Effluent Limitation (AMEL)**

The highest allowable average of daily discharges over a calendar month, calculated as the sum of all daily discharges measured during a calendar month divided by the number of daily discharges measured during that month.

#### **Average Weekly Effluent Limitation (AWEL)**

The highest allowable average of daily discharges over a calendar week (Sunday through Saturday), calculated as the sum of all daily discharges measured during a calendar week divided by the number of daily discharges measured during that week.

#### **Bioaccumulative Pollutants**

Substances taken up by an organism from its surrounding medium through gill membranes, epithelial tissue, or from food and subsequently concentrated and retained in the body of the organism.

#### **Carcinogenic Pollutants**

Substances that are known to cause cancer in living organisms.

#### Chlordane

Shall mean the sum of chlordane-alpha, chlordane-gamma, chlordene-alpha, chlordene-gamma, nonachloralpha, nonachlor-gamma, and oxychlordane

#### **Chronic Toxicity**

This parameter shall be used to measure the acceptability of waters for supporting a healthy marine biota until improved methods are developed to evaluate biological response. See also Test of Significant Toxicity.

#### **Coefficient of Variation (CV)**

A measure of the data variability and is calculated as the estimated standard deviation divided by the arithmetic mean of the observed values.

## **Daily Discharge**

Daily Discharge is defined as either: (1) the total mass of the constituent discharged over the calendar day (12:00 am through 11:59 pm) or any 24-hour period that reasonably represents a calendar day for purposes of sampling (as specified in the permit), for a constituent with limitations expressed in units of mass or; (2) the unweighted arithmetic mean measurement of the constituent over the day for a constituent with limitations expressed in other units of measurement (e.g., concentration).

The daily discharge may be determined by the analytical results of a composite sample taken over the course of one day (a calendar day or other 24-hour period defined as a day) or by the arithmetic mean of analytical results from one or more grab samples taken over the course of the day.

For composite sampling, if 1 day is defined as a 24-hour period other than a calendar day, the analytical result for the 24-hour period will be considered as the result for the calendar day in which the 24-hour period ends.

## DDT

Shall mean the sum of 4,4'DDT, 2,4'DDT, 4,4'DDE, 2,4'DDE, 4,4'DDD, and 2,4'DDD.

## Degrade

Degradation shall be determined by comparison of the waste field and reference site(s) for characteristic species diversity, population density, contamination, growth anomalies, debility, or supplanting of normal species by undesirable plant and animal species. Degradation occurs if there are significant differences in any of three major biotic groups, namely, demersal fish, benthic invertebrates, or attached algae. Other groups may be evaluated where benthic species are not affected, or are not the only ones affected.

#### Detected, but Not Quantified (DNQ)

Sample results that are less than the reported Minimum Level, but greater than or equal to the laboratory's MDL. Sample results reported as DNQ are estimated concentrations.

#### Dichlorobenzenes

Shall mean the sum of 1,2- and 1,3-dichlorobenzene.

#### **Dilution Credit**

The amount of dilution granted to a discharge in the calculation of a water quality-based effluent limitation, based on the allowance of a specified mixing zone. It is calculated from the dilution ratio or determined through conducting a mixing zone study or modeling of the discharge and receiving water.

#### **Downstream Ocean Waters**

Waters downstream with respect to ocean currents.

#### **Dredged Material**

Any material excavated or dredged from the navigable waters of the United States, including material otherwise referred to as "spoil."

## **Enclosed Bays**

Indentations along the coast that enclose an area of oceanic water within distinct headlands or harbor works. Enclosed bays include all bays where the narrowest distance between headlands or outermost harbor works is less than 75 percent of the greatest dimension of the enclosed portion of the bay. This definition includes but is not limited to: Humboldt Bay, Bodega Harbor, Tomales Bay, Drakes Estero, San Francisco Bay, Morro Bay, Los Angeles Harbor, Upper and Lower Newport Bay, Mission Bay, and San Diego Bay.

## Endosulfan

The sum of endosulfan-alpha and -beta and endosulfan sulfate.

## **Estimated Chemical Concentrations**

The estimated chemical concentration that results from the confirmed detection of the substance by the analytical method below the ML value.

## **Geometric Mean**

The geometric mean is a type of mean or average that indicates the central tendency or typical value of a set of numbers by using the product of their values (as opposed to the arithmetic mean which uses their sum). The geometric mean is defined as the nth root of the product of n numbers. The formula is expressed as: *Geometric Mean* =  $\sqrt[n]{(x_1)(x_2)(x_3) \dots (x_n)}$ , where *x* is the sample value and *n* is the number of samples taken.

#### Halomethanes

The sum of bromoform, bromomethane (methyl bromide) and chloromethane (methyl chloride).

# HCH

The sum of the alpha, beta, gamma (lindane) and delta isomers of hexachlorocyclohexane.

#### **Initial Dilution**

The process that results in the rapid and irreversible turbulent mixing of wastewater with ocean water around the point of discharge.

For a submerged buoyant discharge, characteristic of most municipal and industrial wastes that are released from the submarine outfalls, the momentum of the discharge and its initial buoyancy act together to produce turbulent mixing. Initial dilution in this case is completed when the diluting wastewater ceases to rise in the water column and first begins to spread horizontally.

For shallow water submerged discharges, surface discharges, and non-buoyant discharges, characteristic of cooling water wastes and some individual discharges, turbulent mixing results primarily from the momentum of discharge. Initial dilution, in these cases, is considered to be completed when the momentum induced velocity of the discharge ceases to produce significant mixing of the waste, or the diluting plume reaches a fixed distance from the discharge to be specified by the Regional Water Board, whichever results in the lower estimate for initial dilution.

# **Inland Surface Waters**

All surface waters of the state that do not include the ocean, enclosed bays, or estuaries.

## **Instantaneous Maximum Effluent Limitation**

The highest allowable value for any single grab sample or aliquot (i.e., each grab sample or aliquot is independently compared to the instantaneous maximum limitation).

## **Instantaneous Minimum Effluent Limitation**

The lowest allowable value for any single grab sample or aliquot (i.e., each grab sample or aliquot is independently compared to the instantaneous minimum limitation).

## **Kelp Beds**

For purposes of the bacteriological standards of the Ocean Plan, are significant aggregations of marine algae of the genera <u>Macrocystis</u> and <u>Nereocystis</u>. Kelp beds include the total foliage canopy of <u>Macrocystis</u> and <u>Nereocystis</u> plants throughout the water column.

## Mariculture

The culture of plants and animals in marine waters independent of any pollution source.

## Material

(a) In common usage: (1) the substance or substances of which a thing is made or composed (2) substantial; (b) For purposes of the Ocean Plan relating to waste disposal, dredging and the disposal of dredged material and fill, MATERIAL means matter of any kind or description which is subject to regulation as waste, or any material dredged from the navigable waters of the United States. See also, DREDGED MATERIAL.

#### **Maximum Daily Effluent Limitation (MDEL)**

The highest allowable daily discharge of a pollutant, over a calendar day (or 24-hour period). For pollutants with limitations expressed in units of mass, the daily discharge is calculated as the total mass of the pollutant discharged over the day. For pollutants with limitations expressed in other units of measurement, the daily discharge is calculated as the arithmetic mean measurement of the pollutant over the day.

#### Median

The middle measurement in a set of data. The median of a set of data is found by first arranging the measurements in order of magnitude (either increasing or decreasing order). If the number of measurements (*n*) is odd, then the median =  $X_{(n+1)/2}$ . If *n* is even, then the median =  $(X_{n/2} + X_{(n/2)+1})/2$  (i.e., the midpoint between the n/2 and n/2+1).

# Method Detection Limit (MDL)

The minimum concentration of a substance that can be measured and reported with 99 percent confidence that the analyte concentration is greater than zero, as defined in 40 C.F.R. part 136, Attachment B, revised as of July 3, 1999.

# Minimum Level (ML)

The concentration at which the entire analytical system must give a recognizable signal and acceptable calibration point. The ML is the concentration in a sample that is equivalent to the concentration of the lowest calibration standard analyzed by a specific analytical procedure, assuming that all the method specified sample weights, volumes, and processing steps have been followed.

# **Mixing Zone**

A limited volume of receiving water that is allocated for mixing with a wastewater discharge where water quality criteria can be exceeded without causing adverse effects to the overall water body.

## **Natural Light**

Reduction of natural light may be determined by the Regional Water Board by measurement of light transmissivity or total irradiance, or both, according to the monitoring needs of the Regional Water Board.

## Not Detected (ND)

Those sample results less than the laboratory's MDL.

#### **Ocean Waters**

The territorial marine waters of the state as defined by California law to the extent these waters are outside of enclosed bays, estuaries, and coastal lagoons. If a discharge outside the territorial waters of the state could affect the quality of the waters of the state, the discharge may be regulated to assure no violation of the Ocean Plan will occur in ocean waters.

## PAHs (polynuclear aromatic hydrocarbons)

The sum of acenaphthylene, anthracene, 1,2-benzanthracene, 3,4-benzofluoranthene, benzo[k]fluoranthene, 1,12-benzoperylene, benzo[a]pyrene, chrysene, dibenzo[ah]anthracene, fluorene, indeno[1,2,3-cd]pyrene, phenanthrene and pyrene.

# PCBs (polychlorinated biphenyls)

The sum of chlorinated biphenyls whose analytical characteristics resemble those of Aroclor-1016, Aroclor-1221, Aroclor-1232, Aroclor-1242, Aroclor-1248, Aroclor-1254 and Aroclor-1260.

#### **Persistent Pollutants**

Substances for which degradation or decomposition in the environment is nonexistent or very slow.

# **Pollutant Minimization Program (PMP)**

PMP means waste minimization and pollution prevention actions that include, but are not limited to, product substitution, waste stream recycling, alternative waste management methods, and education of the public and businesses. The goal of the PMP shall be to reduce all potential sources of Ocean Plan Table 1 pollutants through pollutant minimization (control) strategies, including pollution prevention measures as appropriate, to maintain the effluent concentration at or below the water quality-based effluent limitation. Pollution prevention measures may be particularly appropriate for persistent bioaccumulative priority pollutants where there is evidence that beneficial uses are being impacted. The Regional Water Board may consider cost effectiveness when establishing the requirements of a PMP. The completion and implementation of a Pollution Prevention Plan, if required pursuant to Water Code section 13263.3(d), shall be considered to fulfill the PMP requirements.

#### **Pollution Prevention**

Any action that causes a net reduction in the use or generation of a hazardous substance or other pollutant that is discharged into water and includes, but is not limited to, input change, operational improvement, production process change, and product reformulation (as defined in Water Code section 13263.3). Pollution prevention does not include actions that merely shift a pollutant in wastewater from one

environmental medium to another environmental medium, unless clear environmental benefits of such an approach are identified to the satisfaction of the State or Regional Water Board.

# **Publicly Owned Treatment Works (POTW)**

A treatment works as defined in section 212 of the Clean Water Act (CWA), which is owned by a government agency as defined by section 502(4) of the CWA. Section 502(4) of the CWA defines a municipality as a city, town, borough, county, parish, district, association, or other public body created by or pursuant to state law and having jurisdiction over disposal of sewage, industrial wastes, or other wastes. This definition includes any devices and systems used in the storage, treatment, recycling, and recycling of municipal sewage or industrial wastes of a liquid nature. It also includes sewers, pipes and other conveyances only if they convey wastewater to a POTW Treatment Plant. The term also means the municipality as defined in section 502(4) of the CWA, which has jurisdiction over the Indirect Discharges to and the discharges from such a treatment works.

# **Recycled Water**

Water which, as a result of treatment of municipal wastewater, is suitable for a direct beneficial use or a controlled use that would not otherwise occur and is therefore considered a valuable resource (Water Code section 13050). The terms "recycled water" and "reclaimed water" have the same meaning (Water Code section 26).

# **Reported Minimum Level**

The reported ML (also known as the Reporting Level or RL) is the ML (and its associated analytical method) chosen by the Permittee for reporting and compliance determination from the MLs included in this Order, including an additional factor if applicable as discussed herein. The MLs included in this Order correspond to approved analytical methods for reporting a sample result that are selected by the Regional Water Board either from Appendix II of the Ocean Plan in accordance with section III.C.5.a of the Ocean Plan or established in accordance with section III.C.5.b of the Ocean Plan. The ML is based on the proper application of method-based analytical procedures for sample preparation and the absence of any matrix interferences. Other factors may be applied to the ML depending on the specific sample preparation steps employed. For example, the treatment typically applied in cases where there are matrix-effects is to dilute the sample or sample aliquot by a factor of ten. In such cases, this additional factor must be applied to the ML in the computation of the RL.

# Satellite Collection System

The portion, if any, of a sanitary sewer system owned or operated by a different public agency than the agency that owns and operates the wastewater treatment facility that a sanitary sewer system is tributary to.

# Septage

Defined as the liquid or solid material removed from a septic tank, cesspool, portable toilet, type III marine sanitation device, recreational vehicle's sanitation tank, or similar storage or treatment works that receives domestic waste.

# Shellfish

Organisms identified by the California Department of Health Services as shellfish for public health purposes (i.e., mussels, clams and oysters).

## **Significant Difference**

Defined as a statistically significant difference in the means of two distributions of sampling results at the 95 percent confidence level.

## **Six-Month Median Effluent Limitation**

The highest allowable moving median of all daily discharges for any 180-day period.

## Standard Deviation (σ)

A measure of variability that is calculated as follows:

 $\sigma = (\sum [(x - \mu)^2]/(n - 1))^{0.5}$ 

where:

- x is the observed value;
- $\boldsymbol{\mu}~$  is the arithmetic mean of the observed values; and
- n is the number of samples.

# State Water Quality Protection Areas (SWQPAs)

Non-terrestrial marine or estuarine areas designated to protect marine species or biological communities from an undesirable alteration in natural water quality. All AREAS OF SPECIAL BIOLOGICAL SIGNIFICANCE (ASBS) that were previously designated by the State Water Board in Resolution Nos. 74-28, 74-32, and 75-61 are now also classified as a subset of State Water Quality Protection Areas and require special protections afforded by the Ocean Plan.

# Statistical Threshold Value (STV)

The STV for the bacteria water quality objectives is a set value that approximates the 90<sup>th</sup> percentile of the water distribution of a bacterial population. For the bacteria Water Quality Objectives, the STV for *E. coli* is 320 CFU/100 mL.

# **TCDD Equivalents**

The sum of the concentrations of chlorinated dibenzodioxins (2,3,7,8-CDDs) and chlorinated dibenzofurans (2,3,7,8-CDFs) multiplied by their respective toxicity factors, as shown in the table below.

| Isomer Group        | Toxicity Equivalence Factor |
|---------------------|-----------------------------|
| 2,3,7,8-tetra CDD   | 1.0                         |
| 2,3,7,8-penta CDD   | 0.5                         |
| 2,3,7,8-hexa CDDs   | 0.1                         |
| 2,3,7,8-hepta CDD   | 0.01                        |
| octa CDD            | 0.001                       |
| 2,3,7,8 tetra CDF   | 0.1                         |
| 1,2,3,7,8 penta CDF | 0.05                        |
| 2,3,4,7,8 penta CDF | 0.5                         |
| 2,3,7,8 hexa CDFs   | 0.1                         |
| 2,3,7,8 hepta CDFs  | 0.01                        |
| octa CDF            | 0.001                       |

# Test of Significant Toxicity (TST)

The statistical approach described in National Pollutant Discharge Elimination System Test of Significant Toxicity Implementation Document (EPA 833-R10-003, 2010). TST was developed by the U.S. Environmental Protection Agency (EPA) for analyzing WET and ambient toxicity data. Using the TST approach, the sample is declared toxic if there is greater than or equal to a 25% effect in chronic tests, or if there is greater than or equal to a 20% effect in acute tests at the permitted instream waste concentration (IWC) (referred to as the toxic regulatory management decision (RMD)). The sample is declared non-toxic if there is less than or equal to a 10% effect at the IWC in acute or chronic tests (referred to as the non-toxic RMD).

# **Toxicity Reduction Evaluation (TRE)**

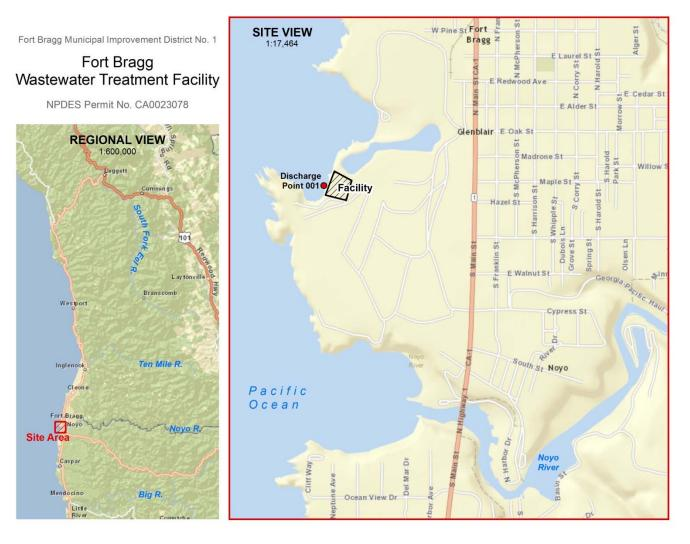
A study conducted in a step-wise process designed to identify the causative agents of effluent or ambient toxicity, isolate the sources of toxicity, evaluate the effectiveness of toxicity control options, and then confirm the reduction in toxicity. The first steps of the TRE consist of the collection of data relevant to the toxicity, including additional toxicity testing, and an evaluation of facility operations and maintenance practices, and best management practices. A Toxicity Identification Evaluation (TIE) may be required as part of the TRE, if appropriate. (A TIE is a set of procedures to identify the specific chemical(s) responsible for toxicity. These procedures are performed in three phases (characterization, identification, and confirmation) using aquatic organism toxicity tests.)

## Waste

As used in the Ocean Plan, waste includes a discharger's total discharge, of whatever origin, i.e., gross, not net, discharge.

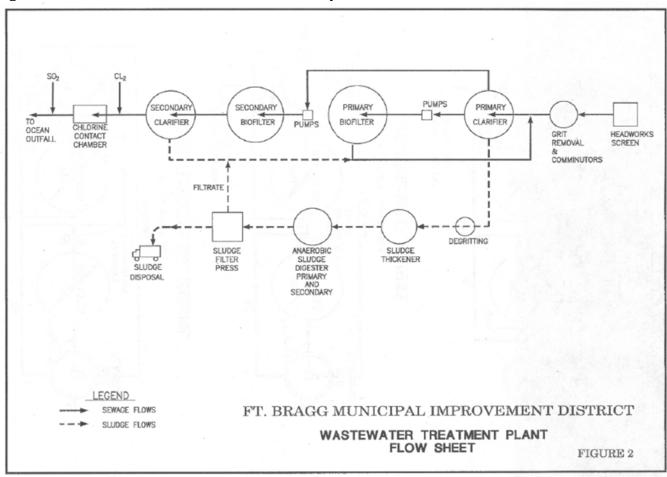
# Water Recycling

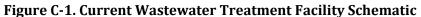
The treatment of wastewater to render it suitable for reuse, the transportation of treated wastewater to the place of use, and the actual use of treated wastewater for a direct beneficial use or controlled use that would not otherwise occur.



# ATTACHMENT B – LOCATION MAP

## ATTACHMENT C - FLOW SCHEMATICS AND PLAN VIEW





Attachment C – Wastewater Flow Schematic

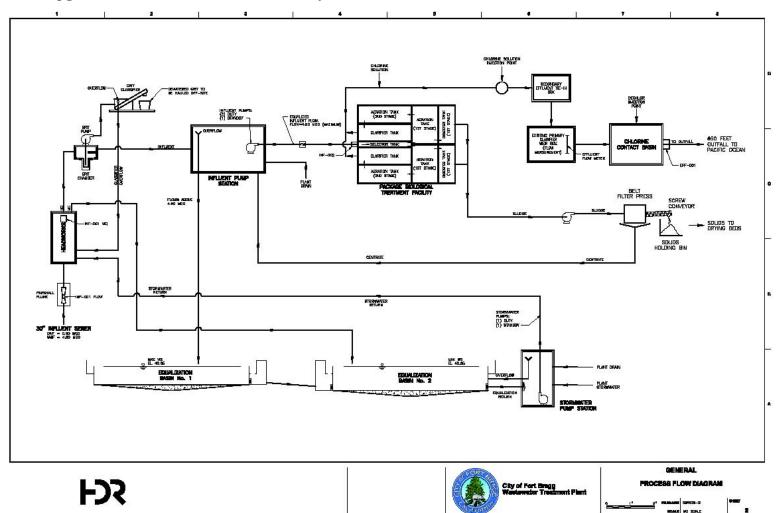


Figure C-2. Upgraded Wastewater Treatment Facility Flow Schematic

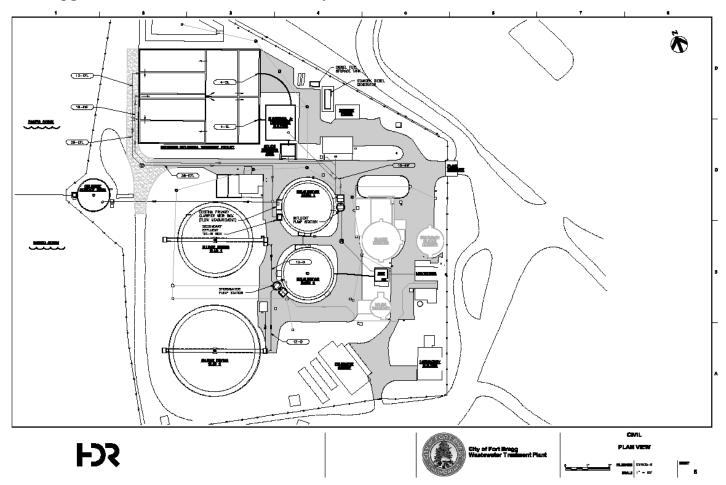


Figure C-3. Upgraded Wastewater Treatment Facility Plan View

# **ATTACHMENT D – STANDARD PROVISIONS**

# I. STANDARD PROVISIONS – PERMIT COMPLIANCE

# A. Duty to Comply

- The Permittee must comply with all of the conditions of this Order. Any noncompliance constitutes a violation of the Clean Water Act (CWA) and the California Water Code and is grounds for enforcement action, for permit termination, revocation and reissuance, or modification; denial of a permit renewal application; or a combination thereof. (40 C.F.R. § 122.41(a); Wat. Code, §§ 13261, 13263, 13265, 13268, 13000, 130001, 13304, 13350, 13385)
- 2. The Permittee shall comply with effluent standards or prohibitions established under section 307(a) of the CWA for toxic pollutants and with standards for sewage sludge use or disposal established under section 405(d) of the CWA within the time provided in the regulations that establish these standards or prohibitions, even if this Order has not yet been modified to incorporate the requirement. (40 C.F.R. § 122.41(a)(1))

# B. Need to Halt or Reduce Activity Not a Defense

It shall not be a defense for a Permittee in an enforcement action that it would have been necessary to halt or reduce the permitted activity in order to maintain compliance with the conditions of this Order. (40 C.F.R. § 122.41(c))

## C. Duty to Mitigate

The Permittee shall take all reasonable steps to minimize or prevent any discharge or sludge use or disposal in violation of this Order that has a reasonable likelihood of adversely affecting human health or the environment. (40 C.F.R. § 122.41(d))

# D. Proper Operation and Maintenance

The Permittee shall at all times properly operate and maintain all facilities and systems of treatment and control (and related appurtenances) which are installed or used by the Permittee to achieve compliance with the conditions of this Order. Proper operation and maintenance also includes adequate laboratory controls and appropriate quality assurance procedures. This provision requires the operation of backup or auxiliary facilities or similar systems that are installed by a Permittee only when necessary to achieve compliance with the conditions of this Order. (40 C.F.R. § 122.41(e))

# E. Property Rights

- **1.** This Order does not convey any property rights of any sort or any exclusive privileges. (40 C.F.R. § 122.41(g))
- **2.** The issuance of this Order does not authorize any injury to persons or property or invasion of other private rights, or any infringement of state or local law or regulations. (40 C.F.R. § 122.5(c))

# F. Inspection and Entry

The Permittee shall allow the Regional Water Board, State Water Board, U.S. EPA, and/or their authorized representatives (including an authorized contractor acting as their representative), upon the presentation of credentials and other documents, as may be required by law, to (33 U.S.C. § 1318(a)(4)(b); 40 C.F.R. § 122.41(i); Wat. Code, §§ 13267, 13383):

- Enter upon the Permittee's premises where a regulated facility or activity is located or conducted, or where records are kept under the conditions of this Order (33 U.S.C. § 1318(a)(4)(b)(i); 40 C.F.R. § 122.41(i)(1); Wat. Code, §§ 13267, 13383);
- **2.** Have access to and copy, at reasonable times, any records that must be kept under the conditions of this Order (33 U.S.C. § 1318(a)(4)(b)(ii); 40 C.F.R. § 122.41(i)(2); Wat. Code, §§ 13267, 13383);
- **3.** Inspect and photograph, at reasonable times, any facilities, equipment (including monitoring and control equipment), practices, or operations regulated or required under this Order (33 U.S.C. § 1318(a)(4)(b)(ii); 40 C.F.R. § 122.41(i)(3); Wat. Code, §§ 13267, 13383); and
- **4.** Sample or monitor, at reasonable times, for the purposes of assuring Order compliance or as otherwise authorized by the CWA or the Water Code, any substances or parameters at any location. (33 U.S.C. § 1318(a)(4)(b); 40 C.F.R. § 122.41(i)(4); Wat. Code, §§ 13267, 13383)

# G. Bypass

# 1. Definitions

- **a.** "Bypass" means the intentional diversion of waste streams from any portion of a treatment facility. (40 C.F.R. § 122.41(m)(1)(i))
- **b.** "Severe property damage" means substantial physical damage to property, damage to the treatment facilities, which causes them to become inoperable, or substantial and permanent loss of natural resources that can reasonably be expected to occur in the absence of a bypass. Severe property damage does not mean economic loss caused by delays in production. (40 C.F.R. § 122.41(m)(1)(ii))
- Bypass not exceeding limitations. The Permittee may allow any bypass to occur which does not cause exceedances of effluent limitations, but only if it is for essential maintenance to assure efficient operation. These bypasses are not subject to the provisions listed in Standard Provisions Permit Compliance I.G.3, I.G.4, and I.G.5 below. (40 C.F.R. § 122.41(m)(2).)
- **3. Prohibition of bypass.** Bypass is prohibited, and the Regional Water Board may take enforcement action against a Permittee for bypass, unless (40 C.F.R. § 122.41(m)(4)(i)):
  - **a.** Bypass was unavoidable to prevent loss of life, personal injury, or severe property damage (40 C.F.R. § 122.41(m)(4)(i)(A));
  - **b.** There were no feasible alternatives to the bypass, such as the use of auxiliary treatment facilities, retention of untreated wastes, or maintenance during normal periods of equipment downtime. This condition is not satisfied if adequate back-up equipment should have been installed in the exercise of reasonable engineering judgment to

prevent a bypass that occurred during normal periods of equipment downtime or preventive maintenance (40 C.F.R. § 122.41(m)(4)(i)(B)); and

- **c.** The Permittee submitted notice to the Regional Water Board as required under Standard Provisions Permit Compliance I.G.5 below. (40 C.F.R. § 122.41(m)(4)(i)(C))
- **4. Burden of Proof**. In any enforcement proceeding, the permittee seeding to establish the bypass defense has the burden of proof.
- **5.** The Regional Water Board may approve an anticipated bypass, after considering its adverse effects, if the Regional Water Board determines that it will meet the three conditions listed in Standard Provisions Permit Compliance I.G.3 above. (40 C.F.R. § 122.41(m)(4)(ii))

# 6. Notice

- **a. Anticipated bypass.** If the Permittee knows in advance of the need for a bypass, it shall submit a prior notice, if possible at least 10 days before the date of the bypass. (40 C.F.R. § 122.41(m)(3)(i))
- **b. Unanticipated bypass.** The Permittee shall submit notice of an unanticipated bypass as required in Standard Provisions Reporting V.E below (24-hour notice). (40 C.F.R. § 122.41(m)(3)(ii))

#### H. Upset

Upset means an exceptional incident in which there is unintentional and temporary noncompliance with technolog- based permit effluent limitations because of factors beyond the reasonable control of the Permittee. An upset does not include noncompliance to the extent caused by operational error, improperly designed treatment facilities, inadequate treatment facilities, lack of preventive maintenance, or careless or improper operation.  $(40 \text{ C.F.R.} \S 122.41(n)(1))$ 

- Effect of an upset. An upset constitutes an affirmative defense to an action brought for noncompliance with such technology-based permit effluent limitations if the requirements of Standard Provisions – Permit Compliance I.H.2 below are met. No determination made during administrative review of claims that noncompliance was caused by upset, and before an action for noncompliance, is final administrative action subject to judicial review. (40 C.F.R. § 122.41(n)(2))
- **2. Conditions necessary for a demonstration of upset.** A Permittee who wishes to establish the affirmative defense of upset shall demonstrate, through properly signed, contemporaneous operating logs or other relevant evidence that (40 C.F.R. § 122.41(n)(3)):
  - **a.** An upset occurred and that the Permittee can identify the cause(s) of the upset (40 C.F.R. § 122.41(n)(3)(i));
  - **b.** The Facility was, at the time, being properly operated (40 C.F.R. § 122.41(n)(3)(ii));
  - **c.** The Permittee submitted notice of the upset as required in Standard Provisions Reporting V.E.2.b below (24-hour notice) (40 C.F.R. § 122.41(n)(3)(iii)); and

- **d.** The Permittee complied with any remedial measures required under Standard Provisions Permit Compliance I.C above. (40 C.F.R. § 122.41(n)(3)(iv))
- **3. Burden of Proof**. In any enforcement proceeding, the Permittee seeking to establish the occurrence of an upset has the burden of proof. (40 C.F.R. § 122.41(n)(4))

### **II. STANDARD PROVISIONS – PERMIT ACTION**

### A. General

This Order may be modified, revoked and reissued, or terminated for cause. The filing of a request by the Permittee for modification, revocation and reissuance, or termination, or a notification of planned changes or anticipated noncompliance does not stay any Order condition. (40 C.F.R. § 122.41(f))

### B. Duty to Reapply

If the Permittee wishes to continue an activity regulated by this Order after the expiration date of this Order, the Permittee must apply for and obtain a new permit. (40 C.F.R. § 122.41(b))

### C. Transfers

This Order is not transferable to any person except after notice to the Regional Water Board. The Regional Water Board may require modification or revocation and reissuance of the Order to change the name of the Permittee and incorporate such other requirements as may be necessary under the CWA and the Water Code. (40 C.F.R. § 122.41(l)(3); § 122.61)

#### **III. STANDARD PROVISIONS - MONITORING**

- **A.** Samples and measurements taken for the purpose of monitoring shall be representative of the monitored activity. (40 C.F.R. § 122.41(j)(1))
- **B.** Monitoring must be conducted according to test procedures under 40 C.F.R. part 136 for the analyses of pollutants unless another method is required under 40 C.F.R. chapter 1, subchapters N or O. Monitoring must be conducted according to sufficiently sensitive test procedures (i.e., methods) approved under 40 C.F.R. part 136 for the analysis of pollutants or pollutant parameters or required under 40 C.F.R. chapter 1, subchapter N or O. For the purposes of this paragraph, a method is "sufficiently sensitive" when:
  - 1. The method minimum level (ML) is at or below the level of the effluent limitation established in the permit for the measured pollutant or pollutant parameter, and, either the method ML is at or below the level of the applicable water quality criterion for the measured pollutant or pollutant parameter or the method ML is above the applicable water quality criterion, but the amount of the pollutant or pollutant parameter in a facility's discharge is high enough that the method detects and quantifies the level of the pollutant or pollutant parameter in the discharge; or
  - **2.** The method has the lowest ML of the analytical methods approved under 40 C.F.R. part 136 or required under 40 C.F.R. chapter 1, subchapter N or O for the measured pollutant or pollutant parameter.

In the case of pollutants for which there are no approved methods under 40 C.F.R. part 136 or otherwise required under 40 C.F.R. chapter 1, subchapters N or O, monitoring must be conducted

according to a test procedure specified in this Order for such pollutants. (40 C.F.R. § 122.41(j)(4); § 122.44(i)(1)(iv))

In the case of sludge use or disposal approved under 40 C.F.R. part 136, monitoring must be conducted according to test procedures in part 503 unless otherwise specified in 40 C.F.R. or other test procedures have been specified in this Order.

### **IV. STANDARD PROVISIONS - RECORDS**

**A.** Except for records of monitoring information required by this Order related to the Permittee's sewage sludge use and disposal activities, which shall be retained for a period of at least five years (or longer as required by 40 C.F.R. part 503), the Permittee shall retain records of all monitoring information, including all calibration and maintenance records and all original strip chart recordings for continuous monitoring instrumentation, copies of all reports required by this Order, and records of all data used to complete the application for this Order, for a period of at least three (3) years from the date of the sample, measurement, report, or application. This period may be extended by request of the Regional Water Board Executive Officer at any time. (40 C.F.R. § 122.41(j)(2))

### B. Records of monitoring information shall include:

- 1. The date, exact place, and time of sampling or measurements (40 C.F.R. § 122.41(j)(3)(i));
- 2. The individual(s) who performed the sampling or measurements (40 C.F.R. § 122.41(j)(3)(ii));
- 3. The date(s) analyses were performed (40 C.F.R. § 122.41(j)(3)(iii));
- 4. The individual(s) who performed the analyses (40 C.F.R. § 122.41(j)(3)(iv));
- 5. The analytical techniques or methods used (40 C.F.R. § 122.41(j)(3)(v)); and
- **6.** The results of such analyses. (40 C.F.R. § 122.41(j)(3)(vi))
- C. Claims of confidentiality for the following information will be denied (40 C.F.R. § 122.7(b)):
  - 1. The name and address of any permit applicant or Permittee (40 C.F.R. § 122.7(b)(1)); and
  - 2. Permit applications and attachments, permits and effluent data. (40 C.F.R. § 122.7(b)(2))

### V. STANDARD PROVISIONS - REPORTING

### A. Duty to Provide Information

The Permittee shall furnish to the Regional Water Board, State Water Board, or U.S. EPA within a reasonable time, any information which the Regional Water Board, State Water Board, or U.S. EPA may request to determine whether cause exists for modifying, revoking and reissuing, or terminating this Order or to determine compliance with this Order. Upon request, the Permittee shall also furnish to the Regional Water Board, State Water Board, or U.S. EPA copies of records required to be kept by this Order. (40 C.F.R. § 122.41(h); Wat. Code, § 13267)

### B. Signatory and Certification Requirements

- 1. All applications, reports, or information submitted to the Regional Water Board, State Water Board, and/or U.S. EPA shall be signed and certified in accordance with Standard Provisions Reporting V.B.2, V.B.3, V.B.4, and V.B.5 below. (40 C.F.R. § 122.41(k))
- 2. All permit applications shall be signed by either a principal executive officer or ranking elected official. For purposes of this provision, a principal executive officer of a federal agency includes: (i) the chief executive officer of the agency, or (ii) a senior executive officer having responsibility for the overall operations of a principal geographic unit of the agency (e.g., Regional Administrators of U.S. EPA). (40 C.F.R. § 122.22(a)(3))
- **3.** All reports required by this Order and other information requested by the Regional Water Board, State Water Board, or U.S. EPA shall be signed by a person described in Standard Provisions Reporting V.B.2 above, or by a duly authorized representative of that person. A person is a duly authorized representative only if:
  - **a.** The authorization is made in writing by a person described in Standard Provisions Reporting V.B.2 above (40 C.F.R. § 122.22(b)(1));
  - **b.** The authorization specifies either an individual or a position having responsibility for the overall operation of the regulated facility or activity such as the position of plant manager, operator of a well or a well field, superintendent, position of equivalent responsibility, or an individual or position having overall responsibility for environmental matters for the company. (A duly authorized representative may thus be either a named individual or any individual occupying a named position.) (40 C.F.R. § 122.22(b)(2)); and
  - **c.** The written authorization is submitted to the Regional Water Board and State Water Board. (40 C.F.R. § 122.22(b)(3))
- **4.** If an authorization under Standard Provisions Reporting V.B.3 above is no longer accurate because a different individual or position has responsibility for the overall operation of the facility, a new authorization satisfying the requirements of Standard Provisions Reporting V.B.3 above must be submitted to the Regional Water Board and State Water Board prior to or together with any reports, information, or applications, to be signed by an authorized representative. (40 C.F.R. § 122.22(c))
- **5.** Any person signing a document under Standard Provisions Reporting V.B.2 or V.B.3 above shall make the following certification:

"I certify under penalty of law that this document and all attachments were prepared under my direction or supervision in accordance with a system designed to assure that qualified personnel properly gather and evaluate the information submitted. Based on my inquiry of the person or persons who manage the system or those persons directly responsible for gathering the information, the information submitted is, to the best of my knowledge and belief, true, accurate, and complete. I am aware that there are significant penalties for submitting false information, including the possibility of fine and imprisonment for knowing violations." (40 C.F.R. § 122.22(d)) 6. Any person providing the electronic signature for documents described in Standard Provisions – V.B.1, V.B.2, or V.B.3 that are submitted electronically shall meet all relevant requirements of Standard Provisions – Reporting V.B, and shall ensure that all relevant requirements of 40 C.F.R. part 3 (Cross-Media Electronic Reporting) and 40 C.F.R. part 127 (NPDES Electronic Reporting Requirements) are met for that submission. (40 C.F.R § 122.22(e))

### C. Monitoring Reports

- **1.** Monitoring results shall be reported at the intervals specified in the MRP (Attachment E) in this Order. (40 C.F.R. § 122.41(l)(4))
- 2. Monitoring results must be reported on a Discharge Monitoring Report (DMR) form or forms provided or specified by the Regional Water Board or State Water Board for reporting results of monitoring, sludge use, or disposal practices. As of December 21, 2016, all reports and forms must be submitted electronically to the initial recipient defined in Standard Provisions Reporting V.J and comply with 40 C.F.R. part 3, 40 C.F.R. section 122.22, and 40 C.F.R. part 127. (40 C.F.R. § 122.41(l)(4)(i))
- **3.** If the Permittee monitors any pollutant more frequently than required by this Order using test procedures approved under 40 C.F.R. part 136, or another method required for an industry-specific waste stream under 40 C.F.R. chapter 1, subchapters N or O, the results of such monitoring shall be included in the calculation and reporting of the data submitted in the DMR or sludge reporting form specified by the Regional Water Board. (40 C.F.R. § 122.41(l)(4)(ii))
- **4.** Calculations for all limitations, which require averaging of measurements, shall utilize an arithmetic mean unless otherwise specified in this Order. (40 C.F.R. § 122.41(l)(4)(iii))

### D. Compliance Schedules

Reports of compliance or noncompliance with, or any progress reports on, interim and final requirements contained in any compliance schedule of this Order, shall be submitted no later than 14 days following each schedule date. (40 C.F.R. § 122.41(l)(5))

### E. Twenty-Four Hour Reporting

1. The Permittee shall report any noncompliance that may endanger health or the environment. Any information shall be provided orally within 24 hours from the time the Permittee becomes aware of the circumstances. A written submission shall also be provided within five (5) days of the time the Permittee becomes aware of the circumstances. The written submission shall contain a description of the noncompliance and its cause; the period of noncompliance, including exact dates and times, and if the noncompliance has not been corrected, the anticipated time it is expected to continue; and steps taken or planned to reduce, eliminate, and prevent reoccurrence of the noncompliance. (40 C.F.R. § 122.41(l)(6)(i))

For noncompliance events related to combined sewer overflows, sanitary sewer overflows, or bypass events, these reports must include the data described above (with the exception of time of discovery) as well as the type of event (i.e., combined sewer overflow, sanitary sewer overflow, or bypass event), type of overflow structure (e.g., manhole, combined sewer

overflow outfall), discharge volume untreated by the treatment works treating domestic sewage, types of human health and environmental impacts of the event, and whether the noncompliance was related to wet weather.

As of December 21, 2020, all reports related to combined sewer overflows, sanitary sewer overflows, or bypass events must be submitted to the Regional Water Board and must be submitted electronically to the initial recipient defined in Standard Provisions – Reporting V.J. The reports shall comply with 40 C.F.R. part 3, 40 C.F.R. section 122.22, and 40 C.F.R. part 127. The Regional Water Board may also require the Permittee to electronically submit reports not related to combined sewer overflows, sanitary sewer overflows, or bypass events under this section. (40 C.F.R. § 122.41(l)(6)(i))

- **2.** The following shall be included as information that must be reported within 24 hours under this paragraph (40 C.F.R. § 122.41(l)(6)(ii)):
  - **a.** Any unanticipated bypass that exceeds any effluent limitation in this Order. (40 C.F.R. § 122.41(l)(6)(ii)(A))
  - **b.** Any upset that exceeds any effluent limitation in this Order. (40 C.F.R. § 122.41(l)(6)(ii)(B))
- **3.** The Regional Water Board may waive the above-required written report under this provision on a case-by-case basis if an oral report has been received within 24 hours. (40 C.F.R. § 122.41(l)(6)(iii))

## F. Planned Changes

The Permittee shall give notice to the Regional Water Board as soon as possible of any planned physical alterations or additions to the Facility. Notice is required under this provision only when (40 C.F.R. § 122.41(l)(1)):

- The alteration or addition to a permitted facility may meet one of the criteria for determining whether a facility is a new source in section 122.29(b) (40 C.F.R. § 122.41(l)(1)(i)); or
- **2.** The alteration or addition could significantly change the nature or increase the quantity of pollutants discharged. This notification applies to pollutants that are not subject to effluent limitations in this Order. (40 C.F.R. § 122.41(l)(1)(ii))
- **3.** The alteration or addition results in a significant change in the Permittee's sludge use or disposal practices, and such alteration, addition, or change may justify the application of permit conditions that are different from or absent in the existing permit, including notification of additional use or disposal sites not reported during the permit application process or not reported pursuant to an approved land application plan. (40 C.F.R. § 122.41(l)(1)(iii))

### G. Anticipated Noncompliance

The Permittee shall give advance notice to the Regional Water Board of any planned changes in the Facility or activity that may result in noncompliance with this Order's requirements. (40 C.F.R. § 122.41(l)(2))

### H. Other Noncompliance

The Permittee shall report all instances of noncompliance not reported under Standard Provisions – Reporting V.C, V.D, and V.E above at the time monitoring reports are submitted. The reports shall contain the information listed in Standard Provision – Reporting V.E above. For noncompliance events related to combined sewer overflows, sanitary sewer overflows, or bypass events, these reports shall contain the information described in Standard Provision – Reporting V.E and the applicable required data in appendix A to 40 C.F.R. part 127. The Regional Water Board may also require the Permittee to electronically submit reports not related to combined sewer overflows, sanitary sewer overflows, or bypass events under this section. (40 C.F.R. § 122.41(l)(7))

### I. Other Information

When the Permittee becomes aware that it failed to submit any relevant facts in a permit application, or submitted incorrect information in a permit application or in any report to the Regional Water Board, State Water Board, or U.S. EPA, the Permittee shall promptly submit such facts or information. (40 C.F.R. § 122.41(l)(8))

### J. Initial Recipient for Electronic Reporting Data

The owner, operator, or the duly authorized representative is required to electronically submit NPDES information specified in appendix A to 40 C.F.R. part 127 to the initial recipient defined in 40 C.F.R. section 127.2(b). U.S. EPA will identify and publish the list of initial recipients on its website and in the Federal Register, by state and by NPDES data group [see 40 C.F.R. section 127.2(c)]. U.S. EPA will update and maintain this listing. (40 C.F.R. § 122.41(l)(9))

### VI. STANDARD PROVISIONS - ENFORCEMENT

The Regional Water Board is authorized to enforce the terms of this permit under several provisions of the Water Code, including, but not limited to, sections 13385, 13386, and 13387.

### **VII. ADDITIONAL PROVISIONS - NOTIFICATION LEVELS**

#### A. Publicly-Owned Treatment Works (POTWs)

All POTWs shall provide adequate notice to the Regional Water Board of the following (40 C.F.R. § 122.42(b)):

- **1.** Any new introduction of pollutants into the POTW from an indirect discharger that would be subject to sections 301 or 306 of the CWA if it were directly discharging those pollutants (40 C.F.R. § 122.42(b)(1)); and
- **2.** Any substantial change in the volume or character of pollutants being introduced into that POTW by a source introducing pollutants into the POTW at the time of adoption of this Order (40 C.F.R. § 122.42(b)(2))
- **3.** Adequate notice shall include information on the quality and quantity of effluent introduced into the POTW as well as any anticipated impact of the change on the quantity or quality of effluent to be discharged from the POTW. (40 C.F.R. § 122.42(b)(3))

# ATTACHMENT E - MONITORING AND REPORTING PROGRAM (MRP)

#### Contents

| I.    | Gen   | eral Monitoring Provisions                                           | E-2  |
|-------|-------|----------------------------------------------------------------------|------|
| II.   | Mon   | eral Monitoring Provisions<br>nitoring Locations                     | E-3  |
| III.  | Influ | uent Monitoring Requirements                                         | E-3  |
|       | A.    | Monitoring Location INF-001                                          | E-3  |
| IV.   | Efflu | uent Monitoring Requirements                                         | E-4  |
|       | A.    | Monitoring Location EFF-001                                          | E-4  |
| V.    | Who   | ole Effluent Toxicity Testing Requirements                           |      |
|       | A.    | Chronic Toxicity Testing                                             |      |
|       | B.    | Toxicity Reduction Evaluation (TRE) Process                          |      |
| VI.   | Land  | d Discharge Monitoring Requirements – Not Applicable                 |      |
| VII.  | Recy  | ycling Monitoring Requirements – Not Applicable                      | E-11 |
| VIII. |       | eiving Water Monitoring Requirements – Surface Water and Groundwater |      |
|       | A.    | Surface Water Monitoring                                             |      |
|       | B.    | Groundwater Monitoring – Not Required                                | E-11 |
| IX.   | Othe  | er Monitoring Requirements                                           |      |
|       | A.    | Outfall Inspection                                                   |      |
|       | B.    | Biological Survey                                                    | E-12 |
|       | C.    | Sludge Monitoring (Monitoring Location BIO-001)                      | E-13 |
| X.    | Rep   | orting Requirements                                                  |      |
|       | Α.    | General Monitoring and Reporting Requirements                        | E-13 |
|       | B.    | Self-Monitoring Reports (SMRs)                                       | E-13 |
|       | C.    | Discharge Monitoring Reports (DMRs)                                  | E-16 |
|       | D.    | Other Reports                                                        |      |
|       | E.    | Spill Notification                                                   |      |

# Tables

| Table E-1. | Monitoring Station Locations                           | E-3  |
|------------|--------------------------------------------------------|------|
| Table E-2. | Influent Monitoring – Monitoring Location INF-001      | E-3  |
| Table E-3. | Influent Monitoring – Monitoring Location INF-002      | E-4  |
| Table E-4. | Effluent Monitoring – Monitoring Location EFF-001      | E-4  |
| Table E-5. | Monitoring Periods and Reporting Schedule <sup>1</sup> | E-14 |
|            | Reporting Requirements for Special Provisions Reports  |      |

### ATTACHMENT E - MONITORING AND REPORTING PROGRAM

The Code of Federal Regulations (40 C.F.R. § 122.48) requires that all NPDES permits specify monitoring and reporting requirements. California Water Code section 13383 also authorizes the Regional Water Board to require technical and monitoring reports. This MRP establishes monitoring and reporting requirements that implement federal and California regulations.

### I. GENERAL MONITORING PROVISIONS

- **A. Wastewater Monitoring Provision**. Composite samples may be taken by a proportional sampling device or by grab samples composited in proportion to flow. In compositing grab samples, the sampling interval shall not exceed 1 hour.
- **B. Supplemental Monitoring Provision**. If the Permittee monitors any pollutant more frequently than required by this Order, using test procedures approved by 40 C.F.R. part 136 or as specified in this Order, the results of such monitoring shall be included in the calculation and reporting of the data submitted in the quarterly and annual discharge monitoring reports.
- **C. Data Quality Assurance Provision**. Laboratories analyzing monitoring samples shall be certified by the State Water Resources Control Board (State Water Board) in accordance with the provisions of Water Code section 13176 and must include quality assurance / quality control data with their analytical reports. The Permittee may analyze pollutants with short hold times (e.g., pH, chlorine residual, etc.) with field equipment or its on-site laboratory provided that the Permittee has standard operating procedures (SOPs) that identify quality assurance/quality control procedures to be followed to ensure accurate results.

The Permittee shall keep a manual onsite containing the steps followed in this program and must demonstrate sufficient capability to adequately perform these on-site laboratory and field tests (e.g., qualified and trained employees, properly calibrated and maintained on-site laboratory and field instruments). The program shall conform to U.S. EPA guidelines or other approved procedures.

- **D. Instrumentation and Calibration Provision.** All monitoring instruments and devices used by the Permittee to fulfill the prescribed monitoring program shall be properly maintained and calibrated as necessary to ensure their continued accuracy. All flow measurement devices shall be calibrated no less than the manufacturer's recommended intervals or one-year intervals, (whichever comes first) to ensure continued accuracy of the devices.
- E. Minimum Levels (ML) and Reporting Levels (RL). Unless otherwise specified by this MRP, all monitoring shall be conducted according to test procedures established at 40 C.F.R. 136, *Guidelines Establishing Test Procedures for Analysis of Pollutants*. All analyses shall be conducted using the lowest practical quantitation limit achievable using U.S. EPA approved methods. For the purposes of the NPDES program, when more than one test procedure is approved under 40 C.F.R., part 136 for the analysis of a pollutant or pollutant parameter, the test procedure must be sufficiently sensitive as defined at 40 C.F.R. 122.21(e)(3) and 122.44(i)(1)(iv). Where effluent limitations are set below the lowest achievable quantitation limits, pollutants not detected at the lowest practical quantitation limits will be considered in compliance with effluent limitations. Analysis for toxics listed in Table 1 of the *Water Quality Control Plan for Ocean Waters of California, California Ocean Plan* (2018) (Ocean Plan) shall also adhere to guidance and

requirements contained in the Ocean Plan. However, there may be situations when analytical methods are published with MLs that are more sensitive than the MLs for analytical methods listed in the Ocean Plan. For instance, U.S. EPA Method 1631E for mercury is not currently listed in Ocean Plan Appendix II, but it is published with an ML of 0.5 ng/L that makes it a sufficiently sensitive analytical method. Similarly, U.S. EPA Method 245.7 for mercury is published with an ML of 5 ng/L.

**F. Discharge Monitoring Report Quality Assurance (DMR-QA) Study.** The Permittee shall ensure that the results of the DMR-QA Study or the most recent Water Pollution Performance Evaluation Study are submitted annually to the State Water Board at the following address:

State Water Resources Control Board Quality Assurance Program Officer Office of Information Management and Analysis 1001 I Street, Sacramento, CA 95814

### **II. MONITORING LOCATIONS**

The Permittee shall establish the following monitoring locations to demonstrate compliance with the effluent limitations, discharge specifications, and other requirements in this Order:

| Discharge Point<br>Name | Monitoring Location<br>Name | Monitoring Location Description                                                                                                                                                                                                             |
|-------------------------|-----------------------------|---------------------------------------------------------------------------------------------------------------------------------------------------------------------------------------------------------------------------------------------|
| INF-001                 |                             | Influent wastewater prior to the headworks and following all significant input of wastewater to the treatment system.                                                                                                                       |
| INF-002                 |                             | Equalized influent wastewater following the influent pump station and prior to entering the package biological treatment facility.                                                                                                          |
| 001                     | EFF-001                     | A location where representative samples of the discharge from the treatment system can be collected following all treatment and contributions to the waste stream, including dichlorination, but prior to contact with the receiving water. |
|                         | BIO-001                     | A representative sample of the sludge or biosolids generated when removed for disposal.                                                                                                                                                     |

**Table E-1. Monitoring Station Locations** 

### **III. INFLUENT MONITORING REQUIREMENTS**

### A. Monitoring Location INF-001

**1.** The Permittee shall monitor influent to the Facility at Monitoring Location INF-001 as follows:

| Table E-2. Infl | uent Monitoring – Monitoring Location INF-00 | 1 |
|-----------------|----------------------------------------------|---|
|-----------------|----------------------------------------------|---|

| Parameter                                                     | Units | Sample Type     | Minimum Sampling<br>Frequency | Required Analytical Test<br>Method |
|---------------------------------------------------------------|-------|-----------------|-------------------------------|------------------------------------|
| Influent Flow <sup>1</sup>                                    | mgd   | Meter           | Continuous                    |                                    |
| Biochemical Oxygen Demand<br>5-day @ 20°C (BOD <sub>5</sub> ) | mg/L  | 24-hr Composite | Weekly                        | Part 136 <sup>2</sup>              |

### Order No. R1-2019-0020 Fort Bragg Municipal Improvement District No. 1 NPDES No. CA0023078

| Parameter                    | Units | Sample Type     | Minimum Sampling<br>Frequency | Required Analytical Test<br>Method |
|------------------------------|-------|-----------------|-------------------------------|------------------------------------|
| Total Suspended Solids (TSS) | mg/L  | 24-hr Composite | Weekly                        | Part 136 <sup>2</sup>              |
| Table Notes:                 |       |                 |                               |                                    |

The Permittee shall report the daily average and monthly average flows at INF-001. 1.

Pollutants shall be analyzed using the analytical methods described in 40 C.F.R. part 136 or by methods approved by the 2. Regional Water Board or State Water Board, such as with the current edition of Standard Methods for Examination of Water and Wastewater (American Public Health Administration).

2. The Permittee shall monitor equalized influent to the Facility at Monitoring Location INF-002 as follows:

### Table E-3. Influent Monitoring – Monitoring Location INF-002

| Parameter                                               | Units | Sample Type | Minimum Sampling<br>Frequency | Required Analytical Test<br>Method |
|---------------------------------------------------------|-------|-------------|-------------------------------|------------------------------------|
| Influent Flow <sup>1</sup>                              | mgd   | Meter       | Continuous                    |                                    |
| Influent Flow, Average Dry<br>Weather Flow <sup>2</sup> | mgd   | Calculate   | Annual                        |                                    |
| Table Notes:                                            |       |             |                               |                                    |

1. The Permittee shall report the daily average and monthly average flows at INF-002.

The Permittee shall calculate and report the average dry weather flow in its annual report to demonstrate compliance with 2. section VII.J of this Order.

### **IV. EFFLUENT MONITORING REQUIREMENTS**

#### **Monitoring Location EFF-001** A.

The Permittee shall monitor secondary treated wastewater prior to contact with the 1. receiving water at Monitoring Location EFF-001 during periods of discharge, as follows:

### Table E-4. Effluent Monitoring – Monitoring Location EFF-001

| Parameter                    | Units          | Sample Type        | Minimum Sampling<br>Frequency | Required Analytical Test<br>Method |
|------------------------------|----------------|--------------------|-------------------------------|------------------------------------|
| Effluent Flow <sup>1</sup>   | mgd            | Meter              | Continuous                    |                                    |
| Biochemical Oxygen Demand    | mg/L           | 24-hr<br>Composite | Weekly <sup>2</sup>           | Part 136 <sup>3</sup>              |
| 5-day @ 20°C (BOD5)          | % Removal      | Calculate          | Monthly                       |                                    |
| Oil and Grease               | mg/L           | Grab               | Monthly <sup>4</sup>          | Part 136 <sup>3</sup>              |
| Total Suspended Solids (TSS) | mg/L           | 24-hr<br>Composite | Weekly <sup>2</sup>           | Part 136 <sup>3</sup>              |
|                              | % Removal      | Calculate          | Monthly                       |                                    |
| Settleable Solids            | ml/L           | 24-hr<br>Composite | Daily <sup>5</sup>            | Part 136 <sup>3</sup>              |
| Turbidity                    | NTU            | 24-hr<br>Composite | Daily <sup>5</sup>            | Part 136 <sup>3</sup>              |
| рН                           | standard units | Grab               | Daily <sup>5</sup>            | Part 136 <sup>3</sup>              |

### Order No. R1-2019-0020 Fort Bragg Municipal Improvement District No. 1 NPDES No. CA0023078

| Parameter                                                   | Units                              | Sample Type                     | Minimum Sampling<br>Frequency | Required Analytical Test<br>Method |
|-------------------------------------------------------------|------------------------------------|---------------------------------|-------------------------------|------------------------------------|
| Enterococci <sup>10</sup>                                   | MPN or<br>CFU/100 mL <sup>12</sup> | Grab                            | Weekly <sup>2,</sup>          | Part 136                           |
| Enterococci, Rolling 6-Week<br>Geometric Mean <sup>11</sup> | MPN or<br>CFU/100 mL <sup>12</sup> | Calculate                       | Weekly                        |                                    |
| Total Coliform Bacteria                                     | MPN/100 mL                         | Grab                            | Weekly <sup>2</sup>           | Part 136 <sup>3</sup>              |
| Total Coliform Bacteria,<br>Calendar Month Median           | MPN/100 mL                         | Calculate                       | Monthly                       |                                    |
| Chlorine, Total Residual                                    | mg/L                               | Grab                            | Daily <sup>5</sup>            | Part 136 <sup>3</sup>              |
| Ammonia Nitrogen, Total<br>(as N)                           | mg/L                               | Grab                            | Monthly <sup>4,6</sup>        | Part 136 <sup>3</sup>              |
| Ocean Plan Table 1 Pollutants <sup>7</sup>                  | μg/L                               | Grab/<br>Composite <sup>8</sup> | Annually                      | Part 136 <sup>3</sup>              |
| Chronic Toxicity <sup>9</sup>                               | Pass or Fail,<br>and % Effect      | 24-hour<br>composite            | Annually                      | See Section V.A Below              |

#### <u>Table Notes:</u>

1. The Permittee shall report the daily average and monthly average flows.

2. Accelerated monitoring (weekly and 5/month monitoring frequencies). If two consecutive test results exceed an effluent limitation, the Permittee shall take two samples per week each of the 2 weeks following receipt of the second sample result. During the intervening period, the Permittee shall take steps to identify the cause of the exceedance and take steps needed to return to compliance.

- 3. Pollutants shall be analyzed using the analytical methods described in 40 C.F.R. part 136 or by methods approved by the Regional Water Board or State Water Board, such as with the current edition of *Standard Methods for Examination of Water and Wastewater* (American Public Health Administration).
- 4. Accelerated monitoring (monthly monitoring frequency). If a test result exceeds an effluent limitation, the Permittee shall take two more samples, one within 7 days and one within 14 days following receipt of the initial sample result. During the intervening period, the Permittee shall take steps to identify the cause of the exceedance and take steps needed to return to compliance.
- 5. Accelerated Monitoring (daily monitoring frequency). If a test result exceeds an effluent limitation, the Permittee shall increase monitoring frequency to a minimum of twice a day for a week to evaluate whether an exceedance is persisting. If two of more samples in a week exceed an effluent limitation, the Permittee shall take steps to identify the cause of the exceedance and take steps needed to return to compliance.
- 6. The Permittee may request that the effluent monitoring requirements for ammonia be reduced or discontinued if at least 12 consecutive months of routine monitoring results demonstrate that effluent ammonia concentrations from the upgraded Facility do not have reasonable potential to cause or contribute to an exceedance of the applicable Ocean Plan objectives. The effluent monitoring requirements may be reduced or discontinued upon written approval from the Executive Officer.
- 7. Those pollutants listed in Table 1 of the Ocean Plan (2018), excluding Table 1 pollutants with specific monitoring requirements established by this table (Table E-3) and acute toxicity.
- 8. Grab samples shall be used for volatile chemicals listed in Table II-1 of the Ocean Plan (2018). Composite samples shall be used for all other Ocean Plan Table 1 parameters.
- 9. Whole effluent chronic toxicity shall be monitored in accordance with the requirements in section V of this MRP.
- 10. Enterococcus monitoring shall be conducted in June through September of each year. Weekly samples shall be collected and analyzed during each of these months for a minimum of 4 samples per month.
- 11. The rolling 6-week geometric mean shall be calculated with the results of all enterococcus samples collected between June and September of each year.
- 12. MPN and CFU are comparable units. The Permittee may use any enterococci method specified in 40 CFR 136 for compliance monitoring.

### V. WHOLE EFFLUENT TOXICITY TESTING REQUIREMENTS

### A. Chronic Toxicity Testing

The Permittee shall conduct chronic toxicity testing in accordance with the following chronic toxicity testing requirements:

- **1. Test Frequency.** The Permittee shall conduct chronic WET testing in accordance with the schedule established by this MRP while discharging at Discharge Point 001 as summarized in Table E-3 above.
- 2. Discharge In-stream Waste Concentration (IWC) for Chronic Toxicity. The chronic toxicity IWC for this discharge is 2 percent<sup>1</sup> effluent.
- **3. Sample Volume and Holding Time.** The total sample volume shall be determined by the specific toxicity test method used. Sufficient sample volume shall be collected to perform the required toxicity test. All toxicity tests shall be conducted as soon as possible following sample collection. For toxicity tests requiring renewals (*Atherinops affinis*), a minimum of three 24-hour composite samples shall be collected. The lapsed time (holding time) from sample collection to first use of each sample must not exceed 36 hours.
- 4. Chronic Marine Test Species and Test Methods. If effluent samples are collected from outfalls discharging to receiving waters with salinity >1 ppt, the Permittee shall conduct the following chronic toxicity tests on effluent samples at the IWC for the discharge in accordance with species and test methods in *Short-term Methods for Estimating the Chronic Toxicity of Effluents and Receiving Waters to West Coast Marine and Estuarine Organisms* (EPA/600/R-95/136, 1995). Artificial sea salts or hypersaline brine prepared from natural seawater shall be used to increase sample salinity. In no case shall these species be substituted with another test species unless written authorization from the Executive Officer is received.
  - **a.** A static renewal toxicity test with the topsmelt, *Atherinops affinis* (Larval Survival and Growth Test Method 1006.0).
  - **b.** A static non-renewal toxicity test with the purple sea urchin, *Strongylocentrotus purpuratus*, and the sand dollar, *Dendraster excentricus* (Fertilization Test Method 1008.0), or a static non-renewal toxicity test with the mussel, *Mytilus spp* (Embyro-Larval Shell Development Test Method).
  - **c.** A static non-renewal toxicity test with the giant kelp, *Macrocystis pyrifera* (Germination and Growth Test Method 1009.0).
- **5. Species Sensitivity Screening.** Species sensitivity screening shall be conducted during this Order's first required sample collection<sup>2</sup>. The Permittee shall collect a single effluent sample and concurrently conduct three chronic toxicity tests using the fish, an invertebrate, and the alga species identified in section V.A.4, above. This sample shall also be analyzed for the parameters required for the discharge. The species that exhibits the highest "Percent (%)

<sup>&</sup>lt;sup>1</sup> The IWC is calculated using the approved dilution ratio of 50 to 1 (seawater to wastewater) as follows: (1 ÷ 50) x 100.

<sup>&</sup>lt;sup>2</sup> Species sensitivity testing shall be conducted only after the new treatment system is fully operational.

Effect" at the discharge IWC during species sensitivity screening shall be used for routine monitoring during the permit term<sup>3</sup>.

- 6. **Quality Assurance and Additional Requirements.** Quality assurance measures, instructions, and other recommendations and requirements are found in the test methods manual previously referenced. Additional requirements are specified below.
  - a. The discharge is subject to determination of "Pass" or "Fail" and "Percent (%) Effect" for chronic toxicity tests using the TST approach described in *National Pollutant Discharge Elimination System Test of Significant Toxicity Implementation Document* (EPA 833-R10-003, 2010), Appendix A, Figure A-1, and Table A-1. The null hypothesis (H₀) for the TST approach is: Mean discharge IWC response ≤ 0.75 × Mean control response. A test result that rejects this null hypothesis is reported as "Pass". A test result that does not reject this null hypothesis is reported as "Fail". The relative "Percent (%) Effect" at the discharge IWC is defined and reported as: ((Mean control response Mean discharge IWC response) ÷ Mean control response)) × 100. The IWC for the chronic toxicity test is 2 percent effluent.
  - **b.** If the effluent toxicity test does not meet the minimum effluent or reference toxicant test acceptability criteria (TAC) specified in the referenced test method, then the Permittee shall re-sample and re-test within 14 days.
  - **c.** Dilution water and control water, including brine controls, shall be laboratory water prepared and used as specified in the test methods manual. If dilution water and control water is different from test organism culture water, then a second control using culture water shall also be used.
  - **d.** Monthly reference toxicant testing is sufficient. All reference toxicant test results should be reviewed and reported.
  - **e.** The Permittee shall perform toxicity tests on final effluent samples. Chlorine and ammonia shall not be removed from the effluent sample prior to toxicity testing, unless explicitly authorized under this section of the MRP and the rationale is explained in the Fact Sheet (Attachment F).
  - **f. Ammonia Removal.** Except with prior approval from the Executive Officer of the Regional Water Board, ammonia shall not be removed from bioassay samples. The Permittee must demonstrate the effluent toxicity is caused by ammonia because of increasing test pH when conducting the toxicity test. It is important to distinguish the potential toxic effects of ammonia from other pH sensitive chemicals, such as certain heavy metals, sulfide, and cyanide. The following may be steps to demonstrate that the

<sup>&</sup>lt;sup>3</sup> If the percent effect is less than or equal to zero percent effect for each species, or all percent effect are the same value, in the species sensitivity screening test, the Permittee shall either use the species that was most sensitive during the previous permit term for routine monitoring or repeat the species sensitivity screening for all species to confirm the results of the first screening before selecting the most sensitive species to use for routine monitoring. If two consecutive species sensitivity screening tests demonstrate that the percent effect for all species exhibit less than or equal to zero percent, the Permittee may select the species to be used for routine monitoring during the permit term.

toxicity is caused by ammonia and not other toxicants before the Executive Officer would allow for control of pH in the test.

- **i.** There is consistent toxicity in the effluent and the maximum pH in the toxicity test is in the range to cause toxicity due to increased pH.
- **ii.** Chronic ammonia concentrations in the effluent are greater than 4 mg/L total ammonia.
- **iii.** Conduct graduated pH tests as specified in the toxicity identification evaluation methods. For example, mortality should be higher at pH 8 and lower at pH 6.
- **iv.** Treat the effluent with a zeolite column to remove ammonia. Mortality in the zeolite treated effluent should be lower than the non-zeolite treated effluent. Then add ammonia back to the zeolite-treated samples to confirm toxicity due to ammonia.

When it has been demonstrated that toxicity is due to ammonia because of increasing test pH, pH may be controlled using appropriate procedures which do not significantly alter the nature of the effluent.

- **7. Notification.** The Permittee shall notify the Regional Water Board verbally within 72 hours and in writing within 14 days after the receipt of a result of "Fail" during routine or accelerated monitoring.
- 8. Accelerated Monitoring Requirements. Accelerated monitoring for chronic toxicity is triggered when a chronic toxicity test, analyzed using the TST approach, results in "Fail" and the "Percent Effect" is ≥0.50. Within 24 hours of the time the Permittee becomes aware of a summary result of "Fail", the Permittee shall implement an accelerated monitoring schedule consisting of four toxicity tests—consisting of 5-effluent concentrations (including the discharge IWC) and a control—conducted at approximately 2-week intervals, over an 8-week period. If each of the accelerated toxicity tests results is "Pass," the Permittee shall return to routine monitoring for the next monitoring period. If one of the accelerated toxicity tests results is "Fail", the Permittee shall immediately implement the TRE Process conditions set forth in section V.B, below.

### 9. Reporting

- **a. Routine Reporting.** Chronic toxicity monitoring results for effluent at Monitoring Location EFF-001 shall be submitted with the quarterly self-monitoring report (SMR) for the quarter in which chronic toxicity monitoring was performed. Routine reporting shall include the following in order to demonstrate compliance with permit requirements:
  - i. WET reports shall include the contracting laboratory's complete report provided to the Permittee and shall be consistent with the appropriate "Report Preparation and Test Review" sections of the methods manual and this MRP. The WET test reports shall contain a narrative report that includes details about WET test procedures and results, including the following:

- (a) Receipt and handling of the effluent sample that includes a tabular summary of initial water quality characteristics (e.g., pH, dissolved oxygen, temperature, conductivity, hardness, salinity, chlorine, ammonia);
- (b) The source and make-up of the lab control/diluent water used for the test;
- **(c)** Any manipulations done to lab control/diluent and effluent such as filtration, nutrient addition, etc.;
- (d) Tabular summary of test results for control water and each effluent dilution and statistics summary to include calculation of the NOEC, TUc, and IC25;
- (e) Identification of any anomalies or nuances in the test procedures or results;
- (f) WET test results shall include, at a minimum, for each test:
  - (1) Sample date(s);
  - (2) Test initiation date;
  - (3) Test species;
  - (4) Determination of "Pass" or "Fail" and "Percent Effect" following the TST hypothesis testing approach in *National Pollutant Discharge Elimination System Test of Significant Toxicity Implementation Document* (EPA 833-R-10-003, 2010). The "Percent Effect" shall be calculated as follows:

"Percent Effect" (or Effect, in %) = ((Control mean response – IWC mean response) ÷ Control mean response)) x 100

- **(5)** End point values for each dilution (e.g., number of young, growth rate, percent survival);
- (6) NOEC value(s) in percent effluent;
- (7) IC15, IC25, IC40, and IC50 values (or EC15, EC25...etc.) in percent effluent;
- (8) TUc values (100/NOEC);
- **(9)** Mean percent mortality (±s.d.) after 96 hours in 100 percent effluent (if applicable);
- (10) NOEC and LOEC values for reference toxicant test(s);
- (11) IC50 or EC50 value(s) for reference toxicant test(s);
- **(12)** Available water quality measurements for each test (e.g., pH, dissolved oxygen, temperature, conductivity, hardness, salinity, ammonia);
- (13) Statistical methods used to calculate endpoints;
- (14) The statistical program (e.g., TST calculator, CETIS, etc.) output results, which includes the calculation of percent minimum significant difference (PMSD); and

Order No. R1-2019-0020 Fort Bragg Municipal Improvement District No. 1 NPDES No. CA0023078

- (15) Results of applicable reference toxicant data with the statistical output page identifying the species, NOEC, LOEC, type of toxicant, dilution water used, concentrations used, PMSD and dates tested; the reference toxicant control charts for each endpoint, to include summaries of reference toxicant tests performed by the contracting laboratory; and any information on deviations from standard test procedures or problems encountered in completing the test and how the problems were resolved.
- **b. TRE/TIE Results.** The Executive Officer shall be notified no later than 30 days from completion of each aspect of TRE/TIE analyses. TRE/TIE results shall be submitted to the Regional Water Board within 60 days of completion.

### B. Toxicity Reduction Evaluation (TRE) Process

1. **TRE Work Plan.** The Permittee submitted a TRE Work Plan to the Regional Water Board on **December 1, 2009**. By **March 1, 2020**, the Permittee shall review its TRE Work Plan for consistency with permit requirements and the Permittee's procedures and updated as necessary in order to remain current and applicable to the discharge and requirements of this Order.

The Permittee shall notify the Regional Water Board of this review and submit any revisions of the TRE Work Plan within 90 days of the notification, to be ready to respond to toxicity events. The TRE Work Plan shall describe the steps the Permittee intends to follow if toxicity is detected, and should include at least the following items:

- **a.** A description of the investigation and evaluation techniques that would be used to identify potential causes and sources of toxicity, effluent variability, and treatment system efficiency.
- **b.** A description of the Facility's methods of maximizing in-house treatment efficiency, good housekeeping practices, and a list of all chemicals used in the operation of this Facility.
- **c.** If a toxicity identification evaluation (TIE) is necessary, an indication of the person who would conduct the TIEs (i.e., an in-house expert or an outside contractor).
- 2. Preparation and Implementation of a Detailed TRE Work Plan. If one of the accelerated toxicity tests described in section V.A.8, above, results in "Fail", the Permittee shall immediately initiate a TRE using EPA manual *Generalized Methodology for Conducting Industrial Toxicity Reduction Evaluations* (EPA/600/2-88/070, 1989) and within 30 days of receipt submit the accelerated monitoring result to the Executive Officer. The Permittee shall also submit a Detailed TRE Work Plan, which shall follow the generic TRE Work Plan revised as appropriate for the toxicity event described in section V.A.8 of this MRP. The Detailed TRE Work Plan shall include the following information, and comply with additional conditions set by the Executive Officer:
  - **a.** Further actions by the Permittee to investigate, identify, and correct causes of toxicity.
  - **b.** Actions the Permittee will take to mitigate effects of the discharge and prevent the recurrence of toxicity.

- c. A schedule for these actions, progress reports, and the final report.
- 3. TIE Implementation. The Permittee may initiate a TIE as part of a TRE to identify the causes of toxicity using the same species and test methods and, as guidance, EPA manuals: *Methods for Aquatic Toxicity Identification Evaluations: Phase I Toxicity Characterization Procedures* (EPA/600/6-91/003, 1991); *Methods for Aquatic Toxicity Identification Evaluations, Phase II Toxicity Identification Procedures for Samples Exhibiting Acute and Chronic Toxicity* (EPA/600/R-92/080, 1993); *Methods for Aquatic Toxicity Identification Evaluations, Phase III Toxicity Confirmation Procedures for Samples Exhibiting Acute and Chronic Toxicity* (EPA/600/R-92/081, 1993); and *Marine Toxicity Identification Evaluation (TIE): Phase I Guidance Document* (EPA/600/R-96-054, 1996). The TIE should be conducted on the species demonstrating the most sensitive toxicity response.
- **4.** Many recommended TRE elements parallel required or recommended efforts for source control, pollution prevention, and storm water control programs. TRE efforts should be coordinated with such efforts. As toxic substances are identified or characterized, the Permittee shall continue the TRE by determining the sources and evaluating alternative strategies for reducing or eliminating the substances from the discharge. All reasonable steps shall be taken to reduce toxicity to levels consistent with toxicity evaluation parameters.
- **5.** The Permittee shall conduct routine effluent monitoring for the duration of the TRE process. Additional accelerated monitoring and TRE work plans are not required once a TRE has begun.
- **6.** The Regional Water Board recognizes that toxicity may be episodic and identification of the causes and reduction of sources of toxicity may not be successful in all cases. The TRE may be ended at any stage, pending Regional Water Board approval, if monitoring finds there is no longer toxicity.

### VI. LAND DISCHARGE MONITORING REQUIREMENTS - NOT APPLICABLE

This Order does not authorize discharges to land.

### VII. RECYCLING MONITORING REQUIREMENTS - NOT APPLICABLE

This Order does not authorize discharges of recycled water.

#### **VIII. RECEIVING WATER MONITORING REQUIREMENTS - SURFACE WATER AND GROUNDWATER**

#### A. Surface Water Monitoring

This Order requires surface water monitoring for fecal indicator bacteria (i.e., fecal coliform bacteria, enterococci, and total coliform bacteria) when the Permittee conducts its biological survey pursuant to MRP section IX.B.

### B. Groundwater Monitoring – Not Required

This Order does not require groundwater monitoring at this time.

### IX. OTHER MONITORING REQUIREMENTS

#### A. Outfall Inspection

- 1. The Permittee shall submit a report resulting from the November 2017 dive inspection by March 4, 2020 that includes the following:
  - **a.** A description of the of the outfall as originally constructed;
  - **b.** Documentation of the current outfall condition, including any observed cracks, breaks, and malfunctions;
  - **c.** Verification that the current outfall condition is consistent with the underlying assumptions of the minimum initial dilution authorized in this Order; and
  - **d.** A corrective action plan and schedule for addressing any maintenance or repairs necessary to return the outfall to satisfactory condition.
- 2. At least once per permit term, the Permittee shall visually inspect (e.g., divers, dye study, etc.) the outfall structure, including the diffuser ports to assess the operational status and integrity of the outfall and diffuser structure. The outfall inspection shall also check for possible external blockage of ports by sand, silt, debris, or aquatic life. The Permittee shall submit to the Executive Officer for approval an Outfall Inspection Work Plan no later than August 1, 2021. The Permittee shall submit to the Executive Officer for approval a report within 90 days of completing the inspection and no later than August 1, 2023 that includes the following:
  - **a.** A description of the of the outfall as originally constructed and maintenance history;
  - **b.** Documentation of the current outfall condition, including any observed cracks, breaks, leaks, plugged ports, and other actual or potential malfunctions;
  - **c.** Verification assessment to determine whether the current outfall condition is consistent with the underlying assumptions of the minimum initial dilution authorized in this Order and whether the approach and assumptions used to formulate the minimum initial dilution credit are still valid; and
  - **d.** A corrective action plan and schedule for addressing any maintenance or repairs necessary to return the outfall to satisfactory condition.

#### B. Biological Survey

1. The Permittee shall conduct a comparative evaluation of indigenous biota in the vicinity of the outfall using a qualified aquatic biologist, at least once every 5 years. The biologist shall prepare a report of observations, including objectionable aquatic growths, floating particulates or grease and oil, aesthetically undesirable discoloration of the ocean surface, color of fish or shellfish, and any evidence of degradation of indigenous biota attributable to the rate of deposition of inert solids, settleable material, nutrient materials, increased concentrations of organic materials, or increased concentrations of Ocean Plan Table 1 substances. The Permittee shall conduct receiving water monitoring for fecal indicator bacteria (i.e., fecal coliform bacteria, enterococci, and total coliform bacteria) at the time of the survey. The Permittee shall submit to the Executive Officer for approval a Biological

Survey Work Plan no later than **August 1, 2021** that shall include a proposal for fecal indicator monitoring. The final report shall be submitted no later than **August 1, 2023**.

### C. Sludge Monitoring (Monitoring Location BIO-001)

- **1.** Sludge sampling shall be conducted according to the requirements specified by the location and type of disposal activities undertaken.
- 2. Sampling records shall be retained for a minimum of 5 years. A log shall be maintained for sludge quantities generated and of handling and disposal activities. The frequency of entries is discretionary; however, the log must be complete enough to serve as a basis for developing the Sludge Handling and Disposal report that is required as part of the Annual Report.

### X. REPORTING REQUIREMENTS

### A. General Monitoring and Reporting Requirements

**1.** The Permittee shall comply with all Standard Provisions (Attachment D) related to monitoring, reporting, and recordkeeping.

### B. Self-Monitoring Reports (SMRs)

- 1. The Permittee shall submit electronic Self-Monitoring Reports (eSMRs) using the State Water Board's California Integrated Water Quality System (CIWQS) Program Web site (http://www.waterboards.ca.gov/ciwqs/index.html). The CIWQS Web site will provide additional directions for SMR submittal in the event there will be service interruption for electronic submittal. The Permittee shall maintain sufficient staffing and resources to ensure it submits eSMRs that are complete and timely. This includes provision of training and supervision of individuals (e.g., Permittee personnel or consultant) on how to prepare and submit eSMRs.
- 2. The Permittee shall report in the SMR the results for all monitoring specified in this MRP under sections III through IX. The Permittee shall submit quarterly SMRs including the results of all required monitoring using U.S. EPA approved test methods or other test methods specified in this Order. SMRs are to include all new monitoring results obtained since the last SMR was submitted. If the Permittee monitors any pollutant more frequently than required by this Order, the results of this monitoring shall be included in the calculations and reporting of the data submitted in the SMR.
- **3.** All monitoring results reported shall be supported by the inclusion of the complete analytical report from the laboratory that conducted the analyses.
- **4.** Monitoring periods and reporting for all required monitoring shall be completed according to the following schedule:

| Monitoring Period Begins On                                                                                                             | Monitoring Period                                                                                                                                                                                                                                                                                                                                                                                                              | SMR Due Date                                                                                                                                                                                                                                                                                                                                                                                                                                                                                                                                                                                                                                                                                                                                                                                                                                                                                                                                                                                                                                                                                                                                                                                                                                                                                                                                                                                                                                                                                                                                                                                                                                                                                                                                                                                                                                                                                                                                                         |
|-----------------------------------------------------------------------------------------------------------------------------------------|--------------------------------------------------------------------------------------------------------------------------------------------------------------------------------------------------------------------------------------------------------------------------------------------------------------------------------------------------------------------------------------------------------------------------------|----------------------------------------------------------------------------------------------------------------------------------------------------------------------------------------------------------------------------------------------------------------------------------------------------------------------------------------------------------------------------------------------------------------------------------------------------------------------------------------------------------------------------------------------------------------------------------------------------------------------------------------------------------------------------------------------------------------------------------------------------------------------------------------------------------------------------------------------------------------------------------------------------------------------------------------------------------------------------------------------------------------------------------------------------------------------------------------------------------------------------------------------------------------------------------------------------------------------------------------------------------------------------------------------------------------------------------------------------------------------------------------------------------------------------------------------------------------------------------------------------------------------------------------------------------------------------------------------------------------------------------------------------------------------------------------------------------------------------------------------------------------------------------------------------------------------------------------------------------------------------------------------------------------------------------------------------------------------|
| Permit effective date                                                                                                                   | (Midnight through 11:59 PM) or<br>any 24-hour period that<br>reasonably represents a<br>calendar day for purposes of<br>sampling.                                                                                                                                                                                                                                                                                              | First day of second<br>calendar month following<br>the end of each quarter<br>(February 1, May 1,<br>August 1, November 1)                                                                                                                                                                                                                                                                                                                                                                                                                                                                                                                                                                                                                                                                                                                                                                                                                                                                                                                                                                                                                                                                                                                                                                                                                                                                                                                                                                                                                                                                                                                                                                                                                                                                                                                                                                                                                                           |
| Permit effective date                                                                                                                   | (Midnight through 11:59 PM) or<br>any 24-hour period that<br>reasonably represents a<br>calendar day for purposes of<br>sampling                                                                                                                                                                                                                                                                                               | First day of second<br>calendar month following<br>the end of each quarter<br>(February 1, May 1,<br>August 1, November 1)                                                                                                                                                                                                                                                                                                                                                                                                                                                                                                                                                                                                                                                                                                                                                                                                                                                                                                                                                                                                                                                                                                                                                                                                                                                                                                                                                                                                                                                                                                                                                                                                                                                                                                                                                                                                                                           |
| Sunday following permit effective<br>date or on permit effective date if on a<br>Sunday                                                 | Sunday through Saturday                                                                                                                                                                                                                                                                                                                                                                                                        | First day of second<br>calendar month following<br>the end of each quarter<br>(February 1, May 1,<br>August 1, November 1)                                                                                                                                                                                                                                                                                                                                                                                                                                                                                                                                                                                                                                                                                                                                                                                                                                                                                                                                                                                                                                                                                                                                                                                                                                                                                                                                                                                                                                                                                                                                                                                                                                                                                                                                                                                                                                           |
| First day of calendar month following<br>permit effective date or on permit<br>effective date if that date is first day<br>of the month | First day of calendar month<br>through last day of calendar<br>month                                                                                                                                                                                                                                                                                                                                                           | First day of second<br>calendar month following<br>the end of each quarter<br>(February 1, May 1,<br>August 1, November 1)                                                                                                                                                                                                                                                                                                                                                                                                                                                                                                                                                                                                                                                                                                                                                                                                                                                                                                                                                                                                                                                                                                                                                                                                                                                                                                                                                                                                                                                                                                                                                                                                                                                                                                                                                                                                                                           |
| First day of calendar month following<br>permit effective date or on permit<br>effective date if that date is first day<br>of the month | First day of calendar month<br>through last day of calendar<br>month                                                                                                                                                                                                                                                                                                                                                           | First day of second<br>calendar month following<br>the end of each quarter<br>(February 1, May 1,<br>August 1, November 1)                                                                                                                                                                                                                                                                                                                                                                                                                                                                                                                                                                                                                                                                                                                                                                                                                                                                                                                                                                                                                                                                                                                                                                                                                                                                                                                                                                                                                                                                                                                                                                                                                                                                                                                                                                                                                                           |
| January 1 following (or on) permit effective date                                                                                       | January 1 through December 31                                                                                                                                                                                                                                                                                                                                                                                                  | March 1, each year (with annual report)                                                                                                                                                                                                                                                                                                                                                                                                                                                                                                                                                                                                                                                                                                                                                                                                                                                                                                                                                                                                                                                                                                                                                                                                                                                                                                                                                                                                                                                                                                                                                                                                                                                                                                                                                                                                                                                                                                                              |
|                                                                                                                                         | Permit effective date Permit effective date Sunday following permit effective date or on permit effective date if on a Sunday First day of calendar month following permit effective date or on permit effective date if that date is first day of the month First day of calendar month following permit effective date or on permit effective date if that date is first day of the month January 1 following (or on) permit | Permit effective date(Midnight through 11:59 PM) or<br>any 24-hour period that<br>reasonably represents a<br>calendar day for purposes of<br>sampling.Permit effective date(Midnight through 11:59 PM) or<br>any 24-hour period that<br>reasonably represents a<br>calendar day for purposes of<br>samplingSunday following permit effective<br>date or on permit effective date if on a<br>SundaySunday through SaturdayFirst day of calendar month following<br>permit effective date or on permit<br>effective |

## Table E-5. Monitoring Periods and Reporting Schedule<sup>1</sup>

. Quarterly reporting periods are as follows: January 1 through March 31; April 1 through June 30; July 1 through September 30; and October 1 through December 31.

**5. Reporting Protocols.** The Permittee shall report with each sample result the applicable ML, the RL, and the current MDL, as determined by the procedure in 40 C.F.R. part 136.

The Permittee shall report the results of analytical determinations for the presence of chemical constituents in a sample using the following reporting protocols:

- **a.** Sample results greater than or equal to the reported ML shall be reported as measured by the laboratory (i.e., the measured chemical concentration in the sample).
- **b.** Sample results less than the reported ML, but greater than or equal to the laboratory's MDL, shall be reported as "Detected, but Not Quantified," or DNQ. The estimated chemical concentration of the sample shall also be reported.

For the purposes of data collection, the laboratory shall write the estimated chemical concentration next to DNQ as well as the words "Estimated Concentration" (may be shortened to "Est. Conc."). The laboratory may, if such information is available, include numerical estimates of the data quality for the reported result. Numerical estimates of data quality may be percent accuracy (± a percentage of the reported value), numerical ranges (low to high), or any other means considered appropriate by the laboratory.

- **c.** Sample results less than the laboratory's MDL shall be reported as "Not Detected," or ND.
- **d.** The Permittee is to instruct laboratories to establish calibration standards so that the ML value (or its equivalent if there is differential treatment of samples relative to calibration standards) is the lowest calibration standard. At no time is the Permittee to use analytical data derived from extrapolation beyond the lowest point of the calibration curve.
- **6.** The Permittee shall submit SMRs in accordance with the following requirements:
  - **a.** The Permittee shall arrange all reported data in a tabular format. The data shall be summarized to clearly illustrate whether the Facility is operating in compliance with interim and/or final effluent limitations. The reported data shall include calculations of all effluent limitations that require averaging, taking of a median, or other computation. The Permittee is not required to duplicate the submittal of data that is entered in a tabular format within CIWQS. When electronic submittal of data is required and CIWQS does not provide for entry into a tabular format within the system, the Permittee shall electronically submit the data in a tabular format as an attachment.
  - **b.** The Permittee shall attach a cover letter to the SMR. The information contained in the cover letter shall clearly identify:
    - i. Facility name and address;
    - ii. WDID number;
    - iii. Applicable period of monitoring and reporting;
    - **iv.** Violations of the WDRs (identified violations must include a description of the requirement that was violated and a description of the violation);
    - v. Corrective actions taken or planned; and
    - vi. The proposed time schedule for corrective actions.
  - **c.** SMRs must be submitted to the Regional Water Board, signed and certified as required by the Standard Provisions (Attachment D), to the CIWQS Program Web site (http://www.waterboards.ca.gov/ciwqs/index.html).

In the event that an alternate method for submittal of SMRs is required, the Permittee shall submit the SMR electronically via e-mail to <u>NorthCoast@waterboards.ca.gov</u> or on disk (CD or DVD) in Portable Document Format (PDF) file in lieu of paper-sourced documents. The guidelines for electronic submittal of documents can be found on the Regional Water Board website at <u>http://waterboards.ca.gov/northcoast</u>.

### C. Discharge Monitoring Reports (DMRs)

 DMRs are U.S. EPA reporting requirements. The Permittee shall electronically certify and submit DMRs together with SMRs using Electronic Self-Monitoring Reports module eSMR 2.5 or any upgraded version. DMRs shall be submitted quarterly on the first day of the second calendar month following the end of each quarter (February 1, May 1, August 1, and November 1). Electronic DMR submittal shall be in addition to electronic SMR submittal. Information regarding electronic DMR submittal is available at the DMR website at http://www.waterboards.ca.gov/water issues/programs/discharge monitoring/.

### D. Other Reports

**1. Special Study Reports and Progress Reports.** As specified in the Special Provisions contained in section VI of the Order and sections I, V, IX and X of the MRP, special study and progress reports shall be submitted in accordance with the following reporting requirements.

| Order Section                           | Special Provision Requirement                                                                                       | Reporting<br>Requirements                                                                   |
|-----------------------------------------|---------------------------------------------------------------------------------------------------------------------|---------------------------------------------------------------------------------------------|
| Special Provision<br>VI.C.2.a           | Disaster Preparedness Assessment Report and Action Plan                                                             | June 1, 2022                                                                                |
| Special Provision<br>VI.C.3.a.ii(e)     | Pollutant Minimization Program, Annual<br>Facility Report                                                           | <b>March 1</b> , annually, following<br>development of Pollutant<br>Minimization Program    |
| Special Provision<br>VI.C.4.c           | New/Expanded Facility Certification Report                                                                          | <b>Prior to initiation of discharge</b> from new/expanded Facility                          |
| Special Provision<br>VI.C.5.b.i         | Source Control Program Technical Report                                                                             | August 1, 2020                                                                              |
| Special Provision<br>VI.C.5.b.ii        | Source Control and Pretreatment Provisions,<br>Annual Report                                                        | March 1, annually                                                                           |
| Special Provision<br>VI.C.5.b.ii(c)     | Final Report for IWS Conducted Under Order R1-2015-0024                                                             | March 4, 2020                                                                               |
| Special Provision<br>VI.C.5.b.iii(a)    | Source Control and Pretreatment Provisions,<br>Notification of Discharges that Trigger<br>Pretreatment Requirements | Within 30 days of discharges that trigger pretreatment requirements                         |
| Special Provision<br>VI.C.5.b.iii(b)    | Source Control and Pretreatment Provisions,<br>Revised Report of Waste Discharge and<br>Pretreatment Program        | <b>Within 1 year</b> of discharges that trigger pretreatment requirements                   |
| Special Provision<br>VI.C.5.e           | Adequate Capacity, Technical Report                                                                                 | <b>Within 120 days</b> of notification that the Facility will reach capacity within 4 years |
| MRP General<br>Monitoring Provision I.F | DMR-QA Study Report                                                                                                 | <b>Annually</b> , per State Water Board instructions                                        |

Table E-6. Reporting Requirements for Special Provisions Reports

### Order No. R1-2019-0020 Fort Bragg Municipal Improvement District No. 1 NPDES No. CA0023078

| Order Section                                     | Special Provision Requirement                                               | Reporting<br>Requirements                                                                |
|---------------------------------------------------|-----------------------------------------------------------------------------|------------------------------------------------------------------------------------------|
| MRP Monitoring<br>Requirement V.A.7               | Verbal and written notification of chronic toxicity fail result             | Within 72 hours (verbal) and 14<br>days (written) after the receipt of a<br>fail result  |
| MRP Effluent<br>Monitoring<br>Requirement V.A.9.b | Notification of TRE/TIE Results                                             | <b>No later than 30 days</b> from the completion of each aspect of the TRE/TIE analyses. |
| MRP Effluent<br>Monitoring<br>Requirement V.A.9.b | TRE/TIE Results                                                             | <b>Within 60 days</b> of completion of TRE/TIE analyses                                  |
| MRP Effluent<br>Monitoring<br>Requirement V.B.1   | TRE Work Plan review and update (as necessary)                              | March 1, 2020                                                                            |
| MRP Effluent<br>Monitoring<br>Requirement V.B.2   | Detailed TRE Work Plan                                                      | Within 30 days of an accelerated monitoring test that results in "Fail"                  |
| MRP Other Monitoring<br>Requirement IX.A.1        | Outfall Inspection Report for November 2017<br>Dive Inspection              | March 4, 2020                                                                            |
| MRP Other Monitoring<br>Requirement IX.A.2        | Outfall Inspection Work Plan                                                | August 1, 2021                                                                           |
| MRP Other Monitoring<br>Requirement IX.A.2        | Outfall Inspection Report for Dive Inspection<br>Conducted This Permit Term | August 1, 2023                                                                           |
| MRP Other Monitoring<br>Requirement IX.B.2        | Biological Survey Work Plan                                                 | August 1, 2021                                                                           |
| MRP Other Monitoring<br>Requirement IX.B.2        | Final Report for Biological Survey Conducted<br>This Permit Term            | August 1, 2023                                                                           |
| MRP Reporting<br>Requirement X.D.2                | Annual Report                                                               | March 1, annually                                                                        |
| MRP Requirements<br>X.D.3                         | Annual Biosolids Report to U.S. EPA                                         | February 19, annually                                                                    |
| MRP Reporting<br>Requirement X.E.1                | Notification of spills and unauthorized discharges.                         | Oral reporting <b>within 24 hours</b> and written report <b>within 5 days</b>            |

2. Annual Report. The Permittee shall submit an annual report to the Regional Water Board for each calendar year through the CIWQS Program Web site (<u>http://www.waterboards.ca.gov/ciwqs/index.html</u>). In the event that an alternate method for submittal of the annual report is required, the Permittee shall submit the annual report electronically via the email address in section X.B.6.c., above. The report shall be submitted by March 1st of the following year and certified as required by Standard Provisions of this Order (Attachment D, section V.B). The report shall, at a minimum, include the following:

- **a.** Where appropriate, tabular and/or graphical summaries of the monitoring data and disposal records from the previous year. If the Permittee monitors any pollutant more frequently than required by this Order, using test procedures approved under 40 C.F.R. part 136 or as specified in this Order, the results of this monitoring shall be included in the calculation and report of the data submitted in the SMR.
- **b.** A comprehensive discussion of the Facility's compliance (or lack thereof) with all discharge prohibitions, effluent limitations and other WDRs, and the corrective actions taken or planned, which may be needed to bring the discharge into full compliance with the Order.
- c. The names and general responsibilities of all persons employed at the Facility;
- **d.** The names and telephone numbers of persons to contact regarding the Facility for emergency and routine situations; and
- **e.** A statement certifying when the flow meter(s) and other monitoring instruments and devices were last calibrated, including identification of who performed the calibration.
- **f. Source Control Activity Reporting.** The Permittee shall submit, as part of its Annual Report to the Regional Water Board, a description of the Permittee's source control activities, as required by Special Provision VI.C.5.b, during the past year. This annual report is due on **March 1st** of each year, and shall contain:
  - i. A copy of the source control standards, including a table presenting local limits.
  - **ii.** A description of the waste hauler permit system; if applicable.
  - **iii.** A summary of the compliance and enforcement activities taken by the Permittee during the past year, which ensures industrial user compliance. The summary shall include the names and addresses of any industrial or commercial users under surveillance by the Permittee, an explanation of whether they were inspected, sampled, or both, the frequency of these activities at each user, and the conclusions or results from the inspection or sampling of each user.
  - **iv.** An updated list of industrial users (by North American Industrial Classification/Standard Industrial Classification categories) which were issued permits and/or enforcement orders, and a status of compliance for each user.
  - v. The name and address of each user that received a discharge limit.
  - vi. A summary of any industrial waste survey results.
  - **vii.** An updated inventory of all of the industrial and commercial users in the service area.
  - **viii.** A summary of public outreach activities to educate industrial, commercial, and residential users about the importance of preventing discharges of industrial and toxic wastes to the Facility.
- **g. Sludge Handling and Disposal Activity Reporting.** The Permittee shall submit, as part of its annual report to the Regional Water Board, a description of the Permittee's

solids handling, disposal and reuse activities over the previous 12 months. At a minimum, the report shall contain:

- i. Annual sludge production, in dry tons and percent solids;
- ii. Sludge monitoring results;
- **iii.** A schematic diagram showing sludge handling facilities (e.g., digesters, thickeners, drying beds, etc.), if any and a solids flow diagram;
- iv. Methods of final disposal of sludge:
  - (a) For any portion of sludge discharged to a sanitary landfill, the Permittee shall provide the volume of sludge transported to the landfill, the names and locations of the facilities receiving sludge, the Regional Water Board's WDRs Order number for the regulated landfill, and the landfill classification.
  - **(b)** For any portion of sludge discharged through land application, the Permittee shall provide the volume of biosolids applied, the date and locations where biosolids were applied, the Regional Water Board's WDRs Order number for the regulated discharge, a demonstration that the discharge was conducted in compliance with applicable permits and regulations, and, if applicable, corrective actions taken or planned to bring the discharge into compliance with WDRs.
  - **(c)** For any portion of sludge further treated through composting, the Permittee shall provide a summary of the composting process, the volume of sludge composted, and a demonstration and signed certification statement that the composting process and final product met all requirements for Class A biosolids.
- **v.** Results of internal or external third-party audits of the Biosolids Management System, including reported program deficiencies and recommendations, required corrective actions, and a schedule to complete corrective actions.
- **h. Storm Water Reporting.** The Permittee shall submit, as part of its annual report to the Regional Water Board, an evaluation of the effectiveness of the Permittee's best management practices (BMPs) to control the run-on of storm water to the Facility site, as well as activities to maintain and upgrade these BMPs.
- i. Sanitary System Reporting. The Permittee shall submit as part of the annual report to the Regional Water Board, a description of the Permittee's activities to correct deficiencies and reduce infiltration and inflow (I&I) into the collection system. The report shall include, but not be limited to the following:
  - i. A description of any assessment work to characterize the collection system and identify deficiencies;
  - **ii.** A description of replacement and rehabilitation of the collection system, including details about replaced/rehabilitated infrastructure, including pipeline, manholes, lift stations, etc.

- **iii.** A description of any changes in the Permittee's ordinances and programs to address I&I.
- **iv.** The financial resources spent on collection system assessment, rehabilitation, and repair work during the calendar year, and the amount of financial resources budgeted for the upcoming calendar year.
- **3. Annual Biosolids Reporting.** The Permittee shall electronically certify and submit an annual biosolids report to U.S. EPA by **February 19** each year using U.S EPA's Central Data Exchange (CDX) Web Site (https://cdx.epa.gov/). Information regarding registration and use of U.S. EPA's CDX system is also available at the Web Site.

### E. Spill Notification

1. Spills and Unauthorized Discharges. Information regarding all spills and unauthorized discharges (except SSOs) that may endanger health or the environment shall be provided orally to the Regional Water Board<sup>4</sup> within 24 hours from the time the Permittee becomes aware of the circumstances and a written report shall also be provided within five (5) days of the time the Permittee becomes aware of the circumstances, in accordance with section V.E of Attachment D.

Information to be provided verbally to the Regional Water Board includes:

- **a.** Name and contact information of caller;
- **b.** Date, time, and location of spill occurrence;
- **c.** Estimates of spill volume, rate of flow, and spill duration, if available and reasonably accurate;
- **d.** Surface water bodies impacted, if any;
- e. Cause of spill, if known at the time of the notification;
- **f.** Cleanup actions taken or repairs made at the time of the notification; and
- **g.** Responding agencies.
- 2. Sanitary Sewer Overflows. Notification and reporting of sanitary sewer overflows is conducted in accordance with the requirements of Order No. 2006-0003-DWQ (Statewide General WDRs for Sanitary Sewer Systems), and any subsequent revisions, which is not incorporated herein by reference, and any revisions thereto.

<sup>&</sup>lt;sup>4</sup> The contact number of the Regional Water Board during normal business hours is (707) 576-2220. After normal business hours, spill reporting to the California Governor's Office of Emergency Services Warning Center (CalOES) will satisfy the 24-hour spill reporting requirement for the Regional Water Board. The contact number for spill reporting for the CalOES is (800) 852-7550.

# **ATTACHMENT F – FACT SHEET**

#### Contents

| I.    | Per | mit Information                                                        | F-3  |
|-------|-----|------------------------------------------------------------------------|------|
| II.   | Fac | ility Description                                                      |      |
|       | A.  | Description of Wastewater and Biosolids Treatment and Controls         | F-4  |
|       | B.  | Discharge Points and Receiving Waters                                  |      |
|       | C.  | Summary of Existing Requirements and Self-Monitoring Report (SMR) Data | F-6  |
|       | D.  | Compliance Summary                                                     | F-7  |
|       | E.  | Planned Changes                                                        |      |
| III.  | App | plicable Plans, Policies, and Regulations                              | F-8  |
|       | A.  | Legal Authorities                                                      | F-8  |
|       | B.  | California Environmental Quality Act (CEQA)                            | F-8  |
|       | C.  | State and Federal Laws, Regulations, Policies, and Plans               | F-8  |
|       | D.  | Impaired Water Bodies on the CWA section 303(d) List                   | F-11 |
|       | E.  | Other Plans, Policies and Regulations                                  |      |
| IV.   | Rat | ionale for Effluent Limitations and Discharge Specifications           | F-12 |
|       | A.  | Discharge Prohibitions                                                 | F-12 |
|       | B.  | Technology-Based Effluent Limitations                                  | F-15 |
|       | C.  | Water Quality-Based Effluent Limitations (WQBELs)                      | F-17 |
|       | D.  | Final Effluent Limitation Considerations                               |      |
|       | E.  | Interim Effluent Limitations – Not Applicable                          | F-33 |
|       | F.  | Land Discharge Specifications and Requirements – Not Applicable        |      |
|       | G.  | Water Recycling Specifications and Requirements – Not Applicable       |      |
|       | H.  | Other Requirements – Not Applicable                                    | F-33 |
| V.    | Rat | ionale for Receiving Water Limitations                                 |      |
|       | A.  | Surface Water                                                          | F-33 |
|       | B.  | Groundwater                                                            | F-34 |
| VI.   | Rat | ionale for Provisions                                                  | F-34 |
|       | A.  | Standard Provisions                                                    | F-34 |
|       | B.  | Special Provisions                                                     |      |
| VII.  | Rat | ionale for Monitoring and Reporting Requirements                       | F-39 |
|       | A.  | Influent Monitoring                                                    | F-40 |
|       | B.  | Effluent Monitoring                                                    | F-40 |
|       | C.  | Whole Effluent Toxicity Testing Requirements                           | F-41 |
|       | D.  | Receiving Water Monitoring – Not Required                              | F-41 |
|       | E.  | Other Monitoring Requirements                                          |      |
| VIII. | Pub | lic Participation                                                      | F-43 |
|       | A.  | Notification of Interested Parties                                     |      |
|       | B.  | Written Comments                                                       |      |
|       | C.  | Public Hearing                                                         |      |
|       | D.  | Waste Discharge Requirements Petitions                                 |      |
|       | E.  | Information and Copying                                                |      |

| F. | Register of Interested Persons | F-44 |
|----|--------------------------------|------|
| G. | Additional Information         | F-44 |

### Tables

| F-3 Fable F-1. Facility Information F-3                                                           |
|---------------------------------------------------------------------------------------------------|
| ۲-۵ Fable F-2. Historic Effluent Limitations and Monitoring Data                                  |
| rable F-3. Basin Plan Beneficial Uses F-9 آها                                                     |
| ۲able F-4. Ocean Plan Beneficial UsesF-10 F-10                                                    |
| F-21 والمعالمة F-5. Summary of Reasonable Potential Analysis ResultsF-21 المعادمة F-21            |
| F-26 Background Seawater Concentrations – Ocean PlanF-26 F-6. Background Seawater Concentrations  |
| F-27 Fable F-7. Water Quality Objectives – Ocean PlanF-27 F-27                                    |
| F-28 Fable F-8. Summary of Chronic Toxicity Results (TUc)F-28 F-28 F-28 F-28 F-28 F-28 F-28 F-28  |
| F-30 المعالمة F-9. Summary of Chronic Toxicity Results (TST Approach)                             |
| Attachment F-1 – Fort Bragg Municipal Improvement District No. 1, Fort Bragg Wastewater Treatment |
| Facility RPA SummaryF-45                                                                          |

### **ATTACHMENT F – FACT SHEET**

As described in Order section I, the Regional Water Board incorporates this Fact Sheet as findings of the Regional Water Board supporting the issuance of this Order. This Fact Sheet includes the legal requirements and technical rationale that serve as the basis for the requirements of this Order.

This Order has been prepared under a standardized format to accommodate a broad range of discharge requirements for dischargers in California. Only those sections or subsections of this Order that are specifically identified as "not applicable" have been determined not to apply to this Permittee. Sections or subsections of this Order not specifically identified as "not applicable" are fully applicable to this Permittee.

### I. PERMIT INFORMATION

The following table summarizes administrative information related to the Facility.

| WDID                                         | 1B840830MEN                                                                                                                                                                                                                                                                                                  |  |  |  |  |
|----------------------------------------------|--------------------------------------------------------------------------------------------------------------------------------------------------------------------------------------------------------------------------------------------------------------------------------------------------------------|--|--|--|--|
| Permittee                                    | Fort Bragg Municipal Improvement District No. 1                                                                                                                                                                                                                                                              |  |  |  |  |
| Name of Facility                             | Fort Bragg Wastewater Treatment Facility                                                                                                                                                                                                                                                                     |  |  |  |  |
|                                              | 281 Jere Melo Street                                                                                                                                                                                                                                                                                         |  |  |  |  |
| Facility Address                             | Fort Bragg, CA 95437                                                                                                                                                                                                                                                                                         |  |  |  |  |
|                                              | Mendocino County                                                                                                                                                                                                                                                                                             |  |  |  |  |
| Facility Contact, Title and Phone            | John Smith, Assistant Public Works Director (707) 961-2823, ext. 136                                                                                                                                                                                                                                         |  |  |  |  |
| Authorized Person to Sign and Submit Reports | Tabatha Miller, City/District Manager, (707) 961-2824                                                                                                                                                                                                                                                        |  |  |  |  |
| Mailing/Billing Address                      | 416 North Franklin Street, Fort Bragg, CA 95437                                                                                                                                                                                                                                                              |  |  |  |  |
| Type of Facility                             | Publicly Owned Treatment Works (POTW)                                                                                                                                                                                                                                                                        |  |  |  |  |
| Major or Minor Facility                      | Minor                                                                                                                                                                                                                                                                                                        |  |  |  |  |
| Threat to Water Quality                      | 2                                                                                                                                                                                                                                                                                                            |  |  |  |  |
| Complexity                                   | Α                                                                                                                                                                                                                                                                                                            |  |  |  |  |
| Pretreatment Program                         | Not Applicable                                                                                                                                                                                                                                                                                               |  |  |  |  |
| <b>Recycling Requirements</b>                | Not Applicable                                                                                                                                                                                                                                                                                               |  |  |  |  |
| Facility Permitted Flow                      | <ul><li>0.8 million gallons per day (mgd) (average dry weather treatment capacity)</li><li>2.2 mgd (peak monthly wet-weather treatment capacity)</li><li>4.9 mgd (peak daily wet weather treatment capacity)</li></ul>                                                                                       |  |  |  |  |
| Facility Design Flow                         | Current Wastewater Treatment Facility:<br>1.0 mgd (average dry weather treatment capacity)<br>2.2 mgd (average monthly wet weather treatment capacity)<br>Upgraded Wastewater Treatment Facility:<br>0.8 mgd (average dry weather treatment capacity)<br>4.9 mgd (peak daily wet weather treatment capacity) |  |  |  |  |
| Watershed                                    | Mendocino Coast Hydrologic Unit                                                                                                                                                                                                                                                                              |  |  |  |  |
| Receiving Water                              | Pacific Ocean                                                                                                                                                                                                                                                                                                |  |  |  |  |
| Receiving Water Type                         | Ocean Waters                                                                                                                                                                                                                                                                                                 |  |  |  |  |

### Table F-1. Facility Information

**A.** The Fort Bragg Municipal Improvement District No. 1 (hereinafter Permittee) is the owner and operator of the Fort Bragg Wastewater Treatment Facility (hereinafter Facility), a POTW.

For the purposes of this Order, references to the "discharger" or "permittee" in applicable federal and state laws, regulations, plans, or policy are held to be equivalent to references to the Permittee herein.

The Permittee is authorized to discharge subject to waste discharge requirements (WDRs) in this Order at the discharge locations described in Table 2 on the cover page of this Order. The Code of Federal Regulations at 40 C.F.R. section 122.46 limits the duration of National Pollutant Discharge Elimination System (NPDES) permits to be effective for a fixed term not to exceed five years. Accordingly, Table 3 of this Order limits the effective period for the discharge authorized by this Order. Pursuant to California Code of Regulations (CCR), title 23, section 2235.4, the terms and conditions of an expired permit are automatically continued pending issuance of a new permit if all requirements of the federal NPDES regulations on continuation of expired permits are complied with.

- **B.** The Facility discharges secondary treated wastewater to the Pacific Ocean, a water of the United States. The Permittee was previously regulated by Order No. R1-2015-0024 and NPDES Permit No. CA0023078 adopted on June 18, 2015 with an expiration date of August 31, 2020. Order R1-2015-0024 is being rescinded early with the adoption of this new Order. Attachment B provides a map of the area around the Facility. Attachment C provides flow schematics of the old and upgraded Facility in Figures C-1 and C-2 and a plan view of the upgraded Facility in Figure C-3. A site visit was conducted on June 25, 2018 to observe operations and collect additional data to develop permit limitations and requirements for waste discharge.
- C. The Permittee filed a report of waste discharge (ROWD) and submitted an application for reissuance of its WDRs and NPDES permit on October 11, 2018. The ROWD was deemed incomplete and additional information was requested on October 30, 2018. The Permittee resubmitted its ROWD on December 12, 2018. Supplemental information was submitted by the Permittee on January 16 and 28, 2019. The application was deemed complete on January 28, 2019.

## **II. FACILITY DESCRIPTION**

The Permittee owns and operates the Facility, a municipal wastewater facility that serves a population of approximately 7,273 within the City of Fort Bragg and surrounding unincorporated areas. The Facility receives wastewater from Mackerricher State Park and leachate from the County of Mendocino Caspar Landfill. The Facility is located on 281 Jere Melo Street in Fort Bragg, Mendocino County, California.

### A. Description of Wastewater and Biosolids Treatment and Controls

### 1. Collection System

The collection system is made up of approximately 27 miles of clay and concrete main lines, ranging in size from 6 inches to 30 inches in diameter. Most of the system is approximately 50 to 60 years old and is in need of rehabilitation. The Permittee's Capital Improvement Plan includes \$120,000 for Cure-In-Place Pipe projects every other year to reduce inflow and infiltration (I&I) and to conduct a closed-circuit television (CCTV) project. The collection

system includes six sewer lift stations. The Permittee has rehabilitated three of the lift stations and plans to upgrade the other three lift stations in 2019. Collection system rehabilitation and repair to date has resulted in a decrease in the number and magnitude of sanitary sewer overflows. It is premature to determine if collection system work to date has resulted in decreased infiltration and inflow.

### 2. Current Wastewater Treatment Facility

The current wastewater treatment Facility has an average dry weather design treatment capacity of 1.0 mgd and an average monthly wet weather treatment capacity of 2.2 mgd. The treatment system consists of a Parshall Flume for influent flow monitoring, rag screening, grit removal, primary clarification, two-stage trickling filters, secondary clarification, chlorination using sodium hypochlorite, and dechlorination using sodium bisulfite. Effluent is discharged through a diffuser at Discharge Point 001 to the Pacific Ocean.

Sludge from the primary clarifier is pumped to a gravity thickener and then to two anaerobic digesters. Skimmings from the primary clarifier are sent to an unlined grease lagoon for drying and storage, and then are taken to a municipal solid waste landfill for final disposal. Sludge from the secondary clarifier is pumped back to the primary clarifier and then the commingled sludge is pumped to the sludge thickener before being conveyed to the primary digester. The digested primary and secondary settled sludge is dewatered to a minimum of 15 percent solids in a gravity belt press. Additional sludge drying takes place in sludge drying beds prior to landfill disposal or land application. The sludge drying beds have been demolished to make room for construction of the Aero-Mod facility.

### 3. Upgraded Wastewater Treatment Facility

The Permittee is currently constructing upgrades to the Facility. Construction of the upgrade project is expected to be completed in September 2019 and the upgraded wastewater treatment facility is expected to be operational by October 2019.

The upgraded treatment system has been designed with an average dry weather design treatment capacity of 0.8 mgd and an average daily wet weather treatment capacity of 4.9 mgd. The upgraded treatment system consists of a Parshall flume for influent flow monitoring prior to the headworks, headworks, grit removal, equalized influent flow monitoring following the Influent Pump Station, Aero-Mod system, chlorine disinfection using sodium hypochlorite, and sodium bisulfite dichlorination. The Aero-Mod system is an extended aeration, activated sludge treatment system that includes a selector tank, two firststage aeration (nitrification) tanks, two second-stage aeration (denitrification) tanks, and two clarification tanks. The existing clarifiers will be repurposed and used as flow equalization basins during large storm events and to allow maintenance of the influent pump station when needed.

Sludge generated from the Aero-Mod system will be treated in aerobic digestion tanks and dewatered through a belt filter press. Dewatered sludge from the belt filter press will be placed in the sludge drying beds prior to landfill disposal or land application. New sludge drying beds will be constructed in the footprint of the old trickling filters.

### B. Discharge Points and Receiving Waters

Treated wastewater is discharged to the Pacific Ocean west of the Facility at Discharge Point 001 at 39° 26' 25" N latitude and 123° 49' 4" W longitude.

The outfall was constructed in 1977 and extends approximately 650 feet offshore to an average ocean depth of 20 feet (mean sea level datum) with a diffuser system designed to produce a 50:1 dilution at peak flow conditions. The outfall consists of a 24-inch reinforced concrete pipe anchored in a trench in bedrock by anchor bolts every 12 feet and encased within approximately 20 inches of concrete. Treated wastewater is discharged through a diffuser comprising 14 6-inch aluminum bronze risers that project vertically every 8 feet near the end of the outfall. Each riser terminates in a 3-inch diffuser port directed parallel to the seafloor. As built, each port was covered with a natural rubber flapper. A 2012 dive inspection revealed that five of the fourteen diffusers were plugged with sediment and only one flapper valve remained. The Permittee hired divers in November 2017 to remove sediment from the clogged ports and install new flapper valves. After completion of the work, two diffusers remained plugged. The divers returned in June 2018 to clear the remaining ports and attempted to remove the end gate of the outfall. They were unable to remove the end gate, but continued debris removal through the diffuser ports. After completion, one port remained plugged. The Permittee's contractor has provided an alternate access plan for cleaning the inside of the outfall, which the Permittee anticipates completing in the next five years as funding is available.

### C. Summary of Existing Requirements and Self-Monitoring Report (SMR) Data

Effluent limitations contained in Order No. R1-2015-0024 for discharges from Discharge Point 001 (Monitoring Location EFF-001) and representative monitoring data from the term of Order No. R1-2015-0024 are as follows:

|                                           |                      | Effluent Limitation |                   |                  | Monitoring Data<br>(September 2015 –<br>November 2018) |                                           |                               |
|-------------------------------------------|----------------------|---------------------|-------------------|------------------|--------------------------------------------------------|-------------------------------------------|-------------------------------|
| Parameter                                 | Units                | Average<br>Monthly  | Average<br>Weekly | Maximum<br>Daily | Highest<br>Average<br>Monthly<br>Discharge             | Highest<br>Average<br>Weekly<br>Discharge | Highest<br>Daily<br>Discharge |
|                                           | mg/L                 | 30                  | 45                |                  | 31                                                     | 52                                        |                               |
| Biochemical Oxygen<br>Demand 5-day @ 20°C | lbs/day1             | 250                 | 375               |                  | 348                                                    | 507                                       |                               |
| (BOD <sub>5</sub> )                       | lbs/day <sup>2</sup> | 550                 | 825               |                  |                                                        |                                           |                               |
|                                           | % Removal            | 85                  |                   |                  | 85.7 <sup>3</sup>                                      |                                           |                               |
| Oil and Grease                            | mg/L                 | 25                  | 40                | 754              | 11                                                     | 11                                        | 11                            |
|                                           | mg/L                 | 30                  | 45                |                  | 27                                                     | 32                                        |                               |
| Total Suspended Solids                    | lbs/day1             | 250                 | 375               |                  | 339 53                                                 | 500                                       |                               |
| (TSS)                                     | lbs/day <sup>2</sup> | 550                 | 825               |                  |                                                        | 533                                       |                               |
|                                           | % Removal            | 85                  |                   |                  | 83.6 <sup>3</sup>                                      |                                           |                               |
| Settleable Solids                         | ml/L                 | 1.0                 | 1.5               | 3.04             | 0.35                                                   | 0.35                                      | 0.6                           |
| Turbidity                                 | NTU                  | 75                  | 100               | 225 <sup>4</sup> | 26.7                                                   | 31.3                                      | 35                            |

Table F-2. Historic Effluent Limitations and Monitoring Data

|                              | Units                  | Effluent Limitation |                   |                        | Monitoring Data<br>(September 2015 –<br>November 2018) |                                           |                               |
|------------------------------|------------------------|---------------------|-------------------|------------------------|--------------------------------------------------------|-------------------------------------------|-------------------------------|
| Parameter                    |                        | Average<br>Monthly  | Average<br>Weekly | Maximum<br>Daily       | Highest<br>Average<br>Monthly<br>Discharge             | Highest<br>Average<br>Weekly<br>Discharge | Highest<br>Daily<br>Discharge |
| рН                           | s.u.                   |                     |                   | 6.0 - 9.0 <sup>5</sup> |                                                        |                                           | 6.16 - 8.22                   |
| Total Residual Chlorine      | μg/L                   | 1026                |                   | 408/<br>3,0604         | <1007                                                  |                                           | <100                          |
| Copper, Total<br>Recoverable | μg/L                   | 53 <sup>6</sup>     |                   | 512/<br>1,4304         | 307                                                    |                                           | 38                            |
| Total Coliform Bacteria      | MPN/<br>100 mL         | 70 <sup>8</sup>     |                   | 230 <sup>9</sup>       | 286.5 <sup>10</sup>                                    |                                           | 540                           |
| Chronic Toxicity             | Pass/Fail,<br>% effect | 11                  |                   |                        | Pass,<br>11.74%                                        |                                           |                               |

#### Table Notes:

1. Mass-based effluent limitations are based on the average dry weather design flow of 1.0 mgd.

2. These alternate mass-based limitations apply during periods of high I&I when influent to the Facility exceeds 1.0 mgd for the limitation period (weekly or monthly) and are based on the average wet weather treatment capacity of the Facility (2.2 mgd).

- 3. Represents the minimum observed percent removal.
- 4. Applied as an instantaneous maximum effluent limitation.
- 5. Applied as instantaneous minimum and instantaneous maximum effluent limits.
- 6. Applied as a 6-month median effluent limitation.
- 7. Represents the maximum observed 6-month median.
- 8. The median value of total coliform bacteria shall not exceed an MPN of 70 per 100 mL in a calendar month.
- 9. No samples shall exceed an MPN of 230 per 100 mL.
- 10. Represents the maximum observed calendar month median.

11. The chronic toxicity effluent limitation for Discharge Point 001 is expressed as a null hypothesis ( $H_0$ ) and regulatory management decision (b value) of 0.75 for the chronic toxicity methods in Attachment E – Monitoring and Reporting Program of Order No. R5-2015-0024. The null hypothesis for this discharge is  $H_0$ : Mean response (2% effluent)  $\leq$  0.75 mean response (Control). Results obtained from a single-concentration chronic toxicity test shall be analyzed using the Test of Significant Toxicity hypothesis testing approach (EPA 833-R-10-003, 2010) in Attachment E – Monitoring and Reporting Program of Order No. R5-2015-0024. Compliance with this chronic toxicity effluent limitation is demonstrated by rejecting the null hypothesis and reporting "Pass" or "Fail" determination is defined in section VII of Order No. R5-2015-0024.

#### **D.** Compliance Summary

On June 9, 2016, the Assistant Executive Officer issued Administrative Civil Liability (ACL) Complaint No. R1-2016-0030 for 15 violations of effluent limitations for 5-day biochemical oxygen demand (BOD<sub>5</sub>), total suspended solids (TSS), total residual chlorine, and total coliform in Order No. R1-2009-0030. The ACL Complaint assessed a penalty of \$39,000 for these violations. On December 14, 2016, the Executive Officer issued a Settlement Agreement and Stipulation for Entry of ACL Order No. R1-2016-0049 (Stipulated Order). The penalty was suspended pending completion of two compliance projects. The first compliance project involved installation of an influent flow meter to allow operators to adjust treatment based on measured influent flows and pollutant loadings. The second compliance project involved installation of disinfection analyzers to allow Facility operators to automatically measure chlorine and bisulfite levels prior to discharge and alert operators of malfunctions. By letter dated April 12, 2018, the Executive Officer notified the Permittee that both projects were completed satisfactorily and that the Permittee had fulfilled the requirements of the Stipulated Order.

On June 16, 2017, the Assistant Executive Officer issued a Notice of Violation (NOV) and offer to participate in Expedited Payment Program Order No. R1-2017-0028 for five violations of effluent limitations for TSS and total coliform in Order No. R1-2015-0024. The NOV assessed a penalty of \$3,000 for these violations. On August 4, 2017, the Permittee provided a signed copy of the Acceptance of Conditional Resolution and Waiver of Right to a Hearing and paid the \$3,000 penalty. On October 6, 2017, the Executive Officer signed and executed the Acceptance and Waiver.

### E. Planned Changes

As further described in section II.A of this Fact Sheet, the Permittee is currently constructing upgrades to the Facility. Construction of the upgrade project is expected to be completed in September 2019 and the upgraded wastewater treatment facility is expected to be operational by October 2019.

### III. APPLICABLE PLANS, POLICIES, AND REGULATIONS

The requirements contained in this Order are based on the requirements and authorities described in this section.

### A. Legal Authorities

This Order is issued pursuant to section 402 of the federal Clean Water Act (CWA) and implementing regulations adopted by the U.S. Environmental Protection Agency (U.S. EPA) and chapter 5.5, division 7 of the California Water Code (commencing with section 13370). It shall serve as a NPDES permit authorizing the Permittee to discharge into waters of the U.S. at the discharge location described in Table 2 subject to the WDRs in this Order. This Order also serves as WDRs pursuant to article 4, chapter 4, division 7 of the Water Code (commencing with section 13260).

### B. California Environmental Quality Act (CEQA)

Under Water Code section 13389, this action to adopt an NPDES permit is exempt from the provisions of chapter 3 of CEQA, (commencing with section 21100) of division 13 of the Public Resources Code. Accordingly, this exemption from CEQA applies to the Regional Water Board's action to adopt those portions of the Order that regulate NPDES discharges.

### C. State and Federal Laws, Regulations, Policies, and Plans

1. Water Quality Control Plan. The Regional Water Board adopted a *Water Quality Control Plan for the North Coast Region* (hereinafter Basin Plan) that designates beneficial uses, establishes water quality objectives, and contains implementation programs and policies to achieve those objectives for all waters addressed through the plan. In addition, the Basin Plan implements State Water Resources Control Board (State Water Board) Resolution No. 88-63, which establishes state policy that all waters, with certain exceptions, should be considered suitable or potentially suitable for municipal or domestic supply (MUN). With high concentrations of total dissolved solids, ocean waters meet an exception to State Water Board Resolution No. 88-63; and therefore, the MUN designation is not applicable to the ocean receiving water for this Permittee. Beneficial uses applicable to the Pacific Ocean are summarized in Table F-3, below:

| Discharge<br>Point | Receiving Water Name | Beneficial Use(s)                                                                                                                                                                                                                                                                                                                                                                                                                                                                                                                                                                           |  |  |  |  |
|--------------------|----------------------|---------------------------------------------------------------------------------------------------------------------------------------------------------------------------------------------------------------------------------------------------------------------------------------------------------------------------------------------------------------------------------------------------------------------------------------------------------------------------------------------------------------------------------------------------------------------------------------------|--|--|--|--|
| 001                | Pacific Ocean        | Existing:<br>Navigation (NAV);<br>Water contact recreation (REC-1);<br>Non-contact water recreation (REC-2);<br>Commercial and sport fishing (COMM);<br>Wildlife habitat (WILD);<br>Rare, threatened, or endangered species (RARE);<br>Marine habitat (MAR);<br>Migration of aquatic organisms (MIGR);<br>Spawning, reproduction, and/or early development (SPAWN);<br>Shellfish harvesting (SHELL); and<br>Aquaculture (AQUA).<br>Potential:<br>Industrial water supply (IND);<br>Industrial process supply (PRO); and<br>Preservation of Areas of Special Biological Significance (ASBS). |  |  |  |  |
|                    | Groundwater          | Existing:Municipal and domestic supply (MUN);Agricultural supply (AGR);Industrial service supply (IND); andNative American Culture (CUL).PotentialIndustrial Process Supply (PRO); andAquaculture (AQUA).                                                                                                                                                                                                                                                                                                                                                                                   |  |  |  |  |

Table F-3. Basin Plan Beneficial Uses

Requirements of this Order implement the Basin Plan.

- 2. Thermal Plan. The State Water Board adopted a *Water Quality Control Plan for Control of Temperature in the Coastal and Interstate Waters and Enclosed Bays and Estuaries of California* (Thermal Plan) on January 7, 1971 and amended this plan on September 18, 1975. This plan contains temperature objectives for coastal waters. The Permittee does not discharge thermal waste; therefore, the Order does not include effluent limitations for temperature in response to the requirements of the Thermal Plan.
- **3. California Ocean Plan.** The State Water Board adopted the *Water Quality Control Plan for Ocean Waters of California, California Ocean Plan* (Ocean Plan) in 1972 and amended it in 1978, 1983, 1988, 1990, 1997, 2000, 2005, 2009, 2012, 2015, and 2018. The State Water Board adopted the latest amendment on August 7, 2018, and it became effective on

February 4, 2019. The Ocean Plan is applicable, in its entirety, to point source discharges to the Pacific Ocean. In order to protect the beneficial uses, the Ocean Plan establishes water quality objectives and a program for implementation. The Ocean Plan identifies the beneficial uses of ocean waters of the state to be protected as summarized below:

| Discharge<br>Point | Receiving Water<br>Name | Beneficial Use(s)                                                                                                                                                                                                                                                                                                                                                                                           |  |  |  |
|--------------------|-------------------------|-------------------------------------------------------------------------------------------------------------------------------------------------------------------------------------------------------------------------------------------------------------------------------------------------------------------------------------------------------------------------------------------------------------|--|--|--|
| 001                | Pacific Ocean           | Existing:<br>Industrial water supply;<br>Water contact and non-contact recreation, including aesthetic<br>enjoyment;<br>Navigation;<br>Commercial and sport fishing;<br>Mariculture;<br>Preservation and enhancement of designated Areas of Special<br>Biological Significance (ASBS);<br>Rare and endangered species;<br>Marine habitat;<br>Fish migration;<br>Fish spawning; and<br>Shellfish harvesting. |  |  |  |

 Table F-4. Ocean Plan Beneficial Uses

Requirements of this Order implement the Ocean Plan.

4. **Compliance Schedules and Interim Requirements.** The State Water Board adopted Resolution No. 2008-0025 on April 15, 2008, titled *Policy for Compliance Schedules in National Pollutant Discharge Elimination System Permits*. This Policy became effective on August 27, 2008. Section III.G of the Ocean Plan authorizes compliance schedules in accordance with the provisions of Resolution No. 2008-0025.

This Order does not include any compliance schedules or interim effluent limitations.

- **5. Antidegradation Policy.** 40 C.F.R. section 131.12 requires that the state water quality standards include an antidegradation policy consistent with the federal policy. The State Water Board established California's antidegradation policy in State Water Board Resolution No. 68-16. Resolution No. 68-16 incorporates the federal antidegradation policy where the federal policy applies under federal law. Resolution No. 68-16 requires that existing water quality be maintained unless degradation is justified based on specific findings. The Regional Water Board's Basin Plan implements, and incorporates by reference, both the state and federal antidegradation policies. The permitted discharge must be consistent with the antidegradation provision of 40 C.F.R. section 131.12 and State Water Board Resolution No. 68-16. As discussed in detail in section IV.D.2 of this Fact Sheet, the permitted discharge is consistent with the antidegradation provision of 40 C.F.R. section 131.12 and State Water Board Resolution No. 68-16.
- 6. Anti-Backsliding Requirements. Sections 402(o)(2) and 303(d)(4) of the CWA and federal regulations at 40 C.F.R. section 122.44(l) restrict backsliding in NPDES permits. These anti-

backsliding provisions require that effluent limitations in a reissued permit must be as stringent as those in the previous permit, with some exceptions in which limitations may be relaxed. Some effluent limitations from the previous Order have been removed or are less stringent than those in the previous Order. As discussed in detail in section IV.D.1 of this Fact Sheet, removal or relaxation of effluent limitations is consistent with the antibacksliding requirements of the CWA and federal regulations.

7. Endangered Species Act Requirements. This Order does not authorize an act that results in the taking of a threatened or endangered species or any act that is now prohibited, or becomes prohibited in the future, under either the California Endangered Species Act (Fish and Game Code sections 2050 to 2097) or the Federal Endangered Species Act (16 U.S.C.A sections 1531 to 1544). This Order requires compliance with effluent limits, receiving water limits, and other requirements to protect the beneficial uses of waters of the state. The Permittee is responsible for meeting all requirements of the applicable Endangered Species Act.

# D. Impaired Water Bodies on the CWA section 303(d) List

Section 303(d) of the federal CWA requires states to identify waterbodies that do not meet water quality standards and are not supporting their beneficial uses after implementation of technology-based effluent limitations on point sources. Each state must submit an updated list, the 303(d) List of Impaired Waterbodies every two years. In addition to identifying the waterbodies that are not supporting beneficial uses, the 303(d) list also identifies the pollutant or stressor causing impairment and establishes a schedule for developing a control plan to address the impairment. The CWA requires development of a total maximum daily load (TMDL) or alternate program of implementation for each 303(d) listed pollutant and water body to remedy the impairment. TMDLs establish the maximum quantity of a given pollutant that can be added to a water body from all sources without exceeding the applicable water quality standard for that pollutant and determine wasteload allocations (the portion of a TMDL allocated to existing and future point sources).

On April 6, 2018, the U.S. EPA provided final approval of the 2014 and 2016 303(d) List of Impaired Water Bodies prepared by the state. The Pacific Ocean, in the vicinity of the discharge, is not listed as an impaired water body on the 303(d) list.

## E. Other Plans, Policies and Regulations

1. On May 2, 2006, the State Water Board adopted State Water Board Order No. 2006-0003-DWQ, Statewide General WDRs for Sanitary Sewer Systems and on August 6, 2013 adopted Order No. WQ 2013-0058-EXEC Amending Monitoring and Reporting Program for Statewide General Waste Discharge Requirements for Sanitary Sewer Systems. Order No. 2006-0003-DWQ requires that all public agencies that currently own or operate sanitary sewer systems apply for coverage under the General WDRs. The deadline for dischargers to apply for coverage was November 2, 2006. The Permittee applied for coverage and is subject to the requirements of Order Nos. 2006-0003-DWQ and WQ 2013-0058-EXEC and any future revisions thereto for operation of its wastewater collection system.

2. Coverage under State Water Board Water Quality Order No. 2014-0057-DWQ, NPDES General Permit No. CAS000001, General Permit for Storm Water Discharges Associated with Industrial Activities (Industrial Storm Water General Permit) is not required based on the permitted flow of the Facility (less than 1 mgd).

## IV. RATIONALE FOR EFFLUENT LIMITATIONS AND DISCHARGE SPECIFICATIONS

The CWA requires point source dischargers to control the amount of conventional, non-conventional, and toxic pollutants that are discharged into the waters of the United States. The control of pollutants discharged is established through effluent limitations and other requirements in NPDES permits. There are two principal bases for effluent limitations in the Code of Federal Regulations: 40 C.F.R. section 122.44(a) requires that permits include applicable technology-based limitations and standards; and 40 C.F.R. section 122.44(d) requires that permits include water quality-based effluent limitations (WQBELs) to attain and maintain applicable numeric and narrative water quality criteria to protect the beneficial uses of the receiving water where a reasonable potential to exceed those criteria exists.

#### A. Discharge Prohibitions

**1. Discharge Prohibition III.A.** The discharge of any waste not disclosed by the Permittee or not within the reasonable contemplation of the Regional Water Board is prohibited.

This prohibition is based on the Basin Plan, the previous Order, and State Water Board Order No. WQO 2002-0012 regarding the petition of WDRs Order No. 01-072 for the East Bay Municipal Utility District and Bay Area Clean Water Agencies. In State Water Board Order No. WQO 2002-0012, the State Water Board found that this prohibition is acceptable in Orders but should be interpreted to apply only to constituents that are not disclosed by the Permittee and are not reasonably anticipated to be present in the discharge. It specifically does not apply to constituents in the discharge that do not have "reasonable potential" to exceed water quality objectives.

The State Water Board has stated that the only pollutants not covered by this prohibition are those which were "disclosed to the permitting authority and...can be reasonably contemplated." [In re the Petition of East Bay Municipal Utilities District et al., (State Water Board, 2002) Order No. WQO 2002-0012, p. 24.] In that Order, the State Water Board cited a case which held the Permittee is liable for the discharge of pollutants "not within the reasonable contemplation of the permitting authority...whether spills or otherwise</u>..." [Piney Run Preservation Assn. v. County Commissioners of Carroll County, Maryland (4<sup>th</sup> Cir. 2001) 268 F. 3d 255, 268.] Thus, the State Water Board authority provides that, to be permissible, the constituent discharged (1) must have been disclosed by the Permittee and (2) can be reasonably contemplated by the Regional Water Board.

**2. Discharge Prohibition III.B.** Creation of pollution, contamination, or nuisance, as defined by section 13050 of the Water Code is prohibited.

This prohibition has been retained from Order No. R1-2015-0024 and is based on section 13050 of the Water Code and section 5411 of the California Health and Safety Code.

**3. Discharge Prohibition III.C.** The discharge of sludge or digester supernatant is prohibited, except as authorized under section VI.C.5.c of this Order (Sludge Disposal and Handling Requirements).

This prohibition has been retained from Order No. R1-2015-0024 and is based on restrictions on the disposal of sewage sludge found in federal regulations [40 C.F.R. part 503 (Biosolids), part 527, and part 258] and title 27 of the CCR.

**4. Discharge Prohibition III.D.** The discharge of untreated or partially treated waste (receiving a lower level of treatment than described in section II.A of the Fact Sheet) from anywhere within the collection, treatment, or disposal systems is prohibited, except as provided for in Attachment D, Standard Provisions G (Bypass) and H (Upset).

This prohibition has been retained from Order No. R1-2015-0024." This prohibition is based on the Basin Plan to protect the beneficial uses of the receiving water from unpermitted discharges, and the intent of the Water Code sections 13260 through 13264 relating to the discharge of waste to waters of the state without filing for and being issued an Order. This prohibition applies to spills not related to sanitary sewer overflows (SSOs) and other unauthorized discharges of wastewater within the collection, treatment, and disposal facilities. The discharge of untreated or partially treated wastewater from the collection, treatment, or disposal facility represents an unauthorized bypass pursuant to 40 C.F.R. section 122.41(m) or an unauthorized discharge, which poses a threat to human health and/or aquatic life, and therefore is explicitly prohibited by this Order.

**5. Discharge Prohibition III.E.** Any sanitary sewer overflow (SSO) that results in a discharge of untreated or partially treated wastewater to (a) waters of the state or (b) land that creates pollution, contamination, or nuisance, as defined in Water Code section 13050(m) is prohibited.

This prohibition is retained from Order No. R1-2015-0024. This prohibition applies to spills related to SSOs and is based on state standards, including section 13050 of the Water Code and the Basin Plan. This prohibition is consistent with the state's antidegradation policy as specified in State Water Board Resolution No. 68-16 (*Statement of Policy with Respect to Maintaining High Quality of Water in California*) in that the prohibition imposes conditions to prevent impacts to water quality, the degradation of water quality, negative effects on receiving water beneficial uses, and lessening of water quality beyond that prescribed in State Water Board or Regional Water Board plans and policies.

This prohibition is stricter than the prohibitions stated in State Water Board Order No. 2006-0003-DWQ, Statewide General Waste Discharge Requirements for Sanitary Sewer Systems. Order No. 2006-0003-DWQ prohibits SSOs that result in the discharge of untreated or partially treated wastewater to waters of the United States and SSOs that cause a nuisance, compared to Prohibition III.E of this Order, which prohibits SSO discharges that create nuisance or pollution to waters of the state and land for a more complete protection of human health. The rationale for this prohibition is based on the prevalence of high groundwater in the North Coast Region, and this Region's reliance on groundwater as a drinking water source.

6. **Discharge Prohibition III.F.** The discharge of waste to land that is not owned by the Permittee, governed by District ordinance, or under agreement to use by the Permittee, or for which the Permittee has explicitly permitted such use, is prohibited, except for use for fire suppression as provided in title 22, section 60307(b) of the CCR.

This prohibition is retained from Order No. R1-2015-0024, with minor modifications. Land used for the application of wastewater must be owned by the Permittee or be under the control of the Permittee by contract so that the Permittee maintains a means for ultimate disposal of treated wastewater.

**7. Discharge Prohibition III.G.** The discharge of waste at any point not described in Finding II.B of the Fact Sheet or authorized by a permit issued by the State Water Board or another Regional Water Board is prohibited.

This prohibition has been retained from Order No. R1-2015-0024. This prohibition is a general prohibition that allows the Permittee to discharge waste only in accordance with WDRs. It is based on sections 301 and 402 of the federal CWA and section 13263 of the Water Code.

8. Discharge Prohibition III.H. The average dry weather flow of waste through the Facility shall not exceed 0.8 million gallons per day (mgd), measured daily and averaged over a calendar month. The peak average daily wet weather flow of waste through the Aero-Mod Facility shall not exceed an average daily wet weather flow of 4.9 mgd, measured daily. The peak monthly wet weather flow of waste to the Facility shall not exceed an average monthly wet weather flow of 2.2 mgd. Compliance with this prohibition shall be determined as defined in sections VII.J, VII.K, and VII.L of this Order.

Order R1-2015-0024 included a prohibition of average dry weather flows exceeding 1.0 mgd based on the design capacity of the current Facility. This Order revises the average dry weather flow prohibition based on the average dry weather treatment capacity of the upgraded Facility, which is expected to be operational shortly following Order adoption. The peak daily wet weather flow prohibition is newly established in this Order and is based on the peak wet weather treatment capacity of the Aero-Mod Facility. The peak monthly wet weather flow prohibition was recognized in Order R1-2015-0024, but not included in the flow prohibition in that Order. The peak monthly wet-weather flow prohibition at INF-001 is established as a prohibition in this Order to ensure that the Permittee continues to address I&I to the Facility. Exceedance of the average daily wet weather flow capacity may result in effluent violations and/or the need to bypass untreated effluent blended with treated effluent, which is prohibited.

**9. Discharge Prohibition III.I.** The discharge of any radiological, chemical, or biological warfare agent into waters of the state is prohibited under Water Code section 13375.

This prohibition is retained from Order No. R1-2015-0024 and is based the discharge prohibitions contained in section 13375 of the Water Code and section 13375 of the Water Code.

**10. Prohibition III.J.** The discharge of sludge directly into the ocean or into a waste stream that discharges to the ocean is prohibited.

This prohibition is retained from Order No. R1-2015-0024 and is based on the discharge prohibitions contained in section III.I of the Ocean Plan.

**11. Prohibition III.K.** The bypassing of untreated wastes containing concentrations of pollutants in excess of those of Ocean Plan Tables 1 or 2 (2018) is prohibited.

This prohibition is retained from Order No. R1-2015-0024 and is based on the discharge prohibitions contained in section III.I. of the Ocean Plan.

**12. Discharge Prohibition III.L.** The acceptance of septage to a location other than an approved septage receiving station is prohibited.

This prohibition is newly established by this Order and is necessary to ensure that septage is not accepted in the absence of a septage management program to ensure that pollutants associated with domestic septage do not pass through or interfere with the operation or performance of the Facility.

### B. Technology-Based Effluent Limitations

#### 1. Scope and Authority

Section 301(b) of the CWA and implementing U.S. EPA permit regulations at 40 C.F.R. section 122.44 require that permits include conditions meeting applicable technology-based requirements at a minimum, and any more stringent effluent limitations necessary to meet applicable water quality standards. The discharge authorized by this Order must meet minimum federal technology-based requirements based on Secondary Treatment Standards at 40 C.F.R. part 133.

In addition, 40 C.F.R. section 122.45(d)(2) states that technology-based permit limits shall be stated as average weekly and average monthly discharge limitations, unless impracticable, for POTWs. 40 C.F.R. section 103.102 provides detailed specifications for establishing effluent limitations for the technology-based constituents, BOD<sub>5</sub>, TSS, and pH. Effluent limitations for BOD<sub>5</sub>, TSS, and pH in Effluent Limitations IV.A.1.a, Table 4 and IV.A.1.b of this Order were established as required by 40 C.F.R. section 103.102 and have been retained in this Order.

Regulations promulgated in 40 C.F.R. section 125.3(a)(1) require technology-based effluent limitations for municipal dischargers to be placed in NPDES permits based on Secondary Treatment Standards or Equivalent to Secondary Treatment Standards.

The Federal Water Pollution Control Act Amendments of 1972 (PL 92-500) established the minimum performance requirements for POTWs [defined in section 304(d)(1)]. Section 301(b)(1)(B) of that Act requires that such treatment works must, as a minimum, meet effluent limitations based on secondary treatment as defined by the U.S. EPA Administrator.

Based on this statutory requirement, U.S. EPA developed secondary treatment regulations, which are specified in 40 C.F.R. part 133. These technology-based regulations apply to all municipal wastewater treatment plants and identify the minimum level of effluent quality attainable by secondary treatment in terms of BOD<sub>5</sub>, TSS, and pH, as follows:

### a. BOD<sub>5</sub> and TSS

- i. The 30-day average shall not exceed 30 mg/L.
- ii. The 7-day average shall not exceed 45 mg/L.
- iii. The 30-day average percent removal shall not be less than 85%.

### b. pH

The pH shall be maintained within the limits of 6.0 to 9.0.

The effluent limitation for pH required to meet the water quality objective is contained in the Basin Plan, Table 3-1.

In addition, 40 C.F.R. section 122.45(f) requires the establishment of mass-based effluent limitations for all pollutants limited in Orders, except for 1) pH, temperature, radiation, or other pollutants, which cannot be appropriately expressed by mass, 2) when applicable standards and limitations are expressed in terms of other units of measure.

## 2. Applicable Technology-Based Effluent Limitations

- a. Secondary Treatment Standards (BOD<sub>5</sub>, TSS, and pH). As described above, the secondary treatment standards at 40 C.F.R. part 133 establish the minimum level of effluent quality attainable by secondary treatment in terms of BOD<sub>5</sub>, TSS, and pH. Numeric effluent limitations for BOD<sub>5</sub>, TSS, and pH, including the percent removal requirement for TSS, are retained from Order No. R1-2015-0024 and reflect the secondary treatment standards at 40 C.F.R. part 133.
- b. Ocean Plan Table 2 Effluent Limitations (Oil and Grease, TSS, Settleable Solids, Turbidity, and pH). The State Water Board, in Table 2 of the Ocean Plan, has established technology-based requirements for oil and grease, TSS, settleable solids, turbidity, and pH. Table 2 effluent limitations apply to POTWs, and also to industrial discharges for which Effluent Limitations Guidelines have not been established pursuant to sections 301, 302, 304, or 306 of the federal CWA. Compliance with Table 2 effluent limitations shall be the minimum level of treatment acceptable under the Ocean Plan and shall define reasonable treatment and waste control technology. The Facility is a POTW; therefore, technology-based limitations contained in Table 2 of the Ocean Plan are applicable to the Permittee.

Consistent with Order No. R1-2015-0024, this Order includes effluent limitations for oil and grease, turbidity, and pH based on Table 2 of the Ocean Plan. Table 2 of the Ocean Plan includes effluent limitations for oil and grease, settleable solids, and turbidity of 75 mg/L, 3.0 ml/L, and 225 NTU, respectively, not to be exceeded at any time. To be consistent with the averaging period specified in Table 2 of the Ocean Plan, this Order establishes these effluent limitations as instantaneous maximum effluent limitations.

The percent removal requirements for TSS in the secondary treatment requirements (i.e., 85 percent) are more stringent than the percent removal requirements in Table 2 of the Ocean Plan (i.e., 75 percent); therefore, consistent with Order No. R1-2015-0024, this Order includes percent removal requirements for TSS based on the secondary treatment standards at 40 C.F.R. part 133.

**c. Mass-Based Effluent Limitations.** Federal regulations at 40 C.F.R. section 122.45(f) require that, except under certain conditions, all permit limits, standards, or prohibitions be expressed in terms of mass units. Among the conditions exempting the application of mass-based limitations is 40 C.F.R. section 122.45(f)(1)(i), which states "for pH, temperature, and radiation, or other pollutants which cannot appropriately be expressed by mass" and 40 C.F.R. section 122.45(f)(1)(ii), which states "when applicable standards and limitations are expressed in terms of other units of measurement."

This Order does not include mass-based effluent limitations for the following pollutants pursuant to the exceptions in 40 C.F.R. section 122.45(f)(1)(i) and (ii):

- i. BOD<sub>5</sub> and TSS, because these two parameters are expressed in terms of concentration and percent removal;
- **ii.** Ammonia, total residual chlorine, and oil and grease, because these parameters are expressed in terms of concentration; and
- **iii.** Settleable solids, turbidity, and pH, because this parameter cannot appropriately be expressed by mass.

## C. Water Quality-Based Effluent Limitations (WQBELs)

### 1. Scope and Authority

CWA section 301(b) and 40 C.F.R. section 122.44(d) require that permits include limitations more stringent than applicable federal technology-based requirements where necessary to achieve applicable water quality standards.

Section 122.44(d)(1)(i) of 40 C.F.R. requires that permits include effluent limitations for all pollutants that are or may be discharged at levels that have the reasonable potential to cause or contribute to an exceedance of a water quality standard, including numeric and narrative objectives within a standard. Where reasonable potential has been established for a pollutant, but there is no numeric criterion or objective for the pollutant, WQBELs must be established using: (1) U.S. EPA criteria guidance under CWA section 304(a), supplemented where necessary by other relevant information; (2) an indicator parameter for the pollutant of concern; or (3) a calculated numeric water quality criterion, such as a proposed state criterion or policy interpreting the state's narrative criterion, supplemented with other relevant information, as provided in section 122.44(d)(1)(vi).

The process for determining reasonable potential and calculating WQBELs when necessary is intended to protect the designated uses of the receiving water as specified in the Basin Plan and Ocean Plan and achieve applicable water quality objectives and criteria that are contained in other state plans and policies, or any applicable water quality criteria contained in the Ocean Plan.

## 2. Applicable Beneficial Uses and Water Quality Criteria and Objectives

- **a. Beneficial Uses.** Beneficial use designations for receiving waters for discharges from the Facility are presented in section III.C.1 and III.C.3 of this Fact Sheet.
- **b. Ocean Plan Water Quality Objectives.** Water quality criteria applicable to ocean waters of the Region are established by the Ocean Plan, which includes general

provisions and water quality objectives for bacterial characteristics, physical characteristics, chemical characteristics, biological characteristics, and radioactivity. These water quality objectives from the Ocean Plan are incorporated as receiving water limitations in section V.A of the Order. Table 1 of the Ocean Plan contains numeric water quality objectives for 83 toxic pollutants for the protection of marine aquatic life and human health. Pursuant to NPDES regulations at 40 C.F.R. section 122.44(d)(1), and in accordance with procedures established by the Ocean Plan, the Regional Water Board has performed an Ocean Plan reasonable potential analysis (RPA) to determine the need for effluent limitations for the Table 1 toxic pollutants.

#### c. Minimum Initial Dilution

In accordance with the Ocean Plan, WQBELs reflect the minimum initial dilution of the effluent as it reaches the receiving water. The minimum initial dilution can be estimated by experimental observation (e.g., dye studies, etc.) and/or computer simulation. The Ocean Plan requires that dilution estimates be based on the assumption of no currents; unless an alternative method of calculating dilution is found to be acceptable to the Regional Water Board. For the purpose of this and previous Orders, minimum initial dilution was determined with a dye study in 1973 to estimate dilution in the cove where the Permittee's ocean outfall discharges. The dilution evaluation is generally described in the 1973 City of Fort Bragg Ocean Plan Technical Report prepared by J. Warren Nute, Inc., Civil and Sanitary Engineers. Regional Water Board staff reviewed the 1973 Technical Report and observed that the dilution credit analysis is based on observations of the original near-shore outfall, from which predicted dilutions were calculated based on tidal stages, water depth, and current. This Order requires the Permittee to provide a verification assessment to determine whether the current outfall condition is consistent with the underlying assumptions of the minimum initial dilution credit authorized in this Order and whether the approach and assumptions used to formulate the minimum initial dilution are still valid.

This Order uses a minimum dilution ratio as 50:1 (i.e. 50 parts ocean water to 1 part effluent) for its reasonable potential analysis and effluent limitation calculations.

## 3. Determining the Need for WQBELs

NPDES regulations at 40 C.F.R. section 122.44(d) require effluent limitations to control all pollutants, which are or may be discharged at a level that will cause, have the reasonable potential to cause, or contribute to an excursion above any state water quality standard. The RPA for the Facility was conducted as follows:

a. Ocean Plan Reasonable Potential Analysis (RPA). Procedures for performing an RPA for ocean dischargers are described in Section III.C. and Appendix VI of the Ocean Plan. In general, the procedure is a statistical method that projects an effluent data set while taking into account the averaging period of water quality objectives, the long-term variability of pollutants in the effluent, limitations associated with sparse data sets, and uncertainty associated with censored data sets. The procedure assumes a lognormal distribution of the effluent data set and compares the 95th percentile concentration at 95 percent confidence of each Table 1 pollutant, accounting for

dilution, to the applicable water quality criterion. The RPA results in one of three following endpoints.

Endpoint 1 – There is "reasonable potential," and a WQBEL and monitoring are required.

Endpoint 2 – There is "no reasonable potential." WQBELs are not required, and monitoring is required at the discretion of the Regional Water Board.

Endpoint 3 – The Ocean Plan RPA is inconclusive. Existing WQBELs are retained, and monitoring is required.

The State Water Resources Control Board has developed a reasonable potential calculator, which is available at

<u>http://www.waterboards.ca.gov/plnspols/docs/oplans/rpcalc.zip</u>. The calculator (RPcalc 2.2) was used in conducting the RPA and considers several pathways in the determination of reasonable potential.

i. First Path

If available information about the receiving water or the discharge supports a finding of reasonable potential without analysis of effluent data, the Regional Water Board may decide that WQBELs are necessary after a review of such information. Such information may include: the facility or discharge type, solids loading, lack of dilution, history of compliance problems, potential toxic effects, fish tissue data, 303(d) status of the receiving water, or the presence of threatened or endangered species or their critical habitat, or other information.

ii. Second Path

If any pollutant concentration, adjusted to account for dilution, is greater than the most stringent applicable water quality objective, there is reasonable potential for that pollutant.

iii. Third Path

If the effluent data contains three or more detected and quantified values (i.e., values that are at or above the ML), and all values in the data set are at or above the ML, a parametric RPA is conducted to project the range of possible effluent values. The 95th percentile concentration is determined at 95 percent confidence for each pollutant and compared to the most stringent applicable water quality objective to determine reasonable potential. A parametric analysis assumes that the range of possible effluent values is distributed lognormally. If the 95th percentile value is greater than the most stringent applicable water quality objective, there is reasonable potential for that pollutant.

iv. Fourth Path

If the effluent data contains three or more detected and quantified values (i.e., values that are at or above the ML), but at least one value in the data set is less than the ML, a parametric RPA is conducted according to the following steps.

- (a) If the number of censored values (those expressed as a "less than" value) account for less than 80 percent of the total number of effluent values, calculate the ML (the mean of the natural log of transformed data) and SL (the standard deviation of the natural log of transformed data) and conduct a parametric RPA, as described above for the Third Path.
- **(b)** If the number of censored values account for 80 percent or more of the total number of effluent values, conduct a non-parametric RPA, as described below for the Fifth Path. (A non-parametric analysis becomes necessary when the effluent data is limited, and no assumptions can be made regarding its possible distribution.)
- v. Fifth Path

A non-parametric RPA is conducted when the effluent data set contains less than three detected and quantified values, or when the effluent data set contains three or more detected and quantified values but the number of censored values accounts for 80 percent or more of the total number of effluent values. A nonparametric analysis is conducted by ordering the data, comparing each result to the applicable water quality objective, and accounting for ties. The sample number is reduced by one for each tie, when the dilution adjusted method detection limit (MDL) is greater than the water quality objective. If the adjusted sample number, after accounting for ties, is greater than 15, the pollutant has no reasonable potential to exceed the water quality objective. If the sample number is 15 or less, the RPA is inconclusive, monitoring is required, and any existing effluent limitations in the expiring permit are retained.

#### b. Reasonable Potential Determination

The RPA was conducted using effluent monitoring data generated from a monitoring event for all Ocean Plan Table 1 parameters in June 2017 and from routine monitoring events conducted between September 2015 and November 2018 for ammonia, bis (2-ethylhexyl) phthalate, chlorine residual, and copper as required by the Monitoring and Reporting Program for Order No. R1-2015-0024. Results from the RPA have been used to determine the need for effluent limitations for Table 1 parameters given in the Ocean Plan.

For the RPA conducted for this permit renewal, pollutant concentrations were adjusted to account for the calculated initial dilution of 50 parts seawater per part wastewater. The adjustment for dilution is consistent with previous orders for this Facility.

Table F-5, below identifies the RPA endpoint for each Table 1 parameter detected in the effluent and shows the analysis reached an Endpoint 3 for most of the parameters analyzed. An Endpoint 3 RPA is inconclusive and results when a majority of the effluent data is reported as ND (not detected). In these circumstances, the Regional Water Board views the "inconclusive" result as an indication of no concern for a particular pollutant; however, additional monitoring will be required for those parameters annually during the term of the permit as part of the Ocean Plan Table 1 effluent monitoring requirement.

The RPA conducted for the Facility demonstrated reasonable potential (Endpoint 1) for discharges from the Facility to cause or contribute to exceedances of applicable water quality criteria for ammonia.

The following table summarizes the RPA for each priority pollutant that was reported in detectable concentrations in the effluent. The MECs, most stringent water quality objectives (WQO), and background concentrations (B) used in the RPA are presented, along with the RPA results for each toxic pollutant analyzed. No other pollutants with applicable numeric water quality criteria from the Ocean Plan were measured above detectable concentrations or analyzed for during the monitoring events conducted by the Permittee.

Attachment F-1 to this Order includes a summary of RPA results for all priority toxic pollutants with water quality criteria/objectives that are applicable to the Pacific Ocean.

| Table B<br>Pollutant                             | Most<br>Stringent<br>WQO<br>(µg/L) | No. of<br>Samples | No. of<br>Non-<br>Detects | Back-<br>ground<br>Conc<br>(µg/L)<br>Cs <sup>1</sup> | Max<br>Effluent<br>Conc.<br>(µg/L)<br>Ce | Calculated<br>Max<br>Conc.<br>(µg/L) <sup>2</sup><br>X-obs | RPA Results,<br>Comment                                                                                                          |  |  |  |
|--------------------------------------------------|------------------------------------|-------------------|---------------------------|------------------------------------------------------|------------------------------------------|------------------------------------------------------------|----------------------------------------------------------------------------------------------------------------------------------|--|--|--|
| Objectives for Protection of Marine Aquatic Life |                                    |                   |                           |                                                      |                                          |                                                            |                                                                                                                                  |  |  |  |
| Ammonia                                          | 600                                | 44                | 0                         | 0                                                    | 29,000                                   | 858 <sup>3</sup>                                           | Endpoint 1 – An<br>effluent limitation<br>must be developed for<br>the pollutant.<br>Monitoring is<br>required.                  |  |  |  |
| Arsenic                                          | 8                                  | 1                 | 0                         | 3                                                    | 0.66                                     | 3.0                                                        | Endpoint 3 - RPA is<br>inconclusive. Less<br>than 3 detects or<br>greater than 80% ND.                                           |  |  |  |
| Cadmium                                          | 1                                  | 1                 | 0                         | 0                                                    | 0.05                                     | 0.0010                                                     | Endpoint 3 - RPA is<br>inconclusive. Less<br>than 3 detects or<br>greater than 80% ND.                                           |  |  |  |
| Copper                                           | 3                                  | 40                | 7                         | 2                                                    | 38                                       | 2.7 <sup>3</sup>                                           | Endpoint 2 - An<br>effluent limitation is<br>not required for the<br>pollutant. Monitoring<br>may be required as<br>appropriate. |  |  |  |

 Table F-5. Summary of Reasonable Potential Analysis Results

| Table B<br>Pollutant                | Most<br>Stringent<br>WQO<br>(μg/L) | No. of<br>Samples | No. of<br>Non-<br>Detects | Back-<br>ground<br>Conc<br>(μg/L)<br>Cs <sup>1</sup> | Max<br>Effluent<br>Conc.<br>(µg/L)<br>Ce | Calculated<br>Max<br>Conc.<br>(µg/L) <sup>2</sup><br>X-obs | RPA Results,<br>Comment                                                                                                          |
|-------------------------------------|------------------------------------|-------------------|---------------------------|------------------------------------------------------|------------------------------------------|------------------------------------------------------------|----------------------------------------------------------------------------------------------------------------------------------|
| Total<br>Residual<br>Chlorine       | 2                                  | 1,188             | 1,188                     | 0                                                    | <100                                     | <2.0                                                       | Endpoint 2 - An<br>effluent limitation is<br>not required for the<br>pollutant. Monitoring<br>may be required as<br>appropriate. |
| Cyanide                             | 1                                  | 1                 | 0                         | 0                                                    | 2.4                                      | 0.047                                                      | Endpoint 3 - RPA is<br>inconclusive. Less<br>than 3 detects or<br>greater than 80% ND.                                           |
| Lead                                | 2                                  | 1                 | 0                         | 0                                                    | 0.72                                     | 0.014                                                      | Endpoint 3 - RPA is<br>inconclusive. Less<br>than 3 detects or<br>greater than 80% ND.                                           |
| Nickel                              | 5                                  | 1                 | 0                         | 0                                                    | 3.3                                      | 0.065                                                      | Endpoint 3 - RPA is<br>inconclusive. Less<br>than 3 detects or<br>greater than 80% ND.                                           |
| Selenium                            | 15                                 | 1                 | 0                         | 0                                                    | 0.31                                     | 0.0061                                                     | Endpoint 3 - RPA is<br>inconclusive. Less<br>than 3 detects or<br>greater than 80% ND.                                           |
| Zinc                                | 20                                 | 1                 | 0                         | 8                                                    | 60                                       | 9                                                          | Endpoint 3 - RPA is<br>inconclusive. Less<br>than 3 detects or<br>greater than 80% ND.                                           |
| <b>Objectives</b> for               | Protection of                      | Human Hea         | alth – Nonc               | arcinogens                                           |                                          |                                                            |                                                                                                                                  |
| Antimony                            | 1,200                              | 1                 | 0                         | 0                                                    | 0.37                                     | 0.0073                                                     | Endpoint 3 - RPA is<br>inconclusive. Less<br>than 3 detects or<br>greater than 80% ND.                                           |
| Chromium<br>(III)                   | 190,000                            | 1                 | 0                         | 0                                                    | 2.2                                      | 0.043                                                      | Endpoint 3 - RPA is<br>inconclusive. Less<br>than 3 detects or<br>greater than 80% ND.                                           |
| <b>Objectives for</b>               | Protection of                      | Human Hea         | alth – Carci              | nogens                                               |                                          |                                                            |                                                                                                                                  |
| Bis (2-<br>Ethylhexyl)<br>Phthalate | 3.5                                | 4                 | 3                         | 0                                                    | 5.2                                      | 0.10                                                       | Endpoint 3 - RPA is<br>inconclusive. Less<br>than 3 detects or<br>greater than 80% ND.                                           |

| Table B<br>Pollutant | Most<br>Stringent<br>WQO<br>(µg/L) | No. of<br>Samples | No. of<br>Non-<br>Detects | Back-<br>ground<br>Conc<br>(μg/L)<br>Cs <sup>1</sup> | Max<br>Effluent<br>Conc.<br>(µg/L)<br>Ce | Calculated<br>Max<br>Conc.<br>(µg/L) <sup>2</sup><br>X-obs | RPA Results,<br>Comment                                                                                |
|----------------------|------------------------------------|-------------------|---------------------------|------------------------------------------------------|------------------------------------------|------------------------------------------------------------|--------------------------------------------------------------------------------------------------------|
| TCDD<br>Equivalents  | 3.9x10 <sup>-9</sup>               | 1                 | 0                         | 0                                                    | 7.38x10 <sup>-8</sup>                    | 1.45x10 <sup>-9</sup>                                      | Endpoint 3 - RPA is<br>inconclusive. Less<br>than 3 detects or<br>greater than 80% ND.                 |
| Chronic<br>Toxicity  | 1 TUc                              | 5                 | 0                         | 0                                                    | 50 TUc                                   | 0.98 TUc                                                   | Endpoint 3 - RPA is<br>inconclusive. Less<br>than 3 detects or<br>greater than 80%<br>ND. <sup>4</sup> |

Table Notes:

1. Background (Cs) is zero (0) for all pollutants except those with background concentrations specified in Table 3 of the Ocean Plan.

2. Represents the maximum concentration after complete mixing, calculated according to Step 4 of Appendix VI of the Ocean Plan using the permitted dilution ratio (Dm) of 50 as follows: X-obs = (Ce + Dm \* Cs)/(Dm + 1), unless otherwise noted. The calculated maximum concentration is compared to the most stringent water quality objective to determine if effluent limitations are required. Effluent limitations are then calculated as described in Fact Sheet section IV.C.4, below.

- 3. Represents the one-sided, upper 95% confidence bound for the 95<sup>th</sup> percentile of the effluent distribution after complete mixing (i.e., the lognormal UCB) calculated per Step 9 of Appendix VI of the Ocean Plan. This was compared to the most stringent water quality objective in lieu of X-obs because 1) X-obs is less than the water quality objective (Step 5), 2) there are three or more detected observations (Step 6), and 3) the data consists entirely of detected values or the data is censored by 80% or less (Steps 7 and 8).
- 4. Although the Ocean Plan RPA indicates Endpoint 3 for chronic toxicity, the Regional Water Board has determined that the discharge does not exhibit reasonable potential to cause or contribute to chronic toxicity in the receiving water based on the chronic toxicity testing results analyzed using the Test of Significant Toxicity (TST) hypothesis testing approach, as described further in section IV.C.5.

## c. Non-Table 1 Water Quality Objectives

i. Total Residual Chlorine. Effluent limitations for total residual chlorine at Discharge Point 001 are retained from Order No. R1-2015-0024. The Ocean Plan includes total chlorine residual objectives for ocean waters for protection of marine aquatic life. Table 1 of the Ocean Plan includes 6-month median, daily maximum, and instantaneous maximum effluent limitations of 2  $\mu$ g/L, 8  $\mu$ g/L, and 60  $\mu$ g/L, respectively, for total residual chlorine. Based on effluent monitoring data, the discharge does not exhibit reasonable potential to cause or contribute to an exceedance of the water quality objectives in the Ocean Plan. However, the Permittee uses chlorine to disinfect effluent, and as such effluent limitations for total residual chlorine are necessary.

## ii. Bacteria (Fecal Coliform Bacteria, Enterococci, and Total Coliform Bacteria)

Order No. R1-2015-0024 included effluent limitations for bacteria (total coliform bacteria) based on the 2012 Ocean Plan. The Ocean Plan was amended in 2018 to revise the bacterial objectives for ocean waters used for water contact recreation and shellfish harvesting. Effluent limitations for bacteria are necessary to protect

the water contact recreation and shellfish harvesting beneficial uses of the receiving water, as discussed below.

### (a) Water Contact Standards

The Ocean Plan includes bacterial standards for fecal coliform bacteria and enterococci for protection of ocean waters used for water contact recreation. The enterococci objectives are based on an estimated illness rate of 32 per 1,000 primary contact recreators in U.S. EPA's 2012 Recreational Water Quality Criteria. The fecal coliform objectives were retained in the Ocean Plan, in addition to the enterococci objectives, based on California-specific epidemiological studies that suggest fecal coliform may be a better indicator of gastrointestinal illness than enterococci during certain types of exposure and environmental conditions. As a result, both objectives for enterococci and fecal coliform are applicable.

The water contact standards must be met within a zone bounded by the shoreline and a distance of 1,000 feet from the shoreline or the 30-foot depth contour, whichever is further from the shoreline. The Facility's outfall is located 650 feet offshore and public access to offshore areas surrounding the Facility's outfall is open and unrestricted. Therefore, the water contact standards are applicable to the receiving water in the vicinity of the outfall.

Although the Facility provides disinfection, inadequate or incomplete disinfection of municipal wastewater creates the potential for pathogens to be discharged. Therefore, the Regional Water Board finds the discharge has reasonable potential for pathogens and WQBEL's are required.

To comply with the Ocean Plan, and instead of requiring receiving water monitoring<sup>1</sup> and direct determination of compliance with WQO for bacteria, the disinfected effluent discharged through Discharge Point 001 shall not contain concentrations of enterococci, as measured at Monitoring Location EFF-001, exceeding the limitations. This Order does not establish effluent limitations for fecal coliform because the shellfish standard for total coliform is more stringent and will allow for assessment of compliance with the Ocean Plan fecal coliform limitations.

## (1) Enterococci

- (i) The 6-week rolling geometric mean of enterococci shall not exceed 30 colony forming units (CFU) per 100 mL; and
- (ii) No sample shall exceed a CFU of 110 per 100 mL. Although the Ocean Plan specifies that this concentration should not be exceeded in 10 percent of samples collected in a calendar month, this Order

<sup>&</sup>lt;sup>1</sup> The Permittee reports that access to conduct receiving water monitoring is limited and poses safety risks. Therefore, this Order includes effluent limitations and effluent monitoring to determine compliance with total coliform bacteria and enterococcus water quality objectives. In addition, this Order requires once per permit term receiving water monitoring for total and fecal coliform bacteria and enterococcus.

applies the limitation as a single sample limitation for ease of determining compliance with the limitation.

These effluent limitations can reasonably be expected to be achieved with the Facility's current and upgraded facilities and will ensure that bacterial standards for water contact recreation are maintained throughout the water column.

#### (b) Shellfish Standards

The Ocean Plan includes bacterial standards for total coliform bacteria for protection of ocean waters used for shellfish harvesting. Shellfish harvesting standards for total coliform bacteria must be maintained throughout the water column. In lieu of receiving water bacterial monitoring, the Permittee has been required since 1995 to meet the most stringent water quality standards, shellfish harvesting standards, at end-of-pipe.

Regional Water Board staff has determined that there is a reasonable potential that the discharge can cause or contribute to exceedances of bacterial water quality objectives for shellfish harvesting. This determination is based on the following factors:

- (1) Conditions are suitable for shellfish to be present in the vicinity of the outfall. According to the 1973 Ocean Plan Technical Report prepared for the City of Fort Bragg, *"the intertidal waters of the Fort Bragg cove support an abundant and varied array of flora and fauna."* A biological investigation described in the report confirmed the presence of mussels (*Mytilus californianus*) in the vicinity of the discharge.
- (2) The Ocean Plan specifies that shellfish standards shall be maintained through the water column (i.e., without dilution credit).
- (3) Total coliform bacteria have been shown to be present in the discharge. For the period from September 2015 through November 2018, the maximum reported effluent concentration of total coliform bacteria was 540 MPN/100 mL at Monitoring Location EFF-001.
- (4) The Permittee collects effluent grab samples once per week, presenting an incomplete representation of the daily effluent quality.
- (5) Only limited receiving water monitoring data is available for the area in the vicinity of the discharge; and
- (6) Public access to offshore areas surrounding the Facility's outfall is open and unrestricted. Members of the public wishing to harvest shellfish in the area can approach by boat and collect shellfish in accordance with state regulations.

To comply with the Ocean Plan, and instead of requiring receiving water monitoring<sup>1</sup> and direct determination of compliance with Ocean Plan water quality objectives for bacteria, the disinfected effluent discharged through

Discharge Point 001 shall not contain concentrations of total coliform bacteria, as measured at Monitoring Location EFF-001, exceeding the following limitations:

### (1) Total Coliform Bacteria

- (i) The median concentration shall not exceed an MPN of 70 organisms per 100 mL in a calendar month; and
- (ii) No samples shall exceed an MPN of 230 organisms per 100 mL. Although the Ocean Plan specifies that this concentration should not be exceeded in 10 percent of samples collected in a calendar month, this Order applies the limitation as a single sample limitation for ease of determining compliance with the limitation.

These effluent limitations can reasonably be expected to be achieved with the Facility's current and upgraded facilities and will ensure that bacterial standards for both shellfish harvesting and water contact recreation are maintained throughout the water column.

### 4. WQBEL Calculations

Based on results of the RPA, performed in accordance with methods of the Ocean Plan for discharges to the Pacific Ocean, the Regional Water Board is establishing WQBELs for ammonia and total chlorine residual.

As described by Section III.C of the Ocean Plan, effluent limits for Table 1 constituents are calculated according to the following equation.

Ce = Co + Dm (Co - Cs)

Where ...

- Ce = the effluent limitation ( $\mu$ g/L)
- Co = the concentration (the water quality objective) to be met at the completion of initial dilution ( $\mu$ g/L)
- Cs = background seawater concentration ( $\mu$ g/L)
- Dm = minimum probable initial dilution expressed as parts seawater per part wastewater (here, Dm = 50)

For the Facility, the Dm of 50 is retained from Order No. R1-2015-0024. Initial dilution is the process that results in the rapid and irreversible turbulent mixing of wastewater with ocean water around the point of discharge. In accordance with Table 1 implementing procedures, Cs equals zero for all parameters, except the following:

Table F-6. Background Seawater Concentrations – Ocean Plan

| Pollutant | Background Seawater Concentration (µg/L) |
|-----------|------------------------------------------|
| Arsenic   | 3                                        |
| Copper    | 2                                        |
| Mercury   | 0.0005                                   |

| Pollutant | Background Seawater Concentration (µg/L) |
|-----------|------------------------------------------|
| Silver    | 0.16                                     |
| Zinc      | 8                                        |

Applicable water quality objectives from Table 1 of the Ocean Plan are as follows.

#### Table F-7. Water Quality Objectives - Ocean Plan

| Pollutant               | Units | 6-Month Median | Daily Maximum | Instantaneous Maximum |
|-------------------------|-------|----------------|---------------|-----------------------|
| Ammonia                 | μg/L  | 600            | 2,400         | 6,000                 |
| Total Chlorine Residual | μg/L  | 2              | 8             | 60                    |

Using the equation, Ce = Co + Dm (Co – Cs), effluent limitations are calculated as follows. Here, Dm is equal to 50 for each effluent limitation calculation.

#### <u>Ammonia</u>

 $Ce = 600 + 50 (600 - 0) = 30,600 \mu g/L (30.6 mg/L) (6-Month Median)$ 

Ce =  $2,400 + 50 (2,400 - 0) = 122,400 \mu g/L (122.4 mg/L)$  (Daily Maximum)

Ce =  $6,000 + 50 (6,000 - 0) = 306,000 \mu g/L (306 m g/L)$  (Instantaneous Maximum)

Total Chlorine Residual

 $Ce = 2 + 50 (2 - 0) = 102 \mu g/L$  (6-Month Median)

 $Ce = 8 + 50 (8 - 0) = 408 \mu g/L$  (Daily Maximum)

Ce =  $60 + 50 (60 - 0) = 3,060 \mu g/L$  (Instantaneous Maximum)

## 5. Whole Effluent Toxicity (WET)

Whole effluent toxicity testing protects the receiving water from the aggregate effect of a mixture of pollutants that may be present in effluent. There are two types of WET tests – acute and chronic. An acute toxicity test is conducted over a short time period and measures mortality. A chronic test is conducted over a longer period of time and may measure mortality, reproduction, and/or growth.

WET requirements are derived from the CWA and the Basin Plan. The Basin Plan establishes a narrative water quality objective for toxicity that states "*All waters shall be maintained free of toxic substances in concentrations that are toxic to, or that produce detrimental physiological responses in human, plant, or aquatic life.*" Detrimental responses may include, but are not limited to, decreased growth rate, decreased reproductive success of resident or indicator species, and/or significant alterations in population, community ecology, or receiving water biota. For compliance with the Basin Plan's narrative toxicity objective, this Order requires the Permittee to conduct WET testing for chronic toxicity, as specified in the MRP (Attachment E, section V).

The Permittee conducted chronic toxicity testing using *Atherinops affinis, Macrocystis pyrifera,* and *Stronglycentrotus purpuratus*. The following tables summarize the chronic toxicity testing results for the effluent collected at Monitoring Locations EFF-001 between April 2014 and November 2018.

|                                 |                  | erinop<br>finis   |                              | ocystis<br>ifera          | Stronglycentrotus<br>purpuratus |
|---------------------------------|------------------|-------------------|------------------------------|---------------------------|---------------------------------|
| Date                            | Growth<br>(TUc)  | Survival<br>(TUc) | Germ-Tube<br>Length<br>(TUc) | Germination<br>(TUc)      | Fertilization (TUc)             |
| April 9, 2014                   |                  |                   | 8                            | 40                        |                                 |
| March 25, 2015                  |                  |                   | 20                           | 10                        |                                 |
| May 17, 2016                    | 50               | 50                | 50                           | 50                        | 50                              |
| June 7, 2017                    |                  |                   | Not Reported <sup>1</sup>    | Not Reported <sup>1</sup> |                                 |
| July 31, 2018                   |                  |                   | Not Reported <sup>1</sup>    | Not Reported <sup>1</sup> |                                 |
| Table Note:<br>1. Chronic toxic | ity results were | e reported as pas | ss/fail. The pass/fai        | il data is summarized     | d in Table F-9, below.          |

### Table F-8. Summary of Chronic Toxicity Results (TUc)

The Ocean Plan contains toxicity testing requirements based on minimum initial dilution (Dm) factors in section III.C.4.c. Following the implementation procedures of the Ocean Plan, dischargers with Dm factors that fall below 100:1 are required to conduct chronic toxicity testing. This Order allows for a Dm of 50 for the chronic condition. As shown in Table F-5 of this Fact Sheet, the RPA conducted for the Facility was inconclusive for chronic toxicity (Endpoint 3). In addition, the Ocean Plan, Appendix VI, states, "The Regional Water Board may use an alternative approach for assessing reasonable potential such as an appropriate stochastic dilution model that incorporates both ambient and effluent variability. The permit fact sheet or statement of basis will document the justification or basis for the conclusions of the reasonable potential assessment." As discussed further below, the discharge does not exhibit reasonable potential to cause or contribute to an exceedance of the water quality objective for chronic toxicity based on the Test of Significant Toxicity (TST) approach in National Pollutant Discharge Elimination System Test of Significant Toxicity Implementation Document (EPA 833-R-10-003, 2010). Therefore, this Order does not contain WET limitations. However, in accordance with the terms provided in the Ocean Plan (section III.C, Implementation Provisions for Table 1), this Order retains chronic toxicity monitoring requirements for the discharge of treated wastewater at Discharge Point 001.

## **Test of Significant Toxicity**

The Ocean Plan establishes a daily maximum chronic toxicity objective of 1.0 TUc = 100/NOEC, using a five-concentration hypothesis test, and a daily maximum acute toxicity objective of 0.3 TUa = 100/LC50, using a point estimate model. This Order requires chronic toxicity to be evaluated using the TST. This statistical approach is consistent with the Ocean Plan in that it provides maximum protection to the environment since it more reliably identifies toxicity than the NOEC hypothesis-testing approach (See California Ocean Plan, sections III.F and Appendix VI).

In 2010, U.S. EPA endorsed the peer-reviewed Test of Significant Toxicity (TST) twoconcentration hypothesis testing approach in *National Pollutant Discharge Elimination System Test of Significant Toxicity Implementation Document* (EPA 833-R-10-003, 2010) as an improved hypothesis-testing tool to evaluate data from U.S. EPA's toxicity test methods. The TST hypothesis testing approach more reliably identifies toxicity—in relation to the chronic (0.25 or more) and acute (0.20 or more) mean responses of regulatory management concern—than the current NOEC hypothesis-testing approach used in the Ocean Plan. TST results are also more transparent than the point estimate model approach used for toxicity in the Ocean Plan that is not designed to address the question of statistical uncertainty around the modeled toxicity test result in relation to the effect level of concern. The TST is the superior approach for addressing statistical uncertainty when used in combination with U.S. EPA's toxicity test methods and is implemented in federal permits issued by U.S. EPA Region 9. Use of the TST approach to establish the numeric monitoring trigger is expected to be protective of the Ocean Plan's numeric toxicity objective.

The State Water Board is developing a toxicity amendment to the *Water Quality Control Plan for Inland Surface Waters, Enclosed Bays, and Estuaries of California* that will standardize the regulation of aquatic toxicity for all non-oceanic surface waters. U.S. EPA's TST approach is an essential component of this draft toxicity amendment as it forms the basis for utilizing numeric water quality objectives and acts as the primary means of determining compliance with the proposed effluent limitations. On October 19, 2018, the State Water Board released a revised version of the Chronic Toxicity Plan for public comments. The item is tentatively scheduled for State Water Board consideration in 2019.

The benefits of requiring the TST in new or amended permits include improving the statistical power of the toxicity test, and simplifying the analysis as compared to the traditional hypothesis statistical approaches or point estimates. The calculations are straightforward and provide a clear pass/fail result. With the withdrawal of the two-concentration test design approval, an NPDES permit can still require the TST for statistical analyses. If the two-concentration test design is approved at a future date, the MRP may be modified to remove the need for a five-concentration test. Toxicity tests shall be run using a multi-concentration test design in accordance with 40 C.F.R. section 136.3, and the TST shall be utilized with the biological responses from the permitted in-stream waste concentration (IWC) and the control (effluent concentration of zero). However, even with only two of the five concentration biological responses being used, cost savings in the form of time and effort are still realized for the statistical analysis and data interpretation carried out by the Permittee, lab, and permit manager. This Order requires application of the TST for statistical analysis of whole effluent toxicity data.

## **Test of Significant Toxicity Design**

The TST's null hypothesis for chronic toxicity is:

 $H_0$ : Mean response (In-stream Waste Concentration (IWC) in % effluent)  $\leq 0.75$  mean response (control)

Results are analyzed using the TST approach and an acceptable level of chronic toxicity is demonstrated by rejecting the null hypothesis and reporting "Pass" or "P".

The chronic IWC (in % effluent) for Discharge Point 001 is 2%. The chronic toxicity trigger for Discharge Point 001 is expressed as a null hypothesis ( $H_0$ ) and regulatory management decision (b value) of 0.75 for the chronic toxicity methods in the MRP. The null hypothesis for this discharge is:

 $H_0$ : Mean response (100% effluent)  $\leq 0.75$  mean response (control)

The Permittee conducted chronic toxicity testing at the IWC of 2% during the term of Order No. R1-2015-0024. As shown in the following table, all effluent chronic toxicity tests collected between September 2015 and November 2018 resulted in "Pass" at the IWC of 2%, indicating that the discharge does not exhibit reasonable potential to cause or contribute to an exceedance of water quality objectives for chronic toxicity using the TST approach. Therefore, this Order does not include an effluent limitation for chronic toxicity.

| Table F-9.     | Summa            | ry of Chro | onic Toxicit    | y Results (TST Appro | achj        |                                 |
|----------------|------------------|------------|-----------------|----------------------|-------------|---------------------------------|
| Date           | IWC <sup>1</sup> |            | erinop<br>Finis | Macrocys<br>pyrifer  |             | Stronglycentrotus<br>purpuratus |
|                |                  | Growth     | Survival        | Germ-Tube Length     | Germination | Fertilization                   |
| April 9, 2014  | 2.5              |            |                 | Pass                 | Pass        |                                 |
| March 25, 2015 | 2.5              |            |                 | Pass                 | Pass        |                                 |
| May 17, 2016   | 2                | Pass       | Pass            | Pass                 | Pass        | Pass                            |
| June 7, 2017   | 2                |            |                 | Pass                 | Pass        |                                 |

Summary of Chronic Toyicity Pocults (TST Approach)

IWC = In-Stream Waste Concentration (% Effluent) 1.

2

This Order requires annual monitoring for chronic toxicity at Monitoring Location EFF-001. Results shall be analyzed using the TST hypothesis testing approach in section V.A.6.a of the MRP. Compliance with this chronic toxicity limitation is demonstrated by rejecting the null hypothesis and reporting "Pass" or "P".

Pass

Pass

When the chronic toxicity test results in a "Fail" or "F," the Permittee must initiate accelerated monitoring as specified in the MRP (Attachment E, section V). After accelerated monitoring, if conditions of chronic toxicity are found to persist, the Permittee will be required to conduct a TRE, as described by the MRP.

Notification requirements for chronic WET testing include a 72-hour verbal notification requirement and a 14-day written report requirement, if test results indicate toxicity. The 14-day written notification is established in the U.S. EPA WET Guidance documents cited in the MRP. The 72-hour verbal notification requirement is being added to provide the Regional Water Board with knowledge of the toxicity in advance of the written report. The 72-hour requirement is intended to give the Permittee sufficient time to make a telephone call to Regional Water Board staff and accounts for non-working days (e.g., weekends). Verbal notification of WET test exceedances may be left by voice mail if the Regional Water Board staff person is not immediately available by telephone.

This Order retains the requirement for the Permittee to conduct, at the beginning of the permit term, a screening test using at least one vertebrate, invertebrate, and plant species. After the screening test is completed, monitoring can be reduced to the most sensitive species.

Chronic WET limitations will be established if future monitoring results demonstrate that discharges from the Facility are causing or contributing to chronic toxicity in the receiving water.

July 31, 2018

Table Notes:

--

### D. Final Effluent Limitation Considerations

### 1. Anti-Backsliding Requirements

Sections 402(o) and 303(d)(4) of the CWA and federal regulations at 40 C.F.R. section 122.44(l) prohibit backsliding in NPDES permits. These anti-backsliding provisions require effluent limitations in a reissued permit to be as stringent as those in the previous permit, with some exceptions where limitations may be relaxed. All effluent limitations in this Order are at least as stringent as the effluent limitations in Order No. R1-2015-0024, with the exception of mass-based effluent limitations for BOD<sub>5</sub> and TSS and effluent limitations for copper and chronic toxicity.

Order No. R1-2015-0024 established final mass-based effluent limitations for  $BOD_5$  and TSS. Historically, the Regional Water Board routinely incorporated mass-based limits (in addition to concentration-based limits) for BOD<sub>5</sub> and TSS in NPDES permits to encourage correction of I&I. Applied in this way, mass-based limitations effectively restrict a POTW's wet weather influent flows to less than or equal to the Facility's design capacity in situations where POTWs experience excessive I&I as a result of climate conditions and/or aging infrastructure. The application of mass-based effluent limitations for BOD<sub>5</sub> and TSS is not necessary to limit wet weather inflow to the Facility because the Order includes flow limitations (Discharge Prohibition III.H) that require the Permittee to control influent flow to stay below the design capacity of the Facility, and because the Permittee is in the process of improving its collection system in order to limit I&I impacts. The Permittee's Capital Improvement Plan includes \$120,000 every other year for projects to reduce I&I. The Permittee has rehabilitated three of the six sewer lift stations in the collection system and plans to rehabilitate the remaining three stations in 2019. Additionally, this Order includes as a flow prohibition, the peak monthly wet-weather Facility capacity that was included in Tables 1 and F-1 of Order No. R1-2015-0024. This flow prohibition is necessary to ensure that the Facility does not backslide in relation to the volume of flow that enters the Facility.

Mass limitations for BOD<sub>5</sub> and TSS for discharges of treated wastewater have been removed because the exception of 40 C.F.R. section 122.45(f)(2) states that mass limitations are not required "when applicable standards and limitations are expressed in terms of other units of measure." Secondary treatment standards for BOD<sub>5</sub> and TSS in 40 C.F.R. section 133.102, on which the effluent limitations in previous permits were based, are expressed in terms of concentration and percent removal (i.e., other units of measure). The relaxation of effluent limitations for BOD<sub>5</sub> and TSS in this Order is permissible under CWA section 402(0)(2)(B)(ii), because Regional Water Board staff has determined that mass-based limitations for BOD<sub>5</sub> and TSS were applied in the previous permits as a result of a mistaken interpretation of law when issuing those previous permits.

In addition, Regional Water Board staff previously held that anti-backsliding regulations prevented the removal of mass-based limitations for  $BOD_5$  and TSS because they were appropriate and necessary to protect water quality and prevent water quality degradation in receiving waters. While it is conceivable that the absence of mass-based limitations for these pollutants may result in an increased pollutant loading to surface waters, recent selfmonitoring reports indicate that compliance with concentration-based effluent limitations for  $BOD_5$  and TSS effectively maintain the Permittee's mass emission rates for  $BOD_5$  and TSS well below permitted mass-based limitations. In addition, even if there is a resulting increase in pollutant loading, there is no evidence that the increase will result in degradation of water quality. Therefore, relaxation of effluent limitations for  $BOD_5$  and TSS in this Order is also permissible under CWA section 402(0)(2)(B)(i), based on new information available to the Regional Water Board.

Order No. R1-2015-0024 established final effluent limitations for copper and chronic toxicity. As shown in Table F-5 and as described in section IV.C.5 of this Fact Sheet, effluent data demonstrate that the discharge no longer demonstrates reasonable potential to cause or contribute to an exceedance of the water quality objectives. The updated effluent data for copper and chronic toxicity constitutes new information, which permits the removal of effluent limitations consistent with CWA section 402(o)(2)(B). Therefore, the Order does not retain the effluent limitations for copper and chronic toxicity.

## 2. Antidegradation Policies

State Water Board Resolution 68-16, the Statement of Policy with Respect to Maintaining High Quality Waters in California (the Antidegradation Policy) requires that disposal of waste into waters of the state be regulated to achieve the highest water quality consistent with the maximum benefit to the people of the state. The quality of some waters is higher than established by adopted policies and that higher quality water shall be maintained to the maximum extent possible consistent with the Antidegradation Policy. The Antidegradation Policy requires that (1) higher quality water will be maintained until it has been demonstrated to the state that any change will be consistent with the maximum benefit to the people of the state, will not unreasonably affect present and anticipated beneficial use of the water, and will not result in water quality less than that prescribed in the policies; and (2) any activity that produces a waste or may produce waste or increased volume or concentration of waste and discharges to existing high quality water will be required to meet waste discharge requirements that will result in the best practicable treatment or control (BPTC) of the discharge necessary to assure pollution or nuisance will not occur, and the highest water quality consistent with the maximum benefit to the people of the state will be maintained.

Discharges from the Facility are required to maintain protection of the beneficial uses of the receiving water and comply with applicable provisions of the Basin Plan.

This Order is consistent with applicable federal and state antidegradation policies, as it does not authorize the discharge of increased concentrations of pollutants or increased volumes of treated wastewater beyond that which was permitted to discharge in accordance with Order No. R1-2015-0024.

#### 3. Stringency of Requirements for Individual Pollutants

This Order contains both technology-based effluent limitations and WQBELs for individual pollutants. The technology-based effluent limitations consist of restrictions on BOD<sub>5</sub>, oil and grease, pH, settleable solids, TSS, and turbidity. Restrictions on these pollutants are discussed in section IV.B of this Fact Sheet. This Order's technology-based pollutant restrictions implement the minimum, applicable federal technology-based requirements. In addition, this Order contains effluent limitations for ammonia and chlorine residual that are

more stringent than the minimum, federal technology-based requirements but are necessary to meet water quality standards. These requirements are discussed in section IV.C.3 of the Fact Sheet.

WQBELs have been derived to implement water quality objectives that protect beneficial uses. Both the beneficial uses and the water quality objectives have been approved pursuant to federal law and are the applicable federal water quality standards. Most beneficial uses and water quality objectives contained in the Basin Plan were approved under state law and submitted to and approved by U.S. EPA prior to May 30, 2000. Any water quality objectives and beneficial uses submitted to U.S. EPA prior to May 30, 2000, but not approved by U.S. EPA before that date, are nonetheless *"applicable water quality standards for purposes of the CWA"* pursuant to 40 C.F.R. section 131.21(c)(1). Collectively, this Order's restrictions on individual pollutants are no more stringent than required to implement the requirements of the CWA.

The Regional Water Board has considered the factors in Water Code section 13263, including the provisions of Water Code section 13241, in establishing these requirements.

## E. Interim Effluent Limitations – Not Applicable

This Order does not establish interim effluent limitations or schedules for compliance with final limitations.

#### F. Land Discharge Specifications and Requirements - Not Applicable

This Order does not authorize discharges to land.

#### G. Water Recycling Specifications and Requirements – Not Applicable

This Order does not authorize discharges of recycled water.

## H. Other Requirements - Not Applicable

# V. RATIONALE FOR RECEIVING WATER LIMITATIONS

#### A. Surface Water

CWA section 303(a-c) requires states to adopt water quality standards, including criteria where they are necessary to protect beneficial uses. The State Water Board adopted water quality criteria as water quality objectives in the Ocean Plan. Receiving water limitations within this Order, relevant to Discharge Point 001, reflect all applicable, general water quality objectives of the Ocean Plan.

The Ocean Plan includes numeric and narrative water quality objectives for various beneficial uses. This Order contains receiving water limitations for discharges to the Pacific Ocean based on the Ocean Plan numerical and narrative water quality objectives for bacteria, dissolved oxygen, floating particulates, oil and grease, pH, discoloration, natural lighting, deposition of solids, dissolved sulfides, organic materials in sediments, Table 1 parameters, nutrient materials, radioactive wastes, and biological characteristics.

The Permittee is unable to safely access the receiving water in the vicinity of the Permittee's ocean outfall for the purpose of conducting receiving water monitoring that would be needed to demonstrate compliance with the bacterial receiving water limitations. Therefore, this Order

implements the bacterial water quality objectives as effluent limitations because effluent can be monitored routinely to demonstrate compliance. Compliance with the bacterial effluent limitations allows the Permittee to demonstrate that its effluent is not causing exceedances of the bacterial receiving water limitations.

The MRP limits effluent monitoring for enterococci to the summer season when the water contact recreation (REC-1) is at its highest. As discussed in Fact Sheet section IV.C.3.c.ii.(a), fecal coliform effluent limitations and monitoring has been determined to be unnecessary because the Ocean Plan total coliform bacteria limitation is more stringent than the fecal coliform bacteria limitation. Nonetheless, the bacterial water quality objectives apply year-round.

### B. Groundwater

Groundwater limitations in this Order have been retained from the previous Order with minor modification to reflect revised sections of title 22. Groundwater limitations are included in the Order to protect the beneficial uses of the underlying groundwater. The beneficial uses of the underlying groundwater are municipal and domestic supply, industrial service supply, industrial process supply, agricultural supply, and freshwater replenishment to surface waters. Discharges from the Facility shall not cause exceedance of applicable water quality objectives or create adverse impacts to beneficial uses of groundwater. Groundwater data must be evaluated using appropriate statistical tools to determine when groundwater degradation is occurring. Groundwater monitoring is not currently required as all treatment and storage of wastewater occurs in lined basins and there is no land discharge of wastewater.

The Order includes a new groundwater toxicity limitation that was adopted by the Regional Water Board on June 18, 2015, and effective beginning July 18, 2016 after receiving approval from the California Office of Administrative Law. This new Basin Plan limit requires that groundwaters shall not contain toxic substances in concentrations that are toxic to, or that produce detrimental physiological responses in humans, or that adversely affects beneficial uses. This limitation applies regardless of whether the toxicity is caused by a single substance or the synergistic effect of multiple substances.

#### VI. RATIONALE FOR PROVISIONS

#### A. Standard Provisions

#### 1. Federal Standard Provisions

Standard Provisions, which apply to all NPDES permits in accordance with 40 C.F.R. section 122.41, and additional conditions applicable to specified categories of permits in accordance with 40 C.F.R. section 122.42, are provided in Attachment D to the Order. The Permittee must comply with all standard provisions and with those additional conditions that are applicable under 40 C.F.R. section 122.42. The rationale for the special conditions contained in the Order is provided in section VI.B, below.

Sections 122.41(a)(1) and (b) through (n) of 40 C.F.R. establish conditions that apply to all state-issued NPDES permits. These conditions must be incorporated into the permits either expressly or by reference. If incorporated by reference, a specific citation to the regulations must be included in the Order. Section 123.25(a)(12) allows the state to omit or modify conditions to impose more stringent requirements. In accordance with

40 C.F.R. section 123.25, this Order omits federal conditions that address enforcement authority specified in 40 C.F.R. sections 122.41(j)(5) and (k)(2) because the enforcement authority under the Water Code is more stringent. In lieu of these conditions, this Order incorporates by reference Water Code section 13387(e).

### 2. Regional Water Board Standard Provisions

In addition to the Federal Standard Provisions (Attachment D), the Permittee shall comply with the Regional Water Board Standard Provisions provided in Standard Provisions VI.A.2 of the Order.

- **a.** Order Provision VI.A.2.a identifies the state's enforcement authority under the Water Code, which is more stringent than the enforcement authority specified in the federal regulations (e.g., 40 C.F.R. sections 122.41(j)(5) and (k)(2)).
- **b.** Order Provision VI.A.2.b requires the Permittee to notify Regional Water Board staff, orally and in writing, in the event that the Permittee does not comply or will be unable to comply with any Order requirement. This provision requires the Permittee to make direct contact with a Regional Water Board staff person.

### **B.** Special Provisions

### 1. Reopener Provisions

- **a. Standard Revisions (Special Provision VI.C.1.a).** Conditions that necessitate a major modification of a permit are described in 40 C.F.R. section 122.62, which include the following:
  - i. When standards or regulations on which the permit was based have been changed by promulgation of amended standards or regulations or by judicial decision. Therefore, if revisions of applicable water quality standards are promulgated or approved pursuant to section 303 of the CWA or amendments thereto, the Regional Water Board will revise and modify this Order in accordance with such revised standards.
  - **ii.** When new information that was not available at the time of permit issuance would have justified different permit conditions at the time of issuance.
- **b. Reasonable Potential (Special Provision VI.C.1.b).** This provision allows the Regional Water Board to modify, or revoke and reissue, this Order if present or future investigations demonstrate that the Permittee governed by this Permit is causing or contributing to excursions above any applicable priority pollutant criterion or objective, or adversely impacting water quality and/or the beneficial uses of receiving waters.
- **c.** Whole Effluent Toxicity (Special Provision VI.C.1.c). This Order requires the Permittee to investigate the causes of, and identify corrective actions to reduce or eliminate effluent toxicity through a TRE. This Order may be reopened to include a numeric chronic toxicity limitation, new acute toxicity limitation, and/or a limitation for a specific toxicant identified in the TRE.

**d. 303(d)-Listed Pollutants (Special Provision VI.C.1.d).** This provision allows the Regional Water Board to reopen this Order to modify existing effluent limitations or add effluent limitations for pollutants that are the subject of any future TMDL action.

### 2. Special Studies and Additional Monitoring Requirements

a. Disaster Preparedness Assessment Report and Action Plan. (Special Provision VI.C.2.a). Natural disasters, extreme weather events, sea level rise, and shifting precipitation patterns, some of which are projected to intensify due to climate change, have significant implications for wastewater treatment and operations. Some natural disasters are expected to become more frequent and extreme according to the current science on climate change. In order to ensure that Facility operations are not disrupted, compliance with conditions of this Order are achieved, and receiving waters are not adversely impacted by permitted and unpermitted discharges, this Order requires the Permittee to submit a Disaster Preparedness Assessment Report and Action Plan.

### 3. Best Management Practices and Pollution Prevention

a. **Pollutant Minimization Program (Special Provision VI.C.3.a).** This provision is included in this Order pursuant to section III.C.9 of the Ocean Plan. The Regional Water Board includes standard provisions in all NPDES permits requiring development of a Pollutant Minimization Program when there is evidence that a toxic pollutant is present in the effluent at a concentration greater than an applicable effluent limitation.

#### 4. Construction, Operation, and Maintenance Specifications

- **a. Operation and Maintenance (Special Provisions VI.C.4.a and b).** 40 C.F.R. section 122.41(e) requires proper operation and maintenance of permitted wastewater systems and related facilities to achieve compliance with permit conditions. An up-to-date operation and maintenance manual, as required by Provision VI.C.4.b of this Order, is an integral part of a well-operated and maintained facility.
- **b.** New/Upgraded Facility Certification Report (Special Provision VI.C.4.c). This provision requires the Permittee to certify any treatment plant upgrade or expansion.

### 5. Special Provisions for Municipal Facilities (POTWs Only)

#### a. Wastewater Collection Systems (Special Provision VI.C.5.a)

i. Statewide General WDRs for Sanitary Sewer Systems. On May 2, 2006, the State Water Board adopted General Waste Discharge Requirements for Sanitary Sewer Systems, Water Quality Order No. 2006-0003-DWQ (General Order). The General Order requires public agencies that own or operate sanitary sewer systems with greater than one mile of pipes or sewer lines to enroll for coverage under the General Order. The General Order requires agencies to develop sanitary sewer management plans (SSMPs) and report all SSOs, among other requirements and prohibitions.

On February 20, 2008, the State Water Board adopted Order No. WQ 2008-0002-EXEC Adopting Amended Monitoring and Reporting Requirements for Statewide General Waste Discharge Requirements for Statewide General Waste Discharge Requirements for Sanitary Sewer Systems, to ensure adequate and timely notifications are made to the Regional Water Board and appropriate local, state, and federal authorities in case of sewage spills. On August 6, 2013, the State Water Board adopted Order No. WQ 2013-0058-EXEC Amending Monitoring and Reporting Program for Statewide General Waste Discharge Requirements for Sanitary Sewer Systems. Order No. WQ 2013-0058-EXEC addressed compliance and enforceability of the Monitoring and Reporting Program and superseded the amendments in Order No. WQ-2008-0002-EXEC. Notification and reporting of SSOs is conducted in accordance with the requirements of Order Nos. 2006-0003-DWQ and WQ 2013-0058-EXEC, and any revisions thereto for operation of its wastewater collection system.

### b. Source Control and Pretreatment Provisions (Special Provision VI.C.5.b).

- i. Source Control Program Technical Report (Special Provision VI.C.5.b.i). This provision requires the Permittee to submit a technical report documenting the Permittee's source control program.
- **ii. Source Control Functions and Activities (Special Provision VI.C.5.b.ii).** Pursuant to Special Provision VI.C.5.b.ii, the Permittee shall implement the necessary legal authorities to monitor and enforce source control standards, restrict discharges of toxic materials to the collection system, and inspect facilities connected to the system.

40 C.F.R. section 403.8(a) requires POTWs with a total design flow greater than 5 mgd and receiving pollutants which pass through or interfere with the operation of the POTW to establish a POTW Pretreatment Program. The Regional Water Board may also require that a POTW with a design flow of 5 mgd or less develop a POTW Pretreatment Program if the nature or volume of the industrial influent, treatment process upsets, violations of POTW effluent limitations, contamination of municipal sludge, or other circumstances warrant in order to prevent interference or pass through. The average dry weather design flow of the Facility is less than 5 mgd; therefore, the Order does not require the Permittee to develop a pretreatment program that conforms to federal regulations. However, in order to prevent interference with the POTW or pass through of pollutants to the receiving water, the Order requires the Permittee to conduct an industrial waste survey to identify all non-domestic facilities in the service area that might discharge pollutants that could pass through or interfere with the operation or performance of the Facility and to monitor the influent for priority pollutants. If the results of the industrial waste survey or influent monitoring indicate that a pretreatment program is necessary, pursuant to 40 C.F.R. section 403.8(3), the Regional Water Board may reopen this permit to require the Permittee to develop a pretreatment program.

Water Code section 13263.3(d)(1) allows the Regional Water Board to require a discharger to complete and implement a pollution prevention plan if pollution prevention is necessary to achieve a water quality objective, to include, pursuant to Water Code section 13263.3(d)(3), an analysis of the methods that could be

used to prevent the discharge of the pollutants into the POTW. These methods can include application of local limits to industrial or commercial dischargers, pollution prevention techniques, public education and outreach, or other innovative and alternative approaches to reduce discharges of pollutants to the POTW. The analysis also shall identify sources, or potential sources, not within the ability or authority of the POTW to control, such as pollutants in the potable water supply, airborne pollutants, pharmaceuticals, or pesticides, and estimate the magnitude of those sources, to the extent feasible. This Order includes requirements for the Permittee to implement a source identification and reduction program.

A key component of an effective source control program is the identification and location of possible industrial users within the POTW's wastewater collection system. This information is typically obtained by the POTW through industrial waste surveys. The following types of resources can be consulted in compiling a master list of industrial users:

- Water and sewer billing records
- Applications for sewer service
- Local telephone directories
- Chamber of Commerce and local business directories
- Business license records
- POTW and wastewater collection personnel and field observations
- Business associations
- The internet
- Industrial and non-residential sewer use permit records
- Industrial waste user surveys.

In addition, the Regional Water Board recognizes that some form of source control is prudent to ensure the efficient operation of the Facility, the safety of Facility staff, and to ensure that pollutants do not pass through the treatment Facility to impair the beneficial uses of the receiving water. The proposed Order includes prohibitions for the discharge of pollutants that may interfere, pass through, or be incompatible with treatment operations, interfere with the use of disposal of sludge, or pose a health hazard to personnel.

- **iii. Formal Pretreatment Program (Special Provision VI.C.5.b.iii).** This provision describes the conditions that would trigger the need for a formal NPDES pretreatment program and the requirements for establishing the program.
- c. Sludge Disposal and Handling Requirements (Special Provision VI.C.5.c). The disposal or reuse of wastewater treatment screenings, sludges, or other solids removed

from the liquid waste stream is regulated by 40 C.F.R. parts 257, 258, 501, and 503, and the State Water Board promulgated provisions of title 27 of the CCR.

This provision also requires the Permittee to comply with the state's regulations relating to the discharge of biosolids to land. The discharge of biosolids through land application is not currently regulated under this Order. In the event that the Permittee wishes to discharge biosolids to land, the Permittee is required to either submit a report of waste discharge or dispose of biosolids at another permitted facility.

- **d. Operator Certification (Special Provision VI.C.5.d).** This provision requires the Facility to be operated by supervisors and operators who are certified as required by title 23, section 3680 of the CCR.
- e. Adequate Capacity (Special Provision VI.C.5.e). The goal of this provision is to ensure appropriate and timely planning by the Permittee to ensure adequate capacity for the protection of public health and water quality.

## 6. Other Special Provisions

a. Storm Water (Special Provision VI.C.6.a). This provision requires the Permittee, if applicable, to obtain coverage under the State Water Board's Water Quality Order No. 2014-0057-DWQ, NPDES General Permit No. CAS000001, General Permit for Storm Water Discharges Associated with Industrial Activities (or subsequent renewed versions of the NPDES General Permit CAS000001) (Industrial Storm Water General Permit). Currently, the Facility is exempted from these requirements based on a permitted flow of less than 1.0 mgd.

Storm water that falls within the treatment plant area is directed to the headworks for treatment through the Facility. Storm water that falls on a small area outside of the treatment plant process area discharges directly to the Pacific Ocean and is not subject to the Industrial Storm Water General Permit. The Order requires the Permittee to implement and maintain BMPs to control the run-on of storm water to the Facility and to describe the effectiveness of these storm water BMPs, as well as activities to maintain and upgrade these BMPs during the previous year, in its Annual Facility Report to the Regional Water Board.

#### 7. Compliance Schedules – Not Applicable

This Order does not establish interim effluent limitations or schedules of compliance for final numeric effluent limitations.

## VII. RATIONALE FOR MONITORING AND REPORTING REQUIREMENTS

Section 122.48 of 40 C.F.R. requires that all NPDES permits specify requirements for recording and reporting monitoring results. Water Code section 13383 authorizes the Regional Water Board to require technical and monitoring reports. The MRP, Attachment E, establishes monitoring and reporting requirements that implement federal and state requirements. The following provides the rationale for the monitoring and reporting requirements contained in the MRP for this Facility.

## A. Influent Monitoring

- **1.** Influent monitoring requirements at Monitoring Location INF-001 for BOD<sub>5</sub> and TSS are retained from Order No. R1-2015-0024 and are necessary to determine compliance with the Order's 85 percent removal requirement for these parameters.
- **2.** Influent monitoring requirements for flow at Monitoring Location INF-001 are retained from Order No. R1-2015-0024 and are necessary to identify actual influent flows and assess for infiltration and inflow in the collection system.
- **3.** New influent monitoring requirements for flow at Monitoring Location INF-002 are included in the MRP to demonstrate that the equalized influent flow does not exceed the design capacity of the Aero-Mod treatment system and are necessary to determine compliance with Discharge Prohibition III.H.

### **B. Effluent Monitoring**

Effluent monitoring requirements are necessary to determine compliance with prohibitions and/or effluent limitations established by the Order. Monitoring at Monitoring Location EFF-001 is necessary to demonstrate compliance with effluent limitations and demonstrate whether or not the discharge poses reasonable potential for a pollutant to exceed any numeric or narrative water quality objectives.

- **1.** Effluent monitoring frequencies and sample types for flow (continuous), BOD<sub>5</sub> (weekly), oil and grease (monthly), TSS (weekly), settleable solids (daily), turbidity (daily), pH (daily), total coliform bacteria (weekly), total chlorine residual (daily), at Monitoring Location EFF-001 have been retained from Order No. R1-2015-0024.
- 2. Consistent with Order No. R1-2015-0024, this Order requires monthly effluent monitoring for ammonia to determine compliance with the applicable effluent limitations. The Permittee is currently constructing upgrades to the Facility. The upgraded Facility is designed to achieve an effluent ammonia concentration of 2 mg/L, which is not expected to cause or contribute to an exceedance of water quality objectives in the Ocean Plan considering the initial dilution factor of 50. Therefore, the effluent monitoring requirements for ammonia may be reduced or discontinued if at least 12 consecutive months of routine monitoring results demonstrate that effluent ammonia concentrations from the upgraded Facility do not have reasonable potential to cause or contribute to an exceedance of the applicable Ocean Plan objectives.
- **3.** Effluent monitoring data collected during the term of Order No. R1-2015-0024 indicates that the discharge does not exhibit reasonable potential to cause or contribute to an exceedance of water quality objectives for bis (2-ethylhexyl) phthalate and copper. Therefore, this Order discontinues effluent monitoring requirements for bis (2-ethylhexyl) phthalate and copper.
- **4.** This Order includes new effluent limitations for enterococci based on the bacterial objectives in the 2018 Ocean Plan.
  - **a.** The effluent limitation for enterococci is expressed as a rolling 6-week geometric mean. A minimum of five samples is necessary to calculate the geometric mean; therefore, this Order requires effluent monitoring for enterococci weekly during the months of June

through September of each year in order to calculate the geometric mean and determine compliance with the applicable effluent limitation. Although the MRP limits enterococci monitoring to the months of June through September, the water quality objective for enterococci is applicable year-round.

- **b.** Although the effluent and receiving water limits for enterococci are expressed in colony forming units (CFU) to reflect the new enterococci water quality objectives in the Ocean Plan, compliance monitoring may be conducted using any enterococci method specified in 40 CFR 136. The U.S. EPA and State Water Board consider CFU and most probable number (MPN) to be comparable. Testing methods that produce results in either of these units are equally protective of water quality objectives.
- **5.** This Order increases the effluent monitoring frequency for Ocean Plan Table 1 pollutants at Monitoring Location EFF-001 from once per permit term to annually, as recommended in Appendix III of the Ocean Plan, to generate adequate data to perform an RPA.

## C. Whole Effluent Toxicity Testing Requirements

Whole effluent toxicity (WET) monitoring requirements are established for discharges to the Pacific Ocean from Discharge Point 001 at Monitoring Location EFF-001 and are included in the Order to protect the receiving water quality from the aggregate effect of a mixture of pollutants in the effluent. Acute toxicity testing measures mortality in 100 percent effluent over a short test period and chronic toxicity testing is conducted over a longer time period and may measure mortality, reproduction, and/or growth. The Ocean Plan (section III.C.4.c.(4)) requires only chronic testing where the minimum initial dilution of the effluent is below 100:1. Because this Order allows for a Dm of 50 for the Facility, WET monitoring shall consist of chronic toxicity testing. This Order includes monitoring requirements for chronic toxicity to assess whether there is reasonable potential to exceed the Ocean Plan's narrative water quality objectives for toxicity. Consistent with Order No. R1-2015-0024, this Order requires annual chronic toxicity testing.

In addition to routine toxicity monitoring, this Order requires the Permittee to maintain and update their TRE Work Plan, in accordance with appropriate U.S. EPA guidance to ensure that the Permittee has a plan to immediately move forward with the initial tiers of a TRE in the event effluent toxicity is encountered in the future. The TRE is initiated by evidence of a pattern of toxicity demonstrated through the additional effluent monitoring provided as a result of an accelerated monitoring program.

## D. Receiving Water Monitoring - Not Required

- **a. Surface Water Monitoring.** This Order requires surface water monitoring for fecal indicator bacteria (i.e., fecal coliform bacteria, enterococci, and total coliform bacteria) when the Permittee conducts its biological survey pursuant to MRP section IX.B.
- **b. Groundwater Monitoring.** Groundwater monitoring is not currently required by this Order.

## E. Other Monitoring Requirements

**1.** Flow Monitoring (MRP section I.D). The MRP requires proper installation, calibration, operation, and maintenance of flow metering devices.

- Discharge Monitoring Report Quality Assurance (DMR-QA) Study Program. (MEP 2. section I.F). Under the authority of section 308 of the CWA (33 U.S.C. § 1318), U.S. EPA requires all permittees under the NPDES Program to participate in the annual DMR-QA Study Program. The DMR-QA Study evaluates the analytical ability of laboratories that routinely perform or support self-monitoring analyses required by NPDES permits. There are two options to satisfy the requirements of the DMR-QA Study Program: (1) The Permittee can obtain and analyze a DMR-OA sample as part of the DMR-OA Study; or (2) Per the waiver issued by U.S. EPA to the State Water Board, the Permittee can submit the results of the most recent Water Pollution Performance Evaluation Study from its own laboratories or its contract laboratories. A Water Pollution Performance Evaluation Study is similar to the DMR-QA Study. Thus, it also evaluates a laboratory's ability to analyze wastewater samples to produce quality data that ensure the integrity of the NPDES Program. The Permittee shall ensure that the results of the DMR-OA Study or the results of the most recent Water Pollution Performance Evaluation Study are submitted annually to the State Water Board. The State Water Board's Quality Assurance Program Officer will send the DMR-QA Study results or the results of the most recent Water Pollution Performance Evaluation Study to U.S. EPA's DMR-QA Coordinator and Quality Assurance Manager.
- **3. Outfall Evaluation/Inspection. (MRP section IX.A).** As required by Order R5-2015-0024, the Permittee conducted a dive inspection of the outfall in November 2017 but has not yet submitted the final report documenting the findings of the inspection. Consistent with Order No. R1-2015-0024, this Order requires the Permittee to submit the final report by March 4, 2020.

This Order requires the Permittee to inspect and evaluate the outfall to determine the structural integrity and operational status of the outfall pipeline and structure, and to verify that the current outfall condition is consistent with the underlying assumptions of the minimum initial dilution authorized in this Order once during the term of the permit.

This requirement is necessary to demonstrate proper operation and maintenance of the POTW as required by 40 C.F.R. section 122.4, and to ensure that the calculated minimum probable initial dilution is not compromised as a result of unanticipated structural or operational changes in the outfall structure.

The requirement to verify that current outfall conditions are consistent with the underlying assumptions of the minimum initial dilution authorized in this Order because the dilution credits authorized in the permit are based on a technical evaluation that was conducted in 1973 and documented in a report titled *City of Fort Bragg Municipal Improvement District No. 1 Ocean Plan Technical Report.* The 1973 report describes conditions that appear to be different from those included in the ROWD, including the length and depth of the outfall and the number of diffuser ports and appears to be based on empirical evidence that was extrapolated from a dye study on the former outfall that terminated in the surf zone rather than a dye study conducted on the existing outfall.

The Permittee must submit an outfall evaluation/inspection work plan for Executive Officer approval in advance of conducting the evaluation/inspection/verification work.

- **4. Biological Survey. (MRP section IX.B).** This Order requires the Permittee to perform a biological survey of the outfall location once during the permit term to ensure that a survey occurs once every 5 years.
- **5. Sludge Monitoring. (MRP section IX.C)**. New sludge monitoring requirements at Monitoring Location BIO-001 serve as a basis for the Permittee to develop the Sludge Handling and Disposal Activity Report that is required as part of the Annual Report pursuant to section X.D.2.g of the MRP.
- 6. Accelerated Monitoring Requirements. (MRP section IV.A.1). Table E-3 of the MRP includes accelerated monitoring requirements for parameters that are required to be monitored daily, weekly, and monthly.
- **7. Spill Notification. (MRP section X.E).** The MRP that is part of this Order establishes requirements for reporting spills and unauthorized discharges, with the exception of SSOs, which must be reported in accordance with the requirements of State Water Board Order No. 2006-0003-DWQ and WQ-2013-0058-EXEC and any future revisions.

# **VIII. PUBLIC PARTICIPATION**

The California Regional Water Quality Control Board, North Coast Region (Regional Water Board) is considering the issuance of waste discharge requirements (WDRs) that will serve as a National Pollutant Discharge Elimination System (NPDES) permit for the Fort Bragg Wastewater Treatment Facility. As a step in the WDR adoption process, the Regional Water Board staff has developed tentative WDRs. The Regional Water Board encourages public participation in the WDR adoption process.

## A. Notification of Interested Parties

The Regional Water Board notified the Permittee and interested agencies and persons of its intent to prescribe waste discharge requirements for the discharge and provided an opportunity to submit written comments and recommendations. Notification was provided through the following posting on the Regional Water Board's Internet site at: <a href="http://www.waterboards.ca.gov/northcoast/public\_notices/public\_hearings/npdes\_permits\_and\_wdrs.shtml">http://www.waterboards.ca.gov/northcoast/public\_notices/public\_hearings/npdes\_permits\_and\_wdrs.shtml</a> and through publication in the **Press Democrat** on **March 13, 2019**.

## **B.** Written Comments

Interested persons were invited to submit written comments concerning these tentative WDRs as provided through the notification process. Comments were due to the Regional Water Board Executive Office electronically via e-mail to <u>NorthCoast@waterboards.ca.gov</u> or on disk (CD or DCD) in Portable Document Format (PDF) file in lieu of paper-sourced documents. The guidelines for electronic submittal of documents can be found on the Regional Water Board website at <u>http://www.waterboards.ca.gov/northcoast</u>.

To be fully responded to by staff and considered by the Regional Water Board, the written comments were due at the Regional Water Board office by 5:00 p.m. on **April 12, 2019**.

## C. Public Hearing

The Regional Water Board held a public hearing on the draft WDRs during its regular Board meeting on the following date and time and at the following location:

Date:June 19-20, 2019Time:8:30 a.m. or as announced in the Regional Water Board's agendaLocation:Regional Water Board Hearing Room5550 Skylane Boulevard, Suite A<br/>Santa Rosa, CA 95403

Interested persons were invited to attend. At the public hearing, the Regional Water Board heard testimony pertinent to the discharge, WDRs, and permit. For accuracy of the record, important testimony was requested in writing.

Please be aware that dates and venues may change. Our Web address is <u>http://www.waterboards.ca.gov/northcoast</u> where you can access the current agenda for changes in dates and locations.

### D. Waste Discharge Requirements Petitions

Any aggrieved person may petition the State Water Board to review the decision of the Regional Water Board regarding the final WDRs. The petition must be received by the State Water Board at the following address within 30 calendar days of the Regional Water Board's action:

State Water Resources Control Board Office of Chief Counsel P.O. Box 100, 1001 I Street Sacramento, CA 95812-0100

For instruction on how to file a petition for review see <a href="http://www.waterboards.ca.gov/public\_notices/petitions/water\_quality/wqpetition">http://www.waterboards.ca.gov/public\_notices/petitions/water\_quality/wqpetition\_instr.shtml</a>

#### E. Information and Copying

The ROWD, related documents, tentative effluent limitations and special provisions, comments received, and other information are on file and may be inspected at the address identified in section VIII.C, above, at any time between 8:30 a.m. and 4:45 p.m., Monday through Friday. Copying of documents may be arranged through the Regional Water Board by calling (707) 576-2220.

### F. Register of Interested Persons

Any person interested in being placed on the mailing list for information regarding the WDRs and NPDES permit should contact the Regional Water Board, reference this Facility, and provide a name, address, and phone number.

## G. Additional Information

Requests for additional information or questions regarding this order should be directed to Cathleen Goodwin at <u>Cathleen.Goodwin@waterboards.ca.gov</u> or (707) 576-2687.

| Pollutant                            | Units | Qualifier | MEC <sup>1</sup> | No. Samples | No. ND <sup>2</sup> | Co <sup>3</sup> | Cs <sup>4</sup> | X-obs <sup>5</sup> | Endpoint |
|--------------------------------------|-------|-----------|------------------|-------------|---------------------|-----------------|-----------------|--------------------|----------|
| Arsenic                              | μg/L  | =         | 0.66             | 1           | 0                   | 8               | 3               | 3.0                | 3        |
| Cadmium                              | μg/L  | =         | 0.05             | 1           | 0                   | 1               | 0               | 0.0010             | 3        |
| Chromium VI                          | μg/L  | <         | 0.3              | 1           | 1                   | 2               | 0               | <0.0059            | 3        |
| Copper                               | μg/L  | =         | 38               | 40          | 7                   | 3               | 2               | 2.76               | 2        |
| Lead                                 | μg/L  | =         | 0.72             | 1           | 0                   | 2               | 0               | 0.014              | 3        |
| Mercury                              | μg/L  | <         | 0.06             | 1           | 1                   | 0.04            | 0.0005          | < 0.0017           | 3        |
| Nickel                               | μg/L  | =         | 3.3              | 1           | 0                   | 5               | 0               | 0.065              | 3        |
| Selenium                             | μg/L  | =         | 0.31             | 1           | 0                   | 15              | 0               | 0.0061             | 3        |
| Silver                               | μg/L  | <         | 0.05             | 1           | 1                   | 0.7             | 0.16            | <0.16              | 3        |
| Zinc                                 | μg/L  | =         | 60               | 1           | 0                   | 20              | 8               | 9                  | 3        |
| Cyanide                              | μg/L  | =         | 2.4              | 1           | 0                   | 1               | 0               | 0.047              | 3        |
| Total Chlorine Residual              | μg/L  | <         | 100              | 1,188       | 1,188               | 2               | 0               | <2.0               | 2        |
| Ammonia (as N)                       | μg/L  | =         | 29,000           | 44          | 0                   | 600             | 0               | 8586               | 1        |
| Chronic Toxicity                     | TUc   | =         | 50               | 5           | 0                   | 1               | 0               | 0.98               | 3        |
| Phenolic Compounds (non-chlorinated) | μg/L  | <         | 7                | 1           | 1                   | 30              | 0               | < 0.14             | 3        |
| Chlorinated Phenolics                | μg/L  | <         | 5                | 1           | 1                   | 1               | 0               | <0.098             | 3        |
| Endosulfan                           | μg/L  | <         | 0.02             | 1           | 1                   | 0.009           | 0               | < 0.0004           | 3        |
| Endrin                               | μg/L  | <         | 0.009            | 1           | 1                   | 0.002           | 0               | < 0.0002           | 3        |
| НСН                                  | μg/L  | <         | 0.02             | 1           | 1                   | 0.004           | 0               | < 0.0004           | 3        |
| Acrolein                             | μg/L  | <         | 10               | 1           | 1                   | 220             | 0               | <0.20              | 3        |
| Antimony                             | μg/L  | =         | 0.37             | 1           | 0                   | 1,200           | 0               | 0.0073             | 3        |
| Bis(2-chloroethoxy) methane          | μg/L  | <         | 0.81             | 1           | 1                   | 4.4             | 0               | <0.016             | 3        |
| Bis(2-chloroisopropyl) ether         | μg/L  | <         | 0.41             | 1           | 1                   | 1,200           | 0               | <0.0080            | 3        |
| Chlorobenzene                        | μg/L  | <         | 1.5              | 1           | 1                   | 570             | 0               | <0.029             | 3        |

# Attachment F-1 – Fort Bragg Municipal Improvement District No. 1, Fort Bragg Wastewater Treatment Facility RPA Summary

| Pollutant                   | Units | Qualifier | MEC <sup>1</sup> | No. Samples | No. ND <sup>2</sup> | Co <sup>3</sup> | Cs <sup>4</sup> | X-obs <sup>5</sup> | Endpoint |
|-----------------------------|-------|-----------|------------------|-------------|---------------------|-----------------|-----------------|--------------------|----------|
| Chromium (III)              | μg/L  | =         | 2.2              | 1           | 0                   | 190,000         | 0               | 0.043              | 3        |
| Di-n-butyl Phthalate        | μg/L  | <         | 0.91             | 1           | 1                   | 3,500           | 0               | <0.018             | 3        |
| Dichlorobenzenes            | μg/L  | <         | 2                | 1           | 1                   | 5,100           | 0               | <0.039             | 3        |
| Diethyl Phthalate           | μg/L  | <         | 0.86             | 1           | 1                   | 33,000          | 0               | < 0.017            | 3        |
| Dimethyl Phthalate          | μg/L  | <         | 0.68             | 1           | 1                   | 820,000         | 0               | <0.013             | 3        |
| 4,6-dinitro-2-methylphenol  | μg/L  | <         | 0.75             | 1           | 1                   | 220             | 0               | <0.015             | 3        |
| 2,4-dinitrophenol           | μg/L  | <         | 1.3              | 1           | 1                   | 4               | 0               | <0.026             | 3        |
| Ethylbenzene                | μg/L  | <         | 2                | 1           | 1                   | 4,100           | 0               | <0.039             | 3        |
| Fluoranthene                | μg/L  | <         | 0.07             | 2           | 2                   | 15              | 0               | <0.015             | 3        |
| Hexachlorocyclopentadiene   | μg/L  | <         | 0.09             | 2           | 2                   | 58              | 0               | <0.0088            | 3        |
| Nitrobenzene                | µg/L  | <         | 0.74             | 1           | 1                   | 4.9             | 0               | <0.015             | 3        |
| Thallium                    | μg/L  | <         | 0.05             | 1           | 1                   | 2               | 0               | < 0.0010           | 3        |
| Toluene                     | μg/L  | <         | 1.5              | 1           | 1                   | 85,000          | 0               | <0.029             | 3        |
| Tributylin                  | µg/L  | <         | 0.014            | 1           | 1                   | 0.0014          | 0               | < 0.003            | 3        |
| 1,1,1-trichloroethane       | µg/L  | <         | 2                | 1           | 1                   | 540,000         | 0               | <0.039             | 3        |
| Acrylonitrile               | µg/L  | <         | 2                | 1           | 1                   | 0.1             | 0               | <0.039             | 3        |
| Aldrin                      | µg/L  | <         | 0.009            | 1           | 1                   | 0.000022        | 0               | < 0.0002           | 3        |
| Benzene                     | µg/L  | <         | 1.5              | 1           | 1                   | 5.9             | 0               | <0.029             | 3        |
| Benzidine                   | μg/L  | <         | 3                | 1           | 1                   | 0.000069        | 0               | <0.059             | 3        |
| Beryllium                   | μg/L  | <         | 0.2              | 1           | 1                   | 0.033           | 0               | <0.0039            | 3        |
| Bis(2-chloroethyl) Ether    | μg/L  | <         | 0.3              | 1           | 1                   | 0.045           | 0               | < 0.0059           | 3        |
| Bis(2-ethlyhexyl) Phthalate | μg/L  | =         | 5.2              | 4           | 3                   | 3.5             | 0               | 0.102              | 3        |
| Carbon Tetrachloride        | μg/L  | <         | 2                | 1           | 1                   | 0.9             | 0               | <0.039             | 3        |
| Chlordane                   | μg/L  | <         | 0.03             | 2           | 2                   | 0.000023        | 0               | < 0.0018           | 3        |
| Chlorodibromomethane        | μg/L  | <         | 2                | 1           | 1                   | 8.6             | 0               | <0.039             | 3        |

| Pollutant                 | Units | Qualifier | MEC <sup>1</sup> | No. Samples | No. ND <sup>2</sup> | Co <sup>3</sup> | Cs <sup>4</sup> | X-obs <sup>5</sup> | Endpoint |
|---------------------------|-------|-----------|------------------|-------------|---------------------|-----------------|-----------------|--------------------|----------|
| Chloroform                | μg/L  | <         | 2                | 1           | 1                   | 130             | 0               | < 0.039            | 3        |
| DDT                       | µg/L  | <         | 0.004            | 1           | 1                   | 0.00017         | 0               | < 0.0001           | 3        |
| 1,4-Dichlorobenzene       | µg/L  | <         | 1.5              | 1           | 1                   | 18              | 0               | <0.029             | 3        |
| 3,3'-Dichlorobenzidine    | µg/L  | <         | 3                | 1           | 1                   | 0.0081          | 0               | <0.059             | 3        |
| 1,2-Dichloroethane        | μg/L  | <         | 2                | 1           | 1                   | 28              | 0               | < 0.039            | 3        |
| 1,1-Dichloroethylene      | µg/L  | <         | 1.5              | 1           | 1                   | 0.9             | 0               | <0.029             | 3        |
| Dichlorobromomethane      | μg/L  | <         | 2                | 1           | 1                   | 6.2             | 0               | < 0.039            | 3        |
| Dichloromethane           | μg/L  | <         | 2.5              | 1           | 1                   | 450             | 0               | < 0.049            | 3        |
| Dieldrin                  | μg/L  | <         | 0.007            | 1           | 1                   | 0.00004         | 0               | < 0.0001           | 3        |
| 2,4-Dinitrotoluene        | μg/L  | <         | 0.68             | 1           | 1                   | 2.6             | 0               | < 0.013            | 3        |
| 1,2-Diphenylhydrazine     | µg/L  | <         | 0.6              | 1           | 1                   | 0.16            | 0               | < 0.012            | 3        |
| Halomethanes              | µg/L  | <         | 1.5              | 1           | 1                   | 130             | 0               | <0.029             | 3        |
| Heptachlor                | μg/L  | <         | 0.007            | 1           | 1                   | 0.00005         | 0               | < 0.0001           | 3        |
| Heptachlor Epoxide        | μg/L  | <         | 0.02             | 1           | 1                   | 0.00002         | 0               | < 0.0004           | 3        |
| Hexachlorobenzene         | μg/L  | <         | 0.89             | 1           | 1                   | 0.00021         | 0               | <0.018             | 3        |
| Hexachlorobutadiene       | μg/L  | <         | 0.84             | 1           | 1                   | 14              | 0               | < 0.017            | 3        |
| Hexachloroethane          | μg/L  | <         | 0.58             | 1           | 1                   | 2.5             | 0               | < 0.011            | 3        |
| Isophorone                | μg/L  | <         | 0.81             | 1           | 1                   | 730             | 0               | < 0.016            | 3        |
| N-Nitrosodimethylamine    | µg/L  | <         | 1.1              | 1           | 1                   | 7.3             | 0               | <0.022             | 3        |
| N-Nitrosodi-N-Propylamine | μg/L  | <         | 0.85             | 1           | 1                   | 0.38            | 0               | < 0.017            | 3        |
| N-Nitrosodiphenylamine    | μg/L  | <         | 0.9              | 1           | 1                   | 2.5             | 0               | <0.018             | 3        |
| PAHs                      | μg/L  | <         | 0.09             | 2           | 2                   | 0.0088          | 0               | < 0.0067           | 3        |
| PCBs                      | μg/L  | <         | 0.04             | 1           | 1                   | 0.000019        | 0               | <0.0008            | 3        |
| TCDD equivalents          | μg/L  | J         | 7.38E-08         | 1           | 0                   | 3.9E-09         | 0               | 1.45E-09           | 3        |
| 1,1,2,2-Tetrachloroethane | µg/L  | <         | 1.5              | 1           | 1                   | 2.3             | 0               | < 0.029            | 3        |

| Pollutant             | Units | Qualifier | MEC <sup>1</sup> | No. Samples | No. ND <sup>2</sup> | Co <sup>3</sup> | Cs <sup>4</sup> | X-obs <sup>5</sup> | Endpoint |
|-----------------------|-------|-----------|------------------|-------------|---------------------|-----------------|-----------------|--------------------|----------|
| Tetrachloroethylene   | μg/L  | <         | 2                | 1           | 1                   | 2               | 0               | <0.039             | 3        |
| Toxaphene             | μg/L  | <         | 0.3              | 1           | 1                   | 0.00021         | 0               | <0.0059            | 3        |
| Trichloroethylene     | μg/L  | <         | 2                | 1           | 1                   | 27              | 0               | <0.039             | 3        |
| 1,1,2-Trichloroethane | μg/L  | <         | 2                | 1           | 1                   | 9.4             | 0               | <0.039             | 3        |
| 2,4,6-Trichlorophenol | μg/L  | <         | 0.74             | 1           | 1                   | 0.29            | 0               | < 0.015            | 3        |
| Vinyl Chloride        | μg/L  | <         | 2                | 1           | 1                   | 36              | 0               | <0.039             | 3        |

Table Notes:

1. MEC = Maximum Effluent Concentration

2. ND = Non-Detects

3. Co = The concentration (water quality objective) to be met at the completion of initial dilution (from Table 1 of the 2018 Ocean Plan).

4. Cs = The background seawater concentrations (from Table 3 of the 2018 Ocean Plan).

5. X-obs = The maximum concentration after complete mixing, calculated according to Step 4 of Appendix VI of the Ocean Plan using the permitted dilution ratio (Dm) of 50 as follows: X-obs = (Ce + Dm \* Cs)/(Dm + 1), unless otherwise noted.

6. Represents the one-sided, upper 95% confidence bound for the 95th percentile of the effluent distribution after complete mixing (i.e., the lognormal UCB) calculated per Step 9 of Appendix VI of the Ocean Plan.