STATE OF CALIFORNIA CALIFORNIA REGIONAL WATER QUALITY CONTROL BOARD SAN FRANCISCO BAY REGION

STAFF SUMMARY REPORT (Derek Whitworth) MEETING DATE: August 8, 2007

ITEM 10 A & B

SUBJECT:City and County of San Francisco, San Francisco International
Airport, Mel Leong Treatment Plant, Sanitary Plant, and North
Bayside System Unit, San Mateo County—Reissuance of NPDES
Permit (10A) and Hearing to Consider Cease and Desist Order
(CDO) for Discharge in Violation of Waste Discharge
Requirements (10B)

CHRONOLOGY: November 2001—Permit reissued

DISCUSSION: The City and County of San Francisco owns and operates the Mel Leong Treatment Plant, Sanitary Plant, at San Francisco International Airport. The Sanitary Plant treats sanitary wastewater from airplanes and airport facilities, such as terminal restrooms, hangars, restaurants, and shops. Effluent from the Sanitary Plant is combined with effluent from the airport's Industrial Plant (see Item 11) and pumped to a deepwater outfall that is shared with two other municipal treatment plants.

> This item reissues the Airport's NPDES permit for its Sanitary Plant and establishes more stringent effluent limits for a number of toxic pollutants with which the Airport cannot immediately comply. To address these potential violations, we have developed a CDO to be considered in conjunction with the permit. The CDO would establish tasks and time schedules for the Airport to address potential violations.

> The Airport and the Bay Area Clean Water Agencies (BACWA) commented on a tentative permit and a tentative CDO circulated for public comment in June. We have responded to these comments and made appropriate changes, which are reflected in the attached Revised Tentative Order and the Revised Cease and Desist Order (Appendices A and B). The Airport and BACWA share similar concerns regarding the establishment of final effluent limits and the CDO. We believe the final limits and the CDO are necessary and reasonable to ensure compliance with the effluent limits we are legally mandated to enforce. We anticipate that both the Airport and BACWA will reiterate their concerns at the Board meeting.

RECOMMEN-DATION:

Adoption of the Revised Tentative Order and the Revised Cease and Desist Order.

FILE NUMBER: 2179.7032

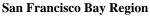
APPENDICES: A. Revised Tentative Order

- B. Revised Tentative Cease and Desist Order
- C. Comments
- D. Responses to Comments

A. Revised Tentative Order



California Regional Water Quality Control Board





Governor

1515 Clay Street, Suite 1400 (510) 622-2300 • Fax (510) 622-2460 http://www.waterboards.ca.gov/sanfranciscobay



The following Discharger is subject to waste discharge requirements as set forth in this Order.

Table 1. Discharger Information

Dischargers	City & County of San Francisco and North Bayside System Unit (NBSU)		
Name of Facility	San Francisco International Airport, Mel Leong Treatment Plant, Sanitary Plant		
Facility Address	676 McDonnell Road, San Francisco, San Mateo County, CA 94128		

The discharge by the City and County of San Francisco, San Francisco International Airport (SFIA), Mel Leong Treatment Plant, Sanitary Plant, from the discharge point identified below is subject to waste discharge requirements as set forth in this Order.

Table 2. Discharge Location

Sampling Points	Effluent Description	Discharge Point Latitude	Discharge Point Longitude	Receiving Water
EFF-001-San, EFF-001A, EFF-002	Treated Sanitary Wastewater	37°, 39', 55" N	122°, 21', 41" W	Lower San Francisco Bay

Table 3. Administrative Information

This Order was adopted by the Regional Water Board on:					
This Order shall become effective on:	October 1, 2007				
This Order shall expire on: September 30, 2012					
The U.S. Environmental Protection Agency (USEPA) and the Regional Water Board have classified this discharge as a major discharge.					
The Discharger shall file a Report of Waste Discharge in accordance with Title 23, California Code of Regulations, not later than 180 days in advance of this Order expiration date as application for issuance of new waste discharge requirements.					

IT IS HEREBY ORDERED, that this Order supersedes Order No. 01-145 except for enforcement purposes, and, in order to meet the provisions contained in Division 7 of the Water Code (commencing with section 13000) and regulations adopted thereunder, and the provisions of the federal Clean Water Act (CWA) and regulations and guidelines adopted thereunder, the Discharger shall comply with the requirements in this Order.

I, Bruce H. Wolfe, Executive Officer, do hereby certify that this Order with all attachments is a full, true, and correct copy of an Order adopted by the California Regional Water Quality Control Board, San Francisco Bay Region, on _____, 2007.

Bruce H. Wolfe, Executive Officer

Table of Contents

Ι.	Faci	lity Information	4
II.	Find	ings	4
III.	Disc	harge Prohibitions	. 10
IV.	Effl	uent Limitations and Discharge Specifications	. 11
	Α.	Effluent Limitations – Discharge Point 001	. 11
	В.	Effluent Limitations – Discharge Point 002	. 15
	C.	Mercury Mass Emission Limitation	. 16
	D.	Reclamation Specifications	. 16
V.	Rec	eiving Water Limitations	. 16
	Α.	Surface Water Limitations	. 16
	В.	Groundwater Limitations	. 17
VI.	Prov	risions	. 17
	Α.	Standard Provisions	. 17
	В.	Monitoring and Reporting Program (MRP) Requirements	. 18
	C.	Special Provisions	. 18
		1. Re-opener Provisions	
		2. Special Studies, Technical Reports and Additional Monitoring Requirements	. 19
		3. Best Management Practices and Pollution Minimization	
		4. Requirement to Assure Compliance with Final Limits	. 22
		5. Construction, Operation and Maintenance Specifications	. 24
		6. Special Provisions for POTWs	. 25
		7. Other Special Provisions	
VII.	Com	pliance Determination	. 28
	Α.	General	28
	В.	Multiple Sample Data	28

List of Tables

Table 1.	Discharger Information	. 1
	Discharge Location	
Table 3.	Administrative Information	. 1
Table 4.	Facility Information	. 4
Table 5.	Basin Plan Beneficial Uses of Lower San Francisco Bay	. 7
Table 6.	Effluent Limitations – Conventional Pollutants monitored at EFF-001-San	11
Table 7.	Effluent Limitations - Toxic Substances	12
Table 8.	Effluent Limitations – Discharge Point 002	15
	Requirements to Assure Compliance with Final Limitations	

JULY 26, 2007

Attachments

Attachment A – Definitions	.A-1
Attachment B – Topographic Map	.B-1
Attachment C – Flow Schematic	.C-1
Attachment D – Federal Standard Provisions	.D-1
Attachment E – Monitoring and Reporting Program (MRP)	.E-1
Attachment F – Fact Sheet	. F-1
Attachment G – The following documents are part of this Permit, but are not physically	
attached due to volume. They are available on the internet at	
www.waterboards.ca.gov/sanfranciscobay/	
 Self-Monitoring Program, Part A, adopted August 1993 	
 Standard Provisions and Reporting Requirements, August 1993 	

- August 6, 2001 Staff Letter: Requirement for Priority Pollutant Monitoring in Receiving Water and Wastewater Discharges

I. FACILITY INFORMATION

The following Discharger is subject to the waste discharge requirements as set forth in this Order. Since the NBSU is responsible for chlorination and dechlorination of the effluent prior to discharge to Lower San Francisco Bay, the NBSU is also subject to these requirements:

Table 4. Facility Information

Dischargers	City & County of San Francisco and North Bayside System Unit (NBSU)
Name of Facility	San Francisco International Airport, Mel Leong Treatment Plant, Sanitary Plant
Facility Address	676 McDonnell Road, San Francisco, San Mateo County, CA 94128
Facility Address	
Facility Contact, Title, and Phone	SFIA: Mark Costanzo, Utility Manager, (650) 821-7809, Mark.costanzo@flysfo.com
Mailing Address	SFIA P.O. Box 8097, San Francisco, CA 94128
Type of Facility	Publicly Owned Treatment Works
Facility Design Flow	2.2 million gallons per day

II. FINDINGS

The California Regional Water Quality Control Board, San Francisco Bay Region (hereinafter the Regional Water Board), finds:

A. Background. The City and County of San Francisco, San Francisco International Airport (SFIA), Mel Leong Treatment Plant, Sanitary Plant is currently discharging under Order No. 01-145 and National Pollutant Discharge Elimination System (NPDES) Permit No. CA0038318. The Discharger submitted a Report of Waste Discharge, dated August 28, 2006 and applied for an NPDES permit renewal to discharge up to 2.2 million gallons per day (MGD) of treated wastewater from the Mel Leong Treatment Plant, Sanitary Plant. The application was deemed complete on November 29, 2006.

For the purposes of this Order, references to the "discharger" or "permittee" in applicable federal and state laws, regulations, plans, or policies are held to be equivalent to references to the Discharger herein.

B. Facility Description. The Discharger owns and operates the Mel Leong Treatment Plant. The Mel Leong Treatment Plant consists of a Sanitary Plant and an Industrial Plant. This Order pertains only to the Sanitary Plant. The Sanitary Plant includes a secondary wastewater treatment plant and its collection and conveyance system. The Sanitary Plant treats sanitary wastewater from airplanes and facilities such as terminal restrooms, hangars, restaurants, and shops located at the airport. The Industrial Plant treats first flush storm water collected from the SFIA as well as other wastewaters generated throughout the SFIA (e.g., maintenance shops, car washing). As necessary, either plant may occasionally be used to store or treat flows, spills or overflows from the other as necessary to assure that both treatment plants are operated efficiently and that such flows are captured and treated before they reach receiving waters.



JULY 26, 2007

Sanitary wastewaters from facilities throughout the SFIA are collected and conveyed to the Sanitary Plant though a system that consists of over 20 miles of sewer piping, eight lift stations, and 16 pump stations. Wastewater treatment processes at the Sanitary Plant consist of screening using punched plate bar screens, grit removal, flow equalization, biological treatment using sequential batch reactors (SBRs), and effluent flow equalization and chlorination. Sludge is treated by gravity belt thickening and anaerobic digestion then dewatered by belt filter presses or air dried using sludge drying beds. Final sludge cake and air-dried sludge are disposed at a landfill (currently Ox Mountain Sanitary Landfill).

After chlorination, treated wastewater is directed to a pumping station where it is combined with treated effluent from the Industrial Plant, and then discharged to the dechlorination facility owned and operated by the North Bayside System Unit (NBSU). The NBSU is operated by a joint powers authority of the same name and is responsible for operation of certain shared transport, treatment, and disposal facilities. NBSU member organizations include Millbrae, Burlingame, South San Francisco, San Bruno, and SFIA. The dechlorination facility is located at the South San Francisco/San Bruno Water Quality Control Plant, located at 195 Belle Air Road, South San Francisco, CA 94080. The plant manger is currently David Castagnola who may be contacted at 650 829 3844.

Dechlorination takes place in the NBSU outfall before the combined effluent is discharged. Effluent from the NBSU force main discharges into Lower San Francisco Bay, a water of the State and United States, northeast of Point San Bruno, through a submerged diffuser approximately 5,300 feet offshore at a depth of 20 feet below mean lower low water (latitude 37°, 39', 55" North and longitude 122°, 21', 41" West).

According to the permit application, in 2005 the Sanitary Plant discharged an average daily flow of 0.8 MGD; the highest recorded daily flow was 1.3 MGD. The dry weather design flow for the facility is 2.2 MGD.

In addition, approximately 100,000 gallons per day of treated wastewater is stored in pressurized tanks and used for in-plant purposes. The reclaimed water is used year-round on an as-needed basis.

For purposes of this Order, two Discharge Points are defined for effluent from the Sanitary Plant. Discharge Points 001 and 002. Discharge Point 001 represents treated effluent from the Mel Leong Sanitary Treatment Plant. As described further in the Monitoring and Reporting Program (Attachment E), two different monitoring locations have been established for Discharge Point 001. Monitoring Location EFF-001-San is used to collect samples from the Sanitary Plant. This treated waste water is then combined with the treated waste water from the Industrial Plant and samples of the combined flow collected at monitoring location EFF-001A. Samples from this location represent the total wastewater discharge from the Mel Leong Treatment Plant prior to discharge into the NBSU. Samples are also collected from Discharge Point 002 which is a point in the NBSU after dechlorination.

Attachment B provides a map of the area around the facility. **Attachment C** provides a flow schematic of the Facility.

Limitations and Discharge Requirements

- C. Legal Authorities. This Order is issued pursuant to CWA section 402 and implementing regulations adopted by the USEPA and Chapters 5.5, Division 7 of the California Water Code (commencing with section 13370). It shall serve as an NPDES permit for point source discharges from this facility to surface waters. This Order also serves as Waste Discharge Requirements (WDRs) pursuant to Article 4, Chapter 4, Division 7 of the Water Code (commencing with section 13260).
- **D. Background and Rationale for Requirements.** The Regional Water Board developed the requirements in this Order based on information submitted as part of the application, through monitoring and reporting programs, and other available information. The Fact Sheet (Attachment F), which contains background information and rationale for Order requirements, is hereby incorporated into this Order and constitutes part of the Findings for this Order. Attachments A through E and G are also incorporated into this Order.
- **E.** California Environmental Quality Act (CEQA). Under Water Code section 13389, this action to adopt an NPDES permit is exempt from the provisions of CEQA.
- F. Technology-based Effluent Limitations. NPDES regulations at 40 CFR 122.44 (a) require that permits include applicable technology-based limitations and standards. This Order includes technology-based effluent limitations based on Secondary Treatment Standards at 40 CFR Part 133 and Best Professional Judgment (BPJ) in accordance with 40 CFR 125.3. The Regional Water Board has considered the factors associated with these requirements when developing all effluent limitations. A detailed discussion of the technology-based effluent limitations development is included in the Fact Sheet.
- G. Water Quality-based Effluent Limitations. 40 CFR 122.44 (d) requires that permits include effluent limitations for all pollutants that are or may be discharged at levels that have the reasonable potential to cause or contribute to an exceedance of a water quality standard, including numeric and narrative objectives within a standard. Where reasonable potential has been established for a pollutant, but there is no numeric criterion or objective for the pollutant, water quality-based effluent limitations (WQBELs) may be established: (1) using USEPA criteria guidance under CWA section 304(a), supplemented where necessary by other relevant information; (2) on an indicator parameter for the pollutant of concern; or (3) using a calculated numeric water quality criterion, such as a proposed state criterion or policy interpreting the state's narrative criterion, supplemented with other relevant information, as provided at 40 CFR 122.44(d)(1)(vi).
- H. Water Quality Control Plans. The Regional Water Board adopted a Water Quality Control Plan for the San Francisco Bay Basin (revised in 2005) (hereinafter the Basin Plan) that designates beneficial uses, establishes water quality objectives, and contains implementation programs and policies to achieve those objectives for all waters addressed through the plan. In addition, the Basin Plan implements State Water Resources Control Board (State Water Board) Resolution No. 88-63, which establishes state policy that all waters, with certain exceptions, should be considered suitable or potentially suitable for municipal or domestic supply (MUN). Because of the marine influence on receiving waters of the San Francisco Bay, total dissolved solids levels in the Bay commonly (and often significantly) exceed 3,000 mg/l and thereby meet an exception to State Water Board

Limitations and Discharge Requirements

Resolution No. 88-63. Therefore, the designation MUN is not applicable to Lower San Francisco Bay. Beneficial uses applicable to Lower San Francisco Bay are as follows.

Discharge Point	Receiving Water Name	Beneficial Uses
002	Lower San Francisco Bay	Industrial Service Supply (IND)
		Navigation (NAV)
		Water Contact Recreation (REC1)
		Non-Contact Water Recreation (REC2)
		Ocean Commercial and Sport Fishing (COMM)
		Wildlife Habitat (WILD)
		Preservation of Rare and Endangered Species (RARE)
		Fish Migration (MIGR)
		Shellfish Harvesting (SHELL)
		Estuarine Habitat (EST)

Table 5. Basin Plan Beneficial Uses of Lower San Francisco Bay	Table 5.	Basin Plan	Beneficial Use	s of Lower Sar	n Francisco Bay
--	----------	-------------------	-----------------------	----------------	-----------------

Requirements of this Order implement the Basin Plan.

- I. National Toxics Rule (NTR) and California Toxics Rule (CTR). USEPA adopted the NTR on December 22, 1992, and later amended it on May 4, 1995, and November 9, 1999. About forty criteria in the NTR applied in California. On May 18, 2000, USEPA adopted the CTR. The CTR promulgated new toxics criteria for California and, in addition, incorporated the previously adopted NTR criteria that were applicable in the State. The CTR was amended on February 13, 2001. These rules contain water quality criteria for priority pollutants.
- J. State Implementation Policy. On March 2, 2000, the State Water Board adopted the Policy for Implementation of Toxics Standards for Inland Surface Waters, Enclosed Bays, and Estuaries of California (State Implementation Policy or SIP). The SIP became effective on April 28, 2000 with respect to the priority pollutant criteria promulgated for California by the USEPA through the NTR and to the priority pollutant objectives established by the Regional Water Board in the Basin Plan. The SIP became effective on May 18, 2000 with respect to the priority pollutant criteria promulgated by the USEPA through the CTR. The State Water Board adopted amendments to the SIP on February 24, 2005 that became effective on July 13, 2005. The SIP establishes implementation provisions for priority pollutant criteria and objectives and provisions for chronic toxicity control. Requirements of this Order implement the SIP.
- K. Compliance Schedules and Interim Requirements. Section 2.1 of the SIP provides that, based on a Discharger's request and demonstration that it is infeasible for an existing Discharger to achieve immediate compliance with an effluent limitation derived from a CTR criterion, compliance schedules may be allowed in an NPDES permit. Unless an exception has been granted under section 5.3 of the SIP, a compliance schedule may not exceed 5 years from the date that the permit is issued or reissued, nor may it extend beyond 10 years from the effective date of the SIP (or May 18, 2010). Where a compliance schedule for a final effluent limitation exceeds one year, a permit must include interim numeric limitations for that constituent or parameter. Where allowed by the Basin

Limitations and Discharge Requirements

Plan, compliance schedules and interim effluent limitations or discharge specifications may also be granted to allow time to implement a new or revised water quality objective. This Order does include compliance schedules and interim effluent limitations. A detailed discussion of the basis for the compliance schedule(s) and interim effluent limitation(s) is included in the Fact Sheet.

- L. Alaska Rule. On March 30, 2000, USEPA revised its regulation that specifies when new and revised state and tribal water quality standards become effective for CWA purposes. [40 CFR. §131.21; 65 Fed. Reg. 24641 (April 27, 2000)]. Under the revised regulation (also known as the Alaska rule), new and revised standards submitted to USEPA after May 30, 2000, must be approved by USEPA before being used for CWA purposes. The final rule also provides that standards already in effect and submitted to USEPA by May 30, 2000 may be used for CWA purposes, whether or not approved by USEPA.
- M. Stringency of Requirements for Individual Pollutants. This Order contains restrictions on individual pollutants that are no more stringent than required by the federal CWA. Individual pollutant restrictions consist of technology-based restrictions and water qualitybased effluent limitations. The technology-based effluent limitations consist of restrictions on 5-day carbonaceous biochemical oxygen demand (CBOD₅), total suspended solids (TSS), pH, turbidity, oil and grease, and chlorine residual. Restrictions on these pollutants are specified in federal regulations as discussed in Section III.C.6 of the Fact Sheet. Water quality-based effluent limitations have been scientifically derived to implement water quality objectives that protect beneficial uses. Both the beneficial uses and the water quality objectives have been approved pursuant to federal law and are the applicable federal water quality standards. To the extent that toxic pollutant water quality-based effluent limitations were derived from the CTR, the CTR is the applicable standard pursuant to 40 CFR 131.38. The scientific procedures for calculating the individual water quality-based effluent limitations are based on the CTR-SIP, which was approved by USEPA on May 18, 2000. All beneficial uses and water quality objectives contained in the Basin Plan were approved under state law and submitted to and approved by USEPA prior to May 30, 2000. Any water quality objectives and beneficial uses submitted to USEPA prior to May 30, 2000, but not approved by USEPA before that date, are nonetheless "applicable water quality standards for purposes of the CWA" pursuant to 40 CFR 131.21 (c)(1). Collectively, this Order's restrictions on individual pollutants are no more stringent than required to implement the technology-based requirements of the CWA and the applicable water quality standards for purposes of the CWA.
- N. Antidegradation Policy. 40 CFR 131.12 requires that the state water quality standards include an antidegradation policy consistent with the federal policy. The State Water Board established California's antidegradation policy in State Water Board Resolution No. 68-16. Resolution No. 68-16 incorporates the federal antidegradation policy where the federal policy applies under federal law. Resolution No. 68-16 requires that existing quality of waters be maintained unless degradation is justified based on specific findings. The Regional Water Board's Basin Plan implements, and incorporates by reference, both the state and federal antidegradation policies. As discussed in detail in the Fact Sheet, the permitted discharge is consistent with the antidegradation provision of 40 CFR 131.12 and State Water Board Resolution No. 68-16.

Limitations and Discharge Requirements

- **O. Anti-Backsliding Requirements.** CWA Sections 402(o)(2) and 303(d)(4) of and NPDES regulations at 40 CFR 122.44(I) prohibit backsliding in NPDES permits. These anti-backsliding provisions require effluent limitations in a reissued permit to be as stringent as those in the previous Order, with some exceptions where limitations may be relaxed. All effluent limitations in this Order are at least as stringent as the effluent limitations in the previous Order.
- P. Monitoring and Reporting. 40 CFR 122.48 requires that all NPDES permits specify requirements for recording and reporting monitoring results. Water Code sections 13267 and 13383 authorizes the Regional Water Board to require technical and monitoring reports. The Monitoring and Reporting Program establishes monitoring and reporting requirements to implement federal and State requirements. This Monitoring and Reporting Program is provided in Attachment E.
- Q. Standard and Special Provisions. Standard Provisions, which apply to all NPDES permits in accordance with 40 CFR 122.41, and additional conditions applicable to specified categories of permits in accordance with 40 CFR 122.42, are provided in Attachment D. The Discharger must comply with all standard provisions and with those additional conditions that are applicable under 40 CFR 122.42. The Regional Water Board has also included in this Order special provisions applicable to the Discharger. A rationale for the special provisions contained in this Order is provided in the attached Fact Sheet.
- **R.** Provisions and Requirements Implementing State Law. The provisions/requirements in subsections IV.E and V.B of this Order are included to implement state law only. These provisions/requirements are not required or authorized under the federal CWA; consequently, violations of these provisions/requirements are not subject to the enforcement remedies that are available for NPDES violations.
- S. Notification of Interested Parties. The Regional Water Board has notified the Discharger and interested agencies and persons of its intent to prescribe Waste Discharge Requirements for the discharge and has provided them with an opportunity to submit their written comments and recommendations. Details of notification are provided in the Fact Sheet of this Order.
- **T. Consideration of Public Comment.** The Regional Water Board, in a public meeting, heard and considered all comments pertaining to the discharge. Details of the Public Hearing are provided in the Fact Sheet of this Order.

Limitations and Discharge Requirements

III. DISCHARGE PROHIBITIONS

- **A**. Discharge of treated wastewater at a location or in a manner different from that described in this Order is prohibited.
- **B.** Discharge at any point at which the treated wastewater does not receive an initial dilution of at least 10:1 is prohibited.
- C. The bypass of untreated or partially treated wastewater to waters of the United States is prohibited, except as provided for in the conditions stated in 40 CFR 122.41(m)(4) and in A.12 of the Standard Provisions and Reporting Requirements for NPDES Surface Water Discharge Permits, August 1993 (Attachment G).
- D. The average dry weather flow, as measured at Monitoring Location EFF-001 described in the attached MRP (Attachment E), shall not exceed 2.2 million gallons per day. Actual average dry weather flow shall be determined for compliance with this prohibition over three consecutive dry weather months each year.
- E. Any sanitary sewer overflow that results in a discharge of untreated or partially treated wastewater to waters of the United States is prohibited.



IV. EFFLUENT LIMITATIONS AND DISCHARGE SPECIFICATIONS

A. Effluent Limitations – Discharge Point 001

1. Effluent Limitations for Conventional Pollutants

a. The Discharger shall maintain compliance with the following effluent limitations at Monitoring Location EFF-001-San as described in the attached MRP (Attachment E). Conventional pollutants in the waste water from the Sanitary Plant are monitored before the waste water is combined with the waste water from the Industrial Plant. There is a separate monitoring location, EFF-001A for the combined flow.

Table 6. Effluent Limitations – Conventional Pollutants monitored at EFF-001-San

		Effluent Limitations					
Parameter	Units	Average Monthly	Average Weekly	Maximum Daily	Instantaneous Minimum	Instantaneous Maximum	
Carbonaceous Biochemical Oxygen Demand (5-day @ 20 Deg. C) (CBOD ₅)	mg/l	25	40				
Total Suspended Solids (TSS)	mg/l	30	45				
Oil and Grease	mg/l	10		20			
pH ⁽¹⁾	standard units				6.0	9.0	

If the Discharger monitors pH continuously, pursuant to 40 CFR 401.17, the Discharger shall be in compliance with the pH limitation specified herein, provided that both of the following conditions are satisfied: (i) the total time during which the pH values are outside the required range of pH values shall not exceed 7 hours and 26 minutes in any calendar month; and (ii) no individual excursion from the range of pH values shall exceed 60 minutes.

- b. CBOD₅ and TSS 85 Percent Removal: The average monthly percent removal of CBOD₅ and TSS, by concentration, based on samples from the inflow (INF-001-San) and outflow (EFF-001-San) shall not be less than 85 percent.
- c. Fecal Coliform Bacteria: The treated wastewater, from samples collected from sampling point EFF-001A, shall meet the following limitations of bacteriological quality:
 - (1) The 5-day geometric mean fecal coliform density shall not exceed a Most Probable Number (MPN) of fecal coliform bacteria of 200 MPN/100 ml.
 - (2) The 90th percentile value of the last ten fecal coliform density values shall not exceed 400 MPN/100 ml.
- d. Enterococci Bacteria: The monthly geometric mean enterococci bacteria density in samples of treated wastewater collected at EFF-001A shall not exceed 35 colonies/100 ml.

Limitations and Discharge Requirements

2. Effluent Limitations for Toxics Substances

a. The Discharger shall maintain compliance with the following effluent limitations at at Monitoring Location EFF-001A (except for cyanide, measured at Location EFF-002), as described in the attached MRP (Attachment E):

Table 7. Effluent Limitations - Toxic Substances

		Effluent Limitations ⁽¹⁾⁽²⁾				
Parameter	Units	Average Monthly	Average Weekly	Maximum Daily		
Copper ⁽³⁾	μg/l	54		110		
Lead	μg/l	64		130		
Mercury ⁽⁴⁾	μg/l	0.020		0.041		
Nickel	μg/l	76		150		
Dioxin-TEQ ⁽⁴⁾	μg/l	1.4 x 10 ⁻⁸		2.8x 10 ⁻⁸		
Aldrin ⁽⁴⁾	μg/l	0.00014		0.00028		
Alpha-BHC	μg/l	0.13		0.26		
Beta-BHC	μg/l	0.46		0.92		
4,4-DDT ⁽⁴⁾	μg/l	0.00059		0.0012		
4,4-DDE	μg/l	0.00059		0.0012		
Dieldrin	μg/l	0.00014		0.00028		
Endrin	μg/l	0.019		0.037		
Heptachlor ⁽⁴⁾	μg/l	0.0020		0.0041		
Heptachlor Epoxide ⁽⁴⁾	μg/l	0.00089		0.0018		
Ammonia ⁽⁵⁾	mg/l	120		310		
Tributyltin	μg/l	0.061		0.12		

(1) (a) Limitations apply to the average concentration of all samples collected during the averaging period (daily = 24-hour period; monthly = calendar month).

(b) All metals limitations are expressed as total recoverable metal.

(2) A daily maximum or average monthly value for a given constituent shall be considered noncompliant with the effluent limitations only if it exceeds the effluent limitation and the Reporting Level for that constituent. As outlined in Section 2.4.5 of the SIP, the table below indicates the Minimum Level (ML) upon which the Reporting Level is based for compliance determination purposes. In addition, in order to perform reasonable potential analysis for future permit reissuance, the Discharger shall use methods with MLs lower than the applicable water quality objectives or water quality criteria (e.g., copper). A ML is the concentration at which the entire analytical system must give a recognizable signal and the acceptable calibration point. The ML is the concentration in a sample that is equivalent to the concentration of the lowest calibration standard analyzed by a specific analytical procedure, assuming that all the method specified sample weights, volumes, and processing steps have been followed.

Parameter	Minimum Level	Units
Copper	2	µg/l
Lead	2	µg/l
Mercury	0.0005	µg/l
Nickel	5	μg/l
Cyanide	5	μg/l
Dioxin-TEQ	1/2 the USEPA specified MLs for Method 1613	µg/l



JULY 26, 2007

Parameter	Minimum Level	Units
Aldrin	0.005	µg/l
alpha-BHC	0.01	µg/l
beta-BHC	0.005	µg/l
4,4-DDT	0.01	µg/l
4,4-DDE	0.05	µg/l
Dieldrin	0.01	µg/l
Endrin	0.01	µg/l
Heptachlor	0.01	µg/l
Heptachlor Epoxide	0.01	µg/l
Ammonia ⁽⁵⁾	0.1	mg/l
Tributyltin	0.001	µg/l

Isomer Group	Minimum Level, pg/l
2,3,7,8-TetraCDD	5
1,2,3,7,8-PentaCDD	25
1,2,3,4,7,8-HexaCDD	25
1,2,3,6,7,8-HexaCDD	25
1,2,3,7,8,9-HexaCDD	25
1,2,3,4,6,7,8-HeptaCDD	25
OctaCDD	50
2,3,7,8-TetraCDF	5
1,2,3,7,8-PentaCDF	25
2,3,4,7,8-PentaCDF	25
1,2,3,4,7,8-HexaCDF	25
1,2,3,6,7,8-HexaCDF	25
1,2,3,7,8,9-HexaCDF	25
2,3,4,6,7,8-HexaCDF	25
1,2,3,4,6,7,8-HeptaCDF	25
1,2,3,4,7,8,9-HeptaCDF	25

⁽³⁾ Alternate Effluent Limitations for Copper:

a. If a copper SSO for the receiving water becomes legally effective, resulting in adjusted saltwater Criterion Continuous Concentration (CCC) of 2.5 µg/l and Criterion Maximum Concentration (CMC) of 3.9 µg/l as documented in the *North of Dumbarton Bridge Copper and Nickel Site-Specific Objective (SSO) Derivation (Clean Estuary Partnership December 2004)*, upon its effective date, the following limitations shall supersede those copper limitations listed in Table 7.

AMEL of 42 $\mu g/l,$ and MDEL of 84 $\mu g/l.$

- b. If a different copper SSO for the receiving water is adopted, the alternate WQBELs based on the SSO will be determined after the SSO effective date.
- ⁽⁴⁾ Limits for these pollutants become effective according to the compliance schedules described in VI.C.4.

⁽⁵⁾ Measured as N in total ammonia

Limitations and Discharge Requirements

3. Acute Toxicity:

a. Representative samples of the effluent at Discharge Point 001, collected before chlorination, shall meet the following limitations for acute toxicity: Bioassays shall be conducted in compliance with Section V.A of the Monitoring and Reporting Program (MRP, **Attachment E**).

The survival of organisms in undiluted combined effluent shall be an eleven (11) sample median value of not less than 90 percent survival, and an eleven (11) sample 90 percentile value of not less than 70 percent survival.

b. These acute toxicity limitations are further defined as follows:

<u>11 sample median</u>: A bioassay test showing survival of less than 90 percent represents a violation of this effluent limit, if five or more of the past ten or fewer bioassay tests show less than 90 percent survival.

<u>90th percentile</u>: A bioassay test showing survival of less than 70 percent represents a violation of this effluent limit, if one or more of the past ten or fewer bioassay tests show less than 70 percent survival.

- c. Bioassays shall be performed using the most up-to-date USEPA protocol and the most sensitive species as specified in writing by the Executive Officer based on the most recent screening test results. Bioassays shall be conducted in compliance with "Methods for Measuring the Acute Toxicity of Effluents and Receiving Water to Freshwater and Marine Organisms," currently 5th Edition (EPA-821-R-02-012), with exceptions granted to the Discharger by the Executive Officer and the Environmental Laboratory Accreditation Program (ELAP) upon the Discharger's request with justification.
- d. If the Discharger can demonstrate to the satisfaction of the Executive Officer that toxicity exceeding the levels cited above is caused by ammonia and that the discharge is in compliance with the effluent limits, then such toxicity does not constitute a violation of this effluent limitation.

4. Chronic Toxicity

- a. Compliance with the Basin Plan narrative chronic toxicity objective shall be demonstrated according to the following tiered requirements based on results from representative samples of the treated final effluent at Discharge Point 001 (Monitoring Location EFF-001A) meeting test acceptability criteria and Section V.B of the MRP (Attachment E). Failure to conduct the required toxicity tests or a TRE within a designated period shall result in the establishment of effluent limitations for chronic toxicity.
 - (1) Conduct routine monitoring.



15

- (2) Accelerate monitoring after exceeding a three sample median value of 10 chronic toxicity units (TUc) or a single sample maximum of 20 TUc or greater. Accelerated monitoring shall consist of monthly monitoring.
- (3) Return to routine monitoring if accelerated monitoring does not exceed the "trigger" in (2), above.
- (4) If accelerated monitoring confirms consistent toxicity above either "trigger" in (2), above, initiate toxicity identification evaluation/toxicity reduction evaluation (TIE/TRE) in accordance with a workplan submitted in accordance with Section V.B.3 of the MRP (Attachment E), and that incorporates any and all comments from the Executive Officer.
- (5) Return to routine monitoring after appropriate elements of TRE workplan are implemented and either the toxicity drops below "trigger" levels in (2), above, or, based on the results of the TRE, the Executive Officer authorizes a return to routine monitoring.
- b. Test Species and Methods

The Discharger shall conduct routine monitoring with the test species and protocols specified in Section V.B of the MRP (**Attachment E**). The Discharger shall also perform Chronic Toxicity Screening Phase monitoring as described in the Appendix E-1 of the MRP (Attachment E). Chronic Toxicity Monitoring Screening Phase Requirements, Critical Life Stage Toxicity Tests and definitions of terms used in the chronic toxicity monitoring are identified in **Appendices E-1** and **E-2** of the MRP (**Attachment E**).

B. Effluent Limitations – Discharge Point 002

1. The Discharger shall maintain compliance with the following effluent limitations at Discharge Point 002 with compliance measured at Monitoring Location EFF-002 as described in the attached MRP (Attachment E).

		Effluent Limitations				
Parameter	Units	Average Monthly	Average Weekly	Maximum Daily	Instantaneous Minimum	Instantaneous Maximum
Chlorine, Total Residual ⁽¹⁾	mg/l					0.0
Cyanide ⁽²⁾	μ g /l	20		44		

Table 8. Effluent Limitations – Discharge Point 002

This requirement is defined as below the limit of detection in standard test methods, as defined in the latest edition of Standard Methods for the Examination of Water and Wastewater. For total residual chlorine (TRC) detection levels, the Discharger shall use a method for analysis of TRC that is identified as approved by USEPA for analysis of wastewaters at 40 CFR Part 136. The method of analysis shall achieve a method detection limit (MDL) at least as low as that achieved by the Amperometric Titration Method (4500-CI D from *Standard Methods for Examination of Water and Wastewater*, Edition 20). The State Water Board is considering a statewide policy on chlorine residual. This Order may be reopened in the future to reflect any changes relating to chlorine residual.

Limitations and Discharge Requirements

(1)

C. Mercury Mass Emission Limitation

Until TMDL and Waste Load Allocation (WLA) efforts for mercury provide enough information to establish a different WQBEL, the Discharger shall demonstrate that the total mercury mass loading from Discharge Point 001 (Monitoring Location EFF-001A) to Lower San Francisco Bay via the NBSU has not increased by complying with the following:

- 1. <u>Mass Emission Limit</u>: The mass emission limit for mercury is 0.0041 kilograms per month (kg/month). The total mercury mass load shall not exceed this limit.
- Compliance with this limit shall be evaluated using a running annual average mass load. Running annual averages shall be calculated by taking the arithmetic average of the current monthly mass loading value (see sample calculation below) and the previous 11 months of values. Sample calculation:

Flow (MGD) = Average of monthly plant effluent flows in MGD.

Constituent Concentration $(\mu g/l)$ = Average of monthly effluent concentration measurements in $\mu g/l$. If more than one measurement is obtained in a calendar month, the average of these measurements is used as the monthly value for that month. If test results are less than the method detection limit used, the measurement value is assumed to be equal to the method detection limit.

Mass Loading (kg/month) = (Flow) x (Constituent Concentration) x 0.1151.

This mass emission limit will be superseded upon implantation, through amendment of this Order or issuance of a separate permit, of a TMDL and WLA for mercury. According to the anti-backsliding rule in the Clean Water Act, Section 402(o), the permit may be modified to include a less stringent requirement following completion of a TMDL and WLA.

D. Reclamation Specifications

Not Applicable

V. RECEIVING WATER LIMITATIONS

A. Surface Water Limitations

- 1. Receiving water limitations are based on water quality objectives contained in the Basin Plan and are a required part of this Order. The discharges shall not cause the following in Lower San Francisco Bay:
 - a. Floating, suspended, or deposited macroscopic particulate matter or foams;
 - b. Bottom deposits or aquatic growths to the extent that such deposits or growths cause nuisance or adversely affect beneficial uses;



- c. Alteration of temperature, turbidity, or apparent color beyond present natural background levels;
- d. Visible, floating, suspended, or deposited oil and other products of petroleum origin; and
- e. Toxic or other deleterious substances to be present in concentrations or quantities which will cause deleterious effects on wildlife, waterfowl, or other aquatic biota, or which render any of these unfit for human consumption, either at levels created in the receiving waters or as a result of biological concentration.
- 2. The discharge of waste shall not cause the following limitations to be exceeded in waters of the State within one foot of the water surface:
 - a. Dissolved Oxygen 5.0 mg/l, minimum

The median dissolved oxygen concentration for any three consecutive months shall not be less than 80% of the dissolved oxygen content at saturation. When natural factors cause concentrations less than that specified above, the discharge shall not cause further reduction in ambient dissolved oxygen concentrations.

- b. Dissolved Sulfide Natural background levels
- c. pH Within 6.5 and 8.5
- d. Nutrients Waters shall not contain biostimulatory substances in concentrations that promote aquatic growths to the extent that such as growths cause nuisance or adversely affect beneficial uses.

B. Groundwater Limitations

Not Applicable

VI. PROVISIONS

A. Standard Provisions

- 1. The Discharger shall comply with Federal Standard Provisions included in **Attachment D** of this Order.
- 2. The Discharger shall comply with all applicable items of the Standard Provisions and Reporting Requirements for NPDES Surface Water Discharge Permits, August 1993 (Attachment G), including any amendments thereto. Where provisions or reporting requirements specified in this Order and/or Attachment G are different from equivalent or related provisions or reporting requirements given in the Standard Provisions in Attachment D, the specifications of this Order and/or Attachment G



JULY 26, 2007

shall apply in areas where these provisions are more stringent. Duplicative requirements in the federal Standard Provisions in VI.A.1, above (**Attachment D**) and the regional Standard Provisions (**Attachment G**) are not separate requirements. A violation of a duplicative requirement does not constitute two separate violations.

B. Monitoring and Reporting Program (MRP) Requirements

The Discharger shall comply with the MRP, and future revisions thereto, in **Attachment E** of this Order. The Discharger shall also comply with the requirements contained in *Self Monitoring Programs, Part A*, August 1993 (**Attachment G**).

C. Special Provisions

1. Re-opener Provisions

The Regional Water Board may modify or reopen this Order prior to its expiration date in any of the following circumstances as allowed by law:

- a. If present or future investigations demonstrate that the discharge(s) governed by this Order will have, or will cease to have, a reasonable potential to cause or contribute to adverse impacts on water quality and/or beneficial uses of the receiving waters.
- b. If new or revised WQOs or TMDLs come into effect for the San Francisco Bay estuary and contiguous water bodies (whether statewide, regional, or site-specific). In such cases, effluent limitations in this Order will be modified as necessary to reflect updated WQOs and waste load allocations in TMDLs. Adoption of effluent limitations contained in this Order is not intended to restrict in any way future modifications based on legally adopted WQOs, TMDLs, or as otherwise permitted under Federal regulations governing NPDES permit modifications.
- c. If translator or other water quality studies provide a basis for determining that a permit condition(s) should be modified.
- d. If administrative or judicial decision on a separate NPDES permit or WDR that addresses requirements similar to this discharge.
- e. Or as otherwise authorized by law.

The Discharger may request permit modification based on the above. The Dischargers shall include in any such request an antidegradation and antibacksliding analysis.

Limitations and Discharge Requirements

2. Special Studies, Technical Reports and Additional Monitoring Requirements

a. Effluent Characterization for Selected Constituents

The Discharger shall monitor and evaluate the discharge collected from sample monitoring location EFF-001A for the constituents listed in Enclosure A of the Regional Water Board's August 6, 2001 Letter, according to the sampling frequency specified in the attached MRP (Attachment E). Compliance with this requirement shall be achieved in accordance with the specifications stated in the Regional Water Board's August 6, 2001 Letter under Effluent Monitoring for Major Dischargers.

The Discharger shall, on an annual basis, evaluate if concentrations of any constituent increase over past performance. The Discharger shall investigate the cause of the increase. The investigation may include, but need not be limited to, an increase in the effluent monitoring frequency, monitoring of internal process streams, and monitoring of influent sources. This may be satisfied through identification of these constituents as "Pollutants of Concern" in the Discharger's Pollutant Minimization Program described in Provision C.3.b, below. A summary of the annual evaluation of data and source investigation activities shall also be reported in the annual self-monitoring report.

A final report that presents all the data shall be submitted to the Regional Water Board no later than 180 days prior to the Order expiration date. This final report shall be submitted with the application for permit reissuance.

b. Ambient Background Receiving Water Study

The Discharger shall collect or participate in collecting background ambient receiving water monitoring for priority pollutants that is required to perform RPA and to calculate effluent limitations. The data on the conventional water quality parameters (pH, salinity, and hardness) shall also be sufficient to characterize these parameters in the receiving water at a point after the discharge has mixed with the receiving waters. This provision may be met through monitoring through the Collaborative Bay Area Clean Water Agencies (BACWA) Study, or a similar ambient monitoring program for San Francisco Bay. This Order may be reopened, as appropriate, to incorporate effluent limitations or other requirements based on Regional Water Board review of these data.

The Discharger shall submit a final report that presents all the data to the Regional Water Board 180 days prior to Order expiration. This final report shall be submitted with the application for permit reissuance.

c. Optional Mass Offset

If the Discharger can demonstrate that further net reductions of the total mass loadings of 303(d)-listed pollutants to the receiving water cannot be achieved through economically feasible measures such as aggressive source control,



wastewater reuse, and treatment plant optimization, but only through a mass offset program, the Discharger may submit to the Regional Water Board for approval a mass offset plan to reduce 303(d)-listed pollutants to the same watershed or drainage basin. The Regional Water Board may modify this Order to allow an approved mass offset program.

3. Best Management Practices and Pollution Minimization

a. Pollution Minimization Program

The Discharger shall continue to improve, in a manner acceptable to the Executive Officer, its existing Pollutant Minimization Program to reduce pollutant loadings of to the treatment plant and therefore to the receiving waters. The Discharger shall implement any applicable additional pollutant minimization measures described in Basin Plan implementation requirements associated with the copper SSO and cyanide SSO if and when each of those SSOs become effective and alternate limitations take effect.

b. Annual Pollution Minimization Report

The Discharger shall submit an annual report, acceptable to the Executive Officer, no later than February 28th of each calendar year. The annual report shall cover January through December of the preceding year. Each annual report shall include at least the following information:

- (1) A brief description of its treatment plant, treatment plant processes and service area.
- (2) A discussion of the current pollutants of concern. Periodically, the Discharger shall determine which pollutants are currently a problem and/or which pollutants may be potential future problems. This discussion shall include the reasons why the pollutants were chosen.
- (3) Identification of sources for the pollutants of concern. This discussion shall include how the Discharger intends to estimate and identify pollutant sources. The Discharger should also identify sources or potential sources not directly within the ability or authority of the Discharger to control, such as pollutants in the potable water supply and air deposition.
- (4) Identification of tasks to reduce the sources of the pollutants of concern. This discussion shall identify and prioritize tasks to address the Discharger's pollutants of concern. The Discharger may implement the tasks themselves or participate in group, regional, or national tasks that will address its pollutants of concern whenever it is efficient and appropriate to do so. A time line shall be included for the implementation of each task.
- (5) *Outreach to employees.* The Discharger shall inform its employees about the pollutants of concern, potential sources, and how they might be able to help



reduce the discharge of these pollutants. The Discharger may provide a forum for employees to provide input to the program.

- (6) Continuation of Public Outreach Program. The Discharger shall prepare a public outreach program to communicate pollution minimization measures to its service area. Outreach may include participation in existing community events such as county fairs, initiating new community events such as displays and contests during Pollution Prevention Week, conducting school outreach programs, conducting plant tours, and providing public information in various media. Information shall be specific to target audiences. The Discharger shall coordinate with other agencies as appropriate.
- (7) Discussion of criteria used to measure Program's and tasks' effectiveness. The Discharger shall establish criteria to evaluate the effectiveness of its Pollution Minimization Program. This discussion shall include of the specific criteria used to measure the effectiveness of each of the tasks in item b(3), b(4), b(5), and b(6).
- (8) Documentation of efforts and progress. This discussion shall detail all of the Discharger's activities in the Pollution Minimization Program during the reporting year.
- (9) Evaluation of Program's and tasks' effectiveness. The Discharger shall use the criteria established in b. to evaluate the Program's and tasks' effectiveness.
- (10) *Identification of specific tasks and time schedules for future efforts.* Based on the evaluation, the Discharger shall detail how it intends to continue or change its tasks to more effectively reduce the amount of pollutants to the treatment plant and subsequently its effluent.

c. Pollutant Minimization Program for Reportable Priority Pollutants

The Discharger shall develop and conduct a Pollutant Minimization Program (PMP) as further described below when there is evidence (e.g., sample results reported as DNQ when the effluent limitation is less than the MDL, sample results from analytical methods more sensitive than those methods required by this Order, presence of whole effluent toxicity, health advisories for fish consumption, results of benthic or aquatic organism tissue sampling) that a priority pollutant is present in the effluent above an effluent limitation and either:

- A sample result is reported as DNQ and the effluent limitation is less than the RL; or
- (2) A sample result is reported as ND and the effluent limitation is less than the MDL, using definitions described in the SIP.

Limitations and Discharge Requirements

d. Requirements of a Pollutant Minimization Program

If triggered by the reasons in c. above, the Discharger's PMP shall include, but not be limited to, the following actions and submittals acceptable to the Regional Water Board:

- (1) An annual review and semi-annual monitoring of potential sources of the reportable priority pollutant(s), which may include fish tissue monitoring and other bio-uptake sampling, or alternative measures approved by the Executive Officer when it is demonstrated that source monitoring is unlikely to produce useful analytical data;
- (2) Quarterly monitoring for the reportable priority pollutant(s) in the influent to the wastewater treatment system, or alternative measures approved by the Executive Officer, when it is demonstrated that influent monitoring is unlikely to produce useful analytical data;
- (3) Submittal of a control strategy designed to proceed toward the goal of maintaining concentrations of the reportable priority pollutant(s) in the effluent at or below the effluent limitation;
- (4) Implementation of appropriate cost-effective control measures for the reportable priority pollutant(s), consistent with the control strategy; and
- (5) The annual report required by 3.b. above, shall specifically address the following items:
 - i. All PMP monitoring results for the previous year;
 - ii. A list of potential sources of the reportable priority pollutant(s);
 - iii. A summary of all actions undertaken pursuant to the control strategy; and
 - iv. A description of actions to be taken in the following year.

4. Requirement to Assure Compliance with Final Limits

In an effort to assure compliance with final effluent limitations for dioxin-TEQ, aldrin, 4,4-DDT, heptachlor, and heptachlor epoxide, the Discharger shall comply with the following tasks and dates:

Limitations and Discharge Requirements

Table 9.	Requirements to A	Assure Compliance	with Final Limitations
	requirements to P		

Task	Dioxin compliance	Pesticide
		compliance
1. Submit a plan for identifying all dioxins and Pesticides sources to the discharge. Examples of potential pesticide sources include stored pesticides and pesticide-treated soils near sewer lines. The plan shall, at a minimum, include sampling influent waste streams to identify and quantify pollutant sources.	April 1, 2008	April 1, 2008
2. Implement the plan developed in action "2" within 30 days of the deadline for action "2," and submit by the deadline for this action a report that contains an inventory of the pollutant sources.	August 1, 2008	August 1, 2008
 3. Submit a report documenting development and initial implementation of a program to reduce and prevent the pollutants of concern in the discharge. The program shall consist, at a minimum, of the following elements: (i) Maintain a list of sources of pollutants of concern. (ii) Investigate each source to assess the need to include it in the program. (iii) Identify and implement targeted actions to reduce or eliminate discharges from each source in the program. (iv) Develop and distribute, as appropriate, educational materials regarding the need to prevent sources to the sewer system. 	October 1, 2008	October 1, 2008
4. Continue to implement the program described in action "3" and submit annual status reports that evaluate its effectiveness and summarize planned changes. Report whether the program has successfully brought the discharge into compliance with the effluent limits. If not, identify and implement additional measures to further reduce discharge.	Annually each February 28 in Best Management Practices and Pollutant Minimization Report required by Permit Provision VI.C.3	Annually each February 28 in Best Management Practices and Pollutant Minimization Report required by Permit Provision VI.C.3
5. Full compliance with IV Effluent Limitations and District Specifications IV.A.2.a for aldrin, 4,4-DDT, heptachlor, and heptachlor epoxide.	Not applicable	May 18, 2010
6. Full compliance with IV Effluent Limitations and District Specifications IV.A.2.a for dioxin- TEQ. Alternatively, the Discharger may	September 30, 2017	

Limitations and Discharge Requirements

comply with this limit through implementation	
of a mass offset strategy for dioxin-TEQ in	
accordance with policies in effect at that time.	

5. Construction, Operation and Maintenance Specifications

a. Wastewater Facilities, Review and Evaluation, and Status Reports

- (1) The Discharger shall operate and maintain its wastewater collection, treatment, and disposal facilities in a manner to ensure that all facilities are adequately staffed, supervised, financed, operated, maintained, repaired, and upgraded as necessary, in order to provide adequate and reliable transport, treatment, and disposal of all wastewater from both existing and planned future wastewater sources under the Discharger's service responsibilities.
- (2) The Discharger shall regularly review and evaluate its wastewater facilities and operation practices in accordance with section a.1. above. Reviews and evaluations shall be conducted as an ongoing component of the Discharger's administration of its wastewater facilities.
- (3) The Discharger shall provide the Executive Officer, upon request, a report describing the current status of its wastewater facilities and operation practices, including any recommended or planned actions and an estimated time schedule for these actions. The Discharger shall also include, in each annual self-monitoring report, a description or summary of review and evaluation procedures, and applicable wastewater facility programs or capital improvement projects.

b. Operations and Maintenance Manual (O&M), Review and Status Reports

- (1) The Discharger shall maintain an O&M Manual as described in the findings of this Order for the Discharger's wastewater facilities. The O&M Manual shall be maintained in usable condition and be available for reference and use by all applicable personnel.
- (2) The Discharger shall regularly review, revise, or update, as necessary, the O&M Manual(s) to ensure that the document(s) may remain useful and relevant to current equipment and operation practices. Reviews shall be conducted annually, and revisions or updates shall be completed as necessary. For any significant changes in treatment facility equipment or operation practices, applicable revisions shall be completed within 90 days of completion of such changes.
- (3) The Discharger shall provide the Executive Officer, upon request, a report describing the current status of its O&M manual, including any recommended or planned actions and an estimated time schedule for these actions. The



Discharger shall also include, in each annual self-monitoring report, a description or summary of review and evaluation procedures and applicable changes to its operations and maintenance manual.

c. Contingency Plan, Review and Status Reports

- (1) The Discharger shall maintain a Contingency Plan as required by Regional Water Board Resolution No. 74-10 (Attachment G) and as prudent in accordance with current municipal facility emergency planning. The discharge of pollutants in violation of this Order where the Discharger has failed to develop and/or adequately implement a Contingency Plan will be the basis for considering such discharge a willful and negligent violation of this Order pursuant to Section 13387 of the California Water Code.
- (2) The Discharger shall regularly review and update, as necessary, the Contingency Plan so that the plan may remain useful and relevant to current equipment and operation practices. Reviews shall be conducted annually, and updates shall be completed as necessary.
- (3) The Discharger shall provide the Executive Officer, upon request, a report describing the current status of its Contingency Plan review and update. The Discharger shall also include, in each annual self-monitoring report, a description or summary of review and evaluation procedures and applicable changes to its Contingency Plan.

6. Special Provisions for POTWs

a. Sludge Management Practices Requirements

- (1) All sludge generated by the Discharger must be disposed of in a municipal solid waste landfill, reused by land application, or disposed of in a sludge-only landfill in accordance with 40 CFR Part 503. If the Discharger desires to dispose of sludge by a different method, a request for permit modification must be submitted to USEPA 180 days before start-up of the alternative disposal practice. All the requirements in 40 CFR Part 503 are enforceable by USEPA whether or not they are stated in an NPDES permit or other permit issued to the Discharger. The Regional Water Board should be copied on relevant correspondence and reports forwarded to USEPA regarding sludge management practices.
- (2) Sludge treatment, storage and disposal or reuse shall not create a nuisance, such as objectionable odors or flies, or result in groundwater contamination.
- (3) The Discharger shall take all reasonable steps to prevent or minimize any sludge use or disposal which has a likelihood of adversely affecting human health or the environment.



- (4) The discharge of sludge shall not cause waste material to be in a position where it is or can be carried from the sludge treatment and storage site and deposited in waters of the State.
- (5) The sludge treatment and storage site shall have facilities adequate to divert surface runoff from adjacent areas, to protect boundaries of the site from erosion, and to prevent any conditions that would cause drainage from the materials in the temporary storage site. Adequate protection is defined as protection from at least a 100-year storm and protection from the highest possible tidal stage that may occur.
- (6) For sludge that is applied to the land, placed on a surface disposal site, or fired in a sludge incinerator as defined in 40 CFR §503, the Discharger shall submit an annual report to USEPA and the Regional Water Board containing monitoring results and pathogen and vector attraction reduction requirements as specified by 40 CFR §503, postmarked February 15 of each year, for the period covering the previous calendar year.
- (7) Sludge that is disposed of in a municipal solid waste landfill must meet the requirements of 40 CFR Part 258. In the annual self-monitoring report, the Discharger shall include the amount of sludge disposed of and the landfill(s) to which it was sent.
- (8) Permanent on-site sludge storage or disposal activities are not authorized by this Order. A report of Waste Discharge shall be filed and the site brought into compliance with all applicable regulations prior to commencement of any such activity by the Discharger.
- (9) Sludge Monitoring and Reporting Provisions of this Regional Water Board's Standard Provisions (**Attachment G**), apply to sludge handling, disposal and reporting practices.
- (10) The Regional Water Board may amend this Order prior to expiration if changes occur in applicable state and federal sludge regulations.

Limitations and Discharge Requirements

b. Sanitary Sewer Overflows and Sewer System Management Plan

The Discharger's collection system is part of the facility that is subject to this Order. As such, the Discharge must properly operate and maintain its collection system (Attachment D, Standard Provisions - Permit Compliance, subsection I.D). The Discharger must report any noncompliance (Attachment D, Standard Provision - Reporting, subsections V.E.1 and V.E.2), and mitigate any discharge from the Discharger's collection system in violation of this Order (Attachment D, Standard Provisions - Permit Compliance, subsection I.C). The General Waste Discharge Requirements for Collection System Agencies (Order No. 2006-0003 DWQ) has requirements for operation and maintenance of collection systems and for reporting and mitigating sanitary sewer overflows. While the Discharger must comply with both the General Waste Discharge Requirements for Collection System Agencies (General Collection System WDR) and this Order, the General Collection System WDR more clearly and specifically stipulates requirements for operation and maintenance and for reporting and mitigating sanitary sewer overflows. Implementation of the General Collection System WDR requirements for proper operation and maintenance and mitigation of spills will satisfy the corresponding federal NPDES requirements specified in this Order. Following reporting requirements in the General Collection System WDR will satisfy NPDES reporting requirements for sewage spills. Furthermore, the Discharger shall comply with the schedule for development of sewer system management plans (SSMPs) as indicated in the letter issued by the Regional Water Board on July 7, 2005, pursuant to Water Code Section 13267. Until the statewide on-line reporting system becomes operational, the Discharger shall report sanitary sewer overflows electronically according to the Regional Water Board's SSO reporting program.

7. Other Special Provisions

a. Cyanide Action Plan

The Discharger shall initiate implementation of an action plan for cyanide as described in Appendix I of "Staff Report on Proposed Site-Specific Water Quality Objectives for Cyanide for San Francisco Bay", December 4, 2006.

b. Copper Action Plan

If and when the copper alternate limits in IV become effective, the Discharger shall initiate implementation of an action plan for copper, consistent with the copper SSO Basin Plan Amendment.

Limitations and Discharge Requirements

VII. COMPLIANCE DETERMINATION

Compliance with the effluent limitations contained in section IV of this Order will be determined as specified below:

A. General.

Compliance with effluent limitations for priority pollutants shall be determined using sample reporting protocols defined in the MRP, Attachment A and Section VI of the Fact Sheet of this Order. For purposes of reporting and administrative enforcement by the Regional and State Water Boards, the Discharger shall be deemed out of compliance with effluent limitations if the concentration of the priority pollutant in the monitoring sample is greater than the effluent limitation and greater than or equal to the reporting level (RL).

B. Multiple Sample Data.

When determining compliance with an AMEL or MDEL for priority pollutants and more than one sample result is available, the Discharger shall compute the arithmetic mean unless the data set contains one or more reported determinations of "Detected, but Not Quantified" (DNQ) or "Not Detected" (ND). In those cases, the Discharger shall compute the median in place of the arithmetic mean in accordance with the following procedure:

- The data set shall be ranked from low to high, ranking the reported ND determinations lowest, DNQ determinations next, followed by quantified values (if any). The order of the individual ND or DNQ determinations is unimportant.
- 2. The median value of the data set shall be determined. If the data set has an odd number of data points, then the median is the middle value. If the data set has an even number of data points, then the median is the average of the two values around the middle unless one or both of the points are ND or DNQ, in which case the median value shall be the lower of the two data points where DNQ is lower than a value and ND is lower than DNQ.

Limitations and Discharge Requirements

ATTACHMENT A – DEFINITIONS

Arithmetic Mean (μ), also called the average, is the sum of measured values divided by the number of samples. For ambient water concentrations, the arithmetic mean is calculated as follows:

Arithmetic mean = μ = $\Sigma x / n$ where:

 Σx is the sum of the measured ambient water concentrations, and n is the number of samples.

Average Monthly Effluent Limitation (AMEL): the highest allowable average of daily discharges over a calendar month, calculated as the sum of all daily discharges measured during a calendar month divided by the number of daily discharges measured during that month.

Average Weekly Effluent Limitation (AWEL): the highest allowable average of daily discharges over a calendar week (Sunday through Saturday), calculated as the sum of all daily discharges measured during a calendar week divided by the number of daily discharges measured during that week.

Bioaccumulative pollutants are those substances taken up by an organism from its surrounding medium through gill membranes, epithelial tissue, or from food and subsequently concentrated and retained in the body of the organism.

Carcinogenic pollutants are substances that are known to cause cancer in living organisms.

Coefficient of Variation (*CV***)** is a measure of the data variability and is calculated as the estimated standard deviation divided by the arithmetic mean of the observed values.

Daily Discharge: Daily Discharge is defined as either: (1) the total mass of the constituent discharged over the calendar day (12:00 am through 11:59 pm) or any 24-hour period that reasonably represents a calendar day for purposes of sampling (as specified in the Order), for a constituent with limitations expressed in units of mass or; (2) the unweighted arithmetic mean measurement of the constituent over the day for a constituent with limitations expressed in other units of measurement (e.g., concentration).

The daily discharge may be determined by the analytical results of a composite sample taken over the course of one day (a calendar day or other 24-hour period defined as a day) or by the arithmetic mean of analytical results from one or more grab samples taken over the course of the day.

For composite sampling, if 1 day is defined as a 24-hour period other than a calendar day, the analytical result for the 24-hour period will be considered as the result for the calendar day in which the 24-hour period ends.

Detected, but Not Quantified (DNQ) are those sample results less than the RL, but greater than or equal to the laboratory's MDL.

Attachment A – Definitions

JULY 26, 2007

Dilution Credit is the amount of dilution granted to a discharge in the calculation of a water quality-based effluent limitation, based on the allowance of a specified mixing zone. It is calculated from the dilution ratio or determined through conducting a mixing zone study or modeling of the discharge and receiving water.

Effluent Concentration Allowance (ECA) is a value derived from the water quality criterion/objective, dilution credit, and ambient background concentration that is used, in conjunction with the coefficient of variation for the effluent monitoring data, to calculate a long-term average (LTA) discharge concentration. The ECA has the same meaning as waste load allocation (WLA) as used in U.S. EPA guidance (Technical Support Document For Water Quality-based Toxics Control, March 1991, second printing, EPA/505/2-90-001).

Enclosed Bays means indentations along the coast that enclose an area of oceanic water within distinct headlands or harbor works. Enclosed bays include all bays where the narrowest distance between the headlands or outermost harbor works is less than 75 percent of the greatest dimension of the enclosed portion of the bay. Enclosed bays include, but are not limited to, Humboldt Bay, Bodega Harbor, Tomales Bay, Drake's Estero, San Francisco Bay, Morro Bay, Los Angeles-Long Beach Harbor, Upper and Lower Newport Bay, Mission Bay, and San Diego Bay. Enclosed bays do not include inland surface waters or ocean waters.

Estimated Chemical Concentration is the estimated chemical concentration that results from the confirmed detection of the substance by the analytical method below the ML value.

Estuaries means waters, including coastal lagoons, located at the mouths of streams that serve as areas of mixing for fresh and ocean waters. Coastal lagoons and mouths of streams that are temporarily separated from the ocean by sandbars shall be considered estuaries. Estuarine waters shall be considered to extend from a bay or the open ocean to a point upstream where there is no significant mixing of fresh water and seawater. Estuarine waters included, but are not limited to, the Sacramento-San Joaquin Delta, as defined in Water Code section 12220, Suisun Bay, Carquinez Strait downstream to the Carquinez Bridge, and appropriate areas of the Smith, Mad, Eel, Noyo, Russian, Klamath, San Diego, and Otay rivers. Estuaries do not include inland surface waters or ocean waters.

Inland Surface Waters are all surface waters of the State that do not include the ocean, enclosed bays, or estuaries.

Instantaneous Maximum Effluent Limitation: the highest allowable value for any single grab sample or aliquot (i.e., each grab sample or aliquot is independently compared to the instantaneous maximum limitation).

Instantaneous Minimum Effluent Limitation: the lowest allowable value for any single grab sample or aliquot (i.e., each grab sample or aliquot is independently compared to the instantaneous minimum limitation).

Maximum Daily Effluent Limitation (MDEL) means the highest allowable daily discharge of a pollutant, over a calendar day (or 24-hour period). For pollutants with limitations expressed in units of mass, the daily discharge is calculated as the total mass of the pollutant discharged

Attachment A – Definitions

over the day. For pollutants with limitations expressed in other units of measurement, the daily discharge is calculated as the arithmetic mean measurement of the pollutant over the day.

Median is the middle measurement in a set of data. The median of a set of data is found by first arranging the measurements in order of magnitude (either increasing or decreasing order). If the number of measurements (*n*) is odd, then the median = $X_{(n+1)/2}$. If *n* is even, then the median = $(X_{n/2} + X_{(n/2)+1})/2$ (i.e., the midpoint between the *n*/2 and *n*/2+1).

Method Detection Limit (MDL) is the minimum concentration of a substance that can be measured and reported with 99 percent confidence that the analyte concentration is greater than zero, as defined in title 40 of the Code of Federal Regulations, Part 136, Attachment B, revised as of July 3, 1999.

Minimum Level (ML) is the concentration at which the entire analytical system must give a recognizable signal and acceptable calibration point. The ML is the concentration in a sample that is equivalent to the concentration of the lowest calibration standard analyzed by a specific analytical procedure, assuming that all the method specified sample weights, volumes, and processing steps have been followed.

Mixing Zone is a limited volume of receiving water that is allocated for mixing with a wastewater discharge where water quality criteria can be exceeded without causing adverse effects to the overall water body.

Not Detected (ND) are those sample results less than the laboratory's MDL.

Ocean Waters are the territorial marine waters of the State as defined by California law to the extent these waters are outside of enclosed bays, estuaries, and coastal lagoons. Discharges to ocean waters are regulated in accordance with the State Water Board's California Ocean Plan.

Persistent pollutants are substances for which degradation or decomposition in the environment is nonexistent or very slow.

Pollutant Minimization Program (PMP) means waste minimization and pollution prevention actions that include, but are not limited to, product substitution, waste stream recycling, alternative waste management methods, and education of the public and businesses. The goal of the PMP shall be to reduce all potential sources of a priority pollutant(s) through pollutant minimization (control) strategies, including pollution prevention measures as appropriate, to maintain the effluent concentration at or below the water quality-based effluent limitation. Pollution prevention measures may be particularly appropriate for persistent bioaccumulative priority pollutants where there is evidence that beneficial uses are being impacted. The Regional Water Board may consider cost effectiveness when establishing the requirements of a PMP. The completion and implementation of a Pollution Prevention Plan, if required pursuant to Water Code section 13263.3(d), shall be considered to fulfill the PMP requirements.

Pollution Prevention means any action that causes a net reduction in the use or generation of a hazardous substance or other pollutant that is discharged into water and includes, but is

Attachment A – Definitions

JULY 26, 2007

not limited to, input change, operational improvement, production process change, and product reformulation (as defined in Water Code section 13263.3). Pollution prevention does not include actions that merely shift a pollutant in wastewater from one environmental medium to another environmental medium, unless clear environmental benefits of such an approach are identified to the satisfaction of the State or Regional Water Board.

Reporting Level (RL) is the ML (and its associated analytical method) chosen by the Discharger for reporting and compliance determination from the MLs included in this Order. The MLs included in this Order correspond to approved analytical methods for reporting a sample result that are selected by the Regional Water Board either from Appendix 4 of the SIP in accordance with section 2.4.2 of the SIP or established in accordance with section 2.4.3 of the SIP. The ML is based on the proper application of method-based analytical procedures for sample preparation and the absence of any matrix interferences. Other factors may be applied to the ML depending on the specific sample preparation steps employed. For example, the treatment typically applied in cases where there are matrix-effects is to dilute the sample or sample aliquot by a factor of ten. In such cases, this additional factor must be applied to the ML in the computation of the RL.

Satellite Collection System is the portion, if any, of a sanitary sewer system owned or operated by a different public agency than the agency that owns and operates the wastewater treatment facility that a sanitary sewer system is tributary to.

Source of Drinking Water is any water designated as municipal or domestic supply (MUN) in a Regional Water Board Basin Plan.

Standard Deviation (σ) is a measure of variability that is calculated as follows:

$$\sigma = (\sum [(x - \mu)^2]/(n - 1))^{0.5}$$

where:

- x is the observed value;
- μ is the arithmetic mean of the observed values; and
- n is the number of samples.

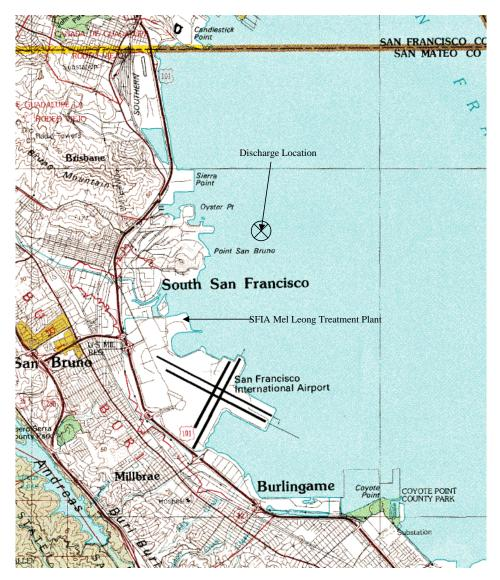
Toxicity Reduction Evaluation (TRE) is a study conducted in a step-wise process designed to identify the causative agents of effluent or ambient toxicity, isolate the sources of toxicity, evaluate the effectiveness of toxicity control options, and then confirm the reduction in toxicity. The first steps of the TRE consist of the collection of data relevant to the toxicity, including additional toxicity testing, and an evaluation of facility operations and maintenance practices, and best management practices. A Toxicity Identification Evaluation (TIE) may be required as part of the TRE, if appropriate. (A TIE is a set of procedures to identify the specific chemical(s) responsible for toxicity. These procedures are performed in three phases (characterization, identification, and confirmation) using aquatic organism toxicity tests.)

Attachment A - Definitions

CITY AND COUNTY OF SAN FRANCISCO SAN FRANCISCO INTERNATIONAL AIRPORT, MEL LEONG TREATMENT PLANT - SANITARY PLANT REVISED TENTATIVE ORDER

JULY 26, 2007

ATTACHMENT B - MAP



USGS HUNTERS POINT (CA) 1:24,000 Current: 1993 7.5 minute

Attachment B - Map (Version 2006-1A)


B-1

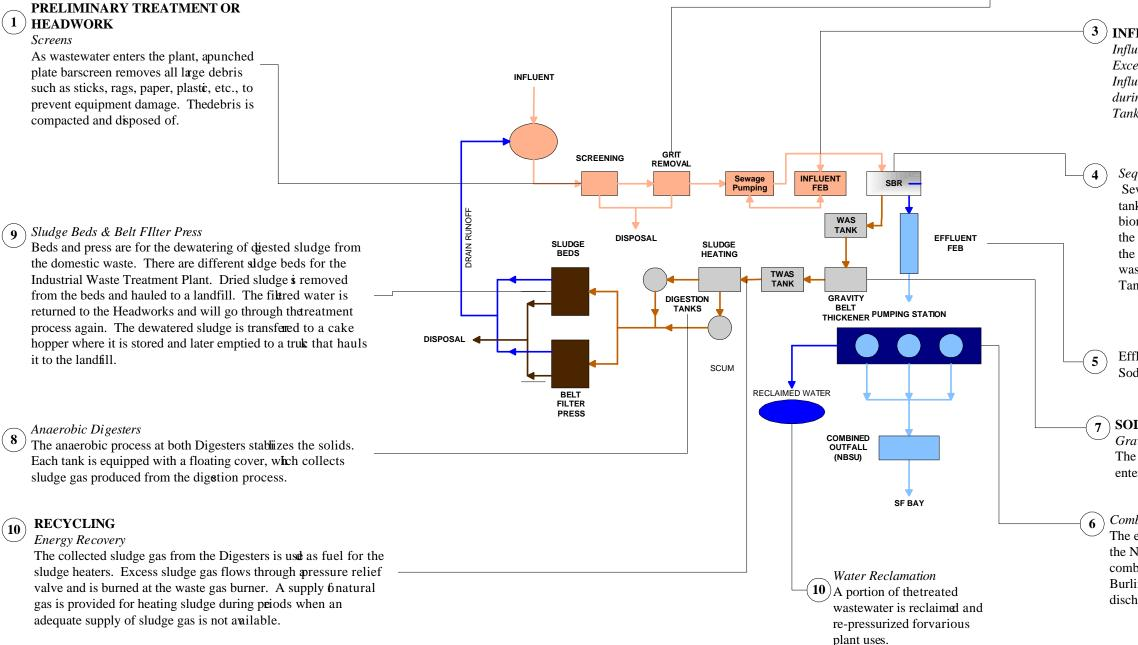
ATTACHMENT C – SFIA MEL LEONG TREATMENT PLANT, SANITARY PLANT: FLOW SCHEMATIC AND AERIAL VIEW OF THE MEL LEONG TREATMENT PLANT SHOWING SAMPLING LOCATIONS

Attachment C – SFIA Mel Leong Treatment plant, Sanitary Plant, (Version 2006-1A) C-1

SANITARY PROCESS

Airport's domestic wastewater from the terminal restrooms, aircrafts, hangars, restaurants, shops, and other faities is collected through the sanitary sewer collection system. The collected sewage is pumped to the airport's Water Quality Control SBR Plaffer treatment. Note that this is only the domestic wastewater, which is separate from the industrial wastewater and storm water run-off. a mdustrial wastewater and first flush storm run-off are collected through industrial wastewater and storm water collection systems, thereated at the Industrial Wastewater Treatment Plant (see next section of details.)





Grit Conveyor/Collector

After passing thru the barscreen, the sewag moves slowly through a grit chamber where sand, gravel and other heavy particles settle out and are collected by a sorw conveyor and disposed of.

(3) INFLUENT STORAGE

Influent FEB #1 and #2 Excess sewage not placed in the SBR tanks is pumped into the Influent Holding Tanks. When SBR influent amounts decrease during night hours, sewage is drained from the Influent Holding Tanks to maintain a steady flow into the SBRs.

Sequential Batch Reactor (SBR)

Sewage is then pumped into one of the three SequentiaBatch Reactor tanks. Jet aeration headers blow air within the tanks to ativate the biomasses to stabilize the waste. After a settling pipod, scum floats to the top, activated sludge sinks to the bottom, and the affuent is left in the middle. A decanter brings the effluent to the Hfuent F.E.B., the waste activated sludge (WAS) and scum is placed inWAS Holding Tank and the scum is brought to the Belt Press Filter.

Effluent Flow Equalization Basin and Chlorine ContacChannel Sodium Hypochlorite is added to disinfect the final effluent.

7 SOLIDS THICKENER

Gravity Belt Thickener The waste activate sludge is drained of its freewater prior to entering the digesters.

6 Combined Effluent Pump Station

The effluent from both the wastewater treatment plants pumped to the North Bayside System Unit Outfall, where the treatd water is combined with effluent from South San Franciso, Millbrae, Burlingame, and San Mateo for dechlorination and deep water discharge.



ATTACHMENT D – STANDARD PROVISIONS

I. STANDARD PROVISIONS – PERMIT COMPLIANCE

A. Duty to Comply

- The Discharger must comply with all of the conditions of this Order. Any noncompliance constitutes a violation of the Clean Water Act (CWA) and the California Water Code and is grounds for enforcement action, for permit termination, revocation and reissuance, or modification; or denial of a permit renewal application. (40 CF.R. § 122.41(a).)
- 2. The Discharger shall comply with effluent standards or prohibitions established under Section 307(a) of the CWA for toxic pollutants and with standards for sewage sludge use or disposal established under Section 405(d) of the CWA within the time provided in the regulations that establish these standards or prohibitions, even if this Order has not yet been modified to incorporate the requirement. (40 C.F.R. § 122.41(a)(1).)

B. Need to Halt or Reduce Activity Not a Defense

It shall not be a defense for a Discharger in an enforcement action that it would have been necessary to halt or reduce the permitted activity in order to maintain compliance with the conditions of this Order. (40 C.F.R. § 122.41(c).)

C. Duty to Mitigate

The Discharger shall take all reasonable steps to minimize or prevent any discharge or sludge use or disposal in violation of this Order that has a reasonable likelihood of adversely affecting human health or the environment. (40 C.F.R. § 122.41(d).)

D. Proper Operation and Maintenance

The Discharger shall at all times properly operate and maintain all facilities and systems of treatment and control (and related appurtenances) which are installed or used by the Discharger to achieve compliance with the conditions of this Order. Proper operation and maintenance also includes adequate laboratory controls and appropriate quality assurance procedures. This provision requires the operation of backup or auxiliary facilities or similar systems that are installed by a Discharger only when necessary to achieve compliance with the conditions of this Order (40 C.F.R. § 122.41(e)).

E. Property Rights

1. This Order does not convey any property rights of any sort or any exclusive privileges. (40 C.F.R. § 122.41(g).)

Attachment D – Standard Provisions (Version 2006-1A)

 The issuance of this Order does not authorize any injury to persons or property or invasion of other private rights, or any infringement of state or local law or regulations. (40 C.F.R. § 122.5(c).)

F. Inspection and Entry

The Discharger shall allow the Regional Water Board, State Water Board, United States Environmental Protection Agency (USEPA), and/or their authorized representatives (including an authorized contractor acting as their representative), upon the presentation of credentials and other documents, as may be required by law, to (40 C.F.R. § 122.41(i); Water Code, § 13383):

- Enter upon the Discharger's premises where a regulated facility or activity is located or conducted, or where records are kept under the conditions of this Order (40 C.F.R. § 122.41(i)(1));
- Have access to and copy, at reasonable times, any records that must be kept under the conditions of this Order (40 C.F.R. § 122.41(i)(2));
- Inspect and photograph, at reasonable times, any facilities, equipment (including monitoring and control equipment), practices, or operations regulated or required under this Order (40 C.F.R. § 122.41(i)(3)); and
- 4. Sample or monitor, at reasonable times, for the purposes of assuring Order compliance or as otherwise authorized by the CWA or the Water Code, any substances or parameters at any location. (40 C.F.R. § 122.41(i)(4).)

G. Bypass

- 1. Definitions
 - a. "Bypass" means the intentional diversion of waste streams from any portion of a treatment facility. (40 C.F.R. § 122.41(m)(1)(i).)
 - b. "Severe property damage" means substantial physical damage to property, damage to the treatment facilities, which causes them to become inoperable, or substantial and permanent loss of natural resources that can reasonably be expected to occur in the absence of a bypass. Severe property damage does not mean economic loss caused by delays in production. (40 C.F.R. § 122.41(m)(1)(ii).)
- Bypass not exceeding limitations. The Discharger may allow any bypass to occur which does not cause exceedances of effluent limitations, but only if it is for essential maintenance to assure efficient operation. These bypasses are not subject to the provisions listed in Standard Provisions – Permit Compliance I.G.3, I.G.4, and I.G.5 below. (40 C.F.R. § 122.41(m)(2).)

Attachment D – Standard Provisions (Version 2006-1A)

- Prohibition of bypass. Bypass is prohibited, and the Regional Water Board may take enforcement action against a Discharger for bypass, unless (40 C.F.R. § 122.41(m)(4)(i)):
 - a. Bypass was unavoidable to prevent loss of life, personal injury, or severe property damage (40 C.F.R. § 122.41(m)(4)(i)(A));
 - b. There were no feasible alternatives to the bypass, such as the use of auxiliary treatment facilities, retention of untreated wastes, or maintenance during normal periods of equipment downtime. This condition is not satisfied if adequate back-up equipment should have been installed in the exercise of reasonable engineering judgment to prevent a bypass that occurred during normal periods of equipment downtime or preventive maintenance (40 C.F.R. § 122.41(m)(4)(i)(B)); and
 - c. The Discharger submitted notice to the Regional Water Board as required under Standard Provisions – Permit Compliance I.G.5 below. (40 C.F.R. § 122.41(m)(4)(i)(C).)
- The Regional Water Board may approve an anticipated bypass, after considering its adverse effects, if the Regional Water Board determines that it will meet the three conditions listed in Standard Provisions – Permit Compliance I.G.3 above. (40 C.F.R. § 122.41(m)(4)(ii).)
- 5. Notice
 - Anticipated bypass. If the Discharger knows in advance of the need for a bypass, it shall submit a notice, if possible at least 10 days before the date of the bypass. (40 C.F.R. § 122.41(m)(3)(i).)
 - b. Unanticipated bypass. The Discharger shall submit notice of an unanticipated bypass as required in Standard Provisions Reporting V.E below (24-hour notice). (40 C.F.R. § 122.41(m)(3)(ii).)

H. Upset

Upset means an exceptional incident in which there is unintentional and temporary noncompliance with technology based permit effluent limitations because of factors beyond the reasonable control of the Discharger. An upset does not include noncompliance to the extent caused by operational error, improperly designed treatment facilities, inadequate treatment facilities, lack of preventive maintenance, or careless or improper operation. (40 C.F.R. § 122.41(n)(1).)

1. Effect of an upset. An upset constitutes an affirmative defense to an action brought for noncompliance with such technology based permit effluent limitations if the requirements of Standard Provisions – Permit Compliance I.H.2 below are met. No determination made during administrative review of claims that noncompliance was

Attachment D – Standard Provisions (Version 2006-1A)

caused by upset, and before an action for noncompliance, is final administrative action subject to judicial review. (40 C.F.R. § 122.41(n)(2).).

- Conditions necessary for a demonstration of upset. A Discharger who wishes to establish the affirmative defense of upset shall demonstrate, through properly signed, contemporaneous operating logs or other relevant evidence that (40 C.F.R. § 122.41(n)(3)):
 - An upset occurred and that the Discharger can identify the cause(s) of the upset (40 C.F.R. § 122.41(n)(3)(i));
 - b. The permitted facility was, at the time, being properly operated (40 C.F.R. § 122.41(n)(3)(ii));
 - c. The Discharger submitted notice of the upset as required in Standard Provisions Reporting V.E.2.b below (24-hour notice) (40 C.F.R. § 122.41(n)(3)(iii)); and
 - d. The Discharger complied with any remedial measures required under Standard Provisions – Permit Compliance I.C above. (40 C.F.R. § 122.41(n)(3)(iv).)
- 3. Burden of proof. In any enforcement proceeding, the Discharger seeking to establish the occurrence of an upset has the burden of proof. (40 C.F.R. § 122.41(n)(4).)

II. STANDARD PROVISIONS – PERMIT ACTION

A. General

This Order may be modified, revoked and reissued, or terminated for cause. The filing of a request by the Discharger for modification, revocation and reissuance, or termination, or a notification of planned changes or anticipated noncompliance does not stay any Order condition. (40 C.F.R. § 122.41(f).)

B. Duty to Reapply

If the Discharger wishes to continue an activity regulated by this Order after the expiration date of this Order, the Discharger must apply for and obtain a new permit. (40 C.F.R. § 122.41(b).)

C. Transfers

This Order is not transferable to any person except after notice to the Regional Water Board. The Regional Water Board may require modification or revocation and reissuance of this Order to change the name of the Discharger and incorporate such other requirements as may be necessary under the CWA and the Water Code. (40 C.F.R. § 122.41(l)(3); § 122.61.)

Attachment D – Standard Provisions (Version 2006-1A)

III. STANDARD PROVISIONS - MONITORING

- A. Samples and measurements taken for the purpose of monitoring shall be representative of the monitored activity. (40 C.F.R. § 122.41(j)(1).)
- B. Monitoring results must be conducted according to test procedures under Part 136 or, in the case of sludge use or disposal, approved under Part 136 unless otherwise specified in Part 503 unless other test procedures have been specified in this Order. (40 C.F.R. § 122.41(j)(4); § 122.44(i)(1)(iv).)

IV. STANDARD PROVISIONS – RECORDS

- A. Except for records of monitoring information required by this Order related to the Discharger's sewage sludge use and disposal activities, which shall be retained for a period of at least five years (or longer as required by Part 503), the Discharger shall retain records of all monitoring information, including all calibration and maintenance records and all original strip chart recordings for continuous monitoring instrumentation, copies of all reports required by this Order, and records of all data used to complete the application for this Order, for a period of at least three (3) years from the date of the sample, measurement, report or application. This period may be extended by request of the Regional Water Board Executive Officer at any time. (40 C.F.R. § 122.41(j)(2).)
- B. Records of monitoring information shall include:
 - 1. The date, exact place, and time of sampling or measurements (40 C.F.R. § 122.41(j)(3)(i));
 - The individual(s) who performed the sampling or measurements (40 C.F.R. § 122.41(j)(3)(ii));
 - 3. The date(s) analyses were performed (40 C.F.R. § 122.41(j)(3)(iii));
 - 4. The individual(s) who performed the analyses (40 C.F.R. § 122.41(j)(3)(iv));
 - 5. The analytical techniques or methods used (40 C.F.R. § 122.41(j)(3)(v)); and
 - 6. The results of such analyses. (40 C.F.R. § 122.41(j)(3)(vi).)
- C. Claims of confidentiality for the following information will be denied (40 C.F.R. § 122.7(b)):
 - 1. The name and address of any permit applicant or Discharger (40 C.F.R. § 122.7(b)(1)); and
 - Permit applications and attachments, permits and effluent data. (40 C.F.R. § 122.7(b)(2).)

Attachment D – Standard Provisions (Version 2006-1A)

V. STANDARD PROVISIONS – REPORTING

A. Duty to Provide Information

The Discharger shall furnish to the Regional Water Board, State Water Board, or USEPA within a reasonable time, any information which the Regional Water Board, State Water Board, or USEPA may request to determine whether cause exists for modifying, revoking and reissuing, or terminating this Order or to determine compliance with this Order. Upon request, the Discharger shall also furnish to the Regional Water Board, State Water Board, or USEPA copies of records required to be kept by this Order. (40 C.F.R. § 122.41(h); Wat. Code, § 13267.)

B. Signatory and Certification Requirements

- All applications, reports, or information submitted to the Regional Water Board, State Water Board, and/or USEPA shall be signed and certified in accordance with Standard Provisions – Reporting V.B.2, V.B.3, V.B.4, and V.B.5 below. (40 C.F.R. § 122.41(k).)
- All permit applications shall be signed by either a principal executive officer or ranking elected official. For purposes of this provision, a principal executive officer of a federal agency includes: (i) the chief executive officer of the agency, or (ii) a senior executive officer having responsibility for the overall operations of a principal geographic unit of the agency (e.g., Regional Administrators of USEPA). (40 C.F.R. § 122.22(a)(3).).
- All reports required by this Order and other information requested by the Regional Water Board, State Water Board, or USEPA shall be signed by a person described in Standard Provisions – Reporting V.B.2 above, or by a duly authorized representative of that person. A person is a duly authorized representative only if:
 - a. The authorization is made in writing by a person described in Standard Provisions Reporting V.B.2 above (40 C.F.R. § 122.22(b)(1));
 - b. The authorization specifies either an individual or a position having responsibility for the overall operation of the regulated facility or activity such as the position of plant manager, operator of a well or a well field, superintendent, position of equivalent responsibility, or an individual or position having overall responsibility for environmental matters for the company. (A duly authorized representative may thus be either a named individual or any individual occupying a named position.) (40 C.F.R. § 122.22(b)(2)); and
 - c. The written authorization is submitted to the Regional Water Board and State Water Board. (40 C.F.R. § 122.22(b)(3).)
- If an authorization under Standard Provisions Reporting V.B.3 above is no longer accurate because a different individual or position has responsibility for the overall operation of the facility, a new authorization satisfying the requirements of Standard

Attachment D - Standard Provisions (Version 2006-1A)

Provisions – Reporting V.B.3 above must be submitted to the Regional Water Board and State Water Board prior to or together with any reports, information, or applications, to be signed by an authorized representative. (40 C.F.R. § 122.22(c).)

5. Any person signing a document under Standard Provisions – Reporting V.B.2 or V.B.3 above shall make the following certification:

"I certify under penalty of law that this document and all attachments were prepared under my direction or supervision in accordance with a system designed to assure that qualified personnel properly gather and evaluate the information submitted. Based on my inquiry of the person or persons who manage the system or those persons directly responsible for gathering the information, the information submitted is, to the best of my knowledge and belief, true, accurate, and complete. I am aware that there are significant penalties for submitting false information, including the possibility of fine and imprisonment for knowing violations." (40 C.F.R. § 122.22(d).)

C. Monitoring Reports

- 1. Monitoring results shall be reported at the intervals specified in the Monitoring and Reporting Program (Attachment E) in this Order. (40 C.F.R. § 122.22(I)(4).)
- Monitoring results must be reported on a Discharge Monitoring Report (DMR) form or forms provided or specified by the Regional Water Board or State Water Board for reporting results of monitoring of sludge use or disposal practices. (40 C.F.R. § 122.41(l)(4)(i).)
- 3. If the Discharger monitors any pollutant more frequently than required by this Order using test procedures approved under Part 136 or, in the case of sludge use or disposal, approved under Part 136 unless otherwise specified in Part 503, or as specified in this Order, the results of this monitoring shall be included in the calculation and reporting of the data submitted in the DMR or sludge reporting form specified by the Regional Water Board. (40 C.F.R. § 122.41(I)(4)(ii).)
- Calculations for all limitations, which require averaging of measurements, shall utilize an arithmetic mean unless otherwise specified in this Order. (40 C.F.R. § 122.41(I)(4)(iii).)

D. Compliance Schedules

Reports of compliance or noncompliance with, or any progress reports on, interim and final requirements contained in any compliance schedule of this Order, shall be submitted no later than 14 days following each schedule date. (40 C.F.R. § 122.41(I)(5).)

E. Twenty-Four Hour Reporting

1. The Discharger shall report any noncompliance that may endanger health or the environment. Any information shall be provided orally within 24 hours from the time the Discharger becomes aware of the circumstances. A written submission shall

Attachment D – Standard Provisions (Version 2006-1A)

also be provided within five (5) days of the time the Discharger becomes aware of the circumstances. The written submission shall contain a description of the noncompliance and its cause; the period of noncompliance, including exact dates and times, and if the noncompliance has not been corrected, the anticipated time it is expected to continue; and steps taken or planned to reduce, eliminate, and prevent reoccurrence of the noncompliance. (40 C.F.R. § 122.41(I)(6)(i).)

- 2. The following shall be included as information that must be reported within 24 hours under this paragraph (40 C.F.R. § 122.41(I)(6)(ii)):
 - a. Any unanticipated bypass that exceeds any effluent limitation in this Order. (40 C.F.R. § 122.41(I)(6)(ii)(A).)
 - b. Any upset that exceeds any effluent limitation in this Order. (40 C.F.R. § 122.41(l)(6)(ii)(B).)
- The Regional Water Board may waive the above-required written report under this provision on a case-by-case basis if an oral report has been received within 24 hours. (40 C.F.R. § 122.41(I)(6)(iii).)

F. Planned Changes

The Discharger shall give notice to the Regional Water Board as soon as possible of any planned physical alterations or additions to the permitted facility. Notice is required under this provision only when (40 C.F.R. § 122.41(I)(1)):

- The alteration or addition to a permitted facility may meet one of the criteria for determining whether a facility is a new source in section 122.29(b) (40 C.F.R. § 122.41(l)(1)(i)); or
- The alteration or addition could significantly change the nature or increase the quantity of pollutants discharged. This notification applies to pollutants that are not subject to effluent limitations in this Order. (40 C.F.R. § 122.41(l)(1)(ii).)
- 3. The alteration or addition results in a significant change in the Discharger's sludge use or disposal practices, and such alteration, addition, or change may justify the application of permit conditions that are different from or absent in the existing permit, including notification of additional use or disposal sites not reported during the permit application process or not reported pursuant to an approved land application plan. (40 C.F.R.§ 122.41(l)(1)(iii).)

G. Anticipated Noncompliance

The Discharger shall give advance notice to the Regional Water Board or State Water Board of any planned changes in the permitted facility or activity that may result in noncompliance with General Order requirements. (40 C.F.R. § 122.41(I)(2).)

Attachment D – Standard Provisions (Version 2006-1A)

H. Other Noncompliance

The Discharger shall report all instances of noncompliance not reported under Standard Provisions – Reporting V.C, V.D, and V.E above at the time monitoring reports are submitted. The reports shall contain the information listed in Standard Provision – Reporting V.E above. (40 C.F.R. § 122.41(I)(7).)

I. Other Information

When the Discharger becomes aware that it failed to submit any relevant facts in a permit application, or submitted incorrect information in a permit application or in any report to the Regional Water Board, State Water Board, or USEPA, the Discharger shall promptly submit such facts or information. (40 C.F.R. § 122.41(I)(8).)

VI. STANDARD PROVISIONS – ENFORCEMENT

A. The Regional Water Board is authorized to enforce the terms of this Order under several provisions of the Water Code, including, but not limited to, sections 13385, 13386, and 13387.

В.

VII. ADDITIONAL PROVISIONS – NOTIFICATION LEVELS

A. Publicly-Owned Treatment Works (POTWs)

All POTWs shall provide adequate notice to the Regional Water Board of the following (40 C.F.R. § 122.42(b)):

- 1. Any new introduction of pollutants into the POTW from an indirect discharger that would be subject to sections 301 or 306 of the CWA if it were directly discharging those pollutants (40 C.F.R. § 122.42(b)(1)); and
- 2. Any substantial change in the volume or character of pollutants being introduced into that POTW by a source introducing pollutants into the POTW at the time of adoption of this Order. (40 C.F.R. § 122.42(b)(2).)
- Adequate notice shall include information on the quality and quantity of effluent introduced into the POTW as well as any anticipated impact of the change on the quantity or quality of effluent to be discharged from the POTW. (40 C.F.R. § 122.42(b)(3).)

Attachment D – Standard Provisions (Version 2006-1A)

ATTACHMENT E - MONITORING AND REPORTING PROGRAM

Table of Contents

Ι.	General Monitoring Provisions							
II.	Monitoring Locations							
III.	Influent Monitoring Requirements 4							
	A. Monitoring Location INF-001 4							
IV.	Effluent Monitoring Requirements							
	A. Monitoring Location – EFF-001-San							
	В.	Monitoring Location – EFF-001A						
	C.	J =						
V.	Who	ble Effluent Toxicity Testing Requirements	8					
VI.	Lan	d Discharge Monitoring Requirements	. 11					
VII.	Rec	lamation Monitoring Requirements	11					
VIII	.Rec	eiving Water Monitoring Requirements	12					
		Regional Monitoring Program						
IX.		end for MRP Tables						
Х.	Othe	er Monitoring Requirements	. 13					
	Α.	Monitoring Location – Overflows and Bypasses (OV-1 thru OV-n)	13					
		Sludge Monitoring						
XI.		orting Requirements						
		General Monitoring and Reporting Requirements						
	В.	Self Monitoring Reports (SMRs)						
	С.	Discharge Monitoring Reports (DMRs)						
	D.	Other Reports	. 17					

Tables

Table E-1.	Test Methods and Minimum Levels for Pollutants with Reasonable Potential	3
Table E-2.	Monitoring Station Locations	4
Table E-3.	Influent Monitoring	4
Table E-4.	Effluent Monitoring – Monitoring Location EFF-001-San	5
	Effluent Monitoring – Monitoring Location EFF-001A	
Table E-6.	Effluent Monitoring – Monitoring Location EFF-002	7
Table E-7.	Overflows and Bypasses Monitoring Requirements	. 13
Table E-8.	Monitoring Periods and Reporting Schedule	. 15

Attachment E – MRP (Version 2006-1A)

ATTACHMENT E - MONITORING AND REPORTING PROGRAM (MRP)

NPDES regulations at 40 CFR 122.48 require that all NPDES permits specify monitoring and reporting requirements. Water Code sections 13267 and 13383 also authorize the Regional Water Quality Control Board (Regional Water Board) to require technical and monitoring reports. This MRP establishes monitoring and reporting requirements, which implement the federal and California regulations.

I. GENERAL MONITORING PROVISIONS

- A. The Discharger shall comply with the MRP for this Order as adopted by the Regional Water Board, and with all of the Self-Monitoring Program, Part A, adopted August 1993 (SMP). If any discrepancies exist between the MRP and SMP, the MRP prevails.
- B. Sampling is required during the entire year when discharging. All analyses shall be conducted using current USEPA methods, or that have been approved by the USEPA Regional Administrator pursuant to 40 CFR 136.4 and 40 CFR 136.5, or equivalent methods that are commercially and reasonably available, and that provide quantification of sampling parameters and constituents sufficient to evaluate compliance with applicable effluent limitations and to perform reasonable potential analysis. Equivalent methods must be more sensitive than those specified in 40 CFR 136, must be specified in the permit, and must be approved for use by the Executive Officer, following consultation with the State Water Quality Control Board's Quality Assurance Program.
- **C.** Sampling and analysis of additional constituents is required pursuant to Table 1 of the Regional Water Board's August 6, 2001 Letter entitled, *Requirement for Monitoring of Pollutants in Effluent and Receiving Water to Implement New Statewide Regulations and Policy* (Attachment G).
- D. Minimum Levels. For compliance and reasonable potential monitoring, analyses shall be conducted using the commercially available and reasonably achievable detection levels that are lower than applicable water quality objectives or criteria, or the effluent limitations, whichever is lower. The objective is to provide quantification of constituents sufficient to allow evaluation of observed concentrations with respect to the Minimum Levels (MLs) given below.

MLs are the concentrations at which the entire analytical system must give a recognizable signal and acceptable calibration point. The ML is the concentration in a sample that is equivalent to the concentration of the lowest calibration standard analyzed by a specific analytical procedure, assuming that all the method specified sample weights, volumes, and processing steps have been followed. All MLs are expressed as $\mu g/l$.

Table E-1 lists the test methods the Discharger may use for compliance and reasonable potential monitoring for the pollutants with effluent limitations.

Attachment E - MRP

Table E-1. Test Methods and Minimum Levels for Pollutants with Reasonable Potential

						Ту	pes of A	nalyti	cal Meth	ods ⁽¹⁾			
CTR #	Constituent						Minim	um Le	evels (µg/				
		GC	GCMS	LC	Color	FAA	GFAA	ICP	ICPMS	SPGFAA	HYDRIDE	CVAF	DCP
6	Copper					25	5	10	0.5	2			
7	Lead					20	5	5	0.5	2			
8	Mercury (2)											0.0005	
9	Nickel					50	5	20	1	5			
14	Cyanide				5								
16a	Dioxin-TEQ ⁽³⁾												
102	Aldrin	0.005											
103	alpha-BHC	0.01											
104	beta-BHC	0.005											
108	4,4-DDT	0.01											
109	4,4-DDE	0.05											
111	Dieldrin	0.01											
115	Endrin	0.01											
117	Heptachlor	0.01											
118	Heptachlor	0.01											
	Epoxide												
	Ammonia ⁽⁴⁾												
	Tributyltin ⁽⁵		0.005										

⁽¹⁾ Analytical Methods / Laboratory techniques are defined as follows:

Color = Colorimetric;

CVAF = Cold Vapor Atomic Fluorescence.

DCP = Direct Current Plasma

FAA = Furnace Atomic Absorption;

GC = Gas Chromatography

GCMS = Gas Chromatography Mass Spectroscopy

GFAA = Graphite Furnace Atomic Absorption;

ICP = Inductively Coupled Plasma

ICPMS = Inductively Coupled Plasma/Mass Spectrometry;

LC = Liquid Chromatography

SPGFAA = Stabilized Platform Graphite Furnace Atomic Absorption (i.e. EPA 200.9)

⁽²⁾ Mercury: Use ultra-clean sampling (USEPA 1669) to the maximum extent practicable, and ultra-clean analytical methods (USEPA 1631) for mercury monitoring. The Discharger may use alternative methods of analysis (such as USEPA 245), if the alternative method has an ML of 0.0005 µg/l or less.

⁽³⁾ Use USEPA Method 1613.

⁽⁴⁾ Ammonia-N measured by Ammonia Selective Electrode Method, Reference SM 4500-NH3 F (18th Edition) Minimum Detection Level 0.1 mg/l.

⁽⁵⁾ To determine tributyltin, the Discharger shall use GC-FPD, GC/MS or an USEPA approved method; the method shall be capable of speciating organotins and detecting concentrations at low limits on the order of 5 ng/l. Alternative methods of analysis must be approved by the Executive Officer.

II. MONITORING LOCATIONS

The Discharger shall establish the following monitoring locations to demonstrate compliance with the effluent limitations, discharge specifications, and other requirements in this Order:

Attachment E - MRP

Type of Sampling Location	Monitoring Location Name	Monitoring Location Description
Influent Station INF-001-San		Formerly Sampling Station A-001, a point (37°, 38', 12" N and 122°, 23', 4" W) in the Sanitary Plant treatment facilities upstream of the primary sedimentation basins at which all waste tributary to the treatment system is present, and preceding any phase of treatment.
Plant Effluent Station	EFF-001-San	Formerly Sampling Station E-001, at any point (37°, 38', 13" N and 122°, 23', 1" W) in the Sanitary Plant after disinfection and prior to combining with effluent from the SFIA Industrial Plant in the pumping station (the combined forcemain-outfall).
Plant Effluent Station	EFF-001A	A new monitoring location, at a point (37°, 38', 15" N and 122°, 23', 3" W) after treated effluent from the Sanitary Plant and Industrial Plant are combined in the SFIA Mel Long Treatment Plant pumping station prior to discharge into the North Bayside System Unit (NBSU).
Plant Effluent Station	EFF-002	Formerly Sampling Station E-002, at any point in the NBSU combined outfall after dechlorination between the point of discharge into San Francisco Bay and the point at which all waste tributary to the NBSU combined outfall is present.

Table E-2. Monitoring Station Locations

III. INFLUENT MONITORING REQUIREMENTS

A. Monitoring Location INF-001

1. The Discharger shall monitor influent to the facility at INF-001-San as follows.

Table E-3. Influent Monitoring

Parameter	Units	Minimum Sampling Frequency 24 hour composite ⁽²⁾	Required Analytical Test Method				
Conventional Pollutants							
Flow rate ⁽¹⁾	MGD	Cont/Daily	meter				
Carbonaceous Biochemical Oxygen Demand (5-day @ 20 Deg. C) (CBOD ₅)	mg/l	3/Week	(3)				
Total Suspended Solids (TSS)	mg/l	3/Week	(3)				

⁽¹⁾ Monitoring Reports shall include the following information:

Daily: Total Daily Flow Volume (MG)

Daily: Daily Average Flow (MGD)

Monthly: Monthly Average Flow (MGD)

Monthly: Maximum Daily Flow (MGD)

Monthly: Minimum Daily Flow (MGD)

Monthly: Total Flow Volume (MG)

⁽²⁾ Composite samples of influent shall be collected on varying days selected at random and shall not include any plant recirculation or other side stream waste. Deviation from this must be approved by the Executive Officer.

⁽³⁾ Pollutants shall be analyzed using the analytical methods described in 40 CFR Part 136.

Attachment E - MRP

IV. EFFLUENT MONITORING REQUIREMENTS

A. Monitoring Location – EFF-001-San

1. The Discharger shall monitor treated effluent from the facility at EFF-001 as follows:

Table E-4. Effluent Monitoring – Monitoring Location EFF-001-San

		Minimum S	Required		
Parameter	Units	Continuous	24 hour composite	Grab	Analytical Test Method
Flow ⁽²⁾	MGD	Cont/D			meter
CBOD ₅ ⁽³⁾	mg/l, kg/day		3/Week		(1)
TSS ⁽³⁾	mg/l, kg/day		3/Week		(1)
Oil and Grease ⁽⁴⁾	mg/l			2/Month	(1)
pH ⁽⁵⁾	s.u.			3/Week	(1)
Visual Observations ⁽⁶⁾				Daily	

⁽¹⁾ Pollutants shall be analyzed using the analytical methods described in 40 CFR Part 136.

⁽²⁾ Flows shall be monitored continuously and the following shall be reported in monthly self-monitoring reports:

- a. Daily Average Flow (MGD)
- b. Total Daily Flow Volume (MG)
- c. Monthly Average Flow (MGD)
- d. MonthlyTotal Flow Volume (MG)
- e. Average daily maximum and average daily minimum flow rates (MGD) in each month.
- $^{(3)}$ The percent removal for CBOD₅ and TSS shall be reported for each calendar month.
- (4) Each oil and grease sampling event shall consist of a composite sample comprised of three grab samples taken at equal intervals during the sampling date, with each grab sample being collected in a glass container. Each glass container used for sample collection or mixing shall be thoroughly rinsed with solvent rinsings as soon as possible after use, and the solvent rinsings shall be added to the composite sample for extraction and analysis.
- ⁽⁵⁾ If pH is monitored continuously, the minimum and maximum pH values for each day shall be reported in monthly selfmonitoring reports.
- ⁽⁶⁾ In conducting the effluent sampling, visual observations shall be made. A log shall be kept of the effluent conditions. Attention shall be given to:
 - a. The presence or absence of floating or suspended material of waste origin, including oil, grease, algae, and other macroscopic particulate matter,
 - b. Odor: Presence or absence, characterization, source, distance of travel.
 - Notes on effluent conditions shall be summarized in the monitoring report.

B. Monitoring Location – EFF-001A

1. The Discharger shall monitor effluent at EFF-001A as follows.

Attachment E - MRP



Table E-5. Effluent Monitoring – Monitoring Location EFF-001A

		Minimum S	Required		
Parameter	Units	Continuous	24-hour composite	Grab	Analytical Test Method
Flow ⁽²⁾	MGD	Cont/D			meter
Temperature	°C			3/Week	(1)
Dissolved Oxygen	mg/l			3/Week	(1)
pH ⁽³⁾	s.u.			3/Week	(1)
Fecal Coliform Bacteria	MPN/100 ml			2/Week	(1)
Enterococci Bacteria ⁽⁴⁾	colonies/100 ml			Monthly	(1)
Acute Toxicity ⁽⁵⁾	% survival	Cont/D			(1)
Chronic Toxicity ⁽⁶⁾	TUc		2/Year		(1)
Copper	μg/l		Monthly		(1)
Lead	μg/l		Monthly		(1)
Mercury ⁽⁷⁾	µg/l, kg/mo			Monthly	(1)
Nickel	μg/l		Monthly		(1)
Dioxin-TEQ ⁽⁸⁾	μg/l			2/Year	(1)
Aldrin	μg/l			2/Year	(1)
Alpha-BHC	μg/l			2/Year	(1)
Beta-BHC	μg/l			2/Year	(1)
4,4-DDT	μg/l			2/Year	(1)
4,4-DDE	μg/l			2/Year	(1)
Dieldrin	μg/l			2/Year	(1)
Endrin	μg/l			2/Year	(1)
Heptachlor	μg/l			2/Year	(1)
Heptachlor Epoxide	μg/l			2/Year	(1)
Ammonia	mg/l			Monthly	(1)
Tributyltin ⁽⁹⁾	μg/l	ľ		2/Year	(1)
CTR Priority Pollutants ⁽¹⁰⁾	µg/l	1/Year and in accordance with the August 6, 2001 Letter		(1)	
Visual Observations ⁽¹¹⁾				Daily	

(1) Pollutants shall be analyzed using the analytical methods described in 40 CFR Part 136. For priority pollutants, the methods must meet the lowest minimum levels (MLs) specified in Attachment 4 of the SIP. Where no methods are specified for a given pollutant, the methods must be approved by this Regional Water Board or the State Board.

(2) Flows shall be monitored continuously and the following shall be reported in monthly self-monitoring reports:

a. Daily Average Flow (MGD)b. Total Daily Flow Volume (MG)

Monthly Average Flow (MGD) c.

Monthly Total Flow Volume (MG) d.

e. Average daily maximum and average daily minimum flow rates (MGD) in each month.

(3) If pH is monitored continuously, the minimum and maximum pH values for each day shall be reported in monthly selfmonitoring reports.

(4) The Discharger shall monitor for enterococci using USEPA's Membrane Filter Test Method 1600, or an EPA approved method such as Enterolert.

Attachment E - MRP

CITY AND COUNTY OF SAN FRANCISCO SAN FRANCISCO INTERNATIONAL AIRPORT, MEL LEONG TREATMENT PLANT SANITARY PLANT REVISED TENTATIVE ORDER

- ⁽⁵⁾ Acute bioassay tests shall be performed in accordance with Section V.A of this MRP. A combination of prechlorinated effluent flows from EFF-001-SAN and EFF-001-IND is to be used for the test. The flows are to be mixed in proportion to the actual flow of the two plants.
- ⁽⁶⁾ Critical Life Stage Toxicity Test shall be performed and reported in accordance with the Chronic Toxicity Requirements specified in Sections V.B of the MRP.
- (7) Mercury: The Discharger may, at its option, sample effluent mercury either as grab or as 24-hour composite samples. The discharger shall use ultra-clean sampling (USEPA 1669) to the maximum extent practicable and ultra-clean analytical methods (USEPA 1631) for mercury monitoring. The Discharger may only use alternative methods if the method has an ML of 0.5 ng/l or less, and approval is obtained from the Executive Officer prior to conducting the monitoring.
- ⁽⁸⁾ Dioxin-TEQ analyzed by USEPA Method 1613 using ½ USEPA specified MLs.
- ⁽⁹⁾ To determine tributyltin, the Discharger shall use GC-FPD, GC/MS or an USEPA approved method; the method shall be capable of speciating organotins and detecting concentrations at low limits on the order of 5 ng/l. Alternative methods of analysis must be approved by the Executive Officer.
- ⁽¹⁰⁾ Those pollutants identified as Compound Nos. 1 126 by the California Toxics Rule at 40 CFR 131.38 (b)(1).
- ⁽¹¹⁾ In conducting the effluent sampling, visual observations shall be made. A log shall be kept of the effluent conditions. Attention shall be given to:
 - a. The presence or absence of floating or suspended material of waste origin, including oil, grease, algae, and other macroscopic particulate matter,
 - b. Odor: Presence or absence, characterization, source, distance of travel. Notes on effluent conditions shall be summarized in the monitoring report.
 - The Discharger may use the data generated in accordance with the monitoring requirements in Section IV.B.1 above to determine compliance with the water quality-based effluent limitations for the Industrial Plant.

C. Monitoring Location – EFF-002

1. The Discharger shall monitor treated effluent from the facility at EFF-002 as follows:

Table E-6. Effluent Monitoring – Monitoring Location EFF-002

		Minimum S	ampling Fr	Required		
Parameter	Units	Continuous	24-hour composite	Grab	Analytical Test Method	
Chlorine, Total Residual	mg/l, kg/day	Or, by grab every 2 hours			(1)	
Visual Observations ⁽²⁾				Daily		
Cyanide ⁽³⁾	μg/l			Monthly	(1)	

⁽¹⁾ All disinfection process monitoring shall be conducted on the combined NBSU flow, as the dechlorination occurs on this particular flow. During all times when chlorination is used for disinfection of the effluent, effluent chlorine residual concentrations shall be monitored continuously, or by grab samples taken every 2 hours. Grab samples may be taken by hand or by automated means using in-line equipment such as three-way valves and chlorine residual analyzers. Chlorine residual concentrations shall be monitored and reported for sampling points both prior to and following dechlorination. Chlorine dosage (kg/day) shall be recorded on a daily basis and dechlorination chemical dosage and/or residual (if desired to demonstrate chlorine exceedances are false positives).

Total Residual Chlorine Detection Levels: Discharger shall use a method for analysis of TRC that is identified as approved by USEPA for analysis of wastewaters at 40 CFR Part 136. The method of analysis shall achieve a method detection limit (MDL) at least as low as that achieved by the Amperometric Titration Method (4500-CI D from *Standard Methods for Examination of Water and Wastewater*, Edition 20).

(2) In conducting the effluent sampling, visual observations shall be made. A log shall be kept of the effluent conditions. Attention shall be given to:

Attachment E - MRP

- a. The presence or absence of floating or suspended material of waste origin, including oil, grease, algae, and other macroscopic particulate matter,
- b. Odor: Presence or absence, characterization, source, distance of travel.

Notes on effluent conditions shall be summarized in the monitoring report.

- ⁽³⁾ The Discharger may analyze for cyanide as Weak Acid Dissociable Cyanide using protocols specified in Standard Methods Part 4500-CN-I, USEPA Method OI 1677, or an equivalent alternative as specified in the latest edition of Standard Methods for Analysis of Water and Wastewater. Alternative methods of analysis must be approved by the Executive Officer.
 - The Discharger may use the data generated in accordance with the monitoring requirements in Section IV.C.1 above to determine compliance with the water guality-based effluent limitations for the Industrial Plant.

V. WHOLE EFFLUENT TOXICITY TESTING REQUIREMENTS

The Discharger shall monitor acute and chronic toxicity at EFF-001-SAN (prior to chlorination) as follows:

A. Whole Effluent Acute Toxicity

- 1. Compliance with the acute toxicity effluent limitations of this Order shall be evaluated by measuring survival of test organisms exposed to 96-hour continuous flow-through bioassays.
- 2. Test organisms shall be the fathead minnow (*Pimephales promelas*) unless specified otherwise in writing by the Executive Officer.
- All bioassays shall be performed according to the most up-to-date protocols in 40 CFR Part 136, currently in "Methods for Measuring the Acute Toxicity of Effluents and Receiving Water to Freshwater and Marine Organisms,"5th Edition.
- 4. The Discharger is authorized to adjust the effluent pH to below 6.6 in order to suppress the level of unionized (free) ammonia. This adjustment shall be achieved by continuously monitoring test tank pH and automatic addition of 1.0 normal hydrochloric acid as needed, using a combination of continuous pH-sensor/analyzer and pump. If other specific identifiable substances in the discharge can be demonstrated by the Discharger as being rapidly rendered harmless upon discharge to the receiving water, compliance with the acute toxicity limit may be determined after the test samples are adjusted to remove the influence of those substances. Written approval from the Executive Officer must be obtained to authorize such an adjustment.
- 5. Monitoring of the bioassay water shall include, on a daily basis, the following parameters: pH, dissolved oxygen, ammonia (if toxicity is observed), temperature, hardness, and alkalinity. These results shall be reported. If the fish survival rate in the effluent is less than 70 percent or if the control fish survival rate is less than 90 percent, the bioassay test shall be restarted with new batches of fish and shall continue back to back until compliance is demonstrated.

Attachment E - MRP

B. Whole Effluent Chronic Toxicity

- 1. Chronic Toxicity Monitoring Requirements
 - a. Sampling. The Discharger shall collect 24-hour composite samples of the effluent at the compliance point station specified in a table above, for critical life stage toxicity testing as indicated below. For toxicity tests requiring renewals, 24-hour composite samples collected on consecutive days are required.
 - b. *Test Species. Strongylocentrotus purpuratus* and *Dendraster excentricus.* The Executive Officer may change to another test species if data suggest that another test species is more sensitive to the discharge.
 - c. Methodology. Sample collection, handling and preservation shall be in accordance with USEPA protocols. In addition, bioassays shall be conducted in compliance with the most recently promulgated test methods, as shown in **Appendix E-1**. These are "Short-Term Methods for Estimating the Chronic Toxicity of Effluents and Receiving Waters to Marine and Estuarine Organisms," currently third edition (EPA-821-R-02-014), and "Short-term Methods for Estimating the Chronic Toxicity of Effluents Toxicity of Effluents and Receiving Waters to Freshwater Organisms," currently fourth Edition (EPA-821-R-02-013), with exceptions granted the Discharger by the Executive Officer and the Environmental Laboratory Accreditation Program (ELAP).
 - d. *Dilution Series.* The Discharger shall conduct tests at 40%, 20%, 10%, 5%, and 2%. The "%" represents percent effluent as discharged. The Discharger may use a buffer only after obtaining written approval from the Executive Officer.
- 2. Chronic Toxicity Reporting Requirements
 - a. *Routine Reporting.* Toxicity test results for the current reporting period shall include, at a minimum, for each test:
 - (1) Sample date(s)
 - (2) Test initiation date
 - (3) Test species
 - (4) End point values for each dilution (e.g., number of young, growth rate, percent survival)
 - (5) NOEC value(s) in percent effluent
 - (6) IC15, IC25, IC40, and IC50 values (or EC15, EC25 ... etc.) as percent effluent

Attachment E – MRP

- (7) TUc values (100/NOEC, 100/IC25, or 100/EC25)
- (8) Mean percent mortality (±s.d.) after 96 hours in 100% effluent (if applicable)
- (9) NOEC and LOEC values for reference toxicant test(s)
- (10) IC50 or EC50 value(s) for reference toxicant test(s)
- (11) Available water quality measurements for each test (pH, D.O., temperature, conductivity, hardness, salinity, ammonia)
- b. Compliance Summary. The results of the chronic toxicity testing shall be provided in the self-monitoring report and shall include a summary table of chronic toxicity data from at least eleven of the most recent samples. The information in the table shall include items listed above under 2.a, specifically item numbers (1), (3), (5), (6) (IC25 or EC25), (7), and (8).
- 3. Chronic Toxicity Reduction Evaluation (TRE)
 - a. *Prepare Generic TRE Work Plan.* To be ready to respond to toxicity events, the Discharger shall prepare a generic TRE work plan within 90 days of the effective date of this Order. The Discharger shall review and update the work plan as necessary to remain current and applicable to the discharge and discharge facilities.
 - b. Submit Specific TRE Work Plan. Within 30 days of exceeding either trigger for accelerated monitoring, the Discharge shall submit to the Regional Water Board a TRE work plan, which should be the generic work plan revised as appropriate for this toxicity event after consideration of available discharge data.
 - c. *Initiate TRE*. Within 30 days of the date of completion of the accelerated monitoring tests observed to exceed either trigger, the Discharger shall initiate a TRE in accordance with a TRE work plan that incorporates any and all comments from the Executive Officer.
 - d. The TRE shall be specific to the discharge and be prepared in accordance with current technical guidance and reference materials, including USEPA guidance materials. The TRE shall be conducted as a tiered evaluation process, such as summarized below:
 - i. Tier 1 consists of basic data collection (routine and accelerated monitoring).
 - ii. Tier 2 consists of evaluation of optimization of the treatment process, including operation practices and in-plant process chemicals.
 - iii. Tier 3 consists of a toxicity identification evaluation (TIE).

Attachment E - MRP

- iv. Tier 4 consists of evaluation of options for additional effluent treatment processes.
- v. Tier 5 consists of evaluation of options for modifications of in-plant treatment processes.
- vi. Tier 6 consists of implementation of selected toxicity control measures, and follow-up monitoring and confirmation of implementation success.
- e. The TRE may be ended at any stage if monitoring finds there is no longer consistent toxicity (complying with requirements of Section IV.B.3 of this Order).
- f. The objective of the TIE shall be to identify the substance or combination of substances causing the observed toxicity. All reasonable efforts using currently available TIE methodologies shall be employed.
- g. As toxic substances are identified or characterized, the Discharger shall continue the TRE by determining the source(s) and evaluating alternative strategies for reducing or eliminating the substances from the discharge. All reasonable steps shall be taken to reduce toxicity to levels consistent with chronic toxicity evaluation parameters.
- h. Many recommended TRE elements parallel required or recommended efforts of source control, pollution prevention and storm water control programs. TRE efforts should be coordinated with such efforts. To prevent duplication of efforts, evidence of complying with requirements or recommended efforts of such programs may be acceptable to comply with TRE requirements.
- i. The Regional Water Board recognizes that chronic toxicity may be episodic and identification of causes of and reduction of sources of chronic toxicity may not be successful in all cases. Consideration of enforcement action by the Regional Water Board will be based in part on the Discharger's actions and efforts to identify and control or reduce sources of consistent toxicity.

C. Use of Monitoring Data

The discharger may use the data generated in accordance with the monitoring requirements in Sections V.A and V.B above to determine compliance with the water quality-based effluent limitations for the Industrial Plant.

VI. LAND DISCHARGE MONITORING REQUIREMENTS

Not Applicable

VII. RECLAMATION MONITORING REQUIREMENTS

Not Applicable

Attachment E - MRP

VIII. RECEIVING WATER MONITORING REQUIREMENTS

A. Regional Monitoring Program

- The Discharger shall continue to participate in the Regional Monitoring Program, which involves collection of data on pollutants and toxicity in water, sediment and biota of the Estuary. The Discharger's participation and support of the RMP is used in consideration of the level of receiving water monitoring required by this Order.
- 2. With each annual self-monitoring report, the Discharger shall document how it complies with Receiving Water Limitations. This may include discharge characteristics (e.g. mass balance with effluent data and closest RMP station), receiving water data, or a combination of both.

IX. LEGEND FOR MRP TABLES

Types of Samples

C-24 = composite sample, 24 hours (includes continuous sampling, such as for flows) C-X = composite sample, X hours Grab = grab sample Frequency of Sampling Cont. = Continuous Cont/D = Continuous monitoring & daily reporting

- Q = once each calendar quarter (at about three month intervals)
- 2/week = twice a week
- 3/week = three times a week
- 2/month = twice a month
- 1/Y = once each calendar year
- 2/Y = twice each calendar year (at about 6 months intervals, once during dry season, once during wet season)

Parameter and Unit Abbreviations

BOD	=	Biochemical Oxygen Demand
D.O.	=	Dissolved Oxygen
Est V	=	Estimated Volume (gallons)
Metals	=	multiple metals; See SMP Section VI.G.
PAHs	=	Polycyclic Aromatic Hydrocarbons; See SMP Section VI.H.
TSS	=	Total Suspended Solids
MGD	=	million gallons per day
mg/l	=	milligrams per liter
ml/l-hr	=	milliliters per liter, per hour
µg/l	=	micrograms per liter
µmhos/cm	=	micromhos per centimeter
kg/d	=	kilograms per day
kg/mo	=	kilograms per month
MPN/100 ml	=	Most Probable Number per 100 milliliters

Attachment E - MRP

X. OTHER MONITORING REQUIREMENTS

A. Monitoring Location – Overflows and Bypasses (OV-1 thru OV-n)

1. The Discharger shall monitor bypasses and sewer overflows and report the estimated volume of each overflow or bypass event, the duration of the event, and the corrective action measures taken.

Parameter	Units	Sample Type	Minimum Sampling Frequency	Required Analytical Test Method
Flow and Total Volume	MGD	Continuous	1/Day	(1)
CBOD ₅	mg/l; kg/day	Grab	1/Day	(1)
TSS	mg/l; kg/day	Grab	1/Day	(1)
Enterococci Bacteria	Colonies/100ml	Grab	1/Day	(1)
Fecal Coliform Bacteria	MPN/100 ml	Grab	1/Day	(1)
Total Coliform	MPN/100 ml	Grab	1/Day	(1)
Standard Observations		Observation	Each Occurrence	

Table E-7. Overflows and Bypasses Monitoring Requirements

(1) Pollutants shall be analyzed using the analytical methods described in 40 CFR Part 136.

B. Sludge Monitoring

The Discharger shall adhere to sludge monitoring requirements required by 40 CFR Part 503.

XI. REPORTING REQUIREMENTS

A. General Monitoring and Reporting Requirements

1. The Discharger shall comply with all Standard Provisions (Attachment D) related to monitoring, reporting, and recordkeeping.

B. Modifications to Part A of Self-Monitoring Program (Attachment G)

- 1. If any discrepancies exist between SMP Part A, August 1993 (**Attachment G**) and this MRP, this MRP prevails.
- 2. Sections C.3. and C.5 are satisfied by participation in the Regional Monitoring Program.
- 3. Modify Section F.4 as follows:

Attachment E - MRP

Self-Monitoring Reports

For each calendar month, a self-monitoring report (SMR) shall be submitted to the Regional Water Board in accordance with the requirements listed in Self-Monitoring Program, Part A. The purpose of the report is to document treatment performance, effluent quality and compliance with waste discharge requirements prescribed by this Order, as demonstrated by the monitoring program data and the Discharger's operation practices.

[And add at the end of Section F.4 the following:]

- g. If the Discharger wishes to invalidate any measurement, the letter of transmittal will include a formal request to invalidate the measurement; the original measurement in question, the reason for invalidating the measurement, all relevant documentation that supports the invalidation (e.g., laboratory sheet, log entry, test results, etc.), and discussion of the corrective actions taken or planned (with a time schedule for completion), to prevent recurrence of the sampling or measurement problem. The invalidation of a measurement requires the approval of Water Board staff and will be based solely on the documentation submitted at that time.
- h. Reporting Data in Electronic Format

The Discharger has the option to submit all monitoring results in an electronic reporting format approved by the Executive Officer. If the Discharger chooses to submit SMRs electronically, the following shall apply:

- Reporting Method: The Discharger shall submit SMRs electronically via the process approved by the Executive Officer in a letter dated December 17, 1999, Official Implementation of Electronic Reporting System (ERS) and in the Progress Report letter dated December 17, 2000, or in a subsequently approved format that the Permit has been modified to include.
- 2) Monthly or Quarterly Reporting Requirements: For each reporting period (monthly or quarterly as specified in SMP Part B), an electronic SMR shall be submitted to the Regional Water Board in accordance with Section F.4.a-g. above. However, until USEPA approves the electronic signature or other signature technologies, Dischargers that are using the ERS must submit a hard copy of the original transmittal letter, an ERS printout of the data sheet, a violation report, and a receipt of the electronic transmittal.
- 3) Annual Reporting Requirements: Dischargers who have submitted data using the ERS for at least one calendar year are exempt from submitting an annual report electronically, but a hard copy of the annual report shall be submitted according to Section F.5 below.

Attachment E - MRP

C. Self Monitoring Reports (SMRs)

- At any time during the term of this Order, the State or Regional Water Board may notify the Discharger to electronically submit Self-Monitoring Reports (SMRs) using the State Water Board's California Integrated Water Quality System (CIWQS) Program Web site (http://www.waterboards.ca.gov/ciwqs/index.html). Until such notification is given, the Discharger shall submit hard copy SMRs. The CIWQS Web site will provide additional directions for SMR submittal in the event there will be service interruption for electronic submittal.
- 2. The Discharger shall submit monthly Self-Monitoring Reports including the results of all required monitoring using USEPA approved test methods or other test methods specified in this Order for each calendar month. Monthly SMRs shall be due on the 30th day following the end of each calendar month, covering samples collected during that calendar month; Annual Reports shall be due on February 1 following each calendar year.
- 3. Monitoring periods and reporting for all required monitoring shall be completed according to the following schedule:

Sampling Frequency	Monitoring Period Begins On	Monitoring Period
Continuous	Day after permit effective date	All
		Hourly
1/Day	Day after permit effective date	Midnight through 11:59 PM or any 24-hour period that reasonably represents a calendar day for purposes of sampling.
X/Week Sunday following permit effective date or on permit effective date if on a Sunday		Sunday through Saturday
1/Month	First day of calendar month following permit effective date or on permit effective date if that date is first day of the month	1 st day of calendar month through last day of calendar month
1/Quarter	Closest of January 1, April 1, July 1, or October 1 following (or on) permit effective date	January 1 through March 31 April 1 through June 30 July 1 through September 30 October 1 through December 31
2/Year	Closest of January 1 or July 1 following (or on) permit effective date	January 1 through June 30 July 1 through December 31
1/Year	January 1 following (or on) permit effective date	January 1 through December 31
Per Discharge Event	Anytime during the discharge event or as soon as possible after aware of the event	At a time when sampling can characterize the discharge event

Table E-8. Monitoring Periods and Reporting Schedule

Attachment E – MRP

 Reporting Protocols. The Discharger shall report with each sample result the applicable Reporting Level (RL) and the current Method Detection Limit (MDL), as determined by the procedure in 40 CFR Part 136.

The Discharger shall report the results of analytical determinations for the presence of chemical constituents in a sample using the following reporting protocols:

- a. Sample results greater than or equal to the RL shall be reported as measured by the laboratory (i.e., the measured chemical concentration in the sample).
- b. Sample results less than the RL, but greater than or equal to the laboratory's MDL, shall be reported as "Detected, but Not Quantified," or DNQ. The estimated chemical concentration of the sample shall also be reported.

For the purposes of data collection, the laboratory shall write the estimated chemical concentration next to DNQ as well as the words "Estimated Concentration" (may be shortened to "Est. Conc."). The laboratory may, if such information is available, include numerical estimates of the data quality for the reported result. Numerical estimates of data quality may be percent accuracy (<u>+</u> a percentage of the reported value), numerical ranges (low to high), or any other means considered appropriate by the laboratory.

- c. Sample results less than the laboratory's MDL shall be reported as "Not Detected," or ND.
- d. Dischargers are to instruct laboratories to establish calibration standards so that the ML value (or its equivalent if there is differential treatment of samples relative to calibration standards) is the lowest calibration standard. At no time is the Discharger to use analytical data derived from *extrapolation* beyond the lowest point of the calibration curve.
- 5. The Discharger shall submit SMRs in accordance with the following requirements:
 - a. The Discharger shall arrange all reported data in a tabular format. The data shall be summarized to clearly illustrate whether the facility is operating in compliance with interim and/or final effluent limitations. The Discharger is not required to duplicate the submittal of data that is entered in a tabular format within CIWQS. When electronic submittal of data is required and CIWQS does not provide for entry into a tabular format within the system, the Discharger shall electronically submit the data in a tabular format as an attachment.
 - b. The Discharger shall attach a cover letter to the SMR. The information contained in the cover letter shall clearly identify violations of the WDRs; discuss corrective actions taken or planned; and the proposed time schedule for corrective actions. Identified violations must include a description of the requirement that was violated and a description of the violation.

Attachment E - MRP

c. SMRs must be submitted to the Regional Water Board, signed and certified as required by the Standard Provisions (Attachment D), to the address listed below:

Executive Officer California Regional Water Quality Control Board San Francisco Bay Region 1515 Clay Street, Suite 1400 Oakland, CA 94612 ATTN: NPDES Wastewater Division

D. Discharge Monitoring Reports (DMRs)

- As described in Section X.B.1 above, at any time during the term of this Order, the State or Regional Water Board may notify the Discharger to electronically submit SMRs that will satisfy federal requirements for submittal of Discharge Monitoring Reports (DMRs). Until such notification is given, the Discharger shall submit DMRs in accordance with the requirements described below.
- DMRs must be signed and certified as required by the standard provisions (Attachment D). The Discharge shall submit the original DMR and one copy of the DMR to the address listed below:

Standard Mail	FedEx/UPS/Other Private Carriers
State Water Resources Control Board	State Water Resources Control Board
Division of Water Quality	Division of Water Quality
c/o DMR Processing Center	c/o DMR Processing Center
PO Box 100	1001 I Street, 15th Floor
Sacramento, CA 95812-1000	Sacramento, CA 95814

 All discharge monitoring results must be reported on the official USEPA pre-printed DMR forms (EPA Form 3320-1). Forms that are self-generated or modified cannot be accepted.

E. Other Reports

. **Annual Reports.** By February 1st of each year, the Discharger shall submit an annual report to the Regional Water Board covering the previous calendar year. The report shall contain the items described in Standard Provisions and Reporting Requirements, and SMP Part A, August 1993 (**Attachment G**).

Attachment E - MRP

APPENDIX E-1 CHRONIC TOXICITY DEFINITION OF TERMS AND SCREENING PHASE REQUIREMENTS

I. Definition of Terms

- A. <u>No observed effect level</u> (NOEL) for compliance determination is equal to IC₂₅ or EC₂₅. If the IC₂₅ or EC₂₅ cannot be statistically determined, the NOEL shall be equal to the NOEC derived using hypothesis testing.
- B. <u>Effective concentration</u> (EC) is a point estimate of the toxicant concentration that would cause an adverse effect on a quantal, "all or nothing," response (such as death, immobilization, or serious incapacitation) in a given percent of the test organisms. If the effect is death or immobility, the term lethal concentration (LC) may be used. EC values may be calculated using point estimation techniques such as probit, logit, and Spearman-Karber. EC₂₅ is the concentration of toxicant (in percent effluent) that causes a response in 25 percent of the test organisms.
- C. <u>Inhibition concentration</u> (IC) is a point estimate of the toxicant concentration that would cause a given percent reduction in a nonlethal, nonquantal biological measurement, such as growth. For example, an IC₂₅ is the estimated concentration of toxicant that would cause a 25 percent reduction in average young per female or growth. IC values may be calculated using a linear interpolation method such as USEPA's Bootstrap Procedure.
- D. <u>No observed effect concentration</u> (NOEC) is the highest tested concentration of an effluent or a toxicant at which no adverse effects are observed on the aquatic test organisms at a specific time of observation. It is determined using hypothesis testing.

II. Chronic Toxicity Screening Phase Requirements

- A. The Discharger shall perform screening phase monitoring:
 - 1. Subsequent to any significant change in the nature of the effluent discharged through changes in sources or treatment, except those changes resulting from reductions in pollutant concentrations attributable to source control efforts, or
 - 2. Prior to permit reissuance. Screening phase monitoring data shall be included in the NPDES permit application for reissuance. The information shall be as recent as possible, but may be based on screening phase monitoring conducted within 5 years before the permit expiration date.
- B. Design of the screening phase shall, at a minimum, consist of the following elements:
 - 1. Use of test species specified in **Appendix E-2**, attached, and use of the protocols referenced in those tables, or as approved by the Executive Officer.
 - 2. Two stages:

Attachment E – MRP

- a. <u>Stage 1</u> shall consist of a minimum of one battery of tests conducted concurrently. Selection of the type of test species and minimum number of tests shall be based on **Appendix E-2** (attached).
- b. <u>Stage 2</u> shall consist of a minimum of two test batteries conducted at a monthly frequency using the three most sensitive species based on the Stage 1 test results and as approved by the Executive Officer.
- 3. Appropriate controls.
- 4. Concurrent reference toxicant tests.
- 5. Dilution series 100%, 50%, 25%, 10%, 5%, 0%, where "%" is percent effluent as discharged, or as otherwise approved the Executive Officer.
- C. The Discharger shall submit a screening phase proposal acceptable to the Executive Officer. The proposal shall address each of the elements listed above. If within 30 days, the Executive Officer does not comment, the Discharge shall commence with screening phase monitoring.

Attachment E - MRP

APPENDIX E-2 SUMMARY OF TOXICITY TEST SPECIES REQUIREMENTS

Species	(Scientific Name)	Effect	Test Duration	Reference
Alga	(Skeletonema costatum) (Thalassiosira pseudonana)	Growth rate	4 days	1
Red alga	(Champia parvula)	Number of cystocarps	7–9 days	3
Giant kelp	(Macrocystis pyrifera)	Percent germination; germ tube length	48 hours	2
Abalone	(Haliotis rufescens)	Abnormal shell development	48 hours	2
Oyster Mussel	(Crassostrea gigas) (Mytilus edulis)	Abnormal shell development; percent survival	48 hours	2
Echinoderms - Urchins Sand dollar	(Strongylocentrotus purpuratus, S. franciscanus) (Dendraster excentricus)	Percent fertilization	1 hour	2
Shrimp	(Mysidopsis bahia)	Percent survival; growth	7 days	3
Shrimp (Holmesimysis costata) Percent survival; growth 7 days		2		
Topsmelt	(Atherinops affinis)	Percent survival; growth	7 days	2
Silversides	(Menidia beryllina)	Larval growth rate; percent survival	7 days	3

Critical Life Stage Toxicity Tests for Estuarine Waters

Toxicity Test References:

1. American Society for Testing Materials (ASTM). 1990. Standard Guide for Conducting Static 96-Hour Toxicity Tests with Microalgae. Procedure E 1218-90. ASTM, Philadelphia, PA.

- 2. Short-term Methods for Estimating the Chronic Toxicity of Effluent and Receiving Waters to West Coast Marine and Estuarine Organisms. EPA/600/R-95/136. August 1995.
- Short-term Methods for Estimating the Chronic Toxicity of Effluent and Receiving Waters to Marine and Estuarine Organisms. EPA/600/4-90/003. July 1994.

Attachment E – MRP

Species	(Scientific Name)	Effect	Test Duration	Reference
Fathead minnow	(Pimephales promelas)	Survival; growth rate	7 days	4
Water flea	(Ceriodaphnia dubia)	Survival; number of young	7 days	4
Alga	(Selenastrum capricornutum)	Cell division rate	4 days	4

Critical Life Stage Toxicity Tests for Fresh Waters

Toxicity Test Reference:

4. Short-term Methods for Estimating the Chronic Toxicity of Effluents and Receiving Waters to Freshwater Organisms, third edition. EPA/600/4-91/002. July 1994.

Toxicity Test Requirements for Stage One Screening Phase

	Receiving Water Characteristics			
Requirements	Discharges to Coast	Discharges to San Francisco Bay ^[2]		
	Ocean	Marine/Estuarine	Freshwater	
	1 plant	1 plant	1 plant	
Taxonomic diversity	1 invertebrate	1 invertebrate	1 invertebrate	
	1 fish	1 fish	1 fish	
Number of tests of each salinity				
type: Freshwater ^[1]	0	1 or 2	3	
Marine/Estuarine	4	3 or 4	0	
Total number of tests	4	5	3	

[1] The freshwater species may be substituted with marine species if:

(a) The salinity of the effluent is above 1 part per thousand (ppt) greater than 95 percent of the time, or

- (b) The ionic strength (TDS or conductivity) of the effluent at the test concentration used to determine compliance is documented to be toxic to the test species.
- [2] (a) Marine/Estuarine refers to receiving water salinities greater than 1 ppt at least 95 percent of the time during a normal water year.
 - (b) Fresh refers to receiving water with salinities less than 1 ppt at least 95 percent of the time during a normal water year.

Attachment E - MRP

ATTACHMENT F – FACT SHEET

Table of Contents

Ι.	Perr	nit Information	3
II.	Faci	lity Description	4
	Α.	Description of Wastewater Treatment or Controls	
	В.	Storm Water	
	D.		
	Ε.		
	F.	Planned Changes	8
III.		licable Plans, Policies, and Regulations	
	Α.	Legal Authorities	9
	В.		
	C.		
	D.		
	Ε.		
IV.		onale For Effluent Limitations and Discharge Specifications	
	Α.		15
	В.	Technology-Based Effluent Limitations	
		1. Scope and Authority	16
		2. Applicable Technology-Based Effluent Limitations	
	~	3. Bacteria	17
	C.	Water Quality-Based Effluent Limitations	18
		1. Scope and Authority	
		2. Applicable Beneficial Uses and Water Quality Criteria and Objectives	
		3. Determining the Need for Water Quality Based Effluent Limits (WQBELs)	21
		4. Water Quality Based Effluent Limitation (WQBEL) Calculations	
	-	6. Whole Effluent Acute Toxicity	44
	D.	Interim Effluent Limitations and Compliance Schedules	46
	-	1. Feasibility Evaluation	46
	E.	Summary of Final Effluent Limitations.	
	F.		
V.	G.	Reclamation Specifications onale for Receiving Water Limitations	51 51
۷.	Rau	Surface Water	51 51
		Groundwater	
M		onale For Monitoring And Reporting Requirements	
VI.		Influent Monitoring	52 52
	A. B.		
		Whole Effluent Toxicity Testing Requirements	
	D.		
	D.	1. Regional Monitoring Program	54
	E.		54
VII		onale for Provisions	
v II.	A.	Standard Provisions (Provision VI.A)	
	А. В.	Monitoring and Reporting Requirements (Provision VI.B)	
	υ.		00

Attachment F - Fact Sheet

F-1

C.	Special Provisions (Provision VI.C)	55
	1. Reopener Provisions	55
	2. Special Studies and Additional Monitoring Requirements	55
	3. Best Management Practices and Pollution Minimization Program	56
	4. Requirement to Assure Compliance Schedules with Final Limits	56
	5. Construction, Operation, and Maintenance Specifications	56
	6. Special Provisions for Municipal Facilities (POTWs Only)	57
	7. Other Special Provisions	
VIII.Pub	lic Participation	57
Α.	Notification of Interested Parties	58
В.	Written Comments	58
	Public Hearing	
D.	Waste Discharge Requirements Petitions	58
Ε.	Information and Copying	59
F.	Register of Interested Persons	59
G.	Additional Information	59

List of Tables

Table F-1. Facility Information	3
Table F-2. Outfall Location	
Table F-3. Historic Effluent Limitations and Monitoring Data	6
Table F-4. Historic Effluent Limitations and Monitoring Data for Toxic Pollutants	7
Table F-5: Summary of Effluent Violations	8
Table F-6. Status of Special Activities in Provisions for Order No. 01-145	
Table F-7. Basin Plan Beneficial Uses	9
Table F-8. Secondary Treatment Requirements ⁽¹⁾	16
Table F-9. Summary of Technology-Based Effluent Limitations	16
Table F-10. Summary of Reasonable Potential Determination for the Sanitary Plant	24
Table F-11. Summary of Reasonable Potential Determination for the – Industrial Plant	
Table F-12 Constituents with Reasonable Potential.	30
Table F-13 Summary of Water Quality Criteria or Objectives for Constituents with	
	31
Table F-14 Summary of WQBELs for Constituents with Reasonable Potential	38
Table F-15. Calculation of WQBELs	
Table F-16. Newly Calculated Limits versus Previous Limits	
······································	
Table F-18. Summary of Effluent Limitations	50

Attachment F - Fact Sheet

F-2

ATTACHMENT F – FACT SHEET

As described in Section II of this Order, this Fact Sheet includes the legal requirements and technical rationale that serve as the basis for the requirements of this Order.

This Order has been prepared under a standardized format to accommodate a broad range of discharge requirements for dischargers in California. Only those sections or subsections of this Order that are specifically identified as "not applicable" have been determined not to apply to this Discharger. Sections or subsections of this Order not specifically identified as "not applicable" are fully applicable to this Discharger.

I. PERMIT INFORMATION

The following table summarizes administrative information related to the facility.

WDID	2 417032001
Dischargers	City and County of San Francisco, North Bayside System Unit
Name of Facilities	San Francisco International Airport, Mel Leong Treatment Plant, Sanitary Plant
Facility Address	676 McDonnell Road, San Francisco, CA 94128
racinty Address	San Mateo County
Facility Contact, Title, Phone	Mark Costanzo, Utility Manager, (650) 821-7809
Authorized Person to Sign and Submit Reports	Ernie Eavis, Deputy Airport Director, (650) 821-7747
Mailing Address	P.O. Box 8097, San Francisco, CA 94128
Billing Address	Same as Mailing Address
Type of Facility	Publicly Owned Treatment Works
Major or Minor Facility	Major
Threat to Water Quality	1
Complexity	A
Pretreatment Program	No
Reclamation Requirements	Producer
Facility Permitted Flow	2.2 million gallons per day (MGD)
Facility Design Flow	2.2 MGD (current dry weather average design flow)
Watershed	San Francisco Bay
Receiving Water	Lower San Francisco Bay
Receiving Water Type	Marine

Table F-1. Facility Information

A. The City and County of San Francisco is the owner and operator of the San Francisco International Airport, Mel Leong Treatment Plant, Sanitary Plant.

For the purposes of this Order, references to the "discharger" or "permittee" in applicable federal and state laws, regulations, plans, or policy are held to be equivalent to references to the Discharger herein.

Attachment F – Fact Sheet

F-3

B. The facility discharges treated wastewater into the deep-water channel of Lower San Francisco Bay, a water of the United States, and is currently regulated by Order No. 01-145 and NPDES Permit No. CA0038318, adopted on November 28, 2001.

The terms and conditions of the current Order have been automatically continued past the Order's original expiration date of November 28, 2006 and remain in effect until new Waste Discharge Requirements and NPDES permit are adopted pursuant to this Order.

C. The Discharger filed a Report of Waste Discharge and submitted an application for renewal of its Waste Discharge Requirements and NPDES permit on August 28, 2006. Supplemental application information was requested by the Regional Water Board on November 6, 2006 and submitted by the Discharger on November 8 and 9, 2006.

II. FACILITY DESCRIPTION

A. Description of Wastewater Treatment or Controls

The Discharger owns and operates the San Francisco International Airport (SFIA) Mel Leong Treatment Plant. The Plant consists of a Sanitary Plant and an Industrial Plant. The Sanitary Plant consists of a secondary wastewater treatment plant and its collection and conveyance system. The Sanitary Plant treats sanitary wastewater from airplanes and facilities such as terminal restrooms, hangars, restaurants, and shops at the airport. The Industrial Plant treats first flush storm water collected from the SFIA as well as other wastewaters generated throughout the SFIA (e.g., maintenance shops, car washing). As necessary, either plant may occasionally be used to store or treat flows, spills or overflows from the other as necessary to assure that both treatment plants are operated efficiently and that such flows are captured and treated before they reach receiving waters.

Sanitary wastewaters from facilities throughout the SFIA are collected and conveyed to the Sanitary Plant though a system that consists of over 20 miles of sewer piping, eight lift stations, and 16 pump stations. Wastewater treatment processes at the Sanitary Plant consists of screening using punched plate bar screens, grit removal, flow equalization, biological treatment using sequential batch reactors (SBRs), and effluent flow equalization and chlorination. Sludge is treated by gravity belt thickening, anaerobic digestion and then dewatered by belt filter presses or air dried using sludge drying beds. Final sludge cake and air-dried sludge is disposed via landfill (currently Ox Mountain Sanitary Landfill).

After chlorination, treated wastewater is directed to a pumping station where it is combined with treated effluent from the Industrial Plant, and then discharged to the North Bayside System Unit (NBSU) South San Francisco/San Bruno Water Quality Control Plant. The NBSU is operated by a joint powers authority of the same name and is responsible for operation of certain shared transport, treatment, and disposal facilities. NBSU member organizations include Millbrae, Burlingame, South San Francisco, San Bruno, and SFIA. The plant is located at 195 Belle Air Road, South San Francisco, CA 94080. The plant manger is currently David Castagnola who may be contacted at 650 829 3844.

Dechlorination takes place in the NBSU outfall before the combined effluent is discharged. Effluent from the NBSU force main discharges into the Lower San Francisco Bay, a water

Attachment F - Fact Sheet

of the State and United States, northeast of Point San Bruno through a submerged diffuser approximately 5,300 feet offshore at a depth of 20 feet below mean lower low water (latitude 37°, 39', 55" North and longitude 122°, 21', 41" West).

According to the permit application, in 2005 the Sanitary Plant discharged an average daily flow of 0.8 MGD; the highest recorded daily flow was 1.3 MGD. The dry weather design flow for the facility is 2.2 MGD.

Approximately 100,000 gallons per day of treated wastewater is stored in pressurized tanks and used for appropriate in-plant purposes. The reclaimed water is used year-round on an as-needed basis.

For purposes of this Order, two Discharge Points are defined for effluent from the Sanitary Plant. Discharge Points 001 and 002. Discharge Point 001 represents treated effluent from the Mel Leong Sanitary Treatment Plant. As described further in the Monitoring and Reporting Program (Attachment E), two different monitoring locations have been established for Discharge Point 001. Monitoring Location EFF-001-San is used to collect samples from the Sanitary Plant. The treated waste water then combines with the treated waste water from the Industrial Plant and samples of the combined flow collected at monitoring location EFF-001A. Samples from this location represents the total wastewater discharge from the Mel Leong Treatment Plant prior to discharge into the NBSU... Samples are also collected from Discharge Point 002 which is a point in the NBSU after dechlorination.

For purposes of this Order, two discharge points are authorized for effluent from the Sanitary Plant. Discharge Point No. 001 represents treated effluent as it is discharged into the NBSU. As described further in the Monitoring and Reporting Program (Attachment E), two different monitoring locations have been established for Discharge Point 001. Monitoring Location EFF-001-San represents treated effluent from the Sanitary Plant prior to discharge into the main outfall pumping station and combination with effluent from the Industrial Plant. Monitoring Location EFF-001A represents the total wastewater discharge from the Sanitary and Industrial Plants prior to discharge into the NBSU. Discharge Point 002 represents a point in the NBSU after dechlorination.

B. Storm Water

- Regulation. Federal Regulations for storm water discharges were promulgated by the USEPA on November 19, 1990. The regulations [40 CFR Parts 122, 123, and 124] require specific categories of industrial activity to obtain an NPDES permit and to implement Best Available Technology Economically Available (BAT) and Best Conventional Pollutant Control Technology (BCT) to control pollutants in industrial storm water discharges.
- Exemption from Coverage under Statewide Industrial Storm Water General Permit. The State Water Board adopted a statewide NPDES permit for storm water discharges associated with industrial activities (NPDES General Permit CAS000001). Storm water from the site captured within the SFIA storm drain system is directed to the headworks of the Industrial Plant.

Attachment F - Fact Sheet

C. Discharge Points and Receiving Waters

The location of the NBSU outfall and its receiving water are shown in Table F-2 below.

	Outlail 200			
Discharge Point	Effluent Description	Discharge Point Latitude	Discharge Point Longitude	Receiving Water
002	Treated Sanitary Wastewater	37 °, 39 ', 55 " N	122 °, 21 ', 41 " W	Lower San Francisco Bay, via Discharge through the North Bayside System Unit

Table F-2. Outfall Location

Lower San Francisco Bay is located in the South Bay Basin watershed management area, between the Dumbarton Bridge and the San Francisco-Oakland Bay Bridge.

D. Summary of Existing Requirements and Self-Monitoring Report (SMR) Data

Effluent limitations contained in the previous Order (Order No. 01-145) for discharges to the NBSU and Lower San Francisco Bay and representative monitoring data from the term of the previous Order are as follows:

	Effluent Limitations			Monitoring Data (From 1/02 To 7/06)			
Parameter	(units)	Monthly Average	Weekly Average	Daily Maximum	Highest Monthly Average	Highest Weekly Average	Highest Daily Discharge
Carbonaceous Biochemical Oxygen Demand (5-day @ 20°C) (CBOD ₅)	mg/l	25	40	50	17	20	24
CBOD ₅	% Removal	85			95 ⁽⁷⁾	NA	NA
Total Suspended Solids (TSS)	mg/l	30	45	60	23	32	34
TSS	% Removal	85			92 ⁽⁷⁾	NA	NA
Oil and Grease	mg/l	10		20	11	NA	11
Settleable Matter	ml/l-hr	0.1		0.2	0	NA	0
Total Chlorine Residual (TRC)	mg/l			(1)	NR	NR	NR
pН	s.u.	(2)	(2)	(2)	6.4 - 8.15		
Fecal Coliform Bacteria	MPN/100 ml		(3)	(4)	NA	78	225
Acute Toxicity	% Survival	(5)	(5)	(5)	85 ⁽⁸⁾	30 ⁽⁹⁾	15
Chronic Toxicity	TUc	(6)	(6)	(6)	NA	NA	10 ⁽¹⁰⁾

Table F-3. Historic Effluent Limitations and Monitoring Data

ND = Non-Detect

NR = Not Reported

Attachment F - Fact Sheet

CITY AND COUNTY OF SAN FRANCISCO SAN FRANCISCO INTERNATIONAL AIRPORT, MEL LEONG TREATMENT PLANT SANITARY PLANT REVISED TENTATIVE ORDER ORDER NO. R2-2007-XXX NPDES NO. CA0038318

JULY 26, 2007

NA = Not Applicable

- ⁽¹⁾ For TRC, 0.0 mg/l was established as an instantaneous maximum effluent limitation.
- ⁽²⁾ The pH shall not exceed 9.0 nor be less than 6.0.
- ⁽³⁾ The 5-day log mean fecal coliform density shall not exceed 200 MPN/100 ml.
- ⁽⁴⁾ The 90th percentile value of the last ten values shall not exceed 400 MPN/100 ml.
- ⁽⁵⁾ An 11-sample median value of not less than 90 percent survival and an 11-sample 90th percentile value of not less than 70 percent survival.
- ⁽⁶⁾ A chronic toxicity effluent limit was not included in Order No. 01-145. An accelerated monitoring trigger was included after exceeding a three sample median value of 10 chronic toxicity (TUc) or a single sample maximum of 20 TUc or greater.
- ⁽⁷⁾ Represents the lowest reported percent removal.
- ⁽⁸⁾ Represents the highest 11 sample median.
- ⁽⁹⁾ Represents the highest 11-sample 90th percentile value.
- ⁽¹⁰⁾ This value represents the highest result of data submitted for the period March 2003 through March 2006.

Table F-4. Historic Effluent Limitations and Monitoring Data for Toxic Pollutants

Parameter	Water Quality-Bas Effluent Limitation Units (WQBELs)		mitations	Interim Li	mitations	Monitoring Data (From 1/02 To 7/06)
		Daily Maximum	Monthly Average	Daily Average	Monthly Average	Highest Daily Discharge
Priority Pollutants						
Copper	µg/l			33		13.95
Mercury	µg/l			1	0.087	0.0867
Mercury	kg/month				0.018	0.0021 ⁽¹⁾
Cyanide	µg/l			10		15.8
Zinc	µg/l	580	480			71.4
Dieldrin	µg/l	0.00028	0.00014			0.014 ⁽²⁾
4,4-DDE	µg/l	0.0012	0.00059			0.05
4,4-DDD	µg/l			0.10		ND
Alpha-BHC	µg/l			0.078		ND
Beta-BHC	µg/l			0.085		0.13
Bis (2-ethylhexyl) Phthalate	µg/l			15.2		0.69
Other Non-Conventional	Pollutants					
Tributlytin	µg/l	0.37	0.13			0.019

⁽¹⁾ Represents the highest 12-month average.

⁽²⁾ Value reported as detected but not quantified (DNQ).

E. Compliance Summary

 Compliance with Numeric Effluent Limitations. From 2001 through 2006, the Discharger violated effluent limitations contained in Order No. 01-145 on eight occasions, as shown in Table F-5 below:

Attachment F - Fact Sheet

Date of Violation	Effluent Limitation Described	Effluent Limit	Reported Value
12/3/2001	Cyanide, Daily Maximum	10 µg/l	16.528 µg/l
8/5/2002	Cyanide, Daily Maximum	10 µg/l	12 µg/l
12/9/2002	Cyanide, Daily Maximum	10 µg/l	12 µg/l
1/6/2003	Cyanide, Daily Maximum	10 µg/l	12 µg/l
9/8/2003	Acute Toxicity, 11-Sample Median Value	90% Survival	85% Survival
9/30/2003	Oil and Grease, Monthly Average	10 mg/l	11 mg/l
8/1/2005	Cyanide, Daily Maximum	10 µg/l	16 µg/l
9/27/2005	Acute Toxicity, 11-Sample 90 th Percentile Value	70% Survival	30% Survival

Table F-5: Summary of Effluent Violations

Enforcement Order R2-2002-0075 imposed Mandatory Minimum Penalties for violations incurred up until March 31, 2002. Enforcement actions for subsequent violations are pending.

2. Compliance with Permit Provisions. A list of special activities required in the provisions for Order No. 01-145, and the status of completion, is shown in the table below:

Provision No.	Description of Activity	Status of Completion
E-2	Mercury Source Control and Mass Loading Reduction Study and Schedule	Required only if a violation of the mercury mass emission rate occurs. All self-monitoring report data indicates compliance with the mass emission rate.
E-3	Cyanide Study and Schedule for Site- Specific Objective	Completed
E-4	Pollutant Prevention and Minimization Program (PMP)	Completed
E-7	Effluent Characterization – Final Report	Completed
E-8	Ambient Background Receiving Water Study	Completed
E-15	Annual Status Reports	Completed
E-16	TMDL/SSO Development Update	Completed

Table F-6. Status of Special Activities in Provisions for Order No. 01-145

F. Planned Changes

Not Applicable

Attachment F – Fact Sheet

III. APPLICABLE PLANS, POLICIES, AND REGULATIONS

The requirements contained in the proposed Order are based on the requirements and authorities described in this section.

A. Legal Authorities

This Order is issued pursuant to CWA section 402 and implementing regulations adopted by the USEPA and Chapter 5.5, Division 7 of the California Water Code (CWC) (commencing with section 13370). It shall serve as an NPDES permit for point source discharges from this facility to surface waters. This Order also serves as WDRs pursuant to CWC Article 4, Chapter 4, Division 7 (commencing with section 13260).

B. California Environmental Quality Act (CEQA)

Under CWC section 13389, this action to adopt an NPDES permit is exempt from the provisions of CEQA.

C. State and Federal Regulations, Policies, and Plans

1. Water Quality Control Plans. The Regional Water Board adopted a *Water Quality Control Plan for the San Francisco Bay Basin*, (revised in 2005) (hereinafter the Basin Plan) that designates beneficial uses, establishes water quality objectives, and contains implementation programs and policies to achieve those objectives for all waters addressed through the plan. In addition, the Basin Plan implements State Water Board Resolution No. 88-63, which establishes State policy that all waters, with certain exceptions, should be considered suitable or potentially suitable for municipal or domestic supply (MUN). Because of the marine influence on receiving waters of the San Francisco Bay, total dissolved solids levels in the Bay commonly (and often significantly) exceed 3,000 mg/l and thereby meet an exception to State Water Board Resolution No. 88-63. Therefore, the designation MUN will not be applicable to Lower San Francisco Bay. Beneficial uses applicable to Lower San Francisco Bay are as follows:

Discharge Point	Receiving Water Name	Beneficial Use(s)
002	Lower San Francisco Bay	Industrial Service Supply (IND) Navigation (NAV) Water Contact Recreation (REC1) Non-Contact Water Recreation (REC2) Ocean Commercial and Sport Fishing (COMM) Wildlife Habitat (WILD) Preservation of Rare and Endangered Species (RARE)
		Fish Migration (MIGR) Shellfish Harvesting (SHELL) Estuarine Habitat (EST)

Attachment F - Fact Sheet

Requirements of this Order implement the Basin Plan.

- 2. Thermal Plan. The State Water Board adopted a Water Quality Control Plan for Control of Temperature in the Coastal and Interstate Water and Enclosed Bays and Estuaries of California (Thermal Plan) on May 18, 1972, and amended this plan on September 18, 1975. This plan contains water quality objectives (WQOs) for coastal and interstate surface waters as well as enclosed bays and estuaries. Requirements of this Order implement the Thermal Plan.
- **3.** National Toxics Rule (NTR) and California Toxics Rule (CTR). USEPA adopted the NTR on December 22, 1992, which was amended on May 4, 1995, and November 9, 1999. About 40 criteria in the NTR applied in California. On May 18, 2000, USEPA adopted the CTR. The CTR promulgated new toxics criteria for California and, in addition, incorporated the previously adopted NTR criteria that were applicable in the state. The CTR was amended on February 13, 2001. These rules contain water quality criteria for priority pollutants.
- 4. State Implementation Policy. On March 2, 2000, State Water Board adopted the Policy for Implementation of Toxics Standards for Inland Surface Waters, Enclosed Bays, and Estuaries of California (State Implementation Policy or SIP). The SIP became effective on April 28, 2000, with respect to the priority pollutant criteria promulgated for California by the USEPA through the NTR and to the priority pollutant objectives established by the Regional Water Board in the Basin Plan. The SIP became effective on May 18, 2000 with respect to the priority pollutant criteria promulgated by the USEPA through the CTR. The State Water Board adopted amendments to the SIP on February 24, 2005 that became effective on July 13, 2005. The SIP establishes implementation provisions for priority pollutant criteria and objectives and provisions for chronic toxicity control. Requirements of this Order implement the SIP.
- 5. Compliance Schedules and Interim Requirements. Section 2.1 of the SIP provides that, based on a Discharger's request and demonstration that it is infeasible for an existing Discharger to achieve immediate compliance with an effluent limitation derived from a CTR criterion, compliance schedules may be allowed in an NPDES permit. Unless an exception has been granted under section 5.3 of the SIP, a compliance schedule may not exceed 5 years from the date that the permit is issued or reissued, nor may it extend beyond 10 years from the effective date of the SIP (or May 18, 2010). Where a compliance schedule for a final effluent limitation exceeds one year, a permit must include interim numeric limitations for that constituent or parameter. Where allowed by the Basin Plan, compliance schedules and interim effluent limitations or discharge specifications may also be granted to allow time to implement a new or revised water quality objective. This Order includes compliance schedules and interim effluent limitations.
- 6. Alaska Rule. On March 30, 2000, USEPA revised its regulation that specifies when new and revised state and tribal water quality standards (WQS) become effective for

Attachment F - Fact Sheet

CWA purposes [40 CFR §131.21, 65 Fed. Reg. 24641 (April 27, 2000)]. Under the revised regulation (also known as the Alaska Rule), new and revised standards submitted to USEPA after May 30, 2000, must be approved by USEPA before being used for CWA purposes. The final rule also provides that standards already in effect and submitted to USEPA by May 30, 2000, may be used for CWA purposes, whether or not approved by USEPA.

- 7. Stringency of Requirements for Individual Pollutants. This Order contains restrictions on individual pollutants that are no more stringent than required by the federal CWA. Individual pollutant restrictions consist of technology-based restrictions and water guality-based effluent limitations. The technology-based effluent limitations consist of restrictions on carbonaceous biochemical oxygen demand (CBOD₅), total suspended solids (TSS), pH, settable matter, oil and grease, and chlorine residual. Water quality-based effluent limitations have been scientifically derived to implement water quality objectives that protect beneficial uses. Both the beneficial uses and the water quality objectives have been approved pursuant to federal law and are the applicable federal water quality standards. To the extent that toxic pollutant water quality-based effluent limitations were derived from the CTR, the CTR is the applicable standard pursuant to section 131.38. The scientific procedures for calculating the individual water quality-based effluent limitations are based on the CTR-SIP, which was approved by USEPA on May 18, 2000. All beneficial uses and water quality objectives contained in the Basin Plan were approved under state law and submitted to and approved by USEPA prior to May 30, 2000. Any water quality objectives and beneficial uses submitted to USEPA prior to May 30, 2000, but not approved by USEPA before that date, are nonetheless "applicable water quality standards for purposes of the CWA" pursuant to section 131.21(c)(1). Collectively, this Order's restrictions on individual pollutants are no more stringent than required to implement the technology-based requirements of the CWA and the applicable water quality standards for purposes of the CWA.
- 8. Antidegradation Policy. NPDES regulations at 40 CFR 131.12 required that State water quality standards include an antidegradation policy consistent with the Federal policy. The State Water Board established California's antidegradation policy in State Water Board Resolution 68-16, which incorporates the requirements of the Federal antidegradation policy. Resolution 68-16 requires that existing water quality is maintained unless degradation is justified based on specific findings.

The permitted discharge is consistent with the antidegradation provision of 40 CFR §131.12 and State Water Board Resolution 68-16, and the final limitations in this Order are in compliance with antidegradation requirements and meet the requirements of the SIP because these limits hold the Discharger to performance levels that will not cause or contribute to water quality impairment or further quality degradation that could result from an increase in permitted design flow or a reduction in the level of treatment. This Order does not provide for an increase in the permitted design flow or allow for a reduction in the level of treatment.

Attachment F – Fact Sheet

For copper, alpha-BHC and beta-BHC, the effluent limits are higher than those in the previous permit, but these limits apply to a different compliance point that is after combination with effluent from the industrial treatment plant. Effluent at this new compliance point is different than effluent at the compliance point in the previous permit; therefore, the limits are not directly comparable. The previous interim limits for these pollutants were based on very limited data and reflected conditions prior to the major plant upgrade that occurred since the last permit was issued. The revised limits for copper, alpha-BHC and beta-BHC will not degrade water quality because the permitted flow will remain unchanged and the level of treatment provided by the plant will not be reduced.

In the case of copper, alternate limits based on site-specific objectives will be higher than the current interim limit if the site-specific objectives for copper become effective during the permit term. However, the standards setting process for copper addressed antidegradation and therefore an analysis in this permit is unnecessary. As such there will be no lowering of water quality beyond the current level authorized in the previous permit, which is the baseline by which to measure whether degradation will occur. Moreover, this Order requires implementation of action plans for copper if and when the alternate limits become effective. This measures will maintain existing water quality.

For cvanide, the effluent limits are higher than those in the previous permit, but these limits apply to a different compliance point at the NBSU joint outfall. Effluent at this new compliance point is different than effluent at the compliance point in the previous permit; therefore, the limits are not directly comparable. The revised limits will not degrade water guality because the permitted flow will remain unchanged and the level of treatment provided by the plant will not be reduced. The new limits are equivalent to those anticipated in the antidegradation analysis section of the Staff Report supporting the cyanide site-specific objectives. That analysis concluded that these new limits would not likely result in degradation and that any increase would not have a measurable impact on ambient cyanide levels in the Bay. Since the limits anticipated with the site-specific objectives would not degrade the quality of the receiving water, neither will the increased limits in this permit. As such there will be no lowering of water quality beyond the current level authorized in the previous permit, which is the baseline by which to measure whether degradation will occur. Moreover, this Order requires implementation of action plans for cyanide source identification and pollution prevention. These measures will further ensure that existing water guality is maintained or improved.

The Order continues the status quo with respect to the level of discharge authorized in the previous permit and thus there will be no change in water quality beyond the level that was authorized in the last permit. Findings authorizing degradation are thus unecessary.

9. Anti-Backsliding Requirements. CWA Sections 402(o)(2) and 303(d)(4) and NPDES regulations at 40 CFR 122.44(I) prohibit backsliding in NPDES permits. These anti-backsliding provisions require that effluent limitations in a reissued permit

Attachment F - Fact Sheet

must be as stringent as those in the previous Order, with some exceptions in which limitations may be relaxed. All effluent limitations in this Order are at least as stringent as the effluent limitations in the previous Order.

D. Impaired Water Bodies on CWA 303(d) List

On June 6, 2003, the USEPA approved a revised list of impaired water bodies prepared by the State (hereinafter referred to as the 303(d) list), prepared pursuant to provisions of CWA section 303(d), which requires identification of specific water bodies where it is expected that water quality standards will not be met after implementation of technology-based effluent limitations on point sources. Lower San Francisco Bay is listed as an impaired water body. The pollutants impairing Lower San Francisco Bay include chlordane, DDT, diazinon, dieldrin, dioxin compounds, exotic species, furan compounds, mercury, nickel, PCBs, and dioxin-like PCBs. South San Francisco Bay is also listed as an impaired waterbody for all the same pollutants impairing Lower San Francisco Bay and selenium. The SIP requires final effluent limitations for all 303(d)-listed pollutants to be consistent with total maximum daily loads (TMDLs) and associated waste load allocations.

1. Total Maximum Daily Loads

The Regional Water Board plans to adopt TMDLs for pollutants on the 303(d) list in Lower San Francisco Bay within the next 10 years. Future review of the 303(d) list for Lower San Francisco Bay may provide schedules or result in revision of the schedules for adoption of TMDLs.

2. Waste Load Allocations

The TMDLs will establish waste load allocations (WLAs) for point sources and load allocations (LAs) for non-point sources, and will result in achieving the water quality standards for the water bodies. Final water quality-based effluent limitations (WQBELs) for 303(d) listed pollutants in this discharge will be based on WLAs contained in the respective TMDLs.

3. Implementation Strategy

The Regional Water Board's strategy to collect water quality data and to develop TMDLs is summarized below:

a. Data Collection. The Regional Water Board has given dischargers to the Bay the option to collectively assist in developing and implementing analytical techniques capable of detecting 303(d)-listed pollutants to at least their respective levels of concern or water quality objectives (WQOs)/water quality criteria (WQC). This collective effort may include development of sample concentration techniques for approval by the USEPA. The Regional Water Board will require dischargers to characterize the pollutant loads from their facilities into the water-quality limited water bodies. The results will be used in the development of TMDLs, and may be used to update or revise the 303(d) list

Attachment F - Fact Sheet

or change the WQOs/WQC for the impaired water bodies including Lower San Francisco Bay.

b. Funding Mechanism. The Regional Water Board has received, and anticipates continuing to receive, resources from federal and State agencies for TMDL development. To ensure timely development of TMDLs, the Regional Water Board intends to supplement these resources by allocating development costs among dischargers through the Regional Monitoring Program or other appropriate funding mechanisms.

E. Other Plans, Polices and Regulations

This Order is also based on the following plans, polices, and regulations:

- 1. The Federal *Water Pollution Control Act*, Sections 301 through 305, and 307, and amendments thereto, as applicable (CWA);
- The State Water Board's March 2, 2000 Policy for the USEPA's May 18, 2000 Water Quality Standards; Establishment of Numeric Criteria for Priority Toxic Pollutants for the State of California or CTR, 40 CFR §131.38(b) and amendments.
- 3. The USEPA's *Quality Criteria for Water* [EPA 440/5-86-001, 1986] and subsequent amendments (the USEPA Gold Book);
- 4, Applicable Federal Regulations [40 CFR §§122 and 131];
- 40 CFR §131.36(b) and amendments [Federal Register Volume 60, Number 86, 4 May 1995, pages 22229-22237];
- 6. USEPA's December 10, 1998 National Recommended Water Quality Criteria compilation [Federal Register Vol. 63, No. 237, pp. 68354-68364];
- 7. USEPA's December 27, 2002 Revision of National Recommended Water Quality Criteria compilation [Federal Register Vol. 67, No. 249, pp. 79091-79095]; and
- 8. Guidance provided with State Water Board Orders remanding permits to the Regional Water Board for further consideration.

IV. RATIONALE FOR EFFLUENT LIMITATIONS AND DISCHARGE SPECIFICATIONS

The CWA requires point source dischargers to control the amount of conventional, nonconventional, and toxic pollutants that are discharged into the waters of the United States. The control of pollutants discharged is established through effluent limitations and other requirements in NPDES permits. There are two principal bases for effluent limitations in the NPDES regulations: 40 CFR 122.44(a) requires that permits include applicable technology-based limitations and standards; and 40 CFR 122.44(d) requires that permits include water quality-based effluent limitations (WQBELs) to attain and maintain applicable numeric and narrative water quality criteria to protect the beneficial uses of the receiving

Attachment F – Fact Sheet

water. Where reasonable potential has been established for a pollutant, but there is no numeric criterion or objective for the pollutant, WQBELs may be established: (1) using USEPA criteria guidance under CWA section 304(a), supplemented where necessary by other relevant information; (2) on an indicator parameter for the pollutant of concern; or (3) using a calculated numeric water quality criterion, such as a proposed state criterion or policy interpreting the state's narrative criterion, supplemented with other relevant information, as provided in 40 CFR 122.44(d)(1)(vi).

Several specific factors affecting the development of limitations and requirements in this Order are discussed as follows:

A. Discharge Prohibitions

- 1. Discharge Prohibition III.A. (no discharge other than that described in this Order): This prohibition is the same as in the previous permit. This prohibition is based on California Water Code section 13260, which requires filing a Report of Waste Discharge before discharges can occur. Discharges not described in the Report of Waste Discharge, and subsequently in the Order, are prohibited.
- 2. Discharge Prohibition III.B. (no discharges receiving less than 10:1 dilution): This prohibition is the same as the previous permit and is based on Discharge Prohibition No. 1 from Table 4-1 of the Basin Plan, which prohibits discharges that do not receive a minimum 10:1 initial dilution. Furthermore, this Order allows a 10:1 dilution credit in the calculation of some water quality based effluent limitations, and these limitations would not be protective of water quality if the discharge did not actually achieve a 10:1 minimum initial dilution.
- Discharge Prohibition III.C. (no bypasses except under the conditions at 40 CFR 122.41(m)(4)(i)(A), (B) and (C)): This prohibition is based on 40 CFR 122.41(m)(4).
- 4. Discharge Prohibition III.D. (average dry weather flow not to exceed dry weather design capacity): This prohibition is based on the historic and tested reliable treatment capacity of the treatment plant. Exceeding this design average dry weather flow capacity may result in lowering the reliability of achieving compliance with water quality requirements.
- 5. Discharge Prohibition III.E. (no sanitary sewer overflows (SSO) to waters of the United States): Discharge Prohibition No. 15 from Table 4-1 of the Basin Plan and the Clean Water Act prohibit the discharge of wastewater to surface waters except as authorized under an NPDES permit. POTWs must achieve secondary treatment, at a minimum, and any more stringent limitations that are necessary to achieve water quality standards [33 U.S.C. §1311(b)(1)(B) and (C)]. Thus, an SSO that results in the discharge of raw sewage, or sewage not receiving secondary treatment, to surface waters is prohibited under the Clean Water Act and the Basin Plan.

Attachment F - Fact Sheet

B. Technology-Based Effluent Limitations

1. Scope and Authority

CWA section 301 (b)(1)(B) requires USEPA to develop secondary treatment standards for publicly owned wastewater treatment facilities (POTWs) – defined as the level of effluent quality attainable through the application of secondary or equivalent treatment. USEPA promulgated such technology-based effluent guidelines for POTWs at 40 CFR Part 133. These Secondary Treatment regulations include the following minimum requirements.

Table F-8. Secondary Trea	atment Requirements (1)
---------------------------	-------------------------

Constituent	30-Day Average	7-Day Average
Biochemical Oxygen Demand (5-day @ 20° C) (BOD ₅)	30 mg/l	45 mg/l
Carbonaceous Biochemical Oxygen Demand (5-day @ 20°C) (CBOD ₅) ⁽²⁾	25 mg/l	40 mg/l
Total Suspended Solids (TSS)	30 mg/l	45 mg/l
рН	6.0 - 9.0	6.0 - 9.0

¹⁷ In addition to the numeric effluent limitations for BOD₅, CBOD₅, and TSS, the 30-day average percent removal shall not be less than 85 percent.

2. Applicable Technology-Based Effluent Limitations

The Order is retaining the following technology based effluent limitations, applicable to Discharge Point 001, from Order No. 01-145.

		Effluent Limitations					
Parameter	Units	Average Monthly	Average Weekly	Maximum Daily	Instantaneous Minimum	Instantaneous Maximum	
CBOD ₅	mg/l	25	40				
TSS	mg/l	30	45				
Oil and Grease	mg/l	10		20			
pН	s.u.				6.0	9.0	

The limitations established for oil and grease are levels attainable by secondary treatment and are required by the Basin Plan (Table 4-2) for all discharges to inland surface waters and enclosed bays and estuaries of the Region.

The pH limitation is retained from the previous Order and is required by USEPA's Secondary Treatment Regulation at 40 CFR Part 133 and by the Basin Plan (Table 4-2) for deep water discharges.

Attachment F - Fact Sheet

At the option of the permitting authority, effluent limitations for CBOD₅ may be substituted for limitations for BOD₅.

The technology-based effluent limitations for settleable matter are not retained from Order No. 01-145, as the Regional Water Board has determined that compliance with the Secondary Treatment Regulation at 40 CFR Part 133 and with the Basin Plan (Table 4-2) requirements for all discharges to inland surface waters and enclosed bays and estuaries of the Region will assure removal of settleable solids to acceptably low levels – below 0.1 ml/l/hr (30-day average) and 0.2 ml/l/hr (daily maximum).

The maximum daily effluent limitations for $CBOD_5$ and TSS are not retained from the previous Order. 40 CFR 122.45(d)(2) specifies that discharge limitations for POTWs shall be stated as average weekly effluent limitations and average monthly effluent limitations, unless impracticable.

3. Bacteria

The Basin Plan, Table 4.2, establishes effluent limitations for total coliform bacteria for all discharges from sewage treatment facilities to inland surface waters and enclosed bays and estuaries of the Region. Fecal coliform limitations may be substituted for the limitations of the Basin Plan "provided it can be conclusively demonstrated through a program approved by the Regional Water Board that such substitution will not result in unacceptable adverse impacts on the beneficial uses of the receiving water." Following receiving water impact monitoring studies conducted since 1992, the Regional Water Board amended the Discharger's NPDES permit with Order No. 98-117.

Order No. 98-117 amended Waste Discharge Requirements for permittees discharging treated effluent through the NBSU, to allow fecal coliform limitations to be substituted for total coliform limitations. The finding relied on previous studies, including the City of San Mateo and SBSA's 1997 fecal coliform studies that showed no relationship between dischargers' effluent fecal coliform concentrations and the shoreline concentrations. No impact from these two outfalls on the south Foster City shellfish harvesting beds was found. The San Mateo outfall is ³/₄ mile from the shellfish harvesting beds and the SBSA outfall is approximately two miles away. Since the NBSU outfall is 6.5 miles from the shellfish harvesting beds so it is even less likely to impact shellfish harvesting. Order No. 98-117 identified that there is, however, water contact recreation (board surfing) in the vicinity of the NBSU outfall, and thus effluent limits are set to meet water contact recreation objectives. These are a 5-day geometric mean fecal coliform effluent limitation of 200 MPN/100ml and a 90th percentile fecal coliform effluent limitation of 400 MPN/100ml.

Enterococci bacteria are more closely associated with gastrointestinal disease than fecal coliform bacteria for water contact. Pursuant to the BEACH Act of 2000, USEPA has promulgated enterococci bacteria criteria for water contact recreation in coastal waters that apply to this discharge. The limit for enterococci bacteria established by this Order (geometric mean not to exceed 35 colonies per 100 milliliters) is based on water quality criteria established by the USEPA at 40 CFR 131.41 for coastal recreation waters, including coastal estuaries, in California.

Attachment F - Fact Sheet

These water quality criteria became effective on December 16, 2004. [69 Fed Reg. 67218 (November 16, 2004)].

Although USEPA also established single sample maximum criteria for enterococci bacteria, this Order implements only the geometric mean criterion of 35 colonies per 100 milliliters as an effluent limitation. When these water quality criteria were promulgated, USEPA expected that the single sample maximum values would be used for making beach notification and beach closure decisions. "Other than in the beach notification and closure decision context, the geometric mean is the more relevant value for assuring that appropriate actions are taken to protect and improve water quality because it is a more reliable measure, being less subject to random variation" [69 Fed Reg. 67224 (November 16, 2004)]

C. Water Quality-Based Effluent Limitations

1. Scope and Authority

- a. NPDES regulations at 40 CFR 122.44(d)(1)(i) require permits to include WQBELs for pollutants (including toxicity) that are or may be discharged at levels that cause, have reasonable potential to cause, or contribute to an excursion above any state water quality standard (Reasonable Potential). The process for determining Reasonable Potential and calculating WQBELs, when necessary, is intended to protect the designated uses of the receiving water as specified in the Basin Plan, and achieve applicable water quality objectives and criteria that are contained in the CTR, NTR, Basin Plan, other State plans and policies.
- **b.** NPDES regulations and the SIP provide the basis to establish maximum daily effluent limitations (MDELs).
 - 1) NPDES Regulations. NPDES regulations at 40 CFR 122.45(d) state: "For continuous discharges all permit effluent limitations, standards, and prohibitions, including those necessary to achieve water quality standards, shall *unless impracticable* be stated as maximum daily and average monthly discharge limitations for all discharges other than publicly owned treatment works."
 - **2) SIP.** The SIP (page 8, Section 1.4) requires WQBELs be expressed as MDELs and average monthly effluent limitations (AMELs).
- **c.** MDELs are used in this Order to protect against acute water quality effects. The MDELs are necessary for preventing fish kills or mortality to aquatic organisms.

2. Applicable Beneficial Uses and Water Quality Criteria and Objectives

The WQOs and WQC applicable to the receiving waters for this discharge are from the Basin Plan; the CTR, established by USEPA at 40 CFR 131.38; and the NTR, established by USEPA at 40 CFR 131.36. Some pollutants have WQC/WQOs established by more than one of these three sources.

Attachment F – Fact Sheet

- a. Basin Plan. The Basin Plan specifies numeric WQOs for 10 priority toxic pollutants, as well as narrative WQOs for toxicity and bioaccumulation in order to protect beneficial uses. The pollutants for which the Basin Plan specifies numeric objectives are arsenic, cadmium, chromium (VI), copper in freshwater, lead, mercury, nickel, silver, zinc, and cyanide. The narrative toxicity objective states in part that "[a]ll waters shall be maintained free of toxic substances in concentrations that are lethal to or that produce other detrimental responses in aquatic organisms." The bioaccumulation objective states in part that "[c]ontrollable water quality factors shall not cause a detrimental increase in concentrations of toxic substances found in bottom sediments or aquatic life. Effects on aquatic organisms, wildlife, and human health will be considered." Effluent limitations and provisions contained in this Order are designed, based on available information, to implement these objectives.
- b. CTR. The CTR specifies numeric aquatic life criteria for 23 priority toxic pollutants and numeric human health criteria for 57 priority toxic pollutants. These criteria apply to all inland surface waters and enclosed bays and estuaries of the San Francisco Bay Region, although Tables 3-3 and 3-4 of the Basin Plan include numeric objectives for certain of these priority toxic pollutants, which supersede criteria of the CTR (except in the South Bay south of the Dumbarton Bridge).
- **c. NTR.** The NTR establishes numeric aquatic life criteria for selenium, numeric aquatic life and human health criteria for cyanide, and numeric human health criteria for 34 toxic organic pollutants for waters of San Francisco Bay upstream to, and including Suisun Bay and the Delta. These criteria of the NTR are applicable to Lower San Francisco Bay, the receiving water for this Discharger.
- d. Technical Support Document for Water Quality-Based Toxics Controls. Where numeric objectives have not been established or updated in the Basin Plan, NPDES regulations at 40 CFR 122.44 (d) require that WQBELs be established based on USEPA criteria, supplemented where necessary by other relevant information, to attain and maintain narrative WQOs to fully protect designated beneficial uses.

To determine the need for and establish WQBELs, when necessary, the Regional Water Board staff has followed the requirements of applicable NPDES regulations, including 40 CFR Parts 122 and 131, as well as guidance and requirements established by the Basin Plan; USEPA's *Technical Support Document for Water Quality-Based Toxics Control* (the TSD, EPA/505/2-90-001, 1991); and the State Water Board's *Policy for Implementation of Toxics Standards for Inland Surface Waters, Enclosed Bays, and Estuaries of California* (the SIP, 2005).

e. Basin Plan Receiving Water Salinity Policy. The Basin Plan (like the CTR and the NTR) states that the salinity characteristics (i.e., freshwater vs. saltwater) of the receiving water shall be considered in determining the applicable WQC.

Attachment F - Fact Sheet

Freshwater criteria shall apply to discharges to waters with salinities equal to or less than 1 part per thousand (ppt) at least 95 percent of the time. Saltwater criteria shall apply to discharges to waters with salinities equal to or greater than 10 ppt at least 95 percent of the time in a normal water year. For discharges to water with salinities in between these two categories, or tidally influenced freshwaters that support estuarine beneficial uses, the criteria shall be the lower of the salt or freshwater criteria (the latter calculated based on ambient hardness) for each substance.

The receiving water for this discharger, Lower San Francisco Bay, is a salt water environment based on salinity data generated through the San Francisco Estuary Institute's Regional Monitoring Program (RMP) at the Redwood Creek (BA40) and San Bruno Shoal (BB15) sampling stations between 1993 and 2001. In that period, the receiving water's minimum salinity was 11 ppt, its maximum salinity was 31 ppt, and its average salinity was 23 ppt. As salinity was greater than 10 ppt in 100 percent of receiving water samples, the saltwater criteria from the Basin Plan, NTR, and CTR are applicable to this discharge.

f. Site-Specific Metals Translators. Because NPDES regulations at 40 CFR 122.45 (c) require effluent limitations for metals to be expressed as total recoverable metal, and applicable water quality criteria for the metals are typically expressed as dissolved metal, factors or translators must be used to convert metals concentrations from dissolved to total recoverable and vice versa. In the CTR, USEPA establishes default translators which are used in NPDES permitting activities; however, site-specific conditions such as water temperature, pH, suspended solids, and organic carbon greatly impact the form of metal (dissolved, filterable, or otherwise) which is present and therefore available in the water to cause toxicity. In general, the dissolved form of metals is more available and more toxic to aquatic life than filterable forms. Site-specific translators can be developed to account for site-specific conditions, thereby preventing exceedingly stringent or under protective WQOs.

For deep water discharges to Lower San Francisco Bay, the Regional Water Board staff are using the following translators for copper and nickel, based on recommendations of the Clean Estuary Partnership's *North of Dumbarton Bridge Copper and Nickel Development and Selection of Final Translators* (2005). In determining the need for and calculating WQBELs for all other metals, the Regional Water Board staff has used default translators established by the USEPA in the CTR at 40 CFR 131.38 (b)(2), Table 2.

	Copper and Nickel		per	Nickel	
Deepw	anslators for ater Discharges	Chronic Criteria	Acute Criteria	Chronic Criteria	Acute Criteria
to Lowe	er San Francisco Bay	0.74	0.88	0.65	0.85

Attachment F - Fact Sheet

g. Interim Limitations and Compliance Schedules

The SIP and the Basin Plan authorize compliance schedules in a permit if an existing Discharger cannot immediately comply with a new and more stringent effluent limitation. Compliance schedules for limitations derived from CTR WQC are based on Section 2.2 of the SIP, and compliance schedules for limitations derived from the Basin Plan WQOs are based on the Basin Plan. Both the SIP and the Basin Plan require the Discharger to demonstrate the infeasibility of achieving immediate compliance with the new limitation to qualify for a compliance schedule.

3. Determining the Need for Water Quality Based Effluent Limits (WQBELs)

NPDES regulations at 40 CFR 122.44(d)(1)(i) require permits to include WQBELs for all pollutants (non-priority or priority) "which the Director determines are or may be discharged at a level which will cause, have the reasonable potential to cause, or contribute to an excursion above any narrative or numeric criteria within a State water quality standard" (have Reasonable Potential). Thus, assessing whether a pollutant has Reasonable Potential is the fundamental step in determining whether or not a WQBEL is required. For non-priority pollutants, Regional Water Board staff used available monitoring data, receiving water's designated uses, and/or previous permit pollutant limitations to determine Reasonable Potential. For priority pollutants, Regional Water Board staff used the methods prescribed in Section 1.3 of the SIP to determine if the discharge from the Sanitary Plant demonstrates Reasonable Potential.

a. Reasonable Potential Analysis

Using the methods prescribed in Section 1.3 of the SIP, Regional Water Board staff analyzed the effluent data to determine if the discharge from the Sanitary Plant demonstrates Reasonable Potential. The Reasonable Potential Analysis (RPA) compares the effluent data with numeric and narrative Water Quality Objectives (WQOs) in the Basin Plan and numeric Water Quality Criteria (WQC) from the USEPA, the NTR, and the CTR. The Basin Plan objectives and CTR criteria are shown in the Appendices of this Fact Sheet.

As described in the Facility Description, the treated wastewater from the Sanitary Plant is directed to a pumping station where it is combined with treated effluent from the Industrial Plant and then discharged to the NBSU. Either plant may occasionally be used to store or treat flows, spills or overflows from the other to assure that both treatment plants are operated efficiently and that such flows are captured and treated before they can reach receiving waters via the NBSU. Although final effluent flows are combined prior to discharge to the NBSU, the Sanitary Plant and the Industrial Plant are regulated under separate permits to ensure that each plant, independently, is properly operated and maintained by the Discharger.

Attachment F - Fact Sheet

Although the plants operate under separate permits, whenever possible compliance with WQBELs will be determined from samples collected at one combined discharge monitoring point. This contrasts the previous operations, which had separate compliance monitoring points for each plant. With only one monitoring point, there will be thus one set of WQBELs. This is a reasonable approach since it is the combined discharge that would more closely represent the discharge's effects in the receiving water. This one set of WQBELs covers all the pollutants that showed Reasonable Potential at either plant.

b. Reasonable Potential Methodology

Using the methods and procedures prescribed in Section 1.3 of the SIP, Regional Water Board staff analyzed the effluent and background data and the nature of facility operations to determine if the discharge has reasonable potential to cause or contribute to exceedances of applicable site-specific objectives (SSOs) or WQC. Appendix A of this Fact Sheet shows the stepwise process described in Section 1.3 of the SIP.

The RPA requires the identification of a maximum effluent concentration (MEC) for each pollutant based on existing data, while accounting for a limited data set and effluent variability. There are three triggers in determining Reasonable Potential:

- 1) The first trigger is activated if the MEC is greater than the lowest applicable WQO (MEC ≥ WQC), which has been adjusted, if appropriate, for pH, hardness, and translator data. If the MEC is greater than the adjusted WQC, then that pollutant has Reasonable Potential, and a WQBEL is required.
- 2) The second trigger is activated if the observed maximum ambient background concentration (B) is greater than the adjusted WQO (B > WQC), and the pollutant is detected in any of the effluent samples.
- 3) The third trigger is activated if a review of other information determines that a WQBEL is required to protect beneficial uses, even though both MEC and B are less than the WQC. A limitation may be required under certain circumstances to protect beneficial uses.

c. Effluent Data

The Regional Water Board's August 6, 2001 letter titled *Requirement for Monitoring of Pollutants in Effluent and Receiving Water to Implement New Statewide Regulations and Policy* (hereinafter referred to as the Regional Water Board's August 6, 2001 Letter - available online; see Standard Language and Other References Available Online, below) to all permittees formally required the Discharger (pursuant to Section 13267 of the CWC) to initiate or continue to monitor for the priority pollutants using analytical methods that provide the best detection limits reasonably feasible. Regional Water Board staff analyzed this effluent data and the nature of the Sanitary Plant to determine if the discharge

Attachment F - Fact Sheet

has Reasonable Potential. The analysis was based on the effluent monitoring data collected by the Discharger during the previous permit term (January 2002 through July 2006) for most inorganic constituents (arsenic, cadmium, chromium, copper, lead, mercury, nickel, selenium, silver, zinc, and cyanide). For the remaining inorganic constituents (antimony, beryllium, and thallium), monitoring data was available from March 2004 through March 2006. For most of the organic constituents (CTR numbers 16–126), monitoring data from September 2002 through March 2006 was used.

d. Ambient Background Data

Ambient background values are used in the analysis for the calculation of effluent limitations. Ambient background concentrations are the observed detected water column concentrations. The SIP states that for calculating WQBELs, ambient background concentrations are either the observed maximum ambient water column concentrations or, for criteria/objectives intended to protect human health from carcinogenic effects, the arithmetic mean of observed ambient water concentrations. The Regional Monitoring Program (RMP) station at Yerba Buena Island, located in the Central Bay, has been monitored for most of the inorganic (CTR constituent numbers 1–15) and some of the organic (CTR constituent numbers 1–15) toxic pollutants, and these data were used as background data in performing the RPA for this Discharger. For ammonia, which is a non-persistent pollutant, data from the Oyster Point RMP station were used.

Not all the constituents listed in the CTR have been analyzed by the RMP. These data gaps are addressed by the Regional Water Board's August 6, 2001 Letter that formally requires Dischargers (pursuant to Section 13267 of the CWC) to conduct ambient background monitoring and effluent monitoring for those constituents not currently monitored by the RMP and to provide this technical information to the Regional Water Board.

On May 15, 2003, a group of several San Francisco Bay Region Dischargers (known as the Bay Area Clean Water Agencies, or BACWA) submitted a collaborative receiving water study, entitled the *San Francisco Bay Ambient Water Monitoring Interim Report*. This study includes monitoring results from sampling events in 2002 and 2003 for the remaining priority pollutants not monitored by the RMP. The RPA was conducted and the WQBELs were calculated using RMP data from 1993 through 2003 for inorganics and organics at the Yerba Buena Island RMP station, and additional data from the BACWA *Ambient Water Monitoring: Final CTR Sampling Update Report* for the Yerba Buena Island RMP station.

e. Reasonable Potential Determination for the Sanitary Plant

The Maximum Effluent Concentrations (MECs), the most stringent applicable WQOs/WQC, and background concentrations used in the RPA are presented in the following table, along with the RP determination (Yes or No) for each

Attachment F - Fact Sheet

pollutant analyzed. Reasonable Potential was not found for all pollutants, since not all pollutants have applicable WQOs/WQC and for others monitoring data were not available. The details of the RPA for the Sanitary Plant are included in Appendix B of this Fact Sheet and are summarized in Table F-10. The pollutants from the Sanitary Plant that exhibit Reasonable Potential are copper, mercury, nickel, cyanide, aldrin, beta-BHC, 4,4-DDT, 4,4-DDE, dieldrin, endrin, heptachlor, heptachlor epoxide, ammonia and tributyltin.

Table F-10	Summar	of Reasonable Potential Determinat	ion for the Sanitary Plant	ŧ
	Summary	of Reasonable Fotential Determinat	ion for the Samtary Flam	L

CTR #	Priority Pollutants	MEC or Minimum DL ⁽¹⁾⁽²⁾ (μg/l)	Governing WQO/WQC (μg/l)	Maximum Background or Minimum DL ⁽¹⁾⁽²⁾ (µg/l)	RP Determination ⁽³⁾
1	Antimony	0.41	4300	1.8	No
2	Arsenic	5	36	2.46	No
3	Beryllium	<0.5	No Criteria	0.215	Ud
4	Cadmium	0.58	9.4	0.13	No
5a	Chromium (III)	Not Available	No Criteria	Not Available	Ud
5b	Chromium (VI)	6.77	50	4.4	No
6	Copper	13.95	4.2	2.45	Yes
7	Lead	5	8.5	0.80	No
8	Mercury (303d listed)	0.0867	0.025	0.0086	Yes
9	Nickel	14.91	12.6	3.7	Yes
10	Selenium (303d listed)	1.563	5	0.39	No
11	Silver	0.6	2.2	0.052	No
12	Thallium	1.3	6.3	0.21	No
13	Zinc	71.4	86	5.1	No
14	Cyanide	8.5	1.0	< 0.4	Yes
15	Asbestos	Not Available	No Criteria	Not Available	Ud
16	2,3,7,8-TCDD (303d listed)	<9.80E-07	1.4E-08	Not Available	No
	Dioxin-TEQ (303d listed)	<0.00000355	1.4E-08 ⁽⁴⁾	7.10E-08	No
17	Acrolein	<5	780	< 0.5	No
18	Acrylonitrile	<5	0.66	0.03	No
19	Benzene	<0.5	71	< 0.05	No
20	Bromoform	0.6	360	< 0.5	No
21	Carbon Tetrachloride	<0.5	4.4	0.06	No
22	Chlorobenzene	<0.5	21000	< 0.5	No
23	Chlorodibromomethane	1	34	< 0.05	No
24	Chloroethane	0.075	No Criteria	< 0.5	Ud
25	2-Chloroethylvinyl ether	<0.5	No Criteria	< 0.5	Ud
26	Chloroform	11	No Criteria	< 0.5	Ud
27	Dichlorobromomethane	5	46	< 0.05	No
28	1,1-Dichloroethane	<0.5	No Criteria	< 0.05	Ud
29	1,2-Dichloroethane	<0.5	99	0.04	No
30	1,1-Dichloroethylene	<0.5	3.2	< 0.5	No
31	1,2-Dichloropropane	<0.5	39	< 0.05	No
32	1,3-Dichloropropylene	<0.5	1700	Not Available	No
33	Ethylbenzene	<0.5	29000	< 0.5	No
34	Methyl Bromide	0.59	4000	< 0.5	No
35	Methyl Chloride	<0.5	No Criteria	< 0.5	Ud
36	Methylene Chloride	0.485	1600	0.5	No
37	1,1,2,2-Tetrachloroethane	<0.5	11	< 0.05	No
38	Tetrachloroethylene	<0.5	8.85	< 0.05	No

Attachment F – Fact Sheet

CITY AND COUNTY OF SAN FRANCISCO SAN FRANCISCO INTERNATIONAL AIRPORT, MEL LEONG TREATMENT PLANT SANITARY PLANT REVISED TENTATIVE ORDER

JULY 26, 2007

CTR #	Priority Pollutants	MEC or Minimum DL ⁽¹⁾⁽²⁾ (μg/l)	Governing WQO/WQC (μg/l)	Maximum Background or Minimum DL ⁽¹⁾⁽²⁾ (μg/l)	RP Determination ⁽³⁾
39	Toluene	0.46	200000	< 0.3	No
40	1,2-Trans-Dichloroethylene	<0.5	140000	< 0.5	No
41	1,1,1-Trichloroethane	<0.5	No Criteria	< 0.5	Ud
42	1,1,2-Trichloroethane	<0.5	42	< 0.05	No
43	Trichloroethylene	<0.5	81	< 0.5	No
44	Vinyl Chloride	<0.5	525	< 0.5	No
45	2-Chlorophenol	<1.05	400	< 1.2	No
46	2,4-Dichlorophenol	<1.2	790	< 1.3	No
47	2,4-Dimethylphenol	<1	2300	< 1.3	No
48	2-Methyl- 4,6-Dinitrophenol	<1	765	< 1.2	No
49	2,4-Dinitrophenol	<3.89	14000	< 0.7	No
50	2-Nitrophenol	<1.86	No Criteria	< 1.3	Ud
51	4-Nitrophenol	<1.96	No Criteria	< 1.6	Ud
52	3-Methyl 4-Chlorophenol	<1	No Criteria	< 1.1	Ud
53	Pentachlorophenol	<1.04	7.9	< 1.0	No
54	Phenol	<1	4600000	< 1.3	No
55	2,4,6-Trichlorophenol	<1.88	6.5	< 1.3	No
56	Acenaphthene	<0.52	2700	0.0015	No
57	Acenaphthylene	<0.39	No Criteria	0.00053	Ud
58	Anthracene	<0.02	110000	0.0005	No
59	Benzidine	<2.5	0.00054	< 0.0015	No
60	Benzo(a)Anthracene	< 0.05	0.049	0.0053	No
61	Benzo(a)Pyrene	<0.05	0.049	0.00029	No
62	Benzo(b)Fluoranthene	<0.1	0.049	0.0046	No
63	Benzo(ghi)Perylene	<0.09	No Criteria	0.0027	Ud
64	Benzo(k)Fluoranthene	<0.05	0.049	0.0015	No
65	Bis(2-Chloroethoxy)Methane	<0.97	No Criteria	< 0.3	Ud
66	Bis(2-Chloroethyl)Ether	<0.97	1.4	< 0.3	No
67	Bis(2-Chloroisopropyl)Ether	<0.81	170000	Not Available	No
68	Bis(2-Ethylhexyl)Phthalate	<0.69	5.9	< 0.5	No
69	4-Bromophenyl Phenyl Ether	<1	No Criteria	< 0.23	Ud
70	Butylbenzyl Phthalate	<0.26	5200	< 0.52	No
70	2-Chloronaphthalene	<1	4300	< 0.3	No
72	4-Chlorophenyl Phenyl Ether	<0.89	No Criteria	< 0.3	Ud
72	Chrysene	<0.09	0.049	0.0024	No
73	Dibenzo(a,h)Anthracene	<0.9	0.049	0.00024	No
74	1,2-Dichlorobenzene	<0.09	17000	< 0.8	No
75	1.3-Dichlorobenzene	<0.5	2600	< 0.8	No
76	1,4-Dichlorobenzene	0.13	2600	< 0.8	No
78	3,3 Dichlorobenzidine	<0.9	0.077	< 0.001	No
78	Diethyl Phthalate	<0.9	120000	< 0.001	No
80	Dimethyl Phthalate	<1	2900000	< 0.24	No
81	Dinethyl Phthalate	<0.87	12000	< 0.24	No
82	2,4-Dinitrotoluene	<1	9.1	< 0.27	No
83	2,4-Dinitrotoluene	<1.29	No Criteria	< 0.29	Ud
84	Di-n-Octyl Phthalate	2	No Criteria	< 0.38	Ud
85	1,2-Diphenylhydrazine	<1	0.54	0.0037	No
86	Fluoranthene	<0.1	370	0.0037	No
87	Fluorene	<0.1	14000	0.00208	No
88		<0.1	0.00077	0.00208	No
88	Hexachlorobenzene Hexachlorobutadiene	<0.98	50	< 0.3	No

Attachment F - Fact Sheet

CITY AND COUNTY OF SAN FRANCISCO SAN FRANCISCO INTERNATIONAL AIRPORT, MEL LEONG TREATMENT PLANT SANITARY PLANT REVISED TENTATIVE ORDER

JULY 26, 2007

CTR #	Priority Pollutants	MEC or Minimum DL ⁽¹⁾⁽²⁾ (μg/l)	Governing WQO/WQC (μg/l)	Maximum Background or Minimum DL ⁽¹⁾⁽²⁾ (µg/I)	RP Determination ⁽³⁾
90	Hexachlorocyclopentadiene	<1	17000	< 0.31	No
91	Hexachloroethane	<1	8.9	< 0.2	No
92	Indeno(1,2,3-cd)Pyrene	<0.1	0.049	0.004	No
93	Isophorone	<0.95	600	< 0.3	No
94	Naphthalene	<1	No Criteria	0.0023	Ud
95	Nitrobenzene	<0.71	1900	< 0.25	No
96	N-Nitrosodimethylamine	<0.1	8.1	< 0.3	No
97	N-Nitrosodi-n-Propylamine	<0.84	1.4	< 0.001	No
98	N-Nitrosodiphenylamine	<0.94	16	< 0.001	No
99	Phenanthrene	<0.93	No Criteria	0.0061	Ud
100	Pyrene	<0.1	11000	0.0051	No
101	1,2,4-Trichlorobenzene	<0.94	No Criteria	< 0.3	Ud
102	Aldrin	0.009	0.00014	Not Available	Yes
103	alpha-BHC	< 0.005	0.013	0.000496	No
104	beta-BHC	0.13	0.046	0.000413	Yes
105	gamma-BHC	0.036	0.063	0.0007034	No
106	delta-BHC	0.097	No Criteria	0.000042	Ud
107	Chlordane (303d listed)	<0.1	0.00059	0.00018	No
108	4,4'-DDT (303d listed)	0.053	0.00059	0.000066	Yes
109	4,4'-DDE (linked to DDT)	0.05	0.00059	0.000693	Yes
110	4,4'-DDD	<0.03	0.00084	0.000313	No
111	Dieldrin (303d listed)	0.014	0.00014	0.000264	Yes
112	alpha-Endosulfan	<0.01	0.0087	0.000031	No
113	beta-Endolsulfan	<0.01	0.0087	0.000069	No
114	Endosulfan Sulfate	<0.03	240	0.0000819	No
115	Endrin	0.021	0.0023	0.000036	Yes
116	Endrin Aldehyde	<0.01	0.81	Not Available	No
117	Heptachlor	0.26	0.00021	0.000019	Yes
118	Heptachlor Epoxide	0.022	0.00011	0.00002458	Yes
119-125	PCBs sum (303d listed)	<0.47	0.00017	Not Available	No
126	Toxaphene	<0.5	0.00020	Not Available	No
	Ammonia ⁽⁴⁾	118,000	1,520	210	Yes
	Tributylin ⁽⁵⁾	0.019	0.061 ⁽⁴⁾	< 0.001	Yes
	Total PAHs	<0.02	15	0.26	No

The Maximum Effluent Concentration (MEC) or maximum background concentration is the actual detected concentration unless there is a "<" sign before it, in which case the value shown is the minimum detection level.

(2) The MEC or maximum background concentration is "Not Available" when there are no monitoring data for the constituent.

= Yes, if MEC > WQO/WQC, or B > WQO/WQC and MEC is detected;

= No, if MEC and B are < WQO/WQC or all effluent data are undetected;

= Undetermined (Ud), if no criteria have been promulgated.

⁽⁴ See Section C.4.b, p F-33 of this Fact Sheet for an explanation of the WQO for ammonia.

⁽⁵⁾ WQC translated from a narrative objective in the Basin Plan. For tributyltin WQC are discussed in EPA 822-R-03-031, December 2003 Ambient Aquatic Life Water Quality Criteria for Tributyltin (TBT) – Final.

(1) Constituents with insufficient monitoring data. The Discharger has performed sampling and analysis for the constituents listed in the CTR. This data set was used to perform the RPA. In some cases, Reasonable Potential

Attachment F – Fact Sheet

(3)

RPA Results

cannot be determined because effluent data are limited, or ambient background concentrations are not available. The Discharger will continue to monitor for these constituents in the effluent using analytical methods that provide the best feasible detection limits. When additional data become available, a RPA will be conducted to determine whether to add numeric effluent limitations to this Order or to continue monitoring (VI Provisions C.2.a).

(2) Constituents with no Reasonable Potential. For constituents that do not demonstrate Reasonable Potential, monitoring is still required. If concentrations of these constituents increase significantly, the Discharger will be required to investigate the source(s) of the increase(s). Remedial measures are required if the increases pose a threat to water quality in the receiving water.

f. Reasonable Potential Determination for the Industrial Plant

There will be one single compliance monitoring point for WQBELs in the discharges from both the Sanitary and Industrial Plants. As a consequence, the discharges will be combined before the monitoring point, E-001A. Any constituent shown to have reasonable potential in the discharge from the Industrial Plant could, in combination with the sanitary discharge, have reasonable potential at the combined monitoring point and vice versa.

A reasonable potential analysis for the Industrial Plant was conducted, as shown in Appendix A of this Fact Sheet and a summary is shown in Table F-11. The constituents that exhibited Reasonable Potential for the Industrial Plant were copper, lead, mercury, nickel, cyanide, dioxin-TEQ, alpha-BHC, endrin, heptachlor and ammonia. Of these constituents, lead, dioxin-TEQ, and alpha-BHC did not exhibit reasonable potential in the effluent from the Sanitary Plant.

CTR #	Priority Pollutants	MEC or Minimum DL ⁽¹⁾⁽²⁾ (μg/l)	Governing WQO/WQC (μg/l)	Maximum Background or Minimum DL ⁽¹⁾⁽²⁾ (µg/I)	RPA Results ⁽³⁾
1	Antimony	3	4300	1.8	No
2	Arsenic	9.87	36	2.46	No
3	Beryllium	<0.5	No Criteria	0.215	Ud
4	Cadmium	2.365	9.4	0.13	No
5a	Chromium (III)	No Data	No Criteria	Not Available	Ud
5b	Chromium (VI)	21.9	50	4.4	No
6	Copper	41.296	4.2	2.45	Yes
7	Lead	71.28	8.5	0.80	Yes
8	Mercury (303d listed)	0.034	0.025	0.0086	Yes
9	Nickel	29.935	12.6	3.7	Yes
10	Selenium (303d listed)	1.402	5	0.39	No
11	Silver	0.305	2.2	0.052	No

Table F-11. Summary of Reasonable Potential Determination for the – Industrial Plant

Attachment F – Fact Sheet

CITY AND COUNTY OF SAN FRANCISCO SAN FRANCISCO INTERNATIONAL AIRPORT, MEL LEONG TREATMENT PLANT SANITARY PLANT REVISED TENTATIVE ORDER

JULY 26, 2007

CTR #	Priority Pollutants	MEC or Minimum DL ⁽¹⁾⁽²⁾ (μg/l)	Governing WQO/WQC (μg/l)	Maximum Background or Minimum DL ⁽¹⁾⁽²⁾ (µg/I)	RPA Results ⁽³⁾
12	Thallium	0.3	6.3	0.21	No
13	Zinc	56.64	86	5.1	No
14	Cyanide	8.5	1.0	< 0.4	Yes
15	Asbestos	No Data	No Criteria	Not Available	Ud
16	2,3,7,8-TCDD (303d listed)	<8.23E-07	1.4E-08	Not Available	No
	Dioxin-TEQ (303d listed)	4.74E-07	1.4E-08 ⁽⁴⁾	7.10E-08	Yes
17	Acrolein	<5	780	< 0.5	No
18	Acrylonitrile	<5	0.66	0.03	No
19	Benzene	<0.5	71	< 0.05	No
20	Bromoform	85	360	< 0.5	No
21	Carbon Tetrachloride	<0.5	4.4	0.06	No
22	Chlorobenzene	<0.5	21000	< 0.5	No
23	Chlorodibromomethane	22	34	< 0.05	No
23	Chloroethane	<0.5	No Criteria	< 0.5	Ud
25	2-Chloroethylvinyl ether	<0.5	No Criteria	< 0.5	Ud
25	Chloroform	5.6	No Criteria	< 0.5	Ud
20	Dichlorobromomethane	8.5	46	< 0.05	No
28	1,1-Dichloroethane	<0.5	No Criteria	< 0.05	Ud
20	1,2-Dichloroethane	<0.5	99	0.04	No
30	1,1-Dichloroethylene	<0.5	3.2	< 0.5	No
30	1.2-Dichloropropane	<0.5	39	< 0.05	No
	,	<0.5			
32	1,3-Dichloropropylene	0.407	1700	Not Available	No
33	Ethylbenzene	0.407	29000	< 0.5	No
34	Methyl Bromide		4000	< 0.5	No
35	Methyl Chloride	<0.5	No Criteria	< 0.5	Ud
36	Methylene Chloride		1600	0.5	No
37	1,1,2,2-Tetrachloroethane	<0.5	11	< 0.05	No
38	Tetrachloroethylene	<0.5	8.85	< 0.05	No
39	Toluene	2.33	200000	< 0.3	No
40	1,2-Trans-Dichloroethylene	<0.5	140000	< 0.5	No
41	1,1,1-Trichloroethane	0.7	No Criteria	< 0.5	Ud
42	1,1,2-Trichloroethane	<0.5 <0.5	42	< 0.05	No
43	Trichloroethylene		81	< 0.5	No
44	Vinyl Chloride	<0.5	525	< 0.5	No
45	2-Chlorophenol	<1.05	400	< 1.2	No
46	2,4-Dichlorophenol	<1.2	790	< 1.3	No
47	2,4-Dimethylphenol	<1	2300	< 1.3	No
48	2-Methyl- 4,6-Dinitrophenol	<1	765	< 1.2	No
49	2,4-Dinitrophenol	<3.89	14000	< 0.7	No
50	2-Nitrophenol	<1.86	No Criteria	< 1.3	Ud
51	4-Nitrophenol	<1.96	No Criteria	< 1.6	Ud
52	3-Methyl 4-Chlorophenol	<1	No Criteria	< 1.1	Ud
53	Pentachlorophenol	<1.04	7.9	< 1.0	No
54	Phenol	<1	4600000	< 1.3	No
55	2,4,6-Trichlorophenol	<1.88	6.5	< 1.3	No
56	Acenaphthene	<0.52	2700	0.0015	No
57	Acenaphthylene	<0.39	No Criteria	0.00053	Ud
58	Anthracene	<0.02	110000	0.0005	No
59	Benzidine	<2.5	0.00054	< 0.0015	No
60	Benzo(a)Anthracene	<0.05	0.049	0.0053	No
61	Benzo(a)Pyrene	<0.05	0.049	0.00029	No

Attachment F – Fact Sheet

CITY AND COUNTY OF SAN FRANCISCO SAN FRANCISCO INTERNATIONAL AIRPORT, MEL LEONG TREATMENT PLANT SANITARY PLANT REVISED TENTATIVE ORDER

JULY 26, 2007

CTR #	Priority Pollutants	MEC or Minimum DL ⁽¹⁾⁽²⁾ (μg/l)	Governing WQO/WQC (μg/l)	Maximum Background or Minimum DL ⁽¹⁾⁽²⁾ (μg/l)	RPA Results ⁽³⁾
62	Benzo(b)Fluoranthene	<0.1	0.049	0.0046	No
63	Benzo(ghi)Perylene	<0.09	No Criteria	0.0027	Ud
64	Benzo(k)Fluoranthene	<0.05	0.049	0.0015	No
65	Bis(2-Chloroethoxy)Methane	<0.97	No Criteria	< 0.3	Ud
66	Bis(2-Chloroethyl)Ether	<0.97	1.4	< 0.3	No
67	Bis(2-Chloroisopropyl)Ether	<0.81	170000	Not Available	No
68	Bis(2-Ethylhexyl)Phthalate	<0.69	5.9	< 0.5	No
69	4-Bromophenyl Phenyl Ether	<1	No Criteria	< 0.23	Ud
70	Butylbenzyl Phthalate	<0.95	5200	< 0.52	No
71	2-Chloronaphthalene	<1	4300	< 0.3	No
72	4-Chlorophenyl Phenyl Ether	<0.89	No Criteria	< 0.3	Ud
73	Chrysene	<0.9	0.049	0.0024	No
74	Dibenzo(a,h)Anthracene	<0.09	0.049	0.00064	No
75	1.2-Dichlorobenzene	<0.5	17000	< 0.8	No
76	1,3-Dichlorobenzene	<0.5	2600	< 0.8	No
77	1,4-Dichlorobenzene	<0.5	2600	< 0.8	No
78	3,3 Dichlorobenzidine	<0.9	0.077	< 0.001	No
79	Diethyl Phthalate	<1	120000	< 0.24	No
80	Dimethyl Phthalate	<1	2900000	< 0.24	No
81	Di-n-Butyl Phthalate	<0.87	12000	< 0.5	No
82	2.4-Dinitrotoluene	<1	9.1	< 0.27	No
83	2,6-Dinitrotoluene	<1.29	No Criteria	< 0.29	Ud
84	Di-n-Octyl Phthalate	2	No Criteria	< 0.38	Ud
85	1,2-Diphenylhydrazine	<1	0.54	0.0037	No
86	Fluoranthene	<0.1	370	0.0037	No
87	Fluorene	<0.1	14000	0.00208	No
88	Hexachlorobenzene	<0.98	0.00077	0.000202	No
89	Hexachlorobutadiene	<0.50	50	< 0.3	No
90	Hexachlorocyclopentadiene	<1	17000	< 0.31	No
91	Hexachloroethane	<1	8.9	< 0.2	No
92	Indeno(1,2,3-cd)Pyrene	<0.1	0.049	0.004	No
93	Isophorone	<0.1	600	< 0.3	No
93	Naphthalene	<0.95	No Criteria	0.0023	Ud
94 95	Nitrobenzene	<0.71	1900	< 0.25	No
95 96		<0.1	8.1	< 0.25	No
96	N-Nitrosodimethylamine	-	1.4		No
97 98	N-Nitrosodi-n-Propylamine N-Nitrosodiphenylamine	<0.84 <0.94	1.4	< 0.001 < 0.001	NO
98	Phenanthrene				Ud
100		<0.93 <0.1	No Criteria 11000	0.0061 0.0051	
100	Pyrene			< 0.3	No Ud
	1,2,4-Trichlorobenzene Aldrin	<0.94	No Criteria	< 0.3 Not Available	
102 103		<0.005 0.051	0.00014	0.000496	No Yes
103	alpha-BHC	0.051	0.013		
	beta-BHC		0.046	0.000413	No
105	gamma-BHC	< 0.005	0.063	0.0007034	No
106	delta-BHC	< 0.005	No Criteria	0.000042	Ud
107	Chlordane (303d listed)	< 0.005	0.00059	0.00018	No
108	4,4'-DDT (303d listed)	<0.01	0.00059	0.000066	No
109	4,4'-DDE (linked to DDT)	<0.01	0.00059	0.000693	No
110	4,4'-DDD	<0.03	0.00084	0.000313	No
111	Dieldrin (303d listed)	<0.01	0.00014	0.000264	No
112	alpha-Endosulfan	<0.01	0.0087	0.000031	No

Attachment F - Fact Sheet

(3)

JULY 26 2007

CTR #	Priority Pollutants	MEC or Minimum DL ⁽¹⁾⁽²⁾ (μg/l)	Governing WQO/WQC (μg/l)	Maximum Background or Minimum DL ⁽¹⁾⁽²⁾ (µg/I)	RPA Results ⁽³⁾
113	beta-Endolsulfan	<0.01	0.0087	0.000069	No
114	Endosulfan Sulfate	<0.03	240	0.0000819	No
115	Endrin	0.01	0.0023	0.000036	Yes
116	Endrin Aldehyde	<0.01	0.81	Not Available	No
117	Heptachlor	0.035	0.00021	0.000019	Yes
118	Heptachlor Epoxide	<0.005	0.00011	0.00002458	No
119-125	PCBs sum (303d listed)	0.47	0.00017	Not Available	No
126	Toxaphene	<0.5	0.0002	Not Available	No
	Ammonia ⁽⁴⁾	6,900	1,520	210	Yes
	Tributylin ⁽⁵⁾	<0.005	0.061 ⁽⁴⁾	< 0.005	No
	Total PAHs	<0.02	15	0.26	No

The Maximum Effluent Concentration (MEC) or maximum background concentration is the actual detected concentration unless there is a "<" sign before it, in which case the value shown is the minimum detection level.

(2) The MEC or maximum background concentration is "Not Available" when there are no monitoring data for the constituent.

RPA Results = Yes, if MEC > WQO/WQC, or B > WQO/WQC and MEC is detected; = No, if MEC and B are < WQO/WQC or all effluent data are undetected; = Undetermined (Ud), if no criteria have been promulgated;

(4) See Section C.4.b, p F-33 of this Fact Sheet for an explanation of the WQO for ammonia.

(5) WQC translated from a narrative objective in the Basin Plan. For tributyltin WQC are discussed in EPA 822-R-03-031, December 2003 Ambient Aquatic Life Water Quality Criteria for Tributyltin (TBT) - Final.

4. Water Quality Based Effluent Limitation (WQBEL) Calculations.

a. Constituents with Reasonable Potential

Reasonable potential analyses were conducted on the discharges from the Sanitary and Industrial Plants. These are shown in detail in Table 3 of Appendices A and B to this Fact sheet and are summarized in Table F-10 and Table F-11 above. Constituents with reasonable potential that were found in either the discharge from the Sanitary Plant or from the Industrial Plant, and thus requiring calculations to determine WQBELs, are:

Table F-12 Constituents with Reasonable Potential.

CTR #	Constituent
6	Copper
7	Lead
8	Mercury
9	Nickel
14	Cyanide
	Dioxin-TEQ
102	Aldrin

Attachment F - Fact Sheet

103	Alpha-BHC
104	Beta-BHC
108	4,4-DDT
109	4,4-DDE
111	Dieldrin
115	Endrin
117	Heptachlor
118	Heptachlor Epoxide
	Ammonia
	Tributyltin

The WQBELs are based on appropriate WQOs/WQC and the procedures specified in Section 1.4 of the SIP as explained below.

b. Applicable Water Quality Objectives and Criteria

The WQO or WQC used for each pollutant with reasonable potential is shown in Table F-13. Additional information regarding the derivation of WQOs and WQC is provided for specific pollutants below.

Table F-13 Summary of Water Quality Criteria or Objectives for Constituents with Reasonable Potential.

CTR #		WQC/WQO µg/l Aquatic life-	WQC/WQO µg/l Aquatic life-	WQC/WQO µg/l human	Basis
	Pollutant	chronic	acute	health	
6	Connor	10	13		Basin Plan and CTR saltwater
0	Copper	10	13		aquatic life Basin Plan and CTR saltwater
7	Lood	8.5	221		
/	Lead	8.5	221		aquatic life
8	Manager	0.025	2.1	0.051	Basin Plan saltwater aquatic life and CTR human health
8	Mercury	0.025	Z. I	0.051	
					Basin Plan and CTR saltwater
0	NR ali al	10	07	1000	aquatic life and CTR human
9	Nickel	13	87	4600	health
	A				NTR saltwater aquatic life and
14	Cyanide	1	1	220000	human health
					Basin Plan narrative
	Dioxin-TEQ			1.4E-08	(bioaccumulation)
					CTR saltwater aquatic life and
102	Aldrin		1.3	0.00014	human health
103	Alpha-BHC			0.013	CTR Human health
104	Beta-BHC			0.046	CTR Human health
108	4,4-DDT			0.00059	CTR Human health
100	4,4-001			0.00059	
109	4,4-DDE			0.00059	CTR Human health
					CTR saltwater aquatic life and
111	Dieldrin	0.0019	0.71	0.00014	human health
115	Endrin	0.0023	0.037	0.81	CTR saltwater aquatic life and

Attachment F – Fact Sheet

CTR #	Pollutant	WQC/WQO µg/l Aquatic life- chronic	WQC/WQO µg/l Aquatic life- acute	WQC/WQO µg/l human health	Basis
					human health
117	Heptachlor	0.0036	0.053	0.00021	CTR saltwater aquatic life and human health
118	Heptachlor Epoxide	0.0036	0.053	0.00011	CTR saltwater aquatic life and human health
	Ammonia	1,500	14,000		Basin Plan
	Tributyltin	0.0074	0.42		Basin Plan narrative (toxicity)

Copper: The salt water acute and chronic objectives from the Basin Plan and the CTR for copper for protection of aquatic life are 13 µg/l and 10 µg/l, respectively. These objectives were determined using site-specific translators of 0.74 (chronic) and 0.88 (acute), as recommended by the Clean Estuary Partnership's *North of Dumbarton Bridge Copper and Nickel Development and Selection of Final Translators (2005)*. Site-specific translators were applied to the chronic (3.1 µg/l dissolved metal) and acute (4.8 µg/l dissolved metal) criteria of the Basin Plan and the CTR. In addition, a water effects ratio (WER) of 2.4, as recommended by the Clean Estuary Partnership's *North of Dumbarton Bridge Copper and Nickel Site-Specific Objective (SSO) Derivation (December 2004),* was applied, in accordance with USEPA guidance – Interim Guidance on Determination and Use of Water Effect Ratios for Metals (EPA-823-B-94-001).

Nickel: The salt water acute and chronic objectives from the Basin Plan and the CTR for nickel for protection of aquatic life are 87 μ g/l and 13 μ g/l, respectively. These objectives were determined using site-specific translators of 0.65 (chronic) and 0.85 (acute), as recommended by the Clean Estuary Partnership's *North of Dumbarton Bridge Copper and Nickel Development and Selection of Final Translators* (2005). Site-specific translators were applied to the chronic (8.2 μ g/l dissolved metal) and acute (74 μ g/l dissolved metal) criteria of the Basin Plan and the CTR.

Dioxin-TEQ: The Basin Plan contains a narrative WQO for bioaccumulative substances: "Many pollutants can accumulate on particulates, in sediments, or bioaccumulate in fish and other aquatic organisms. Controllable water quality factors shall not cause a detrimental increase in concentrations of toxic substances found in bottom sediments or aquatic life. Effects on aquatic organism, wildlife and human health will be considered." This narrative WQO applies to dioxin and furan compounds, based in part on the consensus of the scientific community that these compounds associate with particulates, accumulate in sediments, and bioaccumulate in the fatty tissue of fish and other organisms. USEPA's 303(d) listing determined that the narrative objective for bioaccumulative pollutants was not met in San Francisco Bay

Attachment F - Fact Sheet

because of the levels of dioxins and furans in fish tissue, and dioxins and furans are controllable water quality factors.

The CTR establishes a numeric human health WQO of 0.014 picogram per liter for 2,3,7,8-tetrachlorinated dibenzo-p-dioxin (2,3,7,8-TCDD) based on consumption of aquatic organisms. The preamble of the CTR states that California NPDES permits should use toxicity equivalents (TEQs) where dioxin-like compounds have a reasonable potential with respect to narrative criteria. In USEPA's National Recommended WQOs, December 2002, USEPA published the 1998 World Health Organization Toxicity Equivalence Factor (TEF) scheme. In addition, the CTR preamble states USEPA's intent to adopt revised WQC guidance subsequent to their health reassessment for dioxin-like compounds. Therefore, the narrative bioaccumulation objective is translated into a numeric criterion expressed in 2,3,7,8-TCDD equivalents (or dioxin-TEQ) based on the CTR criterion for 2,3,7,8-TCDD and the application of the Toxic Equivalence Factors (TEFs) for dioxins and furans adopted by the World Health Organization in 1998.

Ammonia: The Basin Plan contains WQOs for un-ionized ammonia (ammonia) of 0.025 mg/l as annual median, 0.16 mg/l as a maximum north of the Golden Gate Channel, and 0.4 mg/l as a maximum south of the Golden Gate Channel. This permit assumes a translation of ammonia to total ammonia concentrations as nitrogen because there are no sampling and laboratory analytical methods that will measure only ammonia. Because the fraction of ammonia in total ammonia concentrations that are protective of beneficial uses will vary throughout the Bay. Therefore the Board recommends using the closest Regional Monitoring Program (RMP) station to an outfall to determine the percentage of total ammonia in a discharge that will be converted to toxic ammonia in the receiving water.

To convert the chronic ammonia WQO to an equivalent total ammonia concentration, the median ammonia fraction is used. To convert the acute ammonia WQO to an equivalent total ammonia concentration, the 90th percentile ammonia fraction is used

At the nearest Regional Monitoring Program station, Oyster point, for receiving water the observed maximum total ammonia concentration (as N) that includes both ammonia and the ammonium ion is 0.22 mg/l, The observed median concentration at this station was 0.10 mg/l. The WQO for ammonia has been calculated at 1,520 μ g/l for chronic toxic effects and 14,450 μ g/l for acute toxic effects.

Tributyltin: The Basin Plan contains a narrative WQO for toxicity: "All waters shall be maintained free of toxic substances in concentrations that are lethal to or that produce other detrimental responses in aquatic organisms." This narrative WQO applies to tributyltin because it is a highly toxic biocide that is a

Attachment F - Fact Sheet

problem in the aquatic environment. USEPA has developed water quality criteria (for freshwater and saltwater) for tributyltin (TBT) through its authority under Section 304(a) of the Clean Water Act [Ambient Aquatic Life Water Quality Criteria for Tributyltin (TBT) – Final EPA-822-031 December 2003]. Therefore the narrative toxicity objective is translated into numeric criteria expressed as 0.0074 µg/l for chronic toxic effects and 0.042 µg/l for acute toxic effects.

c. Factors in Calculating WQBELs

(1) Coefficient of Variation

One factor used to calculate WQBELs for an existing discharge is the coefficient of variation (CV), a statistical parameter reflecting the variability of pollutant concentrations in the discharge. Actual discharge data are typically analyzed to determine CVs. An individual CV could be calculated for each constituent at the Sanitary Plant by itself. However, no sampling data are available for the new combined sampling point EFF-001A. This point reflects the combined flows from both the Sanitary and Industrial Plants. When such data are unavailable, the SIP allows for a default CV of 0.6 to be used in the WQBEL calculations. Therefore, WQBEL calculations for pollutants in the combined outflow use the default CV value of 0.6. CVs for individual constituents at the Sanitary Plant may be greater than 0.6 but combining the Sanitary and Industrial Plants flows should attenuate the variability of the combined discharge concentrations.

For cyanide, however, a different CV has been used. When effluent is chlorinated, experience has shown that the analytical method used for cyanide indicates the false presence of cyanide. Such is the case for samples collected from sampling point EFF-001San or EFF-001A. To avoid this, samples for cyanide analysis are collected after the effluent has been dechlorinated. Dechlorinated samples can be collected from sampling point EFF-002. Unlike sampling point EFF-001A, there are sampling data for cyanide from point EFF-002 and these data were used to calculate the CV (0.76) to determine effluent limits.

(2) Dilution

Credit for dilution of the discharge within the receiving water may be granted if assimilative capacity exists. Pursuant to Section 1.4.2.1 of the SIP, dilution credit may be limited or denied on a pollutant-by-pollutant basis. In response to the State Water Board's Order No. 2001-06, the Regional Water Board has evaluated the assimilative capacity of the receiving water for 303(d)-listed pollutants for which the Discharger has reasonable potential to cause or contribute to an excursion above any State water quality standard in its discharge. The evaluation included a review of RMP data, effluent data, and WQOs/WQC. From this evaluation, it was determined that the assimilative capacity is highly variable because of the complex hydrology of the receiving

Attachment F - Fact Sheet

water. Therefore, there is uncertainty associated with the representative nature of the appropriate ambient background data to conclusively quantify the assimilative capacity of the receiving water.

- (i) For non-bioaccumulative pollutants (except ammonia and cyanide), a conservative allowance of 10:1 dilution for discharges to the Bay has been assigned for protection of beneficial uses. The basis for limiting dilution to 10:1 is that (1) no more than 10:1 dilution was granted in the previous Order, (2) the Basin Plan's discharge prohibition number 1 generally prohibits discharges without a 10:1 dilution, and (3) SIP Section 1.4.2 allows for limiting the dilution credit.
 - A far-field background station is appropriate because the receiving water body is a very complex estuarine system with highly variable and seasonal upstream freshwater inflows and diurnal tidal saltwater inputs.
 - Because of the complex hydrology of the San Francisco Bay, a mixing zone has not been established.
 - Previous dilution studies do not fully account for the cumulative effects of other wastewater discharges to the system.
 - The SIP allows limiting a mixing zone and dilution credit for persistent pollutants (e.g., copper, silver, nickel, and lead).

The main justification for using a 10:1 dilution credit is the uncertainty in accurately determining both ambient background and the mixing zone in a complex estuarine system with multiple wastewater discharges.

(ii) For certain bioaccumulative pollutants, based on best professional judgment, dilution credit is not included in calculating the final WQBELs. This determination is based on available data on concentrations of these pollutants in aquatic organisms, sediment, and the water column.

The Regional Water Board placed mercury on the CWA Section 303(d) list. USEPA then added dioxin and furan compounds, dieldrin, and 4,4-DDT to the CWA Section 303(d) list (and 4,4-DDE is related to 4,4-DDT). The following factors suggest that there is no more assimilative capacity in the Bay for these pollutants. San Francisco Bay fish tissue data show that these pollutants exceed screening levels. The fish tissue data are contained in *Contaminant Concentrations in Fish from San Francisco Bay 1997* (May 1997). Denial of dilution credits for these pollutants is further justified by fish advisories for the San Francisco Bay. The Office of Environmental Health and Hazard Assessment (OEHHA) performed a preliminary review of the data from the 1994 San Francisco Bay. The results of the study showed elevated levels of chemical contaminants in the fish tissues. Based on these results,

Attachment F - Fact Sheet

OEHHA issued an interim consumption advisory covering certain fish species from the Bay in December 1994. This interim consumption advice was issued and is still in effect owing to health concerns based on exposure to sport fish from the Bay contaminated with mercury, dioxins, and pesticides (e.g., dieldrin and 4,4-DDT). A dilution credit cannot be granted when there is no assimilative capacity. Section 2.1.1 of the SIP states that, for bioaccumulative compounds on the 303(d) list, the Regional Water Board should consider whether mass-loading limitations should be limited to current levels. The Regional Water Board finds that mass-loading limitations are warranted for mercury to ensure that this discharge does not contribute further to impairment of the narrative objective for bioaccumulation.

(iii) For ammonia, a non-persistent pollutant, estimated actual initial dilution levels have been used to calculate the effluent limit. This is justified because ammonia would be quickly dispersed and degraded to a non-toxic state very rapidly. An engineering study on the actual dilution was performed by the Airfield Development Engineering Consultant on behalf of the NBSU and submitted on December 12, 2000. This was part of a larger study to estimate hydrodynamic impacts on the Bay by the proposed runway extension.

The discharge is pumped through a 60" pipe to a 654-ft diffuser section located approximately 5,200 ft offshore, at a depth 20 feet below mean lower low water, from Pt. San Bruno. The diffuser consists of 66 three-inch openings spaced 7-ft apart. At a point in the immediate vicinity of the diffuser a 74:1 instant dilution was calculated using the CORMIX model to estimate mixing of the effluent under tidal conditions. Dilution rates at other points were estimated. At a point approximately 1.5 km from the diffuser into the Bay (to the east), a dilution of 270:1 was estimated. In calculating the water quality based effluent limits (maximum daily and average monthly) the lowest dilution rate, i.e. 74:1 (or D = 73), was used.

(iv) For cyanide, a non-persistent pollutant that quickly disperses and degrades like ammonia, a dilution rate of 73:1 (or D = 72) was used to calculate the water quality based effluent limits. Whereas "full" dilution of 74:1 was granted for ammonia, less dilution is granted for cyanide because SIP Section 1.4.2.2 dictates that mixing zones be a small as practicable. Limiting dilution is equivalent to decreasing the size of the allowed mixing zone. The different approach for cyanide (versus ammonia) reflects the fact that cyanide has been regulated in permits for decades in this region. As a result of past conservative policies and changes in policies and standards, the process for deriving effluent limits for cyanide are more stringent than those for ammonia to comply with antidegradation. In other words, because past policies have resulted in very stringent limitations, to backslide from these limits, CWA 303(d)(4) provides that there must be compliance with antidegradation policies.

Attachment F – Fact Sheet

Since the background documentation for the proposed cyanide site-specific objectives included an antidegradation analysis, which concluded that certain effluent limitations resulting from implementation of the site-specific objectives (assuming 10:1 dilution) would not degrade water quality, the dilution credit used here is the dilution credit that results in effluent limits no greater than those identified in the site-specific objectives documents for this Discharger. This resultant dilution credit for cyanide is also in compliance with the SIP, which requires the mixing zone be as small as practicable. Additionally, consistent with the site-specific objective conclusion on antidegradation, to further ensure that water quality is not degraded, this Order requires a cyanide action plan similar to that proposed with the site-specific objective.

(d) Calculated WQBELs

These WQBELs were calculated following the procedures described in Section 1.4 of the SIP. For dioxin-TEQ and tributyltin, where no numeric water quality objectives have been promulgated, these calculations rely on water quality criteria developed to translate the Basin Plan's narrative bioaccumulation and toxicity objectives as required by 40 CFR 122.44(d)(vi). Detailed WQBEL calculations are shown below in Table F-15.

With the exception of the sample collected for cyanide compliance, samples collected for compliance with these limits are taken at sampling point EFF-001A. The cyanide sample is collected at sampling point EFF-002.

Attachment F - Fact Sheet

Table F-14 Summary of WQBELs for Constituents with Reasonable Potential

CTR No.	Pollutant	Average Monthly Effluent Limit (AMEL), μg/l	Maximum Daily Effluent Limit (MDEL), µg/l
6	Copper	54	110
6	Copper alternate limit	42	84
7	Lead	64	130
8	Mercury	0.020	0.041
9	Nickel	76	150
14	Cyanide	20	44
	Dioxin-TEQ	1.4E-08	2.8E-08
102	Aldrin	0.00014	0.00028
103	Alpha-BHC	0.13	0.26
104	Beta-BHC	0.46	0.92
108	4,4-DDT	0.00059	0.0012
109	4,4-DDE	0.00059	0.0012
111	Dieldrin	0.00014	0.00028
115	Endrin	0.019	0.037
117	Heptachlor	0.002	0.0041
118	Heptachlor Epoxide	0.00089	0.0018
	Ammonia	110,000	310,000
	Tributyltin	0.061	0.12

- Comment [bjj1]: Delete blank row.

Attachment F – Fact Sheet

Table F-15. Calculation of WQBELs

PRIORITY POLLUTANTS	Copper		Lead	Mercury	Nickel
Units	ug/L		ug/L	ug/L	ug/L
Basis and Criteria type	BP & CTR, saltwater aq Life	Alt Limits Using SSOs	BP & CTR saltwater aq. life	BP saltwater aq. life and CTR human health	BP & CTR saltwater aq life & CTR human health
CTR Criteria - Acute	5.5		221	2.1	87
CTR Criteria - Chronic	4.2		8.5	0.025	13
SSO Criteria - Acute		3.9			
SSO Criteria - Chronic		2.5			
Water Effects Ratio (WER)	2.4	2.4	1		1
Lowest WQO	4.2	2.5	8.5	0.025	13
CTR Conv. Factor for Saltwater (Acute & Chronic)	0.83	0.83	0.95		0.99
Site-Specific Translator - MDEL	0.88	0.88			0.85
Site-Specific Translator - AMEL	0.74	0.74			0.65
Dilution Factor (D) (if applicable)	9	9	9	0	9
No. of samples per month	4	4	4	4	4
Aquatic life criteria analysis required? (Y/N)	Y	Y	Y	Y	Y
HH criteria analysis required? (Y/N)	N	N	N	Y	Y
Applicable Acute WQO	13	11	221	2.10	87
Applicable Chronic WQO	10	8.1	8.5	0.025	13
HH criteria				0.051	4600
Background (Max. Conc for Aquatic Life calc)	2.45	2.45	0.804	0.0086	3.73
Background (Av. Conc for Human Health calc)				0.0022	1.79
Is pollutant Bioaccumulative(Y/N)? (e.g., Hg)	N	N	N	Y	N
ECA acute	109	84	2201	2.10	837
ECA chronic	78	59	78	0.025	93
ECA HH				0.051	45984
CV	0.60	0.60	0.60	0.60	0.60
ECA acute mult99	0.32	0.32	0.32	0.32	0.32
ECA chronic mult99	0.53	0.53	0.53	0.53	0.53
LTA acute	34.95	27.07	706.69	0.67	268.75
LTA chronic	41.40	31.13	41.11	0.01	48.83
Minimum of LTAs	35	27	41.11	0.01	49
AMEL mult95	1.55	1.55	1.55	1.55	1.55
MDEL mult99	3.11	3.11	3.11	3.11	3.11
AMEL (aq life)	54.26	42.03	63.82	0.020	75.81
MDEL(aq life)	108.86	84.31	128.03	0.041	152.08
MDEL/AMEL Multiplier	2.01	2.01	2.01	2.01	2.01
AMEL (human hlth)				0.051	45984
MDEL (human hlth)				0.102	92252
Minimum of AMEL for Aq. life vs HH	54	42	64	0.020	76
Minimum of MDEL for Aq. Life vs HH	109	84	128	0.041	152
WQBEL - AMEL	54	42	64	0.020	76
WQBEL - MDEL	110	84	130	0.041	150

Attachment F – Fact Sheet

CITY AND COUNTY OF SAN FRANCISCO SAN FRANCISCO INTERNATIONAL AIRPORT, MEL LEONG TREATMENT PLANT SANITARY PLANT REVISED TENTATIVE ORDER

JULY 26, 2007

PRIORITY POLLUTANTS	Cyanio	de Dioxin TEC	Aldrin	ά-ΒΗϹ	βeta-BHC	C
Units	ug/L	ug/L		ug/L		с
	NTR saltwater	BP narrative		CTR	CTR	_
Basis and Criteria type	aq. Life & human health	(bioaccumu ation	I aq. Life and human health	human health	human health	
CTR Criteria - Acute	1.0		1.3			
CTR Criteria - Chronic	1.0					
SSO Criteria - Acute	1.0					
SSO Criteria - Chronic						
Water Effects Ratio (WER)						
Lowest WQO	1.0	1.40E-0	8 0.00014	0.013	0.046	
CTR Conv. Factor for Saltwater (Acute&Chronic)						
Site-Specific Translator - MDEL						
Site-Specific Translator - AMEL						
Dilution Factor (D) (if applicable)	72		0 9	9	9	
No. of samples per month	4		4 4	4	4	
Aquatic life criteria analysis required? (Y/N)	Y		N Y	N	N	
HH criteria analysis required? (Y/N)	Y		Y Y	Y	Y	
Applicable Acute WQO	1.0		1.3			
Applicable Chronic WQO	1.0					
HH criteria	220,000	1.40E-0	8 0.00014	0.013	0.046	
Background (Max. Conc for Aquatic Life calc)	0.4	7.10E-0	8 No Data	0.00050	0.00041	
Background (Av. Conc for Human Health calc)		5.00E-0	8	0.00024	0.00014	
Is pollutant Bioaccumulative(Y/N)? (e.g., Hg)	N		Y N	N	N	
ECA acute	44.2		1.3			
ECA chronic	44.2					
ECA HH	220000	1.40E-0	8 1.40E-04	0.128	4.56E-01	
CV	0.76	0.6	0 0.60	0.60	0.60	
ECA acute mult99	0.26		0.32			
ECA chronic mult99	0.46		0.53			
LTA acute	11.6		0.42			
LTA chronic	20.2					
Minimum of LTAs	11.6		0.42			
AMEL mult95	1.71	1.5	5 1.55	1.55	1.55	
MDEL mult99	3.82	3.1	3.11	3.11	3.11	
AMEL (aq life)	19.8		0.65			
MDEL(aq life)	44.2		1.30			
MDEL/AMEL Multiplier	2.23	2.0	1 2.01	2.01	2.01	
AMEL (human hlth)	220000	1.40E-0	8 0.00014	0.128	0.456	
MDEL (human hlth)	491600	2.81E-0	8 0.00028	0.256	0.915	
Minimum of AMEL for Aq. life vs HH	20	1.40E-0	8 0.00014	0.128	0.456	
Minimum of MDEL for Aq. Life vs HH	44	2.81E-0	8 0.00028	0.256	0.915	
WQBEL - AMEL	20	1.40E-0	8 0.00014	0.128	0.46	
WQBEL - MDEL	44	2.81E-0	8 0.00028	0.256	0.92	

Comment [bjj2]: Delete SSO column.

Attachment F - Fact Sheet

CITY AND COUNTY OF SAN FRANCISCO SAN FRANCISCO INTERNATIONAL AIRPORT, MEL LEONG TREATMENT PLANT SANITARY PLANT REVISED TENTATIVE ORDER

JULY 26, 2007

						Heptachlor	
PRIORITY POLLUTANTS	4,4-DDT	4,4-DDE	Dieldrin	Endrin	Heptachlor	Epoxide	Tributyltin
Units	CTR human	ug/L CTR human	ug/L CTR saltwater aq. life & human	ug/L CTR saltwater aq. life & human	ug/L CTR saltwater aq. life & human	ug/L CTR saltwater aq. life & human	ug/L Basin Plan narrative
Basis and Criteria type	health	health	health	health	health	health	(toxicity)
CTR Criteria - Acute	0.13		0.71	0.037	0.053	0.053	
CTR Criteria - Chronic	0.001		0.0019	0.0023	0.0036	0.0036	
SSO Criteria - Acute							
SSO Criteria - Chronic							
Water Effects Ratio (WER)							
Lowest WQO CTR Conv. Factor for Saltwater (Acute&Chronic)	0.00059	0.00059	0.00014	0.0023	0.00021	0.00011	0.0074
Site-Specific Translator - MDEL							
Site-Specific Translator - AMEL							
Dilution Factor (D) (if applicable)	0	0	0	9	9	9	9
No. of samples per month	4	4	4	4	4	4	4
Aquatic life criteria analysis required? (Y/N)	Y	N	Y	Y	Y	Y	Y
HH criteria analysis required? (Y/N)	Y	Y	Y	Y	Y	Y	N
Applicable Acute WQO	0.13		0.71	0.037	0.053	0.053	0.42
Applicable Chronic WQO	0.001		0.0019	0.0023	0.0036	0.0036	0.0074
HH criteria	0.00059	0.00059	0.00014	0.81	0.00021	0.00011	
Background (Max. Conc for Aquatic Life calc)	0.000066	0.00069	0.00026	0.000036	0.000019	0.000025	0
Background (Av. Conc for Human Health calc)	0.000026	0.000069	0.000073	0.000013	0.0000075	0.000024	0
Is pollutant Bioaccumulative(Y/N)? (e.g., Hg)	Y	Y	Y	N	N	Ν	N
ECA acute	0.1		0.7	0.4	0.5	0.5	4.2
ECA chronic	0.0		0.0	0.0	0.0	0.0	.074
ECA HH	5.90E-04	5.90E-04	1.40E-04	8.10E+00	2.03E-03	8.87E-04	
CV	0.60	0.60	0.60	0.60	0.60	0.60	0.60
ECA acute mult99	0.32		0.32	0.32	0.32	0.32	0.32
ECA chronic mult99	0.53		0.53	0.53	0.53	0.53	0.53
LTA acute	0.04		0.23	0.12	0.17	0.17	
LTA chronic	0.00		0.00	0.01	0.02	0.02	0.04
Minimum of LTAs	0.00		0.00	0.01	0.02	0.02	0.04
AMEL mult95	1.55	1.55	1.55	1.55	1.55	1.55	1.55
MDEL mult99	3.11	3.11	3.11	3.11	3.11	3.11	3.11
AMEL (aq life)	8.2E-04		1.6E-03	0.02	0.03	0.03	0.06
MDEL(aq life)	1.6E-03		3.1E-03	0.04	0.06	0.06	0.12
MDEL/AMEL Multiplier	2.01	2.01	2.01	2.01	2.01	2.01	2.01
AMEL (human hlth)	0.00059	0.00059	0.00014	8.1	0.0020	0.00089	
MDEL (human hlth)	0.0012	0.0012	0.00028	16	0.0041	0.0018	
Minimum of AMEL for Aq. life vs HH	0.00059	0.00059	0.00014	0.019	0.0020	0.00089	0.061
Minimum of MDEL for Aq. Life vs HH	0.0012	0.0012	0.00028	0.037	0.0041	0.0018	0.12
WQBEL - AMEL	0.00059	0.00059	0.00014	0.019	0.0020	0.00089	0.061
WQBEL - MDEL	0.0012	0.0012	0.00028	0.037	0.0041	0.0018	0.12

Attachment F – Fact Sheet

JULY 26, 2007

	Tatal Ammania	Total Annuali
	Total Ammonia	Total Ammonia
Papia and Critaria tuna	Acute, mg/l Basin Plan	Chronic, mg/l Basin Plan
Basis and Criteria type		Basin Plan
CTR Criteria -Acute	14.45	4.50
CTR Criteria -Chronic		1.52
Lowest WQO	14.45	1.52
Dilution Factor (D) (if applicable)	73	73
No. of samples per month	4	30
Aquatic life criteria analysis required? (Y/N)	у	у
HH criteria analysis required? (Y/N)	N	N
Applicable Acute WQO	14.45	
Applicable Chronic WQO		1.52
HH criteria	N	N
Background (Maximum Conc for Aquatic Life calc)	0.21	0.1 ⁽¹⁾
Background (Average Conc for Human Health calc)		
Is the pollutant Bioaccumulative(Y/N)? (e.g., Hg)	Ν	Ν
ECA acute	1054	
ECA chronic		105.2
ECA HH		
No. of data points <10 or at least 80% of data reported non		
detect? (Y/N)	Ν	N
Avg of effluent data points		
Std Dev of effluent data points		
CV calculated		
CV (Selected) - Final	0.6	0.6
ECA acute mult99	0.32	
ECA chronic mult99		0.93
LTA acute	338.4	
LTA chronic		97.8
minimum of LTAs	338.4	97.8
AMEL mult95	1.55	1.19
MDEL mult99	3.11	3.11
AMEL (ag life)	525	116
MDEL(ag life)	1054	305
AMEL (human hith)	1001	
MDEL (human hith)		
minimum of AMEL for Aq. life vs HH	525	116
minimum of MDEL for Aq. Life vs HH	1054	305
Current limit in permit (30-day average)		
Current limit in permit (daily)		
Final limit - AMEL	525	116
	525	305
Final limit - MDEL		
Max Effl Conc (MEC) ⁽¹⁾ Because the Basin Plan chronic un-ionized ammonia	118	118

Because the Basin Plan chronic un-ionized ammonia objective is an annual median, the median background concentrationis used in the reasonable potential analysis.

(e) Alternate Limits for Copper

The Regional Water Board has proposed site-specific objectives for copper. WQBELs based on these objectives would differ from those calculated using existing criteria. Therefore, this Order includes alternative limits to become effective if site specific objectives are adopted. As described in the Clean Estuary Partnership's North of Dumbarton Bridge Copper and Nickel Site-Specific Objective Determination (December 2004), the Regional Water Board is

Attachment F - Fact Sheet

proposing to develop site-specific criteria for copper in non-ocean, marine waters of the Region that are 2.5 and 3.9 μ g/l as four-day and one-hour average criteria. Final effluent limitations, calculated according to Section 1.4 of the SIP, using a WER of 2.4, would be 52 μ g/l (AMEL) and 84 μ g/l (MDEL). If the site-specific objectives for copper are adopted, the alternate effluent limits will become effective upon the adoption date, so long as the site-specific objectives and their current justification remain unchanged from those proposed in the December 2004 report.

5. Anti-Backsliding/Antidegradation

The Clean Water Act (33 U.S.C. § 1251(o)) generally prohibits backsliding, i.e., adopting new permit limits that are less stringent than the limits in the permit being replaced, except under special circumstances. Table F-16 compares the newly calculated limits with limits established in the previous permits.

CTR #	Pollutant	San Permit 01-045 AMEL, µg/l	San Permit 01-045 MDEL, µg/l	Ind. Permit R2-2002- 045 AMEL, µg/l	Ind. Permit R2-2002- 045 MDEL, µg/l	New calc. limits AMEL, µg/l	New calc. limits MDEL, μg/l
6	Copper		33 (interim)		17 (interim)	54	110
6	Copper alt. limit					42	84
7	Lead					64	130
8	Mercury	0.087 (interim)	1 (interim)	0.087 (interim)	1 (interim)	0.02	0.041
9	Nickel			30	70	76	150
14	Cyanide		10 (interim)			20	44
	Dioxin-TEQ					1.4E-08	2.8E-08
102	Aldrin					0.00014	0.00028
103	Alpha-BHC		0.078 (interim)			0.13	0.26
104	Beta-BHC		0.085 (interim)		0.19 (interim)	0.46	0.92
108	4,4-DDT					0.00059	0.0012
109	4,4-DDE	0.00059	0.0012	0.00059	0.0012	0.00059	0.0012
111	Dieldrin	0.00014	0.00028	0.00014	0.00028	0.00014	0.00028
115	Endrin					0.019	0.037
117	Heptachlor					0.002	0.0041
118	Heptachlor Epoxide Ammonia					0.00089	0.0018 310,000
	Tributyltin	0.13	0.37			0.061	0.12

Table F-16. Newly Calculated Limits versus Previous Limits

Comment [bjj3]: Delete row

Attachment F – Fact Sheet

Table F-16 shows that new effluent limits have been established for lead, nickel, dioxin-TEQ, aldrin, 4,4-DDT, endrin, heptachlor, heptachlor epoxide and ammonia. For mercury, 4,4-DDE, dieldrin, and tributyltin the newly calculated limits are equivalent or more stringent than the limits in the previous permit.

For copper, cyanide, alpha-BHC, and beta-BHC, the newly calculated limits may appear to be less stringent than those in the previous Sanitary Plant permit. However, this is not necessarily the case since a new compliance point is specified in the Order that includes Industrial Plant effluents in which cyanide, alpha-BHC and beta-BHC were not limited (the new cyanide compliance point also includes effluent from other NBSU dischargers). Even if the limits are less stringent, moving the monitoring station is a material and substantial alteration to the permitted facility because it changes the effluent being monitored. Thus, under the Clean Water Act (33USC §1251(o)(2)(A)), less stringent effluent limitations can be established without violating anti-backsliding requirements. Furthermore, the previous permit limits for copper, cyanide, alpha-BHC and beta-BHC are interim limits and are not comparable to final limits proposed in this Order. According to the State Water Board's Tosco Order (WQ Order 2002-06), anti-backsliding applies to comparable limits; in other words, interim to interim and final to final.

Section III.C.8 of this Fact Sheet discusses why the new limits are consistent with antidegradation policies.

6. Whole Effluent Acute Toxicity

- a. *Permit Requirements.* This Order includes effluent limitations for whole-effluent acute toxicity that are unchanged from the previous Order and are based on the Basin Plan (Section 4.5.5.3.1). All bioassays shall be performed according to the USEPA approved method in 40 CFR Part 136, currently "Methods for Measuring the Acute Toxicity of Effluents and Receiving Waters to Freshwater and Marine Organisms, 5th Edition." The Discharger is required to use the 5th Edition method for compliance determination upon the effective date of this Order. The previous Order required the Discharger to use the "Methods for Measuring the Acute Toxicity of Effluents and Receiving Waters to Freshwater and Marine Organisms, 3rd Edition" from permit adoption until November 30, 2002 using fathead minnows and three-spined sticklebacks. From December 1, 2002 to permit expiration, the Discharger was required to use the "Methods for Measuring the Acute Toxicity of Effluents and Receiving Waters to Freshwater and Marine Organisms, 3rd Edition" from permit adoption until November 30, 2002 using fathead minnows and three-spined sticklebacks. From December 1, 2002 to permit expiration, the Discharger was required to use the "Methods for Measuring the Acute Toxicity of Effluents and Receiving Waters to Freshwater and Marine Organisms, 4th Edition" using fathead minnows.
- b. Compliance History. The Discharger's acute toxicity monitoring data from 2002 2006 show that there were several exceedances of the effluent limitations during the permit term, with fish survival rates ranging between 15 and 100 percent. In particular, there were several exceedances of the 11-sample 90th percentile limit of not less than 70 percent survival; 30 percent survival was reported for 8

Attachment F – Fact Sheet

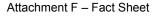
months from October 2005 through March 2006. Enforcement actions for these exceedances are pending.

c. Ammonia Toxicity. If acute toxicity is observed in the future and the Discharger believes that it is due to ammonia toxicity, the Discharger must show this through a Toxicity Identification Evaluation (TIE) acceptable to the Executive Officer. If the Discharger demonstrates to the satisfaction of the Executive Officer that exceedance of the acute toxicity limitations is caused by ammonia and that the discharge is in compliance with the ammonia effluent limits, then such toxicity does not constitute a violation of this effluent limit. If ammonia toxicity is verified in the TIE, the Discharger may utilize an adjustment protocol approved by the Executive Officer for the routine bioassay testing.

7. Whole Effluent Chronic Toxicity

- a. *Permit Requirements.* This Order includes requirements for chronic toxicity monitoring based on the Basin Plan (Section 4.5.5.3.2) and in accordance with USEPA and State Water Board Task Force guidance. This Order includes the Basin Plan narrative toxicity objective as the applicable effluent limit, implemented via monitoring with numeric values as "triggers" to initiate accelerated monitoring and to initiate a chronic toxicity reduction evaluation (TRE) as necessary. The permit requirements for chronic toxicity are also consistent with the CTR and SIP requirements.
- b. Chronic Toxicity Triggers. This Order includes chronic toxicity triggers, which are three sample median of 10 chronic toxicity (TUc¹) and a single sample maximum of 20 TUc based on Basin Plan Table 4-6 for dischargers to deepwater environments monitoring semi-annually.
- c. *Monitoring History.* The Discharger's chronic toxicity monitoring data show that there were no exceedances of the triggers between 2003 and 2006.
- d. *Screening Phase Study.* The Discharger has prepared a chronic toxicity screening phase study plan and the results of this study have been incorporated (Appendix E, Section V.B).
- e. *Permit Re-opener.* The Regional Water Board will consider amending this Order to include numeric toxicity limitations if the Discharger fails to aggressively implement all reasonable control measures included in its approved TRE workplan following detection of consistent significant non-artifactual toxicity.

^{1.} A TUc equals 100 divided by the no observable effect level (NOEL). The NOEL is determined from IC, EC, or NOEC values. Monitoring and TRE requirements may be modified by the Executive Officer in response to the degree of toxicity detected in the effluent or in ambient waters related to the discharge. Failure to conduct the required toxicity tests or a TRE within a designated period shall result in the establishment of effluent limitations for chronic toxicity.



8. Chlorine

The instantaneous maximum limitation for chlorine of 0.0 mg/l is retained by this Order. This limitation is required by the Basin Plan.

D. Interim Effluent Limitations and Compliance Schedules

The SIP and the Basin Plan authorize compliance schedules in a permit if an existing Discharger cannot immediately comply with a new and more stringent effluent limitation. The SIP and Basin Plan require the following documentation be submitted to the Regional Water Board to support a finding of infeasibility:

- Descriptions of diligent efforts the Discharger has made to quantify pollutant levels in the discharge, sources of the pollutant in the waste stream, and the results of those efforts.
- Descriptions of source control and/or pollutant minimization efforts currently underway or completed.
- Proposed schedule for additional or future source control measures, pollutant minimization, or waste treatment.
- Demonstration that the proposed schedule is as short as practicable.

The Basin Plan provides for a 10-year compliance schedule to implement measures to comply with new standards as of the effective date of those standards. The provision authorizes compliance schedules for new interpretations of other existing standards if the new interpretation results in more stringent limitations. Pursuant to State Water Board Order WQ 2007-0004, this has been limited to new interpretations of narrative standards, not numeric standards.

1. Feasibility Evaluation

On January 11, 2007, the Discharger submitted an Infeasibility Analysis evaluating its ability to comply with proposed final effluent limits. The Infeasibility Study asserted that the Discharger could not immediately comply with WQBELs for mercury, cyanide, dioxin-TEQ, aldrin, alpha-BHC, beta-BHC, 4,4-DDT, 4,4-DDE, dieldrin, endrin, heptachlor, and heptachlor epoxide. After the Infeasibility Study was submitted, the Regional Water Board staff independently evaluated the feasibility of compliance with the revised limits, as described below.

Regional Water Board staff concurs that immediate compliance with WQBELs for mercury, dioxin-TEQ, aldrin, 4,4-DDT, heptachlor and heptachlor epoxide is infeasible. Except for mercury, this Order establishes compliance schedules for these pollutants. Regional Water Board staff disagrees with the Discharger's assertions for cyanide because the currently proposed limits are higher than those anticipated by the Discharger based on its review of previously drafted limits. The revised limits now relate to a new compliance point and reflect a dilution ratio of 72:1, and compliance is feasible. Regional Water Board staff also disagrees with the Discharger's assertions for

Attachment F - Fact Sheet

JULY 26, 2007

alpha-BHC, beta-BHC and endrin because the currently proposed limits are higher than those anticipated by the Discharger based on its review of previously drafted limits. The revised limits now reflect a default coefficient of variation of 0.6 and a dilution ratio of 10:1, and compliance is feasible. Although Regional Water Board staff agrees that the Discharger may have difficulty complying with the 4,4-DDE and dieldrin limits, these pollutants were limited in the previous permit with limits identical to those in this Order.

Pursuant to State Water Board Order WQ2007-0004, compliance schedules are not authorized for numeric objectives or criteria that were in effect prior to the SIP. This includes Basin Plan objectives for mercury. Because it is infeasible for the Discharger to immediately comply with final WQBELs for mercury and the pesticides, the Discharger will discharge in violation of this Order. Therefore a Cease and Desist order will be adopted concurrent with this Order. The Cease and Desist Order is necessary to ensure that the Discharge achieves compliance. It establishes time schedules for the Discharger to complete necessary investigative, preventative, and remedial actions to address its imminent and threatened violations.

The Regional Water Board's approach to evaluating the feasibility of compliance is based on comparing maximum effluent concentrations (MECs) at the Sanitary and Industrial wastewater treatment plants with the calculated WQBELs. Because no monitoring data exist for the combined outfall, a more rigorous statistical analysis is impossible.

Table F-17 compares the calculated average monthly and maximum daily effluent limits with the maximum effluent concentrations (MECs) found during monitoring of effluent from the sanitary and industrial treatment plants. Because the new monitoring location (EFF-001A) for this Order is located after the waste streams from the Sanitary and Industrial Plants have been combined, a weighted average (based on actual historical average flows) was used to estimate the MEC in the combined flow. In the future, the actual MECs are likely to be lower because the two plants are unlikely to discharge maximum concentrations simultaneously.

The flow weighted MECs are less than the WQBELs, and therefore compliance is feasible, for copper (with and without the proposed SSO), lead, nickel, alpha-BHC, beta-BHC, endrin and tributyltin. In contrast, the flow weighted MECs exceed the WQBELS, and therefore compliance may be infeasible, for mercury, dioxin-TEQ, aldrin, 4,4-DDT, heptachlor, and heptachlor epoxide. Compliance schedules are granted for dioxin, aldrin, DDT, heptachlor and heptachlor epoxide. Others are subject to a Cease and Desist Order.

Regional Water Board staff concludes that compliance is feasible for cyanide. Although the flow-weighted average MEC may be somewhat greater than the limit, that MEC does not reflect conditions at the NBSU joint outfall, where cyanide compliance is to be determined. The data collected at the Sanitary and Industrial Plants may also reflect analytical interference during the cyanide tests due to chlorination. However, cyanide data exist for the NBSU outfall (which is after dechlorination and thus does not exhibit

Attachment F - Fact Sheet

the analytical challenges found at the Sanitary and Industrial Plant outfalls). There, the MEC is 8.5 ug/L, which is less than the new limits. Therefore, compliance is feasible.

Table F-17 Feasibility to Comply

CTR	Pollutant	Calculated	l limits µg/l		MEC µg/l		Feasible
		AMEL	MDEL	Sanitary	Industrial	Weighted	to
						average flow	comply?
6	Copper	54	110	14	41	26	Yes
6	Copper SSO	42	84	14	41	26	Yes
7	lead	64	130	5	71	35	Yes
8	Mercury	0.020	0.041	0.087	0.034	0.063	No
9	Nickel	76	150	15	30	22	Yes
14	Cyanide	20	44	16	33	24	Yes ⁽²⁾
	Dioxin-TEQ	1.4E-08	2.8E-08	3.6E-07 ⁽¹⁾	4.7E-07	4.1E-07	No
102	Aldrin	0.00014	0.00028	0.0090	0.005 ⁽¹⁾	0.0072	No
103	alpha-BHC	0.13	0.26	0.005 ⁽¹⁾	0.051	0.026	Yes
104	Beta-BHC	0.46	0.92	0.13	0.039	0.089	Yes
108	4,4-DDT	0.00059	0.0012	0.053	0.01 ⁽¹⁾	0.034	No
109	4,4-DDE	0.00059	0.0012	0.050	0.01 ⁽¹⁾	0.032	No
111	Dieldrin	0.00014	0.00028	0.014	0.01 ⁽¹⁾	0.012	No
115	Endrin	0.019	0.037	0.021	0.010	0.016	Yes
117	Heptachlor	0.002	0.0041	0.26	0.035	0.16	No
118	Heptachlor Epoxide	0.00089	0.0018	0.022	0.005	0.014	No
	Ammonia	120,000	320,000	118,000	6,900	68,000	Yes
	Tributyltin	0.061	0.12	0.019	0.0046	0.013	Yes

Effluent Flow rates, MGD	Sanitary	Industrial	Total
Average	0.8	0.65	1.45

 ⁽¹⁾ Nondetect reported; value shown is minimum method detection limit.
 ⁽²⁾ Compliance is feasible because the MEC at the compliance point (the NBSU joint outfall) is 8.5 ug/l, which is less than the calculated limits.

2. Compliance Schedules

This Order establishes schedules for compliance with final effluent limitations for dioxin-TEQ, aldrin, 4,4-DDT, heptachlor, and heptachlor epoxide.

The compliance schedule for dioxin-TEQ extends until June 30, 2017, ten years from the effective date of this Order. This schedule is based on the Basin Plan, because this limit implements the Basin Plan's narrative bioaccumulation objective.

Attachment F - Fact Sheet

F-48

Comment [bjj4]: Delete row.

JULY 26, 2007

The compliance schedules for aldrin, 4,4-DDT, heptachlor, and heptachlor epoxide extend to May 18, 2010. These schedules are based on the CTR. Because these schedules extend beyond one year, pursuant to the SIP and 40 CFR 122.47, the Regional Water Board must establish interim numeric limitations, if feasible, and interim requirements to control these pollutants. Since compliance by May 18, 2010 is unlikely, and the Discharger will then threaten to violate the effluent limitations for these pollutants, a Cease and Desist Order for these pollutants has been proposed.

3. Interim Limits

Interim limits for pollutants with compliance schedules may be based on current performance or previous permit limits. A statistical analysis of current performance is not possible because no data exist for the new combined monitoring location and, in the case of the chlorinated pesticides and Dioxin-TEQ, there is insufficient data, because of non-detects, to calculate a performance limit.

Pursuant to 40 CFR 122.44(k)(3), where numerical limits are infeasible, best management practices may be required. Best Management Practices are required in VI.C.4 of the Order.

The SIP suggests that mass limitations should be established for bioaccumulative pollutants that have been included on the 303(d) list for the receiving water. Because mercury is bioaccumulative and is included in the 303(d) list for Lower San Francisco Bay, the previous Order (01-145) established a mass emission limit for mercury of 0.018 kilograms per month (kg/month). However, because compliance with WQBELs will be determined after combination of the treated effluent from both the Sanitary and Industrial Plants, the mass emission limitations for the Industrial Plant, established in the previous permit (R2-2002-0045) of 0.026 kg/month, is added to the limitation for the Sanitary Plant to derive the combined mass emission limitation of 0.044 kg/month.

Attachment F - Fact Sheet

E. Summary of Final Effluent Limitations

1. Following, Table F-18, is a summary of the technology-based and water quality-based effluent limitations established by this Order. Except for cyanide and chlorine, samples are collected from discharge point 001. Cyanide and chlorine samples are collected from sampling point EFF-002..

				Effluent Lim	itations	
Parameter	Units	Average Monthly	Average Weekly	Maximum Daily	Instantaneous Minimum	Instantaneous Maximum
CBOD ₅	mg/l	25	40			
TSS	mg/l	30	45			
Oil and Grease	mg/l	10		20		
рН	s.u.				6.0	9.0
Chlorine, Total Residual	mg/l					0.0
Copper (1)	μg/l	54		110		
Lead	μ g /l	64		120		
Mercury	μ g /l	0.020		0.041		
Nickel	μ g /l	76	-	150		
Cyanide	μ g /l	20		44		
Dioxin-TEQ	μ g /l	1.40 x 10 ⁻⁸		2.8 x 10 ⁻⁸		
Aldrin	μ g /l	0.00014	-	0.00028		
alpha-BHC	μg/l	0.13		0.26		
beta-BHC	μ g /l	0.46		0.92		
4,4-DDT	μ g /l	0.00059		0.0012		
4,4-DDE	μ g /l	0.00059		0.0012		
Dieldrin	μ g /l	0.00014	-	0.00028		
Endrin	μ g /l	0.019	-	0.037		
Heptachlor	μg/l	0.0020	-	0.0041		
Heptachlor Epoxide	μg/l	0.00089		0.0018		
Ammonia	mg/l	120		310		
Tributyltin	μg/l	0.061		0.12		

Table F-18. Summary of Effluent Limitations

⁽¹⁾ Alternate Effluent Limitations for Copper:

AMEL of 42 μ g/l, and MDEL of 84 μ g/l.

b. If a different copper SSO for the receiving water is adopted, the alternate WQBELs based on the SSO will be determined after the SSO effective date.

The Discharger shall also comply with the following effluent limitations.

• **CBOD** and **TSS** 85 Percent Removal: The average monthly percent removal of CBOD and TSS shall not be less than 85 percent.

Attachment F – Fact Sheet

a. If a copper SSO for the receiving water becomes legally effective, resulting in adjusted saltwater Criterion Continuous Concentration (CCC) of 2.5 µg/l and Criterion Maximum Concentration (CMC) of 3.9 µg/l as documented in the *North* of *Dumbarton Bridge Copper and Nickel Site-Specific Objective* (SSO) *Derivation (Clean Estuary Partnership December 2004)*, upon its effective date, the following limitations shall supersede those copper limitations listed in Table 6c.

- Fecal Coliform Bacteria: The treated wastewater shall meet the following limitations of bacteriological quality.
 - (1) The 5-day log mean fecal coliform density shall not exceed 200MPN/100ml; and
 - (2) The 90th percentile value of the last 10 values shall not exceed 400 MPN/100 ml.
- Enterococci Bacteria: The monthly geometric mean enterococci bacteria density shall not exceed 35 MPN/100 ml.
- Effluent Limitations for Toxic Pollutants
- Acute Toxicity: The Discharger shall comply with the following limitations for whole effluent acute toxicity.

<u>11 sample median</u>: A bioassay test showing survival of less than 90 percent represents a violation of this effluent limit, if five or more of the past 10 or fewer bioassay tests show less than 90 percent survival.

<u>90th percentile</u>: A bioassay test showing survival of less than 70 percent represents a violation of this effluent limit, if one or more of the past ten or fewer bioassay tests show less than 70 percent survival.

- Chronic Toxicity: Basin Plan's narrative toxicity objective.
- **Mercury Mass Emission Limitation:** Until TMDL and Waste Load Allocation (WLA) efforts for mercury provide enough information to establish a different WQBEL, a mass emission of mercury shall not exceed 0.0041 kg/month.

F. Land Discharge Specifications

Not Applicable

G. Reclamation Specifications

Not Applicable

V. RATIONALE FOR RECEIVING WATER LIMITATIONS

A. Surface Water

Although the NBSU is responsible for the discharge to the receiving water, discharges from the Sanitary Plant could impact receiving waters. Therefore, receiving water limitations V.A.1 and V.A.2 (conditions to be avoided) are retained from the previous Order but edited to more closely reflect water quality objectives for the physical,

Attachment F – Fact Sheet

chemical, and biological characteristics of receiving waters established in Chapter III of the Basin Plan.

B. Groundwater

Not Applicable

VI. RATIONALE FOR MONITORING AND REPORTING REQUIREMENTS

The principal purposes of a monitoring program by a discharger are to:

- Document compliance with waste discharge requirements and prohibitions established by the Regional Water Board,
- Facilitate self-policing by the discharger in the prevention and abatement of pollution arising from waste discharge,
- Develop or assist in the development of limitations, discharge prohibitions, national standards of performance, pretreatment and toxicity standards, and other standards, and
- Prepare water and wastewater quality inventories.

The MRP is a standard requirement in almost all NPDES permits issued by the Regional Water Board, including this Order. It contains definitions of terms, specifies general sampling and analytical protocols, and sets out requirements for reporting of spills, violations, and routine monitoring data in accordance with NPDES regulations, the California Water Code, and Regional Water Board's policies. The MRP also defines the sampling stations and frequency, the pollutants to be monitored, and additional reporting requirements. Pollutants to be monitored include all parameters for which effluent limitations are specified. Monitoring for additional constituents, for which no effluent limitations are established, is also required to provide data for future completion of RPAs for them.

A. Influent Monitoring

Influent monitoring requirements are unchanged and are retained from the previous Order. Periodic monitoring of CBOD₅ and TSS in influent allows determination of compliance with this Order's 85 percent removal requirement.

B. Effluent Monitoring

This previous Order established two effluent monitoring locations, E-001 and E-002. Monitoring location E-001 represents effluent from the Sanitary Plant after chlorination but prior to discharge into the combined forcemain-outfall. Monitoring location E-002 represents any point in the NBSU combined outfall after dechlorination between the point of at which all waste tributary to the NBSU combined outfall is present. The previous Order required effluent monitoring for all constituents, except chlorine residual and

Attachment F - Fact Sheet

standard observations, at location E-001; monitoring for residual chlorine and standard observations were required at monitoring location E-002.

This Order adds a third monitoring location to represent the combined effluent from the Sanitary and Industrial Plants. The monitoring locations for this Order, including the new naming convention for the treatment plant outfalls, is configured as follows:

- Monitoring Location EFF-001. This location represents the former monitoring location E-001 from the previous Order. Monitoring for compliance with applicable technology-based effluent limitations and the mercury mass-emission limitation is required at this monitoring location.
- Monitoring Location EFF-001A. This new monitoring location represents the combined effluent from the SFIA Mel Long Treatment Plant (including treated effluent from both the Sanitary and Industrial Plants). Monitoring for compliance with all WQBELs will be required at this monitoring location (for both the Sanitary and Industrial Plants).
- Monitoring Location EFF-002. This location represents the former monitoring location E-002, at any point in the NBSU combined outfall after dechlorination.

The MRP retains effluent monitoring frequency and sample type requirements from the previous Order for flow rate, CBOD₅, TSS, fecal coliform bacteria, oil and grease, pH, total residual chlorine, acute and chronic toxicity, dissolved oxygen, temperature, toxic metals and organics, tributyltin, and standard observations. The following bulleted text highlights differences in monitoring requirements between the previous Order and the tentative Order.

- Routine monitoring for compliance with effluent limitations for settleable solids, zinc, 4,4-DDD and bis (2-ethylhexyl) phthalate is no longer required as the effluent limitations for these pollutants have not been retained from the previous Order.
- Twice per month monitoring for enterococci bacteria using a grab sample has been added to monitor for compliance with the new effluent limitations.
- This Order requires routine monitoring only for those toxic pollutants that have effluent limitations established by this Order. Monitoring for all other toxic, priority pollutants must be conducted according to procedures and schedules established by the Regional Water Board's letter of August 6, 2001 to Permitted Wastewater Dischargers regarding Requirement for Monitoring Pollutants in Effluent and Receiving Water to Implement New Statewide Regulations and Policy.
- The monitoring location for compliance with WQBELs has been moved to new monitoring location, EFF-001A, representing the total effluent flow from the SFIA Mel Leong Treatment Plant (including flow from both the Sanitary Plant and the Industrial Plant). It should be noted that samples taken at Monitoring Location EFF-001A, and the resulting data, can be used for reporting compliance with

Attachment F - Fact Sheet

WQBELs established in this Order for the Sanitary Plant and may be applicable also to an Order established for the Industrial Plant.

• This Order requires monitoring for total residual chlorine with an EPA approved method that will "achieve a method detection limit (MDL) at least as low as that achieved by the Amperometric Titration Method (4500-Cl D from Standard Methods for Examination of Water and Wastewater, Edition 20)." The Regional Water Board considers this method to be the least sensitive to interferences from color, turbidity, iron, manganese, and nitrite nitrogen, and capable of consistently achieving an MDL of less than 0.1 mg/l.

C. Whole Effluent Toxicity Testing Requirements

- **1. Acute Toxicity.** Monthly 96-hour bioassay testing is required to demonstrate compliance with the effluent limitation for acute toxicity.
- 2. Chronic Toxicity. Chronic whole effluent toxicity testing is required two times per year in order to demonstrate compliance with the Basin Plan's narrative toxicity objective.

D. Receiving Water Monitoring

1. Regional Monitoring Program

On April 15, 1992, the Regional Water Board adopted Resolution No. 92-043 directing the Executive Officer to implement the Regional Monitoring Program (RMP) for the San Francisco Bay. Subsequent to a public hearing and various meetings, Regional Water Board staff requested major permit holders in this region, under authority of section 13267 of California Water Code, to report on the water quality of the estuary. These permit holders responded to this request by participating in a collaborative effort, through the San Francisco Estuary Institute. This effort has come to be known as the San Francisco Bay Regional Monitoring Program for Trace Substances. This Order specifies that the Discharger shall continue to participate in the RMP, which involves collection of data on pollutants and toxicity in water, sediment and biota of the estuary.

2. Certain receiving water limited parameters are not monitored by the RMP or are not monitored close enough to the Discharger's outfall to assure compliance with Receiving Water limits. This annual assessment is not burdensome and will assure compliance with limits.

E. Other Monitoring Requirements

1. Bypasses or Sewer Overflow Monitoring

The MRP includes new monitoring requirements to record observations related to bypasses or sanitary sewer overflows.

Attachment F – Fact Sheet

2. Sludge Monitoring

The Discharger is required to adhere to sludge monitoring requirements required by 40 CFR Part 503.

VII. RATIONALE FOR PROVISIONS

A. Standard Provisions (Provision VI.A)

Standard Provisions, which in accordance with 40 CFR §§122.41 and 122.42 apply to all NPDES discharges and must be included in every NPDES permit, are provided in **Attachments D and H** of this Order.

B. Monitoring and Reporting Requirements (Provision VI.B)

The Discharger is required to conduct monitoring of the permitted discharges in order to evaluate compliance with permit conditions. Monitoring requirements are contained in the MRP (Attachment E), Standard Provisions and SMP, Part A (Attachment G) of the Permit. This provision requires compliance with these documents and is based on 40 CFR 122.63. The Standard Provisions and SMP, Part A are standard requirements in almost all NPDES permits issued by the Regional Water Board, including this Order. They contain definitions of terms, specify general sampling and analytical protocols, and set out requirements for reporting of spills, violations, and routine monitoring data in accordance with NPDES regulations, the CWC, and Regional Water Board's policies. The MRP contains a sampling program specific for the facility. It defines the sampling stations and frequency, the pollutants to be monitored, and additional reporting requirements. Pollutants to be monitored include all parameters for which effluent limitations are specified. Monitoring for additional constituents, for which no effluent limitations are established, is also required to provide data for future completion of RPAs for them.

C. Special Provisions (Provision VI.C)

1. Reopener Provisions

These provisions are based on 40 CFR Part 123 and allow future modification of this Order and its effluent limitations as necessary in response to updated WQOs that may be established in the future.

2. Special Studies and Additional Monitoring Requirements

a. <u>Effluent Characterization Study.</u> This Order does not include effluent limitations for the selected constituents addressed in the August 6, 2001 letter that do not demonstrate reasonable potential, but this provision requires the Discharger to continue monitoring for these pollutants as described in the August 6, 2001 letter and as specified in the MRP of this Order. If concentrations of these constituents increase significantly, the Discharger will be required to investigate the source of the increases and establish remedial measures if the increases result in

Attachment F - Fact Sheet

reasonable potential to cause or contribute to an excursion above the applicable WQO/WQC. This provision is based on the Basin Plan and the SIP.

- b. <u>Ambient Background Receiving Water Study.</u> This provision is based on the Basin Plan, the SIP, and the August 6, 2001 letter for priority pollutant monitoring. As indicated in the Order, this requirement may be met by participating in the collaborative BACWA study.
- c. <u>Optional Mass Offset Plan</u>. This option is provided to encourage the Discharger to further implement aggressive reduction of mass loads to Lower San Francisco Bay. If the Discharger wishes to pursue a mass offset program, a mass offset plan for reducing 303(d) listed pollutants to the same receiving water body needs to be submitted for Regional Water Board approval. The Regional Water Board will consider any proposed mass offset plan and amend this Order accordingly.

3. Best Management Practices and Pollution Minimization Program

This provision is based on Chapter 4 of the Basin Plan and Sections 2.2.1 and 2.4.5 of the SIP.

4. Requirement to Assure Compliance Schedules with Final Limits

This provision is based on the Basin Plan (Section 4.7.6 Compliance Schedules) and 40 CFR 122.47(a)(3). Maximum allowable compliance schedules are granted to the Discharger for dioxin-TEQ, aldrin, 4,4-DDT, heptachlor and heptachlor expoxide because of the considerable uncertainty in determining an effective measure such as pollution prevention and treatment plant upgrades that should be implemented to ensure compliance with final limits. It is appropriate to allow the Discharger sufficient time to first explore source control measures before requiring it to propose further actions, such as treatment plant upgrades that are likely to be much more costly. This approach is supported by the Basin Plan (Section 4.13 Pretreatment and Pollution Prevention), which states: "In general, it is often more economical to reduce overall pollutant loading into treatment systems than to install complex and expensive technology at the plant." Finally, because of the ubiquitous nature of the sources of dioxin-TEQ, this provision also allows the Discharger to address compliance with calculated WQBELs through other strategies such as mass offset.

5. Construction, Operation, and Maintenance Specifications

- <u>Wastewater Facilities, Review and Evaluation, Status Reports</u>: This provision is based on the previous Order and the Basin Plan. See Section VI.C.5.a of this Order for specific requirements.
- b. <u>Operations and Maintenance Manual, Review and Status Reports</u>: This provision is based on the Basin Plan, the requirements of 40 CFR §122, and the previous Order. See Section VI.C.5.b of this Order for specific requirements.

Attachment F – Fact Sheet

c. <u>Contingency Plan, Review and Status Reports:</u> This provision is based on the Basin Plan, the requirements of 40 CFR §122, and the previous Order. See Section VI.C.5.c of this Order for specific requirements.

6. Special Provisions for Municipal Facilities (POTWs Only)

- a. <u>Sludge Management Practice Requirements:</u> This provision is based on the Basin Plan (Chapter 4) and 40 CFR Parts 257 and 503.
- b. <u>Sanitary Sewer Overflows and Sewer System Management Plan</u>: This provision is to explain this Order's requirements as they relate to the Discharger's conveyance system, and to promote consistency with the State Water Resources Control Board adopted Statewide General Waste Discharge Requirements for Sanitary Sewer Overflow (SSO WDRs) and a related Monitoring and Reporting Program (Order No. 2006-0003-DWQ). See Section VI.C.6.b of this Order for specific requirements.

7. Other Special Provisions

a. Cyanide Action Plan

The proposed cyanide site-specific objectives, if approved, will require action plans for source control. Implementation of a similar action plan for cyanide at this time would ensure that any increase in cyanide limits would be consistent limits expected with the site-specific objectives. Therefore, the antidegradation analysis prepared for the site-specific objectives could also apply to these limits, which would therefore comply with antidegradation policies (i.e., increasing the limits would not degrade the quality of the receiving water).

b. Copper Action Plan

The copper SSO Basin Plan Amendment, if approved, will require action plans for source control. Implementation of an action plan for copper is necessary to ensure that any increase in copper limits would be consistent with antidegradation policies (i.e., increasing the limits would not degrade the quality of the receiving water)

VIII. PUBLIC PARTICIPATION

The California Regional Water Quality Control Board, San Francisco Bay Region, is considering the issuance of waste discharge requirements (WDRs) that will serve as a National Pollutant Discharge Elimination System (NPDES) permit for San Francisco International Airport, Mel Leong Treatment Plant, Sanitary Plant. As a step in the WDR adoption process, the Regional Water Board staff has developed tentative WDRs. The Regional Water Board encourages public participation in the WDR adoption process.

Attachment F – Fact Sheet

A. Notification of Interested Parties

The Regional Water Board has notified the Dischargers and interested agencies and persons of its intent to prescribe WDRs for the discharge and has provided them with an opportunity to submit their written comments and recommendations. Notification was provided through a public notice in the San Mateo Times on, or around, June 11, 2007.

B. Written Comments

The staff determinations are tentative. Interested persons were invited to submit written comments concerning these tentative WDRs. Comments were to be submitted either in person or by mail to the Executive Officer at the Regional Water Board at the address above on the cover page of this Order.

To be fully responded to by staff and considered by the Regional Water Board, written comments had to be received at the Regional Water Board offices by 5:00 p.m. on Friday, July 11, 2007.

C. Public Hearing

The Regional Water Board will hold a public hearing on the tentative WDRs during its regular Board meeting on the following date and time and at the following location:

Date:	August 8, 2007
Time:	9:00 AM
Location:	Elihu Harris State Office Building 1515 Clay Street, 1 st Floor Auditorium Oakland, CA 94612

Contact: Derek Whitworth, (510) 622-2349, email DWhitworth@waterboards.ca.gov

Interested persons are invited to attend. At the public hearing, the Regional Water Board will hear testimony, if any, pertinent to the discharge, WDRs, and permit. Oral testimony will be heard; however, for accuracy of the record, important testimony should be in writing.

Please be aware that dates and venues may change. Our Web address is <u>http://www.waterboards.ca.gov/sanfranciscobay</u> where you can access the current agenda for changes in dates and locations.

D. Waste Discharge Requirements Petitions

Any aggrieved person may petition the State Water Resources Control Board to review the decision of the Regional Water Board regarding the final WDRs. The petition must be submitted within 30 days of the Regional Water Board's action to the following address:

Attachment F - Fact Sheet

JULY 26, 2007

State Water Resources Control Board Office of Chief Counsel P.O. Box 100, 1001 I Street Sacramento, CA 95812-0100

E. Information and Copying

The Report of Waste Discharge (RWD), related documents, tentative effluent limitations and special provisions, comments received, and other information are on file and may be inspected at the address above at any time between 8:30 a.m. and 4:45 p.m., Monday through Friday. Copying of documents may be arranged through the Regional Water Board by calling 510-622-2300.

F. Register of Interested Persons

Any person interested in being placed on the mailing list for information regarding the WDRs and NPDES permit should contact the Regional Water Board, reference this facility, and provide a name, address, and phone number.

G. Additional Information

Requests for additional information or questions regarding this Order should be directed to Derek Whitworth at 510-622-2349 (email at DWhitworth@waterboards.ca.gov).

Attachment F - Fact Sheet

JUNE 8, 2007

APPENDIX A

RPA CALCULATIONS - INDUSTRIAL TREATMENT PLANT DATA

- Table 1
 Criteria (Table 1 in RPA spreadsheet)
- Table 2
 Data Input for RPA (Table 2 in RPA spreadsheet)
- Table 3
 Reasonable Potential Analysis Results (Table 3 in RPA spreadsheet)
- Table 4
 Salinity and Hardness Data (Table 6 in RPA spreadsheet)
- Table 5
 Dioxin-TEQ Data (Table 8 in RPA spreadsheet)
- Table 6
 Total Metals electronic version only (Table 9 in RPA spreadsheet)
- Table 7Ammonia-Nitrogen Levels, Monthly average May 2005 April 2007

CITY AND COUNTY OF SAN FRANCISCO SAN FRANCISCO INTERNATIONAL AIRPORT, MEL LEONG TREATMENT PLANT SANITARY PLANT TENTATIVE ORDER ORDER NO. R2-2007-XXX NPDES NO. CA0038318

JUNE 8, 2007

SFIA Mel Leong WQCP Industrial Plant Table 1. Criteria

	Is it a RB2 facility (Y/N)?	Y				1																								1	
	Hardness (mg/L CaCO3)	400				For Cd,	Cr(III),	Cu, Pl	, Ni, A	.g, Zn	in fres	shwate	er																		
	pH (s.u.)	7.9																													
	Note: DO NOT enter any value																														
	Note: Numbers in blue have for Note: Criteria for metals are ex				omatically																										-
<u> </u>	Note: Chiena for metals are ex	pressed as it		Stringent Cr	teria				Basin	Plan (Criteri	a			-		ст	R Water (Quality Cri	teria (ug/L)		ń									
-			most					<u> </u>	Freshw		_	Saltwat	ler		(from		- CI	N Water V	addinty on		Health for	Factor	s for Me	etals						5	oite-
		Lowest				from Ta	ble 4-3	(1	rom Tab		Ì	Jannar	Table 3	3-3)	(monn	Fresh	water	Salt	twater		mption of:	Freshv	water Cr	riteria		Co	nversion F			Sp	ecific
		(most					Deep																			freshwater	freshwater chronic	saltwater acute	saltwater chronic		
		stringent)	Human Health	Lowest Chronic	Lowest Acute	Shallow	Water				nst.				Inst.	СМС	CCC	СМС	CCC	Water &	Organisms					acute criteria	criteria	criteria	criteria		
# in CTR	PRIORITY POLLUTANTS	Criteria	Criterion	Criterion	Criterion	Water	(24-hr)	4-day	1-hr 2	4-hr	Max 4-	day	1-hr	24-hr			(chronic)	(acute)	(chronic)	organisms	only	ma	ba	mc	bc	(MDEL)	(AMEL)	(MDEL)	(AMEL)	Acute	Chronic
		ug/L	ug/L	ug/L	ug/L	ug/L	ug/L	ug/L	ug/L	ug/L u	Jg/L u	ig/L	ug/L	ug/L	ug/L	ug/L	ug/L	ug/L	ug/L	ug/L	ug/L										
	Antimony	4300	4,300																		4,300										
	Arsenic	36		36.00000	69.00000							36	69					69	36							1	1	1	1		
	Beryllium Cadmium	No Criteria 9.4		9.35614	42.25352					_		9.4	42					40	9.4			1.128	-3.6867	0.7852	-2.715	0.886	0.851	0.994	0.994		+
	Chromium (III)	9.4 No Criteria		9.35014	42.20302					-		9.4	42					42	9.4			0.8190				0.316	0.851	0.994	0.994		
	Chromium (VI)	50.4		50.35247	1107.75428						-	50	1,108					1,108	50			0.0130	3.0000	0.0130	1.5010	0.982	0.962	0.993	0.993		
	Copper	4.2		4.18919	5.45455							4.2	5.5					5.5	4.2			0.9422	-1.7000	0.8545	-1.7020	0.96	0.96	0.83	0.83	0.88	3 0.74
7	Lead	8.5		8.51735	220.82019							8.5	221					221	8.5				-1.4600	1.2730		0.589	0.589	0.951	0.951		
	Mercury (303d listed)	0.025	0.05	0.02500	2.10000			I			0	.025	2.1								0.051	 		L						I	
	Nickel (303d listed)	12.6	4,600	12.61538	87.05882			I	\vdash			13	87					87	13		4,600	0.8460	2.2550	0.8460	0.0584	0.998	0.997	0.99	0.99	0.85	0.65
	Selenium Silver	5		5.00000	20.00000				⊢┼		_		2.2	-+				20 2.2	5			1 7000	-6.5200			0.85		0.998	0.88	1	+
	Thallium	6.3	6.30000		2.23029						-		2.2					4.4			6.3	1.7200	-0.5200			0.85		0.85			+
	Zinc	85.6	0.00000	85.62368	95.13742					_		86	95					95	86		0.0	0.8473	0.8840	0.8473	0.8840	0.978	0.986	0.946	0.946		
	Cyanide	1	220,000	1.00000	1.00000													1.0	1.0		220,000		1							l –	
15	Asbestos	No Criteria																													
	2,3,7,8-TCDD (Dioxin) (303d listed)	0.00000014	0.00000014	-				L	ЬĽ												0.000000014	I									
	Dioxin TEQ (303d listed)	0.00000014	0.00000014	1																	0.000000014										
	Acrolein	780	780							_		_									780										
	Acrylonitrile Benzene	0.00	0.66000							-		_	-								0.66										
	Bromoform	360	360							_	-	-	-	-							360										
	Carbon Tetrachloride	4.4	4.40000																		4.4										
22	Chlorobenzene	21000	21,000																		21,000										
	Chlorodibromomethane	34	34																		34										
	Chloroethane	No Criteria										_																			
	2-Chloroethylvinyl Ether Chloroform	No Criteria No Criteria								_		_										-									
	Dichlorobromomethane	NO CIIteria 46	46	1						-	-	-	-	-							46										
	1,1-Dichloroethane	No Criteria	40											_							40										
29	1,2-Dichloroethane	99	99																		99										
	1,1-Dichloroethylene	3.2	3.20000																		3.2										
	1,2-Dichloropropane	39	39																		39										
	1,3-Dichloropropylene	1700	1,700																		1,700										
33	Ethylbenzene Methyl Bromide	29000	29,000 4,000																		29,000										
	Methyl Chloride	No Criteria	4,000											_							4,000										
	Methylene Chloride	1600	1,600																		1,600		l I	İ						1	
37	1,1,2,2-Tetrachloroethane	11	11																		11										
	Tetrachloroethylene	8.85	8.85000					L	ЬĹ						[8.85	I									\square
	Toluene 1,2-Trans-Dichloroethylene	200000	200,000 140,000						\vdash		_	_									200,000	┣───								I	+
	1,2-1 rans-Dichloroethylene 1,1,1-Trichloroethane	No Criteria	140,000						\vdash			-+	-								140,000										+
	1,1,2-Trichloroethane	42	42	1					┝┼			-	-	-				-			42									1	+
	Trichloroethylene	81	81																		81									1	
	Vinyl Chloride	525	525																		525										
	2-Chlorophenol	400	400																		400									I	
	2,4-Dichlorophenol	790	790						\vdash		_			_						 	790	╟─────								-	+
	2,4-Dimethylphenol 2-Methyl-4,6-Dinitrophenol	2300	2,300 765						⊢┼		_			-+							2,300									-	+
	2,4-Dinitrophenol	14000	14,000	1								-+-	-								14,000	1		<u> </u>						1	+
50	2-Nitrophenol	No Criteria	,200	1							-1-										,500									1	
51	4-Nitrophenol	No Criteria																													
	3-Methyl-4-Chlorophenol	No Criteria																												I	
	Pentachlorophenol	7.9	8.20000	7.90000	13.00000				\vdash		_			_				13	7.9		8.2	╢─────								-	+
	Phenol 2,4,6-Trichlorophenol	4600000	4,600,000 6.50000						⊢┼		_			-+							4,600,000										+
	2,4,6-1 richlorophenol Acenaphthene	6.5 2700	2,700						\vdash			-+	-								2,700									-	+
	Acenaphthylene	No Criteria	2,700					 			-	-	-			-					2,700	1								1	
	Anthracene	110000	110,000	1																	110,000		l I	İ						1	
59	Benzidine	0.00054	0.00054																		0.00054										
	Benzo(a)Anthracene	0.049	0.04900																		0.049										
	Benzo(a)Pyrene	0.049	0.04900					I	\vdash		_	_		_					ļ		0.049	∥									+
62	Benzo(b)Fluoranthene	0.049	0.04900	1			1													1	0.049		1	1							

SFIA Mel Leong WQCP Industrial Plant Table 1. Criteria

	T	Most	Stringent Cr	iteria			1	Basin	Plan	Crite	eria			1		C1	R Water	Quality Cri	teria (ug/L)		1								<u> </u>	1
				1				Fresh			Saltw			(from					Humar	h Health for		s for M			_				-	Site-
	Lowest				from Ta	ble 4-3	(f	rom Ta	ble 3-4)	-	Table	3-3)		Fres	hwater	Sal	twater	consu	mption of:	Freshv	vater C	riteria	1	Co	nversion F freshwater	actor (C saltwater	F) saltwater	Spe	ecific
	(most					Deep																			freshwater	chronic	acute	chronic		
	stringent)	Human Health	Lowest Chronic	Lowest Acute	Shallow	Water				Inst.				Inst.	CMC	CCC	CMC	CCC	Water &	Organisms					acute criteria	criteria	criteria	criteria	1	<u>.</u>
# in CTR PRIORITY POLLUTANTS	Criteria	Criterion ug/L	Criterion ug/L	Criterion	Water ug/L	(24-hr)	4-day				4-day	1-hr ug/L	24-hr	Max ug/L	(acute) ug/L	(chronic)	(acute) ug/L	(chronic) ug/L	organisms ug/L	only ug/L	ma	ba	mc	bc	(MDEL)	(AMEL)	(MDEL)	(AMEL)	Acute	Chronic
	ug/L	ug/L	ug/L	ug/L	ug/L	ug/L	ug/L	ug/L	ug/L	ug/L	ug/L	ug/L	ug/L	ug/L	ug/L	ug/L	ug/L	ug/L	uy/L	uy/L									┢──	┥────
63 Benzo(ghi)Perylene 64 Benzo(k)Fluoranthene	No Criteria 0.049	0.04900																	-	0.049								-	<u> </u>	
65 Bis(2-Chloroethoxy)Methane	No Criteria	0.04900																		0.049									<u> </u>	<u> </u>
66 Bis(2-Chloroethyl)Ether	1.4	1.40000																		1.4									-	
67 Bis(2-Chloroisopropyl)Ether	170000	170,000																		170,000										
68 Bis(2-Ethylhexyl)Phthalate	5.9	5.90000																		5.9										
69 4-Bromophenyl Phenyl Ether	No Criteria																													
70 Butylbenzyl Phthalate	5200	5,200																		5,200										
71 2-Chloronaphthalene	4300	4,300																	_	4,300										
72 4-Chlorophenyl Phenyl Ether	No Criteria																													_
73 Chrysene	0.049	0.04900																		0.049										-
74 Dibenzo(a,h)Anthracene 75 1,2-Dichlorobenzene	17000	17,000													-					0.049									-	
76 1,3-Dichlorobenzene	2600	2,600																		2,600									<u>←</u>	-
77 1,4-Dichlorobenzene	2600	2,600																		2,600										
78 3,3-Dichlorobenzidine	0.077	0.07700			1												t			0.077			1		1				1	<u> </u>
79 Diethyl Phthalate	120000	120,000		1	1												1			120,000	1		1	1	1					
80 Dimethyl Phthalate	2900000	2,900,000																		2,900,000										
81 Di-n-Butyl Phthalate	12000	12,000																		12,000										1
82 2,4-Dinitrotoluene	9.1	9.10000																		9.1										<u> </u>
83 2,6-Dinitrotoluene	No Criteria			L	I															L					<u> </u>				I	
84 Di-n-Octyl Phthalate	No Criteria																												 	
85 1,2-Diphenylhydrazine 86 Fluoranthene	0.54	0.54000 370					-													0.54									L	-
87 Fluorene	14000	14,000													-					14,000									-	
88 Hexachlorobenzene	0.00077	0.00077																		0.00077									<u>├</u> ──	
89 Hexachlorobutadiene	50	50																		50										
90 Hexachlorocyclopentadiene	17000	17,000																		17,000										
91 Hexachloroethane	8.9	8.90000																		8.9										
92 Indeno(1,2,3-cd) Pyrene	0.049	0.04900																		0.049										
93 Isophorone	600	600																	_	600										
94 Naphthalene	No Criteria																												l	
95 Nitrobenzene	1900	1,900																		1,900									 	-
96 N-Nitrosodimethylamine 97 N-Nitrosodi-n-Propylamine	8.1	8.10000																	-	8.1								-	 	
98 N-Nitrosodiphenylamine	16	1.40000													-					1.4									t	
99 Phenanthrene	No Criteria	10																		10										
100 Pyrene	11000	11,000																		11,000										
101 1,2,4-Trichlorobenzene	No Criteria																													
102 Aldrin	0.00014	0.00014		1.30000													1.3			0.00014										
103 alpha-BHC	0.013	0.01300																ļ	L	0.013					I		ļ		L	-
104 beta-BHC	0.046	0.04600			I														L	0.046	I		L		Į		<u> </u>		—	<u> </u>
105 gamma-BHC 106 delta-BHC	0.063	0.06300		0.16000	I								\vdash		<u> </u>		0.16			0.063	╢────				l				_	+
106 delta-BHC 107 Chlordane (303d listed)	No Criteria	0.00059	0.00400	0.09000											<u> </u>		0.09	0.004		0.00059					ł				←	+
107 Chlordane (303d listed) 108 4,4-DDT (303d listed)	0.00059	0.00059	0.00400	0.13000													0.09			0.00059									1	+
109 4,4-DDE	0.00059	0.00059	0.00100	5.10000	1				1								0.10	0.001	1	0.00059	1			1	1				F	1
110 4,4-DDD	0.00084	0.00084		L																0.00084										
111 Dieldrin (303d listed)	0.00014	0.00014	0.00190	0.71000													0.71	0.0019		0.00014										
112 alpha-Endosulfan	0.0087	240	0.00870	0.03400													0.034			240										1
113 beta-Endosulfan	0.0087	240	0.00870	0.03400				LĪ					L				0.034	0.0087		240									I	1
114 Endosulfan Sulfate	240	240			I								L-I						ļ	240		L	<u> </u>	<u> </u>	<u> </u>		ļ		┣	
115 Endrin 116 Endrin Aldehyde	0.0023	0.81000	0.00230	0.03700	1												0.037	0.0023		0.81									┣──	+
116 Endrin Aldehyde 117 Heptachlor	0.81	0.81000	0.00360	0.05300											<u> </u>		0.053	0.0036		0.81	┣────				ł				←	+
117 Heptachlor 118 Heptachlor Epoxide	0.00021	0.00021	0.00360	0.05300													0.053			0.00021									+──	+
119-125 PCBs sum (303d listed)	0.00017	0.00017	0.00300)	1												3.033	0.0036		0.00011			1	1	1		1		F	+
126 Toxaphene	0.0002	0.00075	0.00020	0.21000	1												0.21			0.00075				1	1		l		1	1
Ammonia measured as N (3)	1500		1500	15000							1,500	15,000									1		1	1	1					
Tributyltin	0.01		0.01000)							0.010																			1
Total PAHs	15		15.00000										15																	
																													\square	
Notes:																			-	L					1				<u> </u>	
1) Receiving water is Marine based on s																		I							-		I		—	+
 pH is mean of results from monitoring a) 																								I					+	
 Criteria in Basin Plan, measured at th 	e Oyster Point Re	gional Monitoring	Program station	1	1	1	1										1	1	1		1		1	1	1	1	1		L	1

SFIA Mel Leong WQCP Industrial Plant Table 2 Data Input for RPA

				EFFLUENT	DATA				BACKGROUND	DATA (B)		
				If all data points	Enter the				If all data points			7) Review other information in the
		Effluent	Are all data	ND Enter the	pollutant				ND Enter the	Enter the Detected		SIP page 4. If information is
		Data Available	points non- detects	min detection limit (MDL)	effluent detected max		B Available	Are all B non- detects	min detection limit (MDL)	Maximum		unavailable or insufficient: 8) the RWQCB shall establish interim
CTR No.	Constituent name	(Y/N)?	(Y/N)?	(ug/L)	conc (ug/L)	Input Check	(Y/N)?	(Y/N)?	(ug/L)	Background Conc	Input Check	monitoring requirements.
1	Antimony	Y	N		3.0		Y	N		1.8		
2	Arsenic	Y	N		9.87		Y	N		2.46		
3	Beryllium	Y	Y	0.5			Y	N		0.215		No Criteria
4	Cadmium	Y	N		2.365		Y	N		0.1268		
5a	Chromium (III)	N	N		01.0		N					
5b	Chromium (VI)	Y	N N		21.9		Y	N		4.4		
6 7	Copper Lead	Y Y	N		41.296 71.28		Y	N N		2.45 0.8040		
8	Mercury (303d listed)	Y	N		0.034		Y	N		0.0086		
9	Nickel (303d listed)	Y	N		29.935		Y	N		3.73		
10	Selenium	Y	N		1.402		Y	N		0.39		
11	Silver	Y	N		0.305		Y	N		0.052		
12	Thallium	Y	N		0.3		Y	N		0.21		
13	Zinc	Y	N		56.64		Y	N		5.1		
14	Cyanide	Y	N		33		Y	Y	0.4			
15	Asbestos	N		0.005.07			N					No Criteria
16	2,3,7,8-TCDD (Dioxin) (303d listed)	Y	Y	8.23E-07	4 745 07		N	N		7.405.00		
16-TEQ 17	Dioxin TEQ (303d listed) Acrolein	Y Y	N	5	4.74E-07		Y	N Y	0.5	7.10E-08		
18	Acrylonitrile	Y	Y	5			Y	N	0.5	0.03		
19	Benzene	Y	Y	0.5			Y	Y	0.05	0.00		
20	Bromoform	Y	N		85		Y	Y	0.5			
21	Carbon Tetrachloride	Y	Y	0.5			Y	N		0.06		
22	Chlorobenzene	Y	Y	0.5			Y	Y	0.5			
23	Chlorodibromomethane	Y	N		22		Y	Y	0.05			
24	Chloroethane	Y	Y	0.5			Y	Y	0.5			No Criteria
25	2-Chloroethylvinyl Ether	Y	Y	0.5	E 0		Y	Y	0.5		 	No Criteria
26	Chloroform Dichlorobromomethane	Y	N	-	5.6 8.5		Y	Y	0.5			No Criteria
27 28	Dichlorobromomethane 1,1-Dichloroethane	Y Y	N Y	0.5	0.0		Y	Y Y	0.05			No Criteria
28	1,1-Dichloroethane	Y Y	Y Y	0.5			Y	ř N	0.00	0.04		NO CITIENA
30	1,1-Dichloroethylene	Y	Y	0.5			Y	Y	0.5	0.01		
31	1,2-Dichloropropane	Ý	Ŷ	0.5			Y	Ý	0.05			
32	1,3-Dichloropropylene	Y	Y	0.5			N					
33	Ethylbenzene	Y	N		0.407		Y	Y	0.5			
34	Methyl Bromide	Y	N		0.34		Y	Y	0.5			
35	Methyl Chloride	Y	Y	0.5			Y	Y	0.5			No Criteria
36	Methylene Chloride	Y	N		0.383		Y	N		0.5		
37	1,1,2,2-Tetrachloroethane	Y Y	Y	0.5			Y Y	Y Y	0.05			
38 39	Tetrachloroethylene	Y Y	Y N	0.5	2.33		Y	Y Y	0.05			
40	Toluene 1,2-Trans-Dichloroethylene	Y	Y	0.5	2.33		Y	Y	0.5			
41	1,1,1-Trichloroethane	Ŷ	N	0.0	0.7		Y	Y	0.5			No Criteria
42	1,1,2-Trichloroethane	Y	Y	0.5			Y	Y	0.05			
43	Trichloroethylene	Y	Y	0.5			Y	Y	0.5			
44	Vinyl Chloride	Y	Y	0.5			Y	Y	0.5			
45	2-Chlorophenol	Y	Y	1.05			Y	Y	1.2			
46	2,4-Dichlorophenol	Y	Y	1.2			Y	Y	1.3			
47	2,4-Dimethylphenol	Y	Y	1			Y	Y	1.3			
48 49	2-Methyl-4,6-Dinitrophenol 2,4-Dinitrophenol	Y Y	Y Y	1 3.89			Y	Y Y	1.2			
49 50	2-Nitrophenol	Y	Y	1.86			Y	Y	1.3			No Criteria
51	4-Nitrophenol	Y	Y	1.96			Y	Y	1.6			No Criteria
52	3-Methyl-4-Chlorophenol	Y	Y	1			Y	Y	1.1			No Criteria
53	Pentachlorophenol	Y	Y	1.04			Y	Y	1			
54	Phenol	Y	Y	1			Y	Y	1.3			
55	2,4,6-Trichlorophenol	Y	Y	1.88			Y	Y	1.3			
56	Acenaphthene	Y	Y	0.52			Y Y	N		0.0015		
57	Acenaphthylene	Y	Y Y	0.39			Y Y	N		0.00053		No Criteria
58 59	Anthracene Benzidine	Y Y	Y Y	2.5			Y	N Y	0.0015	0.0005		
59 60	Benzidine Benzo(a)Anthracene	Y Y	Y	0.05			Y	ř N	0.0015	0.0053		
61	Benzo(a)Pyrene	Y	Y	0.05			Y	N	1	0.00029		
62	Benzo(b)Fluoranthene	Y	Y	0.1			Y	N		0.0046		
63	Benzo(ghi)Perylene	Y	Y	0.09			Y	N		0.0027		No Criteria
64	Benzo(k)Fluoranthene	Y	Y	0.05			Y	N		0.0015		
65	Bis(2-Chloroethoxy)Methane	Y	Y	0.97			Y	Y	0.3			No Criteria
66	Bis(2-Chloroethyl)Ether Bis(2-Chloroisopropyl)Ether	Y Y	Y Y	0.97			Y	Y	0.3			
67 68	Bis(2-Chloroisopropyl)Ether Bis(2-Ethylhexyl)Phthalate	Y Y	Y Y	0.81			N Y	Y	0.5			
68 69	Bis(2-Ethylhexyl)Phthalate 4-Bromophenyl Phenyl Ether	Y Y	Y Y	0.69			Y	Y Y	0.5			No Criteria
70	Butylbenzyl Phthalate	Y	Y	0.95			Y	Y	0.52			ino ontona
70	2-Chloronaphthalene	Y	Y	1			Y	Y	0.32			
72	4-Chlorophenyl Phenyl Ether	Y	Ŷ	0.89			Y	Ý	0.3			No Criteria
73	Chrysene	Y	Y	0.9			Y	N		0.0024		
74	Dibenzo(a,h)Anthracene	Y	Y	0.09			Y	N		0.00064		
75	1,2-Dichlorobenzene	Y	Y	0.5			Y	Y	0.8			
76	1,3-Dichlorobenzene	Y	Y	0.5			Y	Y	0.8		 	
77	1,4-Dichlorobenzene	Y	Y	0.5			Y	Y	0.8			L
78	3,3-Dichlorobenzidine	Y Y	Y Y	0.9			Y Y	Y Y	0.001			
79 80	Diethyl Phthalate Dimethyl Phthalate	Y Y	Y Y	1			Y	Y Y	0.24			
81	Di-n-Butyl Phthalate	Y	Y	0.87			Y	Y	0.24			
82	2,4-Dinitrotoluene	Y	Y	1			Y	Y	0.27			
83	2,6-Dinitrotoluene	Ý	Ŷ	1.29			Y	Ý	0.29			No Criteria
84	Di-n-Octyl Phthalate	Y	N		2.0		Y	Y	0.38			No Criteria
85	1,2-Diphenylhydrazine	Y	Y	1			Y	N		0.0037		
86	Fluoranthene	Y	Y	0.1			Y	N		0.011		
87	Fluorene	Y	Y	0.1			Y	N		0.00208	 	
88	Hexachlorobenzene	Y	Y	0.98			Y	N	~ ~	0.0000202		
89	Hexachlorobutadiene	Y	Y Y	1			Y	Y	0.3			
90 91	Hexachlorocyclopentadiene Hexachloroethane	Y Y	Y Y	1			Y	Y Y	0.31			
91	Indeno(1,2,3-cd) Pyrene	Y Y	Y	0.1			Y	Y N	0.2	0.004		
		· · ·									I	

SFIA Mel Leong WQCP Industrial Plant Table 2 Data Input for RPA

				EFFLUENT	DATA				BACKGROUND	DATA (B)		
CTR No.	Constituent name	Effluent Data Available (Y/N)?	Are all data points non- detects (Y/N)?	If all data points ND Enter the min detection limit (MDL) (ug/L)	Enter the pollutant effluent detected max conc (ug/L)	Input Check	B Available (Y/N)?	Are all B non- detects (Y/N)?	If all data points ND Enter the min detection limit (MDL) (ug/L)	Enter the Detected Maximum Background Conc	Input Check	7) Review other information in the SIP page 4. If information is unavailable or insufficient: 8) the RWQCB shall establish interim monitoring requirements.
93	Isophorone	Y	Y	0.95	(- <u>-</u> /		Y	Y	0.3	-		
94	Naphthalene	Y	Y	1			Y	N		0.0023		No Criteria
	Nitrobenzene	Y	Y	0.71			Y	Y	0.25			
96	N-Nitrosodimethylamine	Y	Y	0.1			Y	Y	0.3			
97	N-Nitrosodi-n-Propylamine	Y	Y	0.84			Y	Y	0.001			
98	N-Nitrosodiphenylamine	Y	Y	0.94			Y	Y	0.001			
99	Phenanthrene	Y	Y	0.93			Y	N		0.0061		No Criteria
100	Pyrene	Y	Y	0.1			Y	N		0.0051		
101	1,2,4-Trichlorobenzene	Y	Y	0.94			Y	Y	0.3			No Criteria
102	Aldrin	Y	Y	0.005			N					
103	alpha-BHC	Y	N		0.051		Y	N		0.000496		
104	beta-BHC	Y	N		0.039		Y	N		0.000413		
105	gamma-BHC	Y	Y	0.005			Y	N		0.0007034		
106	delta-BHC	Y	Y	0.005			Y	N		0.000042		No Criteria
107	Chlordane (303d listed)	Y	Y	0.005			Y	N		0.00018		
108	4,4-DDT (303d listed)	Y	Y	0.01			Y	N		0.000066		
109	4,4-DDE	Y	Y	0.01			Y	N		0.000693		
110	4,4-DDD	Y	Y	0.03			Y	N		0.000313		
111	Dieldrin (303d listed)	Y	Y	0.01			Y	N		0.000264		
112	alpha-Endosulfan	Y	Y	0.01			Y	N		0.000031		
113	beta-Endosulfan	Y	Y	0.01			Y	N		0.000069		
114	Endosulfan Sulfate	Y	Y	0.03			Y	N		0.0000819		
115	Endrin	Y	N		0.01		Y	N		0.000036		
116	Endrin Aldehyde	Y	Y	0.01			N					
117	Heptachlor	Y	N		0.035		Y	N		0.000019		
118	Heptachlor Epoxide	Y	Y	0.005			Y	N		0.00002458		
	PCBs sum (303d listed)	Y	Y	0.47			N					
	Toxaphene	Y	Y	0.5			N					
	Ammonia ⁽²⁾	Y	N		118,000		Y	N		210		
	Tributyltin	Y	Y	0.0046			N					
	Total PAHs	Y	Y	0.02			Y	N		0.26		

Notes:

Background data used for toxics is from monitoring location BC10.
 Background data for ammonia taken from Oyster Point RMP station

SFIA Mel Leong WQCP Industrial Plant Table 3 RPA Results

	Beginning		Step 2	Step 3					Step 4	Step 2	Step 3		Step 4.	Step 5.	Step 6.	Step 7 & 8.			
								Maximum Pollutent											
Image Image <th< td=""><td></td><td></td><td></td><td></td><td></td><td></td><td></td><td>Concentration</td><td></td><td></td><td></td><td></td><td></td><td></td><td></td><td></td><td></td><td></td><td></td></th<>								Concentration											
								(MEC) (ug/L)	MEC vs. C						B vs. C	7) Review other information in			
Image: state Image: state<		Lowest														the SIP page 4.			
Norm Norm Norm Norm N						Entor the					Aro o#		Enter the						
Norm Norm Norm Norm No		Criteria (a)						if all ND &				data points ND							
b c d		(Enter "No	Effluent			effluent		MDL <c< td=""><td></td><td></td><td>data points</td><td>Enter the min</td><td>background</td><td></td><td></td><td>or insufficient: 8) the RWQCB</td><td></td><td></td><td></td></c<>			data points	Enter the min	background			or insufficient: 8) the RWQCB			
Ch Ch Ch Ch Ch <td>Constituent name</td> <td></td> <td>Data Available?</td> <td></td> <td>(ug/L) if all data ND</td> <td>detected max If all dat conc (un/1) int</td> <td>ata points are ND and MinDL>C, iterim monitoring is required</td> <td></td> <td></td> <td>Data Available?</td> <td>non- detects?</td> <td></td> <td></td> <td></td> <td></td> <td></td> <td>RPA Result</td> <td>Reason</td> <td></td>	Constituent name		Data Available?		(ug/L) if all data ND	detected max If all dat conc (un/1) int	ata points are ND and MinDL>C, iterim monitoring is required			Data Available?	non- detects?						RPA Result	Reason	
1 Product V.S.		C					H	T.	J					P			S	т	1
1 Product V.S.	1 Antimony	4300	Y	N		3		3	MEC <c, 5<="" go="" step="" td="" to=""><td>Y</td><td>1</td><td></td><td>1.8</td><td></td><td>B<c, 7<="" step="" td=""><td></td><td></td><td></td><td>-</td></c,></td></c,>	Y	1		1.8		B <c, 7<="" step="" td=""><td></td><td></td><td></td><td>-</td></c,>				-
I I		36	Y			9.87			MEC <c, 5<="" go="" step="" td="" to=""><td></td><td></td><td></td><td>2.46</td><td></td><td>B<c, 7<="" step="" td=""><td></td><td></td><td></td><td></td></c,></td></c,>				2.46		B <c, 7<="" step="" td=""><td></td><td></td><td></td><td></td></c,>				
Des Des <thdes< th=""> <thdes< th=""> <thdes< th=""></thdes<></thdes<></thdes<>			Y	Y	0.5	No Crite	eria			Y						No Criteria		Uo - No Criteria	_
Image Norm orm Norm <th< td=""><td></td><td>9.35613682</td><td>Y</td><td></td><td></td><td>2.365</td><td></td><td>2.365</td><td>MEC<c, 5<="" go="" step="" td="" to=""><td>Y</td><td></td><td></td><td>0.1268</td><td></td><td>B<c, 7<="" step="" td=""><td></td><td></td><td></td><td>_</td></c,></td></c,></td></th<>		9.35613682	Y			2.365		2.365	MEC <c, 5<="" go="" step="" td="" to=""><td>Y</td><td></td><td></td><td>0.1268</td><td></td><td>B<c, 7<="" step="" td=""><td></td><td></td><td></td><td>_</td></c,></td></c,>	Y			0.1268		B <c, 7<="" step="" td=""><td></td><td></td><td></td><td>_</td></c,>				_
Image Nome Nome No o No </td <td></td> <td></td> <td>N</td> <td>N</td> <td></td> <td></td> <td></td> <td>21.0</td> <td>MEC -C as to Stop 5</td> <td>×</td> <td></td> <td></td> <td>4.4</td> <td></td> <td></td> <td></td> <td></td> <td></td> <td>-</td>			N	N				21.0	MEC -C as to Stop 5	×			4.4						-
1 1	6 Copper	4.189	Ý			41,296			Y	Ý			2.45		B <c, 7<br="" step="">B<c. 7<="" step="" td=""><td></td><td>Y</td><td>MEC => C [41.3 ug/] vs 4.19 ug/]]</td><td>-</td></c.></c,>		Y	MEC => C [41.3 ug/] vs 4.19 ug/]]	-
1. 1. 1. 1. 1. 1. 1. 1. 1. 1. 1. 1 <			Y	N					Y				0.804					MEC => C [71.280 ug/l vs 8.517 ug/l]	_
Image Norm orm Norm <th< td=""><td></td><td>0.025</td><td>Y</td><td></td><td></td><td>0.034</td><td></td><td>0.034</td><td>Y</td><td></td><td></td><td></td><td>0.0086</td><td></td><td>B<c, 7<="" step="" td=""><td></td><td></td><td>MEC => C [0.034 ug/l vs 0.025 ug/l]</td><td></td></c,></td></th<>		0.025	Y			0.034		0.034	Y				0.0086		B <c, 7<="" step="" td=""><td></td><td></td><td>MEC => C [0.034 ug/l vs 0.025 ug/l]</td><td></td></c,>			MEC => C [0.034 ug/l vs 0.025 ug/l]	
I. I. Band Diam Visual isual Visual Visual<	9 Nickel (303d listed)		Y			29.935			Y				3.73				Y	MEC => C [29.94 ug/l vs 12.62 ug/l]	_
D D	10 Selenium	5	Y V	N		1.402		1.402	MEC <c, 5<="" go="" step="" td="" to=""><td>, v</td><td></td><td></td><td>0.39</td><td></td><td>B<c, 7<="" step="" td=""><td></td><td></td><td></td><td>-</td></c,></td></c,>	, v			0.39		B <c, 7<="" step="" td=""><td></td><td></td><td></td><td>-</td></c,>				-
	12 Thallium	6.3	Ŷ	N		0.305													-
	13 Zinc	85.6236786	Y			56.64				Y					B <c, 7<="" step="" td=""><td></td><td></td><td></td><td>-</td></c,>				-
1) <td>14 Cyanide</td> <td>1</td> <td>Y</td> <td>N</td> <td></td> <td>33</td> <td></td> <td>33</td> <td>Y</td> <td>Y</td> <td>Y</td> <td>0.4</td> <td></td> <td>N</td> <td>No detected value of B, Step 7</td> <td></td> <td>Y</td> <td></td> <td></td>	14 Cyanide	1	Y	N		33		33	Y	Y	Y	0.4		N	No detected value of B, Step 7		Y		
				1					No Criteria		L					No Criteria	<u> </u>	Uo - No Criteria	_
Image Image <t< td=""><td></td><td></td><td></td><td>Y</td><td>8.23E-07</td><td></td><td></td><td></td><td></td><td></td><td><u> </u></td><td></td><td>7.405.05</td><td></td><td>No detected value of B, Step 7</td><td> </td><td>v</td><td></td><td></td></t<>				Y	8.23E-07						<u> </u>		7.405.05		No detected value of B, Step 7		v		
Image <td></td> <td></td> <td>- ¥</td> <td></td> <td>5</td> <td></td> <td></td> <td>4./4E-0/</td> <td>Y MEC.cC. on to Step 5</td> <td></td> <td>v</td> <td>0.5</td> <td>7.10E-08</td> <td>N</td> <td>Y No detected value of B. Stop 7</td> <td></td> <td>Y</td> <td>MEC => C [4./E-0/ ug/l vs 1.4E-08 ug/l]</td> <td></td>			- ¥		5			4./4E-0/	Y MEC.cC. on to Step 5		v	0.5	7.10E-08	N	Y No detected value of B. Stop 7		Y	MEC => C [4./E-0/ ug/l vs 1.4E-08 ug/l]	
D D			Ý		5			-	meono, go to atep o		· ·	0.0	0.03	14	B <c, 7<="" step="" td=""><td></td><td></td><td>Effluent MDL > C, Interim Monitor</td><td>-</td></c,>			Effluent MDL > C, Interim Monitor	-
D D			Y					0.5	MEC <c, 5<="" go="" step="" td="" to=""><td></td><td>Y</td><td>0.05</td><td></td><td>N</td><td></td><td></td><td></td><td></td><td>1</td></c,>		Y	0.05		N					1
D D	20 Bromoform	360				85		85	MEC <c, 5<="" go="" step="" td="" to=""><td></td><td>Y</td><td></td><td></td><td>N</td><td>No detected value of B, Step 7</td><td></td><td></td><td></td><td></td></c,>		Y			N	No detected value of B, Step 7				
D D													0.06				L		_
Image Norma Norma <t< td=""><td></td><td></td><td>Y U</td><td></td><td>0.5</td><td></td><td></td><td></td><td>MEC<c, 5<="" go="" step="" td="" to=""><td></td><td></td><td></td><td>┣───┤</td><td>N</td><td></td><td></td><td></td><td></td><td></td></c,></td></t<>			Y U		0.5				MEC <c, 5<="" go="" step="" td="" to=""><td></td><td></td><td></td><td>┣───┤</td><td>N</td><td></td><td></td><td></td><td></td><td></td></c,>				┣───┤	N					
Image Sympoly Marg No o No No			Y		0.5											No Criteria		Lo - No Criteria	
Image State State <t< td=""><td></td><td></td><td>Ý</td><td></td><td></td><td></td><td></td><td></td><td></td><td></td><td></td><td></td><td></td><td></td><td></td><td></td><td></td><td></td><td>1</td></t<>			Ý																1
Image Distance No Distance No Distance Distance <thdistance< th=""> Distance Distance</thdistance<>			Y																1
D Description D V V V V V D D D	27 Dichlorobromomethane	46	Y	N		8.5		8.5	MEC <c, 5<="" go="" step="" td="" to=""><td></td><td>Y</td><td>0.05</td><td></td><td></td><td>No detected value of B, Step 7</td><td></td><td></td><td></td><td></td></c,>		Y	0.05			No detected value of B, Step 7				
Image Image <t< td=""><td></td><td></td><td></td><td></td><td></td><td></td><td></td><td></td><td></td><td></td><td>Y</td><td>0.05</td><td></td><td>N</td><td></td><td>No Criteria</td><td></td><td>Uo - No Criteria</td><td></td></t<>											Y	0.05		N		No Criteria		Uo - No Criteria	
Image Subscription			-										0.04	N					_
Image Image <t< td=""><td></td><td></td><td></td><td></td><td></td><td></td><td></td><td></td><td></td><td></td><td></td><td></td><td></td><td></td><td></td><td></td><td></td><td></td><td></td></t<>																			
D Index D V V V V V V V V V D Description Description <thdescription< th=""> Des</thdescription<>										-		0.05		IN IN			-		-
Bis Bis <td></td> <td></td> <td>Y</td> <td>N</td> <td></td> <td></td> <td></td> <td></td> <td></td> <td>Y</td> <td>Y</td> <td>0.5</td> <td></td> <td>N</td> <td></td> <td></td> <td></td> <td></td> <td></td>			Y	N						Y	Y	0.5		N					
Name Name <th< td=""><td></td><td></td><td>Y</td><td></td><td></td><td></td><td></td><td></td><td></td><td></td><td></td><td></td><td></td><td></td><td></td><td></td><td></td><td></td><td></td></th<>			Y																
P1 P1<			Y		0.5						Y	0.5		N		No Criteria		Uo - No Criteria	
Instruct Instruct			Y										0.5	N					_
Base Base <t< td=""><td></td><td></td><td></td><td></td><td></td><td></td><td></td><td></td><td></td><td></td><td></td><td></td><td></td><td></td><td></td><td></td><td></td><td></td><td></td></t<>																			
PAC Control Max Var ar Var V			Y		0.5				MEC <c, 5<br="" go="" step="" to="">MEC<c, 5<="" go="" step="" td="" to=""><td></td><td></td><td></td><td></td><td></td><td></td><td></td><td>-</td><td></td><td>-</td></c,></c,>								-		-
Her 13.7 monumenta A V V V D Max Max <td></td> <td></td> <td>Y</td> <td></td> <td>0.5</td> <td></td>			Y		0.5														
1 1 1 7 7 6.1 MCC.gb bbg1 7 7 6.1 N Named word a flag 7 Company			Y													No Criteria		Uo - No Criteria	
Had Had <td></td> <td></td> <td>Y</td> <td></td>			Y																
Heat Schwages Heat V V <			Y																_
44 2 Abbingtond 70 V V V V <t< td=""><td></td><td></td><td></td><td></td><td></td><td></td><td></td><td></td><td></td><td></td><td></td><td></td><td></td><td></td><td></td><td></td><td></td><td></td><td>-</td></t<>																			-
H Lowengerse Part V <									MEC <c, 5<br="" go="" step="" to="">MEC<c, 5<="" go="" step="" td="" to=""><td></td><td></td><td></td><td></td><td></td><td>No detected value of B, Step 7 No detected value of B, Step 7</td><td></td><td></td><td></td><td>-</td></c,></c,>						No detected value of B, Step 7 No detected value of B, Step 7				-
Her 2-bongment Vice ice Vice <	47 2,4-Dimethylphenol	2300	Y	Y	1	MDL<=0	C, MDL=MEC	1		Y	Y	1.3		N	No detected value of B, Step 7				
9 Stanghood No. Danks Y Y 1.3 No. No. Danks No. Dan			Y					1	MEC <c, 5<="" go="" step="" td="" to=""><td></td><td></td><td></td><td></td><td></td><td></td><td></td><td></td><td></td><td></td></c,>										
1 Mundpearl No. Chemis Y Y 1 No. Chemis			Y																
9 Mathef All Congregant No. Came Y Y Y Y<			Y.													No Criteria			
9 Prescherophend 7.0 Y Y 1 Number of the physical states and the physical								1.90											
9 Prod 9 Prod<								1.04			•					no ontena		oo - no ontena	
bb 2.4.8. ⁻ Toricroghene 4.5. Y Y Y 1.2 N No detecd wild P Sup 7 V D 2.4.8. ⁻ Toricroghene 1.5.0 Y Y 1.2 N No detecd wild P Sup 7 V D D 2.6. Acomplifying 16.0 Y Y 0.30 No detecd wild P Sup 7 No detecd wild P Sup 7 <t< td=""><td>54 Phenol</td><td>4600000</td><td>Y</td><td></td><td>1</td><td>MDL<=C</td><td>C, MDL=MEC</td><td>1</td><td>MEC<c, 5<="" go="" step="" td="" to=""><td>Y</td><td>Y</td><td></td><td></td><td></td><td>No detected value of B, Step 7</td><td></td><td></td><td></td><td></td></c,></td></t<>	54 Phenol	4600000	Y		1	MDL<=C	C, MDL=MEC	1	MEC <c, 5<="" go="" step="" td="" to=""><td>Y</td><td>Y</td><td></td><td></td><td></td><td>No detected value of B, Step 7</td><td></td><td></td><td></td><td></td></c,>	Y	Y				No detected value of B, Step 7				
br Society V<			Y			All ND N	MDL<=C, MDL=MEC		MEC <c, 5<="" go="" step="" td="" to=""><td></td><td>Y</td><td>1.3</td><td></td><td>N</td><td>No detected value of B, Step 7</td><td></td><td></td><td></td><td></td></c,>		Y	1.3		N	No detected value of B, Step 7				
94 Miniscance 11000 V V 0.02 Miniscance V V V 0.0056 V V V 0.0056 V V 0.0056 V V 0.0056 V No detecd/ward 0.8pp7 Control Contro Control Control			Y																
69 Berackine 0.000 Y Y 0.200 Y No detected vice (hg. Big)? C Detected vice (hg. Big)? Det		No Criteria	- .		0.39								0.00053			No Criteria		UO - NO Criteria	
	59 Benzidine							0.02	MECKU, go to Step 5		Y	0.0015	0.0005	Y	No detected value of B. Sten 7				
61 Benco pl/Pynce 0.04 Y Y 0.05 MCL > C. Go b Styp 5 - Control Y 0 B-C. Styp 7 Control B-C. Styp 7 Contro	60 Benzo(a)Anthracene		Ŷ								<u> </u>	0.0010	0.0053		B <c, 7<="" step="" td=""><td></td><td></td><td></td><td>1</td></c,>				1
10.2 8modp/HoustNet V.0	61 Benzo(a)Pyrene	0.049	Y		0.05	MDL > C	C, Go to Step 5			Y			0.00029		B <c, 7<="" step="" td=""><td></td><td></td><td></td><td></td></c,>				
64 8encol/Hucenter 0.0 V V V 0.0 MDL * C. Grob Stryce MDL * C.	62 Benzo(b)Fluoranthene	0.049	Y	Y	0.1	MDL > C	C, Go to Step 5			Y			0.0046		B <c, 7<="" step="" td=""><td></td><td></td><td></td><td></td></c,>				
5 Bit/2 Chloreden/(SMMethan No Clefrai Y Y 0.0 No Clefrai No Clefrai <t< td=""><td></td><td>No Criteria</td><td>Y</td><td>Y</td><td>0.09</td><td>No Crite</td><td>eria</td><td>0.09</td><td>No Criteria</td><td></td><td></td><td> </td><td>0.0027</td><td></td><td>No Criteria</td><td>No Criteria</td><td></td><td>Uo - No Criteria</td><td>_</td></t<>		No Criteria	Y	Y	0.09	No Crite	eria	0.09	No Criteria				0.0027		No Criteria	No Criteria		Uo - No Criteria	_
68 Bit2-Chickege/picture Vi Vi<<			- .	- `	0.05			0.97	No Critorio		~	0.2	0.0015	N	B <c, 7<="" step="" td=""><td>No Critorio</td><td></td><td>I.o No Criteria</td><td></td></c,>	No Critorio		I.o No Criteria	
67 Bit2-Chloradsprog/Eller 17.00 V			Y													NO CRIERA		oo - no criteria	
68 BitL/2 Express/PherMark 5.9 Y Y 0.0 M ND MUL-c, MUL-RC 0.60 M ECC. go to Step 5 Y Y 0.5 N No Otence No Citeria No			Ŷ			All ND N	MDL<=C, MDL=MEC		MEC <c, 5<="" go="" step="" td="" to=""><td>1</td><td><u> </u></td><td>0.0</td><td></td><td></td><td>No detected value of B, Step 7</td><td></td><td></td><td></td><td>-</td></c,>	1	<u> </u>	0.0			No detected value of B, Step 7				-
69 4-Biomoghen/Pheny/Effer No Citeria Y Y Q Q No Citeria	68 Bis(2-Ethylhexyl)Phthalate	5.9	Y			All ND N	MDL<=C, MDL=MEC		MEC <c, 5<="" go="" step="" td="" to=""><td>Y</td><td>Y</td><td>0.5</td><td></td><td></td><td>No detected value of B, Step 7</td><td></td><td></td><td></td><td></td></c,>	Y	Y	0.5			No detected value of B, Step 7				
17 2 Chloromychanie 4.00 V V V V V V V V V No Modence Mod	69 4-Bromophenyl Phenyl Ether	No Criteria	Y	Y	1	No Crite	eria	1	No Criteria	Y	Y	0.23			No Criteria	No Criteria		Uo - No Criteria	
1 0-Modepend Fleme (Bene (70 Butylbenzyl Phthalate		Y	Y	0.95	All ND N	MDL<=C, MDL=MEC	0.95				0.52	 						_
T3 Chrysene 0.49 Y Y 0.9 MDx > C. Go 19:89:5 C Part Description Description B-C. Step 7 Description 74 Detext/shlvinfarcame 0.049 Y Y 0.05 MDx > C. Go 19:89:5 Y Y 0.0004 B-C. Step 7 Description Descriptio		4300	¥	Y .	1	All ND N	MDL<=C, MDL=MEC	1	MEC <c, 5<="" go="" step="" td="" to=""><td></td><td></td><td></td><td></td><td></td><td>No detected value of B, Step 7</td><td>No Criteria</td><td></td><td>La Na Criteria</td><td></td></c,>						No detected value of B, Step 7	No Criteria		La Na Criteria	
74 Debruic(a)/Methingene 0.04 Y Y 0.06 MC C. Go 10.8 µp.5 MC MC C. Go 10.8 µp.5 MC MC <t< td=""><td></td><td>NO CIItena</td><td>, T</td><td></td><td></td><td></td><td></td><td>0.09</td><td>No Uniteria</td><td></td><td>Y</td><td>0.3</td><td>0.0024</td><td>N IN</td><td>NO UNITERIA B-C Step 7</td><td>No Unteria</td><td></td><td>oo - No Criteria</td><td></td></t<>		NO CIItena	, T					0.09	No Uniteria		Y	0.3	0.0024	N IN	NO UNITERIA B-C Step 7	No Unteria		oo - No Criteria	
To 1.2-Dehotophoneme 170 Y Y 0.5 AI ND MU-ec. MU-MEC 0.5 MEC-C. go 189p5 Y Y 0.8 N No detect value of 8.997 C 76 1.2-Dehotophoneme 2000 Y Y 0.5 AI ND MU-ec. MU-MEC 0.5 MEC-C. go 189p5 Y Y 0.8 N No detect value of 8.997 C 71 1.2-Dehotophonemane 2000 Y Y 0.5 AI ND MU-ec. MU-MEC 0.5 MEC-C. go 189p5 Y Y 0.8 N No detect value of 8.997 C 73 3.2-Dehotophonadia 0.077 Y Y 0.6 N No detect value of 8.997 C C 79 0.2-dehotophonadia 0.077 Y Y 0.6 N No detect value of 8.997 C C 79 Dehyt Phmalate 12000 Y Y 1 MEC-C. go 189p5 Y Y 0.4 N No detect value of 8.997 C 10 Dehyt Phmala	74 Dibenzo(a.h)Anthracene	0.049	Y		0.09								0.00024		B <c, 7<br="" step="">B<c, 7<="" step="" td=""><td></td><td></td><td></td><td></td></c,></c,>				
76 1.3-Dichtorberungen 280 Y Y 0.5 M ND Mu-C ₂ , MU-MEC 0.5 MEC-C, pol 58p5 Y Y 0.6 N No detected value of 8, 8p7 Constraint			Y			All ND N	MDL<=C, MDL=MEC	0.5		Y	Y	0.8		N					1
17 1.4-Dehotoberusine 260 Y Y 0.5 AI ND MUL-C_MUL-REC 0.5 MEC-C, po 15%p5 Y Y 0.8 N No detected value d5, 8;p7 O 78 3.3-Dehotoberusidie 0.077 Y Y 0.9 N No detected value d5, 8;p7 O Image: Control of the control of th	76 1,3-Dichlorobenzene	2600	Y		0.5	All ND N	MDL<=C, MDL=MEC	0.5	MEC <c, 5<="" go="" step="" td="" to=""><td></td><td></td><td>0.8</td><td></td><td></td><td>No detected value of B, Step 7</td><td></td><td></td><td></td><td></td></c,>			0.8			No detected value of B, Step 7				
73 Diemly Phmalate 12000 Y Y 1 Al ND MUL-C_MUL-REC 1 MEC-C, to 15 Mp5 Y Y 0.24 N No detected value dB, Step 7 Image: Control value dB, Step 7 80 Diremly Phmalate 230000 Y Y 1 Al ND MUL-C_MUL-REC 1 MEC-C, to 15 Mp5 Y Y 0.24 N No detected value dB, Step 7 Image: Control value dB, Step 7<	77 1,4-Dichlorobenzene	2600	Y		0.5	AII ND N	MDL<=C, MDL=MEC	0.5	MEC <c, 5<="" go="" step="" td="" to=""><td></td><td></td><td></td><td></td><td></td><td>No detected value of B, Step 7</td><td></td><td>L</td><td></td><td>_</td></c,>						No detected value of B, Step 7		L		_
B0 Dimetry Prihabilitie 2300000 Y Y 1 A1 ND MDL-c-C, MDL-MEC 1 MEC-C, go to Step 5 Y Y 0.24 N No detacted value of 8, Step 7 Image: Control of 10 and 10 a	78 3,3-Dichlorobenzidine		Y																
B1 Dim-Buly/Phthalate 12000 Y Y 0.87 All ND MDL<-C, MDL=MEC 0.87 MEC 0, 0 as p5 Y Y 0.5 N No detected value of B, Step 7 Image: Comparison of the state of t			L Č					1					┣───┤						
82 2.4-Dinitrolauene 9.1 Y Y 1 All ND MDL <c, 0.27="" 1="" 5="" 7<="" b,="" detected="" go="" mdl="MEC" mec<c,="" n="" no="" of="" step="" td="" to="" value="" y=""><td></td><td></td><td>Y</td><td></td><td></td><td></td><td></td><td>0.87</td><td>MEC<c, 5<br="" go="" step="" to="">MEC<c, 5<="" go="" step="" td="" to=""><td></td><td></td><td></td><td>┣───┤</td><td></td><td></td><td></td><td></td><td></td><td></td></c,></c,></td></c,>			Y					0.87	MEC <c, 5<br="" go="" step="" to="">MEC<c, 5<="" go="" step="" td="" to=""><td></td><td></td><td></td><td>┣───┤</td><td></td><td></td><td></td><td></td><td></td><td></td></c,></c,>				┣───┤						
	82 2,4-Dinitrotoluene	9.1	Y		1		MDL<=C, MDL=MEC	1	MEC <c, 5<="" go="" step="" td="" to=""><td>Y</td><td></td><td></td><td></td><td>N</td><td></td><td>İ</td><td></td><td></td><td>1</td></c,>	Y				N		İ			1
			Y					1.29								No Criteria		Uo - No Criteria	

SFIA Mel Leong WQCP Industrial Plant Table 3 RPA Results

Beginning			Step 2	Step 3					Step 4	Step 2	Step 3		Step 4.	Step 5.	Step 6.	Step 7 & 8.			1
y9								Maximum Pollutant											1
								Concentration											
		C (µg/L)						(MEC) (ug/L)	MEC vs. C						B vs. C	7) Review other information in			
		Lowest														the SIP page 4.			
		(most						(MEC= detected				If all				Y if other information indicates			
		stringent)				Enter the		max value;			Are all	background	Enter the			limits are required.			
		Criteria ^(a) (Enter "No				pollutant		if all ND &			background	data points ND	pollutant			If information is unavailable			
		(Enter 'No Criteria" for	Effluent Data	Are all data points non-		effluent detected max	If all data points are ND and MinDL>C.	MDL <c then MEC =</c 	Y if If MEC >= C, effluent limitation is	Background Data	data points non-	Enter the min detection limit	background detected max		If B>C, effluent limitation is	or insufficient: 8) the RWQCB shall establish interim			
	Constituent name	no criteria)	Available?	detects?	 (ug/L) if all data ND. 	conc (ug/L)	interim monitoring is required	MDL)	required; 2. If MEC <c, 5<="" go="" step="" td="" to=""><td>Available?</td><td>detects?</td><td>(MDL) (ug/L)</td><td>conc (ug/L)</td><td></td><td>required</td><td>monitoring requirements.</td><td>RPA Result</td><td>Reason</td><td></td></c,>	Available?	detects?	(MDL) (ug/L)	conc (ug/L)		required	monitoring requirements.	RPA Result	Reason	
84	Di-n-Octvl Phthalate	No Criteria	Y	N		2	No Criteria	2	No Criteria	Y Y	Y	0.38	11.12 (19.2)	N	No Criteria	No Criteria		Uo - No Criteria	1
85	1,2-Diphenylhydrazine	0.54	Ŷ	Y	1		MDL > C. Interim Monitor, Go To Step 5	-		Y			0.0037		B <c. 7<="" step="" td=""><td></td><td></td><td>Effluent MDL > C, Interim Monitor</td><td>-</td></c.>			Effluent MDL > C, Interim Monitor	-
86	Fluoranthene	370	Y	Y	0.1		All ND MDL<=C, MDL=MEC	0.1	MEC <c, 5<="" go="" step="" td="" to=""><td>Y</td><td></td><td></td><td>0.011</td><td></td><td>B<c, 7<="" step="" td=""><td></td><td></td><td></td><td></td></c,></td></c,>	Y			0.011		B <c, 7<="" step="" td=""><td></td><td></td><td></td><td></td></c,>				
87	Fluorene	14000	Y	Y	0.1		All ND MDL<=C, MDL=MEC	0.1	MEC <c, 5<="" go="" step="" td="" to=""><td>Y</td><td></td><td></td><td>0.00208</td><td></td><td>B<c, 7<="" step="" td=""><td></td><td></td><td></td><td></td></c,></td></c,>	Y			0.00208		B <c, 7<="" step="" td=""><td></td><td></td><td></td><td></td></c,>				
88	Hexachlorobenzene	0.00077	Y	Y	0.98		MDL > C, Go to Step 5			Y			0.0000202		B <c, 7<="" step="" td=""><td></td><td></td><td></td><td>-</td></c,>				-
89	Hexachlorobutadiene	50	Y	Y	1		All ND MDL<=C, MDL=MEC	1	MEC <c, 5<="" go="" step="" td="" to=""><td>Y</td><td>Y</td><td>0.3</td><td></td><td>N</td><td>No detected value of B, Step 7</td><td></td><td></td><td></td><td>1</td></c,>	Y	Y	0.3		N	No detected value of B, Step 7				1
90	Hexachlorocyclopentadiene	17000	Y	Y	1		All ND MDL<=C, MDL=MEC	1	MEC <c, 5<="" go="" step="" td="" to=""><td>Y</td><td>Y</td><td>0.31</td><td></td><td>N</td><td>No detected value of B, Step 7</td><td></td><td></td><td></td><td>1</td></c,>	Y	Y	0.31		N	No detected value of B, Step 7				1
91	Hexachloroethane	8.9	Y	Y	1		All ND MDL<=C, MDL=MEC	1	MEC <c, 5<="" go="" step="" td="" to=""><td>Y</td><td>Y</td><td>0.2</td><td></td><td>N</td><td>No detected value of B, Step 7</td><td></td><td></td><td></td><td></td></c,>	Y	Y	0.2		N	No detected value of B, Step 7				
92	Indeno(1,2,3-cd) Pyrene	0.049	Y	Y	0.1		MDL > C, Go to Step 5			Y			0.004		B <c, 7<="" step="" td=""><td></td><td></td><td></td><td></td></c,>				
93	Isophorone	600	Y	Y	0.95		All ND MDL<=C, MDL=MEC	0.95	MEC <c, 5<="" go="" step="" td="" to=""><td>Y</td><td>Y</td><td>0.3</td><td></td><td>N</td><td>No detected value of B, Step 7</td><td></td><td></td><td></td><td></td></c,>	Y	Y	0.3		N	No detected value of B, Step 7				
94	Naphthalene	No Criteria	Y	Y	1		No Criteria	1	No Criteria	Y			0.0023		No Criteria	No Criteria		Uo - No Criteria	J
95	Nitrobenzene	1900	Y	Y	0.71		All ND MDL<=C, MDL=MEC	0.71	MEC <c, 5<="" go="" step="" td="" to=""><td>Y</td><td>Y</td><td>0.25</td><td></td><td>N</td><td>No detected value of B, Step 7</td><td></td><td></td><td></td><td>_</td></c,>	Y	Y	0.25		N	No detected value of B, Step 7				_
96	N-Nitrosodimethylamine	8.1	Y	Y	0.1		All ND MDL<=C, MDL=MEC	0.1	MEC <c, 5<="" go="" step="" td="" to=""><td>Y</td><td>Y</td><td>0.3</td><td></td><td>N</td><td>No detected value of B, Step 7</td><td></td><td></td><td></td><td></td></c,>	Y	Y	0.3		N	No detected value of B, Step 7				
	N-Nitrosodi-n-Propylamine	1.4	Y	Y	0.84		All ND MDL<=C, MDL=MEC	0.84	MEC <c, 5<="" go="" step="" td="" to=""><td>Y</td><td>Y</td><td>0.001</td><td></td><td>N</td><td>No detected value of B, Step 7</td><td></td><td></td><td></td><td></td></c,>	Y	Y	0.001		N	No detected value of B, Step 7				
98	N-Nitrosodiphenylamine	16	Y	Y	0.94		All ND MDL<=C, MDL=MEC	0.94	MEC <c, 5<="" go="" step="" td="" to=""><td>Y</td><td>Y</td><td>0.001</td><td></td><td>N</td><td>No detected value of B, Step 7</td><td></td><td> </td><td></td><td></td></c,>	Y	Y	0.001		N	No detected value of B, Step 7				
99	Phenanthrene	No Criteria	Y	Y	0.93		No Criteria	0.93	No Criteria	Y	I		0.0061		No Criteria	No Criteria		Uo - No Criteria	-
100	Pyrene	11000	Y	Y	0.1		All ND MDL<=C, MDL=MEC	0.1	MEC <c, 5<="" go="" step="" td="" to=""><td>Y</td><td></td><td></td><td>0.0051</td><td></td><td>B<c, 7<="" step="" td=""><td></td><td> </td><td></td><td>-</td></c,></td></c,>	Y			0.0051		B <c, 7<="" step="" td=""><td></td><td> </td><td></td><td>-</td></c,>				-
101	1,2,4-Trichlorobenzene	No Criteria	Y	Y	0.94		No Criteria	0.94	No Criteria	Y	Y	0.3		N	No Criteria	No Criteria		Uo - No Criteria	_
102	Aldrin	0.00014	Y	Y	0.005		MDL > C, Go to Step 5			H			l		No detected value of B, Step 7		I		
103	alpha-BHC	0.013	Y	N		0.051		0.051	Y	Y			0.000496	-	B <c, 7<="" step="" td=""><td></td><td>Y</td><td>MEC => C [0.0510 ug/l vs 0.0130 ug/l]</td><td></td></c,>		Y	MEC => C [0.0510 ug/l vs 0.0130 ug/l]	
	beta-BHC		Y	N		0.039			MEC <c, 5<="" go="" step="" td="" to=""><td>Y</td><td></td><td></td><td>0.000413</td><td></td><td>B<c, 7<="" step="" td=""><td></td><td></td><td></td><td>_</td></c,></td></c,>	Y			0.000413		B <c, 7<="" step="" td=""><td></td><td></td><td></td><td>_</td></c,>				_
105	gamma-BHC	0.063	Y	Y	0.005		AII ND MDL<=C, MDL=MEC	0.005	MEC <c, 5<="" go="" step="" td="" to=""><td>Y</td><td></td><td></td><td>0.0007034</td><td></td><td>B<c, 7<="" step="" td=""><td></td><td></td><td></td><td>-</td></c,></td></c,>	Y			0.0007034		B <c, 7<="" step="" td=""><td></td><td></td><td></td><td>-</td></c,>				-
106	delta-BHC	No Criteria 0.00059	v v	Y	0.005		No Criteria	0.005	No Criteria	Y			0.000042		No Criteria	No Criteria		Uo - No Criteria	
107	Chlordane (303d listed) 4.4-DDT (303d listed)	0.00059		Y	0.005		MDL > C, Go to Step 5 MDL > C, Go to Step 5			Y			0.00018	∦	B <c, 7<br="" step="">B<c, 7<="" step="" td=""><td></td><td>∦</td><td></td><td></td></c,></c,>		∦		
108	4,4-DD1 (303d listed) 4,4-DDE	0.00059	v v	Y Y	0.01		MDL > C, Go to Step 5 MDL > C, Go to Step 5			Y			0.00066	∦	BKC, Step /		∦		
109	4,4-DDE 4,4-DDD	0.00059	Ý	Y	0.01		MDL > C, Go to Step 5 MDL > C, Go to Step 5		1	Y	1		0.000693	1	B <c. 7<="" step="" td=""><td></td><td>l</td><td>1</td><td></td></c.>		l	1	
110	4,4-000 Dieldrin (303d listed)	0.00084	Ý	Ý	0.03	l	MDL > C, Go to Step 5 MDL > C. Go to Step 5		1	Y	I	l	0.000313	1	DKO, Step /		∦	1	
112	alpha-Endosulfan	0.0087	, i	Y	0.01	1	MDL > C, Interim Monitor, Go To Step 5			Ý		1	0.0000204	1	B <c, 7<="" step="" td=""><td></td><td></td><td>Effluent MDL > C, Interim Monitor</td><td>-</td></c,>			Effluent MDL > C, Interim Monitor	-
112	beta-Endosulfan	0.0087	Ý	Ý	0.01		MDL > C, Interim Monitor, Go To Step 5			Ý			0.000069	1	B <c, 7<br="" step="">B<c. 7<="" step="" td=""><td></td><td>∦</td><td>Effluent MDL > C, Interim Monitor</td><td></td></c.></c,>		∦	Effluent MDL > C, Interim Monitor	
114	Endosulfan Sulfate	240	Ý	Ŷ	0.03		AII ND MDL<=C. MDL=MEC	0.03	MEC <c, 5<="" go="" step="" td="" to=""><td>Ý</td><td></td><td></td><td>0.0000819</td><td>1</td><td>B<c, 7<br="" step="">B<c. 7<="" step="" td=""><td></td><td>∦</td><td></td><td>-</td></c.></c,></td></c,>	Ý			0.0000819	1	B <c, 7<br="" step="">B<c. 7<="" step="" td=""><td></td><td>∦</td><td></td><td>-</td></c.></c,>		∦		-
114	Endrin	0.0023	Ý	N	0.00	0.01		0.03	Y	Ý	1		0.000036	1	B <c, 7<br="" step="">B<c. 7<="" step="" td=""><td></td><td>Y</td><td>MEC => C [0.0100 ug/l vs 0.0023 ug/l]</td><td>1</td></c.></c,>		Y	MEC => C [0.0100 ug/l vs 0.0023 ug/l]	1
116	Endrin Aldehvde	0.81	Ý	Y	0.01		All ND MDL<=C. MDL=MEC	0.01	MEC <c, 5<="" go="" step="" td="" to=""><td><u> </u></td><td>1</td><td></td><td></td><td>1</td><td>No detected value of B. Step 7</td><td></td><td></td><td></td><td></td></c,>	<u> </u>	1			1	No detected value of B. Step 7				
117	Heptachlor	0.00021	Ŷ	N	1	0.035	MDL > C, Go to Step 5	0.035	Y	Y	1	t i	0.000019	1	B <c, 7<="" step="" td=""><td>İ</td><td>Y</td><td>MEC => C [0.03500 ug/l vs 0.00021 ug/l]</td><td>1</td></c,>	İ	Y	MEC => C [0.03500 ug/l vs 0.00021 ug/l]	1
118	Heptachlor Epoxide	0.00011	Y	Y	0.005	1	MDL > C, Go to Step 5	1		Y	1	t i	0.00002458	1	B <c, 7<="" step="" td=""><td>İ</td><td></td><td></td><td>1</td></c,>	İ			1
	PCBs sum (303d listed)	0.00017	Y	Y	0.47		MDL > C, Go to Step 5							li	No detected value of B, Step 7				1
126	Toxaphene	0.0002	Y	Y	0.5	l	MDL > C, Go to Step 5	İ		11	1	t i		1	No detected value of B, Step 7	İ			1
	Ammonia	1,500	Y	N		120,000	MDL > C, Go to Step 5	118,000	Y	Y			210	1	B <c, 7<="" step="" td=""><td></td><td>Y</td><td>MEC => C (120 mg/l vs 1.5 mg/l)</td><td>1</td></c,>		Y	MEC => C (120 mg/l vs 1.5 mg/l)	1
	Tributyltin	0.01	Y	Y	0.0046		All ND MDL<=C, MDL=MEC	0.0046	MEC <c, 5<="" go="" step="" td="" to=""><td></td><td></td><td></td><td></td><td></td><td>No detected value of B, Step 7</td><td></td><td></td><td></td><td>1</td></c,>						No detected value of B, Step 7				1
	Total PAHs	15	Y	Y	0.02		All ND MDL<=C, MDL=MEC	0.02	MEC <c, 5<="" go="" step="" td="" to=""><td>Y</td><td></td><td></td><td>0.26</td><td></td><td>B<c, 7<="" step="" td=""><td></td><td></td><td></td><td></td></c,></td></c,>	Y			0.26		B <c, 7<="" step="" td=""><td></td><td></td><td></td><td></td></c,>				
	a. The most stringent of saltwate	er criteria were	selected for	this analysis															
	b. Acronyms in the "Final Result	t" column:	Ud: Cannot	determine re	asonable potentia	al due to the abs	ence of data, or because Minimum DL is gr	eater than water q	uality objective or CTR criteria										
			Uo: No criter	ria available															
			IM: Interim n	nonitoring is	required														

SFIA Mel Leong Plant Industrial Plant Table 6, Salinity Hardness data

									Tab	ble 6, Salini	ty Hardne	ss data											
Sort 1				Hard	ness			Salinity (by				Salinity (by sa	linometer)		Salinity (t	ov SCT)			pł	4		
2	a: a i a i #																						
3 Test Material Matrix 4	Site Code Cruise #	Sample Date	Qual	Result	MDL	Unit	Qual	Result	MDL	Unit	Qual	Result	MDL	Unit	Qual	Result	MDL	Unit	Qual	Result	MDL	Unit	
187 ES_WATER WCD		01/31/1994																					
188 ES_WATER WCD 189 ES_WATER WCD	BB15 1994-04 BB15 1994-08	04/18/1994 08/15/1994																					
190 ES_WATER WCD	BB15 1995-02	02/06/1995										15.1		0/00									
191 ES_WATER WCD 192 ES_WATER WCD	BB15 1995-04 BB15 1995-08	04/25/1995 08/15/1995										16.2 23.8		0/00 0/00									
193 ES_WATER WCD		02/05/1996										22.3		0/00									
194 ES_WATER WCD		04/30/1996										21.1		0/00									
195 ES_WATER WCD 196 ES_WATER WCD	BB15 1996-07 BB15 1997-01	07/29/1996 01/21/1997						12.9	2.	.0 0/00		27.1	2.0	0/00									
197 ES_WATER WCD	BB15 1997-04	04/16/1997						24.1	2.	.0 0/00				,									
198 ES_WATER WCD 199 ES_WATER WCD	BB15 1997-07 BB15 1998-02	07/28/1997 01/27/1998										30.0 19.2		0/00 0/00									
200 ES_WATER WCD	BB15 1998-04	04/20/1998										17.7		0/00									
201 ES_WATER WCD 202 ES_WATER WCD	BB15 1998-07 BB15 1999-02	07/20/1998 02/01/1999										22.1 24.0		o/oo psu									
203 ES_WATER WCD	BB15 1999-04	04/12/1999										21.0	2.0	psu									
204 ES_WATER WCD 205 ES_WATER WCD		07/13/1999 02/01/2000										27.9 26.8		psu psu									
206 ES_WATER WCD	BB15 2000-07	07/11/2000										28.1	2.0	psu									
207 ES_WATER WCD 208 ES_WATER WCD		02/06/2001 07/31/2001										28.6 30.4		psu psu									
386 ES_WATER WCT	BB15 1994-01	01/31/1994										00.1	2.0	pou		28.2		0 0/00		7.7		pН	
387 ES_WATER WCT 388 ES_WATER WCT	BB15 1994-04 BB15 1994-08	04/18/1994 08/15/1994														26.7 31.0		0 o/oo 0 o/oo		8.1 8.0		рН pH	
389 ES_WATER WCT	BB15 1995-02	02/06/1995														16.0		0/00		7.6	0.1	pН	
390 ES_WATER WCT 391 ES_WATER WCT	BB15 1995-04 BB15 1995-08	04/25/1995 08/15/1995														16.8 24.2		0/00 0/00		8.1 7.8		pH pH	
392 ES_WATER WCT	BB15 1995-00 BB15 1996-02	02/05/1996														18.0	1.	0 0/00		7.9		pH	
393 ES_WATER WCT 394 ES_WATER WCT	BB15 1996-04 BB15 1996-07															18.0 21.0		0/00 0/00		8.0 8.0)pH)pH	
395 ES_WATER WCT	BB15 1997-01	01/21/1997														12.2		0/00		7.8	0.0	pH	
396 ES_WATER WCT		04/16/1997														00.0		- /		8.0		pH	
397 ES_WATER WCT 398 ES_WATER WCT		07/28/1997 01/27/1998														28.9 19.0		0/00 0/00		7.8 7.8		pH pH	
399 ES_WATER WCT	BB15 1998-04															16.8		0/00		8.3	0.0	pH	
400 ES_WATER WCT 401 ES_WATER WCT	BB15 1998-07 BB15 1999-02	07/20/1998 02/01/1999														22.6 28.8		0/00 0/00		8.0 7.8	0.0	pH pH	
402 ES_WATER WCT	BB15 1999-04	04/12/1999														20.9		0/00		8.4		pН	
403 ES_WATER WCT 404 ES_WATER WCT		07/13/1999 02/01/2000														28.0 26.0	0.	0/00 1 0/00		8.0 7.8	0.0	pH PH	
405 ES_WATER WCT	BB15 2000-07	07/11/2000														28.3	0.	1 o/oo		7.9	0.0	pH	
406 ES_WATER WCT 407 ES_WATER WCT	BB15 2001-02 BB15 2001-08	02/06/2001 07/31/2001														28.3 30.0		2 o/oo 2 o/oo		8.0 7.9		pH pH	
27 ES_WATER WCD	BA40 1993-03	03/02/1993										18.0		0/00		00.0	0.	2 0/00		1.0	0.0	, pri	
28 ES_WATER WCD 29 ES_WATER WCD	BA40 1993-05 BA40 1993-09											24.2 28.9		0/00 0/00									
30 ES_WATER WCD	BA40 1994-01	02/02/1994																					
31 ES_WATER WCD 32 ES_WATER WCD	BA40 1994-04 BA40 1994-08																						
33 ES_WATER WCD	BA40 1995-02	02/07/1995										16.2		0/00									
34 ES_WATER WCD 35 ES_WATER WCD	BA40 1995-04 BA40 1995-08											15.8 23.8		0/00 0/00									
36 ES_WATER WCD	BA40 1996-02	02/06/1996										20.6	2.0	0/00									
37 ES_WATER WCD 38 ES_WATER WCD		05/02/1996 07/29/1996										19.8 26.8		0/00 0/00									
39 ES_WATER_WCD	BA40 1997-01	01/22/1997						12.1		.0 0/00		20.0	2.0	0,00									
40 ES_WATER WCD 41 ES_WATER WCD		04/16/1997 07/29/1997						22.2	2.	0 0/00		29.7	2.0	0/00									
42 ES_WATER WCD	BA40 1998-02	01/27/1998										19.2	2.0	0/00									
43 ES_WATER WCD 44 ES_WATER WCD	BA40 1998-04 BA40 1998-07	04/22/1998 07/20/1998										16.9 20.5		0/00 0/00									
45 ES_WATER WCD	BA40 1999-02	02/01/1999										23.2	2.0	psu									
46 ES_WATER WCD 47 ES_WATER WCD	BA40 1999-04 BA40 1999-07	04/12/1999 07/13/1999										19.4 27.6		psu psu									
48 ES_WATER WCD	BA40 2000-02	02/01/2000										26.6	2.0	psu									
49 ES_WATER WCD 50 ES_WATER WCD		07/11/2000 02/06/2001										27.3 28.5		psu psu									
51 ES_WATER WCD	BA40 2001-08	07/31/2001										30.1		psu									
98 ES_WATER WCT 99 ES_WATER WCT	BA40 1993-03 BA40 1993-05	03/02/1993 05/24/1993														17.0 23.5		0/00 0/00		8.2 7.9		рН pH	
100 ES_WATER WCT	BA40 1993-09	09/13/1993														25.5		0/00		7.8	0.1	pН	
101 ES_WATER WCT 102 ES_WATER WCT		02/02/1994 04/18/1994														27.6 26.4		0 o/oo 0 o/oo		7.8 7.7	0.1 0.1	pH	
103 ES_WATER WCT	BA40 1994-08	08/16/1994														29.9		0 0/00		8.1	0.1	рН	
104 ES_WATER WCT 105 ES_WATER WCT		02/07/1995 04/24/1995														17.0 16.0		0/00 0/00		7.7 8.0	0.1	pH pH	
106 ES_WATER WCT	BA40 1995-08	08/15/1995														24.1		0/00		7.9	0.1	pН	
107 ES_WATER WCT 108 ES_WATER WCT		02/06/1996 05/02/1996														20.1 16.1	1.	0 0/00		7.8 7.8		pH pH	
109 ES_WATER WCT	BA40 1996-07	07/29/1996														23.0		0/00		7.9		рн рН	
110 ES_WATER WCT		01/22/1997 04/16/1997														11.4		0/00		7.8 8.2	0.0	pH	
111 ES_WATER WCT 112 ES_WATER WCT		07/29/1997														29.1		0/00		8.2) pH) pH	
113 ES_WATER WCT		01/27/1998														19.0		0/00		7.7	0.0	pH	
114 ES_WATER WCT 115 ES_WATER WCT		04/22/1998 07/20/1998														17.3 20.7		0/00 0/00		8.4 8.0		pH pH	
116 ES_WATER WCT	BA40 1999-02	02/01/1999														25.2		0/00		7.8		pН	
117 ES_WATER WCT 118 ES_WATER WCT		04/12/1999 07/13/1999														19.3 27.7		0/00 0/00		8.3 8.0		рН pH	

			Industrial P	Plant											
	Table 6, Salinity Hardness data														
119 ES_WATER WCT	BA40	2000-02 02/01/2000			25.9	0.1 o/oo	7.8	0.0 pH							
120 ES_WATER WCT	BA40	2000-07 07/11/2000			27.6	0.1 o/oo	7.8	0.0 pH							
121 ES_WATER WCT	BA40	2001-02 02/06/2001			28.3	0.2 0/00	8.2	0.0 pH							
122 ES_WATER WCT	BA40	2001-08 07/31/2001			29.8	0.2 o/oo	8.0	0.0 pH							

SFIA Mel Leong Plant

SFIA Mel Leong WQCP Industrial Plant Table 8. Dioxin Data

San Francisco International Airport (SFIA) - Industrial Treatment Facility - Dioxin Data

Permit or Agency	Analyte	Sample Date	Qualifier	Result,	Unit	Reporting Limit	MDL	RDL	CTR No.	EPA Method	TEF	TEQ
SFIA-Industrial	2,3,7,8-TCDD	27-Sep-02	ND	1.88	pg/L	1.88			16a	1613		
SFIA-Industrial		27-Sep-02	ND	2.99	pg/L	2.99			16b	1613		
SFIA-Industrial	1,2,3,4,7,8-HxCDD	27-Sep-02	ND	5.01	pg/L	5.01			16c	1613		
SFIA-Industrial	1,2,3,6,7,8-HxCDD	27-Sep-02	ND	4.89	pg/L	4.89			16d	1613		
SFIA-Industrial	1,2,3,7,8,9-HxCDD	27-Sep-02	ND	4.55	pg/L	4.55			16e	1613		
SFIA-Industrial	1,2,3,4,6,7,8-HpCDD	27-Sep-02	ND	3.60	pg/L	3.60			16f	1613		
SFIA-Industrial	OCDD	27-Sep-02	ND	6.00	pg/L	6.00			16g	1613		
SFIA-Industrial		27-Sep-02	ND	1.34	pg/L	1.34			16h	1613		
SFIA-Industrial		27-Sep-02	ND	3.12	pg/L	3.12			16i	1613		
SFIA-Industrial		27-Sep-02	ND	3.20	pg/L	3.20			16j	1613		
	1,2,3,4,7,8-HxCDF	27-Sep-02	ND	1.46	pg/L	1.46			16k	1613		
	1,2,3,6,7,8-HxCDF	27-Sep-02	ND	1.71	pg/L	1.71			161	1613		
	2,3,4,6,7,8-HxCDF	27-Sep-02	ND	1.68	pg/L	1.68			16m	1613		
	1,2,3,7,8,9-HxCDF	27-Sep-02	ND	2.10	pg/L	2.10 1.80			16n	1613		
	1,2,3,4,6,7,8-HpCDF 1,2,3,4,7,8,9-HpCDF	27-Sep-02	ND	1.80 2.38	pg/L				160 16n	1613 1613		
	0CDF	27-Sep-02 27-Sep-02	ND ND	6.46	pg/L pg/L	2.38 6.46			16p 16q	1613		
SFIA-Industrial	WHO TEQ = 0.00	27-Sep-02	ND	0.00	pg/L	0.40			16-TEQ	1613		
SFIA-Industrial		3-Mar-03	ND	1.30	pg/L	1.3			16a	1613		
SFIA-Industrial		3-Mar-03	ND	2.29	pg/L	2.29			16b	1613		
	1,2,3,4,7,8-HxCDD	3-Mar-03	ND	3.96	pg/L	3.96			16c	1613		
	1,2,3,6,7,8-HxCDD	3-Mar-03	ND	4.17	pg/L	4.17			16d	1613		
	1,2,3,7,8,9-HxCDD	3-Mar-03	ND ND	3.40	pg/L	3.4			16e 16f	1613		
SFIA-Industrial	1,2,3,4,6,7,8-HpCDD	3-Mar-03 3-Mar-03	ND	3.15 4.14	pg/L	3.15 4.14			161 16g	1613 1613		
SFIA-Industrial		3-Mar-03	ND	1.40	pg/L pg/L	1.4			16g 16h	1613		
SFIA-Industrial		3-Mar-03	ND	2.16	pg/L pg/L	2.16			16i	1613		
SFIA-Industrial		3-Mar-03	ND	2.24	pg/L	2.24			16j	1613		
	1,2,3,4,7,8-HxCDF	3-Mar-03	ND	0.79	pg/L	0.786			16j 16k	1613		
	1,2,3,6,7,8-HxCDF	3-Mar-03	ND	1.02	pg/L	1.02			161	1613		
SFIA-Industrial	2,3,4,6,7,8-HxCDF	3-Mar-03	ND	1.05	pg/L	1.05			16m	1613		
SFIA-Industrial	1,2,3,7,8,9-HxCDF	3-Mar-03	ND	1.22	pg/L	1.22			16n	1613		
SFIA-Industrial	1,2,3,4,6,7,8-HpCDF	3-Mar-03	ND	1.13	pg/L	1.13			160	1613		
SFIA-Industrial	1,2,3,4,7,8,9-HpCDF	3-Mar-03	ND	1.41	pg/L	1.41			16p	1613		
SFIA-Industrial	OCDF	3-Mar-03	ND	3.37	pg/L	3.37			16q	1613		
SFIA-Industrial	WHO TEQ = 0.00	3-Mar-03	ND	0.00	pg/L				16-TEQ	1613		
SFIA-Industrial	2,3,7,8-TCDD	25-Jul-03	ND	1.95	pg/L	1.95			16a	1613		
SFIA-Industrial	1,2,3,7,8-PeCDD	25-Jul-03	ND	2.55	pg/L	2.55			16b	1613		
SFIA-Industrial	1,2,3,4,7,8-HxCDD	25-Jul-03	ND	5.21	pg/L	5.21			16c	1613		
SFIA-Industrial	1,2,3,6,7,8-HxCDD	25-Jul-03	ND	5.08	pg/L	5.08			16d	1613		
	1,2,3,7,8,9-HxCDD	25-Jul-03	ND	4.68	pg/L	4.68			16e	1613		
	1,2,3,4,6,7,8-HpCDD	25-Jul-03	ND	3.17	pg/L	3.17			16f	1613		
SFIA-Industrial		25-Jul-03	ND	4.42	pg/L	4.42			16g	1613		
SFIA-Industrial		25-Jul-03	ND	1.34	pg/L	1.34			16h	1613		
SFIA-Industrial		25-Jul-03	ND	3.85	pg/L	3.85			16i	1613		
SFIA-Industrial		25-Jul-03	ND	3.86	pg/L	3.86			16j	1613		
	1,2,3,4,7,8-HxCDF	25-Jul-03	ND	0.72	pg/L	0.724			16k	1613		
	1,2,3,6,7,8-HxCDF	25-Jul-03	ND	0.93	pg/L	0.926			161	1613		
	2,3,4,6,7,8-HxCDF 1,2,3,7,8,9-HxCDF	25-Jul-03	ND	1.05	pg/L	1.05			16m 16n	1613		
		25-Jul-03 25-Jul-03	ND	1.32	pg/L	1.32			16n	1613		
	1,2,3,4,6,7,8-HpCDF 1,2,3,4,7,8,9-HpCDF	25-Jul-03 25-Jul-03	ND ND	1.33 2.23	pg/L pg/L	1.33 2.23			160 16p	1613 1613		
SFIA-Industrial		25-Jul-03	ND	5.36		5.36			16p	1613		
SFIA-Industrial	WHO TEQ = 0.00	25-Jul-03	ND	0.00	pg/L pg/L	5.50			16-TEQ	1613		
SFIA-Industrial	2.3.7.8-TCDD	3/30/2004	ND	4.20	pg/L	4.2			16a	1613		
SFIA-Industrial		3/30/2004	ND	4.20 8.30	pg/L pg/L	4.2			16a 16b	1613		
	1,2,3,4,7,8-HxCDD	3/30/2004	ND	10.00	pg/L pg/L	10			16c	1613		
	1,2,3,6,7,8-HxCDD	3/30/2004	ND	9.60	pg/L pg/L	9.6			16d	1613		
	1,2,3,7,8,9-HxCDD	3/30/2004	ND	9.20	pg/L	9.2			16e	1613		
	1,2,3,4,6,7,8-HpCDD	3/30/2004	ND	9.30	pg/L	9.3			16f	1613		
SFIA-Industrial		3/30/2004	ND	11.00	pg/L	11			16g	1613		
SFIA-Industrial		3/30/2004	ND	5.40	pg/L	5.4			16h	1613		
SFIA-Industrial		3/30/2004	ND	5.20	pg/L	5.2			16i	1613		
SFIA-Industrial		3/30/2004	ND	5.70	pg/L	5.7			16j	1613		
	1,2,3,4,7,8-HxCDF	3/30/2004	ND	8.60	pg/L	8.6			16k	1613		
	1,2,3,6,7,8-HxCDF	3/30/2004	ND	8.10	pg/L	8.1			161	1613		
SFIA-Industrial	2,3,4,6,7,8-HxCDF	3/30/2004	ND	6.00	pg/L	6			16m	1613		
	1,2,3,7,8,9-HxCDF	3/30/2004	ND	5.70	pg/L	5.7			16n	1613		
SFIA-Industrial	1,2,3,4,6,7,8-HpCDF	3/30/2004	ND	5.30	pg/L	5.3			160	1613		
SFIA-Industrial	1,2,3,4,7,8,9-HpCDF	3/30/2004	ND	7.00	pg/L	7			16p	1613		
SFIA-Industrial		3/30/2004	ND	12.00	pg/L	12			16q	1613		
SFIA-Industrial	WHO TEQ $= 0.00$	3/30/2004	ND	0.00	pg/L				16-TEQ	1613		
SFIA-Industrial SFIA-Industrial		8/24/2004 8/24/2004	ND ND	2.01 6.48	pg/L pg/L	2.01 6.48			16a 16b	1613 1613		
S. D. Chinquouridi	-,_,,,,,,,,,,,,,,,,,,,,,,,,,,,,,,,,,,,,	0/24/2004	.12	5.40	P5/L	0.40			100	1015		

SFIA Mel Leong WQCP Industrial Plant Table 8. Dioxin Data

SFIA-Industrial	1,2,3,4,7,8-HxCDD	8/24/2004	ND	7.83	pg/L	7.83	16c		1613		
SFIA-Industrial	1,2,3,6,7,8-HxCDD	8/24/2004	ND	7.49	pg/L	7.49	16d		1613		
SFIA-Industrial	1,2,3,7,8,9-HxCDD	8/24/2004	ND	7.66	pg/L	7.66	16e		1613		
SFIA-Industrial	1,2,3,4,6,7,8-HpCDD	8/24/2004	ND	8.55	pg/L	8.55	16f		1613		
SFIA-Industrial	OCDD	8/24/2004	ND	9.77	pg/L	9.77	16g		1613		
SFIA-Industrial	2,3,7,8-TCDF	8/24/2004	ND	2.17	pg/L	2.17	16h		1613		
SFIA-Industrial		8/24/2004	ND	4.26	pg/L	4.26	16i		1613		
SFIA-Industrial		8/24/2004	ND	3.60	pg/L	3.6	16j		1613		
	1,2,3,4,7,8-HxCDF	8/24/2004	ND	1.69	pg/L	1.69	16k		1613		
	1,2,3,6,7,8-HxCDF	8/24/2004	ND	2.28	pg/L	2.28	161		1613		
	2,3,4,6,7,8-HxCDF	8/24/2004	ND	2.38	pg/L	2.38	16m		1613		
	1,2,3,7,8,9-HxCDF	8/24/2004	ND	3.45		3.45	16m		1613		
	1,2,3,4,6,7,8-HpCDF				pg/L						
		8/24/2004	ND	3.29	pg/L	3.29	160		1613		
	1,2,3,4,7,8,9-HpCDF	8/24/2004	ND	5.06	pg/L	5.06	16p		1613		
SFIA-Industrial	OCDF	8/24/2004	ND	12.50	pg/L	12.5	16q		1613		
SFIA-Industrial	WHO TEQ $= 0.00$	8/24/2004	ND	0.00	pg/L		16-TE0	Q	1613		
					_						
SFIA-Industrial		3/22/2005	ND	2.30	pg/L	2.3	16a		1613		
SFIA-Industrial		3/22/2005	ND	1.55	pg/L	1.55	16b		1613		
	1,2,3,4,7,8-HxCDD	3/22/2005	ND	2.03	pg/L	2.03	16c		1613		
	1,2,3,6,7,8-HxCDD	3/22/2005	ND	2.69	pg/L	2.69	16d		1613		
SFIA-Industrial	1,2,3,7,8,9-HxCDD	3/22/2005	ND	2.20	pg/L	2.2	16e		1613		
SFIA-Industrial	1,2,3,4,6,7,8-HpCDD	3/22/2005	ND	2.03	pg/L	2.03	16f		1613		
SFIA-Industrial	OCDD	3/22/2005	ND	2.23	pg/L	2.23	16g		1613		
SFIA-Industrial	2.3.7.8-TCDF	3/22/2005	ND	1.42	pg/L	1.42	16h		1613		
SFIA-Industrial		3/22/2005	ND	2.91	pg/L	2.91	16i		1613		
SFIA-Industrial			ND	2.83		2.83			1613		
		3/22/2005			pg/L		16j				
	1,2,3,4,7,8-HxCDF	3/22/2005	ND	0.62	pg/L	0.618	16k		1613		
	1,2,3,6,7,8-HxCDF	3/22/2005	ND	0.55	pg/L	0.553	161		1613		
	2,3,4,6,7,8-HxCDF	3/22/2005	ND	0.52	pg/L	0.523	16m		1613		
SFIA-Industrial	1,2,3,7,8,9-HxCDF	3/22/2005	ND	0.74	pg/L	0.735	16n		1613		
SFIA-Industrial	1,2,3,4,6,7,8-HpCDF	3/22/2005	ND	0.92	pg/L	0.92	160		1613		
SFIA-Industrial	1,2,3,4,7,8,9-HpCDF	3/22/2005	ND	1.17	pg/L	1.17	16p		1613		
SFIA-Industrial	OCDF	3/22/2005	ND	2.32	pg/L	2.32	16q		1613		
SFIA-Industrial	WHO TEQ $= 0.00$	3/22/2005	ND	0.00	pg/L		16-TE0	0	1613		
SFIA-Industrial	2.3.7.8-TCDD	9/19/2005	ND	10.00	pg/L	10	16a		1613		
SFIA-Industrial		9/19/2005	ND	50.00	pg/L	50	16b		1613		
	1,2,3,4,7,8-HxCDD	9/19/2005	ND	50.00		50	160 160		1613		
	1,2,3,6,7,8-HxCDD				pg/L						
		9/19/2005	ND	50.00	pg/L	50	16d		1613		
	1,2,3,7,8,9-HxCDD	9/19/2005	ND	50.00	pg/L	50	16e		1613		
	1,2,3,4,6,7,8-HpCDD	9/19/2005	ND	50.00	pg/L	50	16f		1613		
SFIA-Industrial		9/19/2005	ND	100.00	pg/L	100	16g		1613		
SFIA-Industrial		9/19/2005	ND	10.00	pg/L	10	16h		1613		
SFIA-Industrial	1,2,3,7,8-PeCDF	9/19/2005	ND	50.00	pg/L	50	16i		1613		
SFIA-Industrial	2,3,4,7,8-PeCDF	9/19/2005	ND	50.00	pg/L	50	16j		1613		
SFIA-Industrial	1,2,3,4,7,8-HxCDF	9/19/2005	ND	50.00	pg/L	50	16k		1613		
SFIA-Industrial	1,2,3,6,7,8-HxCDF	9/19/2005	ND	50.00	pg/L	50	161		1613		
	2,3,4,6,7,8-HxCDF	9/19/2005	ND	50.00	pg/L	50	16m		1613		
	1,2,3,7,8,9-HxCDF	9/19/2005	ND	50.00	pg/L	50	16n		1613		
	1,2,3,4,6,7,8-HpCDF	9/19/2005	ND	50.00	pg/L	50	160		1613		
	1,2,3,4,7,8,9-HpCDF	9/19/2005	ND	50.00		50	160 16p		1613		
SFIA-Industrial					pg/L						
		9/19/2005	ND	100.00	pg/L	100	16q		1613		
SFIA-Industrial	WHO TEQ $= 0.00$	9/19/2005	ND	0.00	pg/L		16-TE0	Q	1613		
	1 1 7 0 TODD	2112/267		0.02		0.022			1612		
SFIA-Industrial		3/13/2006	ND	0.82	pg/L	0.823	16a		1613		
SFIA-Industrial		3/13/2006	ND	0.71	pg/L	0.711	16b		1613		
SFIA-Industrial	1,2,3,4,7,8-HxCDD	3/13/2006	ND	0.79	pg/L	0.788	16c		1613		
SFIA-Industrial	1,2,3,6,7,8-HxCDD	3/13/2006	ND	0.85	pg/L	0.849	16d		1613		
SFIA-Industrial	1,2,3,7,8,9-HxCDD	3/13/2006	ND	0.90	pg/L	0.9	16e		1613		
SFIA-Industrial	1,2,3,4,6,7,8-HpCDD	3/13/2006		1.48	pg/L	0.798	16f		1613	0.01	0.0148
SFIA-Industrial		3/13/2006		6.37	pg/L	1.03	16g		1613	0.0001	0.000637
SFIA-Industrial		3/13/2006	ND	0.85	pg/L	0.834	16h		1613		
SFIA-Industrial		3/13/2006	ND	0.86	pg/L pg/L	0.859	161		1613		
SFIA-Industrial			112	0.80		0.806				0.5	0.4585
		3/13/2006	ND		pg/L		16j		1613	0.5	0.4262
	1,2,3,4,7,8-HxCDF	3/13/2006	ND	0.64	pg/L	0.639	16k		1613		
	1,2,3,6,7,8-HxCDF	3/13/2006	ND	0.67	pg/L	0.672	161		1613		
	2,3,4,6,7,8-HxCDF	3/13/2006	ND	0.66	pg/L	0.655	16m		1613		
	1,2,3,7,8,9-HxCDF	3/13/2006	ND	0.67	pg/L	0.673	16n		1613		
	1,2,3,4,6,7,8-HpCDF	3/13/2006	ND	0.74	pg/L	0.744	160		1613		
SFIA-Industrial	1,2,3,4,7,8,9-HpCDF	3/13/2006	ND	0.75	pg/L	0.749	16p		1613		
SFIA-Industrial	OCDF	3/13/2006		1.49	pg/L	0.999	16q		1613	0.0001	0.000149
SFIA-Industrial	WHO TEQ = 0.00	3/13/2006	ND	0.00	pg/L		16-TE0	Q	1613		

 Sum of TEQs
 0.474086

 Sum of TEQs
 (ug/L)
 4.74086E-07

Table 7

San Francisco International Airport MEL LEONG TREATMENT PLANT

Ammonia-Nitrogen Levels

(Monthly Average Values)

	San	itary	Indu	strial
Month	<i>M.E.C.</i> =	118 mg/L	<i>M.E.C.</i> =	6.9 mg/L
	Influent	Effluent	Influent	Effluent
May-05	92	72.8	0.6	0.2
Jun-05	98	53.6	1.2	0.2
Jul-05	99	33.9	3.8	0.2
Aug-05	98	37.6	0.8	0.3
Sep-05	92	29.4	0.9	0.3
Oct-05	93	51.2	1.7	0.3
Nov-05	92	46.0	1.0	0.1
Dec-05	83	38.4	2.4	0.4
Jan-06	89	47.1	0.8	0.5
Feb-06	85	48.1	0.3	0.1
Mar-06	82	77.1	0.8	0.3
Apr-06	93	85.6	2.3	1.0
May-06	81	73.7	6.5	1.4
Jun-06	86	56.9	1.5	0.8
Jul-06	86	42.1	1.5	3.0
Aug-06	92	55.5	7.9	5.6
Sep-06	99	60.0	2.1	0.5
Oct-06	98	98.0	1.4	0.4
Nov-06	95	67.8	0.7	0.4
Dec-06	87	74.5	0.3	0.4
Jan-07	97	91.4	2.6	0.7
Feb-07	92	93.1	1.0	0.6
Mar-07	100	96.9	0.9	1.8
Apr-07	103	91.1	1.0	0.9
2-year Average value	92.2	63.4	1.8	0.9

All values are in mg/L

JUNE 8, 2007

APPENDIX B

RPA CALCULATIONS – SANITARY TREATMENT PLANT DATA

- Table 1
 Criteria (Table 1 in RPA spreadsheet)
- Table 2
 Data Input for RPA (Table 2 in RPA spreadsheet)
- Table 3
 Reasonable Potential Analysis Results (Table 3 in RPA spreadsheet)
- Table 4
 Salinity and Hardness Data (Table 6 in RPA spreadsheet)
- Table 5
 Dioxin-TEQ Data (Table 8 in RPA spreadsheet)
- Table 6
 Total PAHs (Table 9 in RPA spreadsheet)
- Table 7
 Ammonia-Nitrogen Levels, Monthly average May 2005 April 2007

CITY AND COUNTY OF SAN FRANCISCO SAN FRANCISCO INTERNATIONAL AIRPORT, MEL LEONG TREATMENT PLANT SANITARY PLANT TENTATIVE ORDER ORDER NO. R2-2007-XXX NPDES NO. CA0038318

JUNE 8, 2007

SFIA Mel Leong WQCP Sanitary Treatment Plant Table 1. RPA Criteria

	Is it a RB2 facility (Y/N)?	Y				1						1					1				1	1								
	Hardness (mg/L CaCO3)	400				For Cd,	Cr(III),	Cu, Pb, N	i, Ag, Z	n in fres	shwate	er																		
	pH (s.u.)	7.9																												
	Note: DO NOT enter any value																													
	Note: Numbers in blue have for				omatically																									
-	Note: Criteria for metals are ex	pressed as to																												
			Mos	t Stringent Cr	riteria					an Crite						С	TR Water	Quality C	riteria (ug/L)		Lootor	o tor M							Site S	Specific
						from Ta	bla 4-3	Freshwater	able 3-4)		n Saltv	vater Table	2-2)	(from	Erec	hwater	Salt	water	Human Health I	for consumption	Fresh	vater C	ritoria		Cor	version F	actor (CE	-)		slators
		Lowest				1011118	1016 4-5		2010 3-4)		-	Table	3-3)		1163	Iwatoi	Gait	water	0	n. 	i ream		nena		001			saltwater	Trans	
		(most					Deep																		freshwater	chronic	acute	chronic		
# in CTR	PRIORITY POLLUTANTS	stringent)		Lowest Chronic	Lowest Acute	Shallow Water	Water (24-hr)	4.444	-hr 24	-hr Max	4	4.64	24-hr	Inst. Max	CMC (acute)	CCC (chronic)	CMC	CCC	Water &	Organisms	ma		mc		acute criteria (MDEL)	criteria (AMEL)	criteria	criteria (AMEL)	Acute	Chronic
#IIICIK	PRIORITI POLLUTANTS	Criteria	Criterion	Criterion	Criterion	ug/L		-		g/L ug/L		1-hr				ug/L	(acute)	(chronic) ug/L	organisms ug/L	only ug/L	IIId	ba	nic	bc	(NDEL)	(AIVIEL)	(MDEL)	(AMEL)	Acute	Chionic
1	Antimony	ug/L 4300	ug/L 4,300	ug/L	ug/L	ug/L	ug/L	ug/L u	g/∟ ug	yr uyr	ug/L	ug/L	ug/L	ug/L	ug/L	ug/L	ug/L	ug/L	09/L	4,300										
	Antimony Arsenic	4300	4,300	36.00000	69.00000				-	_	36	23					69	36		4,300	1				1	1	1	1		l
	Beryllium	No Criteria		00.00000	00.00000						00	00					00								·					
4	Cadmium	9.4		9.35614	42.25352						9.4	42					42	9.4			1.128	-3.6867	0.7852	-2.715	0.886	0.851	0.994	0.994		
5a	Chromium (III)	No Criteria																			0.8190	3.6880	0.8190	1.5610	0.316	0.86				
5b	Chromium (VI)	50.4		50.35247	1107.75428	3					50						1,108	50							0.982	0.962	0.993	0.993		
6	Copper	4.2		4.18919	5.45455	5					4.2	5.5					5.5	4.2			0.9422	-1.7000	0.8545	-1.7020	0.96	0.96	0.83	0.83	0.88	0.74
7	Lead	8.5		8.51735	220.82019						8.5	221					221	8.5			1.2730	-1.4600	1.2730	-4.7050	0.589	0.589	0.951	0.951		
	Mercury (303d listed) Nickel (303d listed)	0.025	0.051 4,600	0.02500	2.10000 87.05882	1				_	0.025	2.1					87	10		0.051	0.8460	2.2550	0.8460	0.0584	0.998	0.997	0.99	0.99	0.95	0.00
	Selenium	12.0	4,000	5.00000	20.00000					+	13	0/					20	13		4,000	0.0400	2.2000	0.0400	0.0004	0.998	0.997	0.99	0.99	0.80	0.00
	Silver	2.2		0.00000	2.23529					1	1	2.2					2.2				1.7200	-6.5200			0.85		0.85	0.00		<u> </u>
	Thallium	6.3	6.30000								I.									6.3										
13	Zinc	85.6		85.62368	95.13742						86	95					95	86			0.8473	0.8840	0.8473	0.8840	0.978	0.986	0.946	0.946		
	Cyanide	1	220,000	1.00000	1.00000												1.0	1.0		220,000										
	Asbestos	No Criteria								_	I										ļ									L
	2,3,7,8-TCDD (303d listed)	0.00000014	0.000000014								<u> </u>									0.00000014		L								<u> </u>
	Dioxin TEQ (303d listed) Acrolein	0.00000014	0.00000014							_										0.00000014					<u> </u>					<u> </u>
	Acrolein Acrylonitrile	0.66	0.66000							_	1									780										<u> </u>
	Benzene	71	0.00000								-									0.00										
	Bromoform	360	360								1									360										
21	Carbon Tetrachloride	4.4	4.40000																	4.4										
22	Chlorobenzene	21000	21,000																	21,000										
	Chlorodibromomethane	34	34																	34										
24	Chloroethane	No Criteria																												
	2-Chloroethylvinyl Ether	No Criteria									-																			
	Chloroform Dichlorobromomethane	No Criteria	46								-									46										
	1,1-Dichloroethane	No Criteria	40								-									40										
	1,2-Dichloroethane	99	99								1									99										
30	1,1-Dichloroethylene	3.2	3.20000																	3.2										
	1,2-Dichloropropane	39	39																	39										
	1,3-Dichloropropylene	1700	1,700																	1,700										
	Ethylbenzene	29000	29,000																	29,000										
	Methyl Bromide Methyl Chloride	4000 No Criteria	4,000								-									4,000										
	Methylene Chloride	No Criteria	1,600						-	_	-									1,600										
	1,1,2,2-Tetrachloroethane	11	1,000								-									1,000	1									
	Tetrachloroethylene	8.85	8.85000								1									8.85										
39	Toluene	200000	200,000																	200,000										
	1,2-Trans-Dichloroethylene	140000	140,000															-		140,000										
	1,1,1-Trichloroethane	No Criteria								_	I										ļ									───
	1,1,2-Trichloroethane	42	42							_										42					<u> </u>					<u> </u>
	Trichloroethylene Vinyl Chloride	81 525	81 525							_										81 525					<u> </u>					<u> </u>
	Chlorophenol	525	400							+	1									400										<u> </u>
	2,4-Dichlorophenol	790	790								1									790		1								
47	2,4-Dimethylphenol	2300	2,300																	2,300										
	2-Methyl-4,6-Dinitrophenol	765	765																	765										<u> </u>
	2,4-Dinitrophenol	14000	14,000]						14,000										<u> </u>
	2-Nitrophenol	No Criteria	L	├				-		_			<u> </u>				<u> </u>			ł										<u> </u>
	4-Nitrophenol 3-Methyl-4-Chlorophenol	No Criteria No Criteria								_											I									<u> </u>
	3-Methyl-4-Chlorophenol Pentachlorophenol	THO UNITERIA 7 G	8.20000	7.90000	13.00000						1						13	7.9		p o	-									<u> </u>
	Phenol	4600000	4,600,000	7.30000	13.00000					-	1						13	1.9		4,600,000										<u> </u>
	2,4,6-Trichlorophenol	6.5	6.50000	1							1									6.5		1								
	Acenaphthene	2700	2,700								L									2,700										
	Acenephthylene	No Criteria																										-		L
	Anthracene	110000	110,000								<u> </u>						μŢ			110,000							T			L
	Benzidine	0.00054	0.00054								<u> </u>									0.00054		L								<u> </u>
	Benzo(a)Anthracene Benzo(a)Pyrene	0.049	0.04900							_										0.049					<u> </u>					<u> </u>
	Benzo(a)Pyrene Benzo(b)Fluoranthene	0.049	0.04900	├				-+		_	 									0.049					\vdash					
	Benzo(b)Fluoranthene Benzo(ghi)Perylene	0.049 No Criteria	0.04900					<u> </u>		_	1				-					0.049	1				<u> </u>					+
64	Benzo(k)Fluoranthene	0.049	0.04900	1 1							t –		-							0.049										1
	Bis(2-Chloroethoxy)Methane	No Criteria									1										l –	1								1
66	Bis(2-Chloroethyl)Ether	1.4	1.40000																	1.4										
	Bis(2-Chloroisopropyl)Ether	170000	170,000																	170,000										
	Bis(2-Ethylhexyl)Phthalate	5.9	5.90000			∥					<u> </u>									5.9		L								<u> </u>
69	4-Bromophenyl Phenyl Ether	No Criteria				1					1									l										L

SFIA Mel Leong WQCP Sanitary Treatment Plant Table 1. RPA Criteria

			Mos	t Stringent C	riteria				Basin	Plan Cr	iteria						TR Water	r Quality (Criteria (ug/L)											
								Freshw			-	ltwater		(from				addinty c	Human Health	for consumption	Factor	s tor M	etals						Site-S	specific
		Lowoot				from Ta	able 4-3	1100111	Table 3				ble 3-3)	(110111	Free	shwater	Salt	twater	0	f:	Freshv	water C	riteria		Co	nversion F	actor (C	F)		slators
		Lowest (most																								freshwater	saltwater	saltwater		
		stringent)				Shallow	Deep Water			10	nst.			Inst.	CMC	CCC	CMC	CCC	Water &	Organisms					freshwater acute criteria	chronic criteria	acute criteria	chronic criteria		
# in CTR	PRIORITY POLLUTANTS	Criteria	Human Health Criterion	Lowest Chronic Criterion	Lowest Acute Criterion	Water	(24-hr)	4-day	1-hr		list. Max 4-d	ay 1-h	r 24-h		(acute)	(chronic)	(acute)	(chronic)	organisms	only	ma	ba	mc	bc	(MDEL)	(AMEL)	(MDEL)	(AMEL)	Acute	Chronic
		ug/L	ug/L	ug/L	ug/L	ug/L	ug/L		ug/L							ug/L	ug/L	ug/L	ug/L	ug/L					((*******)	()	(*)		
70	Butylbenzyl Phthalate	5200	5,200	-5-	-5-	-3	-9-	-5-	-3	-9	55	3-	8		-5-	-3	-9-	-9-	-5-	-5-200										
	2-Chloronaphthalene	4300	4,300							-	-	_	_	-						4,300	-									
	2 4-Chlorophenyl Phenyl Ether	No Criteria	4,300							-	_	_	-	-						4,300	1									
	Chrysene	0.049	0.04900																	0.049										
	Dibenzo(a,h)Anthracene	0.049	0.04900																	0.049										
	1,2-Dichlorobenzene	17000	17,000																	17,000										
	1,3-Dichlorobenzene	2600	2,600																	2,600										
77	1,4-Dichlorobenzene	2600	2,600																	2,600										
	3,3'-Dichlorobenzidine	0.077	0.07700																	0.077										
75	Diethyl Phthalate	120000	120,000																	120,000										
8(Dimethyl Phthalate	2900000	2,900,000																	2,900,000										
	Di-n-Butyl Phthalate	12000	12,000																	12,000										
	2,4-Dinitrotoluene	9.1	9.10000																	9.1										
	3 2,6-Dinitrotoluene	No Criteria																												
	Di-n-Octyl Phthalate	No Criteria				<u> </u>								_							I				<u> </u>			ļ		
	5 1,2-Diphenylhydrazine	0.54	0.54000									_	_	_	I	I	ļ			0.54		ļ	I	ļ			ļ	ļ		
	5 Fluoranthene	370	370		L	∦						_			──				L	370				I	∥			ļ		
	Fluorene	14000	14,000									_	_	-	I					14,000	·			I				<u> </u>		
	B Hexachlorobenzene	0.00077	0.00077										_							0.00077	-									
	Hexachlorobutadiene	50	50									_	_	+						50		I	-		∦					
	Hexachlorocyclopentadiene	17000	17,000			-								_																
	Hexachloroethane Indeno(1,2,3-cd) Pyrene	8.9 0.049	8.90000			-					_	_	-	-						8.9										
	3 Isophorone	0.049	600			-					_		_	-						600										
	a isophorone 4 naphthalene	No Criteria	600							-		-	-	-						600	-									
	5 Nitrobenzene	1900	1,900			-					_		_	-						1,900										
	N-Nitrosodimethylamine	8.1	8.10000																	8.1					1					
	7 N-Nitrosodi-n-Propylamine	1.4	1.40000																	1.4										
	N-Nitrosodiphenylamine	16	16																	16										
	Phenanthrene	No Criteria																												
	Pyrene	11000	11,000																	11,000										
	1,2,4-Trichlorobenzene	No Criteria																												
10;	Aldrin	0.00014	0.00014		1.30000	D											1.3			0.00014	1							1		
103	alpha-BHC	0.013	0.01300																	0.013	5									
10/	beta-BHC	0.046	0.04600																	0.046	5									
	5 gamma-BHC	0.063	0.06300		0.16000	0											0.16			0.063	8									
	6 delta-BHC	No Criteria																												
	7 Chlordane (303d listed)	0.00059	0.00059	0.00400										_			0.09		L.	0.00059					<u> </u>			ļ		
	3 4,4-DDT (303d listed)	0.00059	0.00059	0.001	0.13	3											0.13	0.001		0.00059					I					
	9 4,4-DDE	0.00059	0.00059		L	∦						_			──				L	0.00059				I	∥			ļ		
	4,4-DDD	0.00084	0.00084			<u></u>						_	_	-	I					0.00084	1			I				<u> </u>		
	Dieldrin (303d listed)	0.00014	0.00014	0.0019	0.71						_	_	+	+			0.71		9	0.00014										
	2 alpha-Endosulfan	0.0087	240	0.00870	0.03400							_	_	+			0.034	0.0087		240		<u> </u>								
	3 beta-Endosulfan 4 Endosulfan Sulfate	0.0087	240 240	0.00870	0.03400							_	_	+			0.034	0.0087		240		<u> </u>								
	Endosultan Sultate	0.0023	0.81000	0.0023	0.037	-		-			+	+	+	+		1	0.037	0.0023		240			1	1	∦					
	Endrin Aldehyde	0.0023	0.81000	0.0023	0.037	1						-		+			0.037	0.0023		0.81								-		
	7 Heptachlor	0.81	0.81000	0.0036	0.053	3		-			+	+	+	+	1	1	0.053	0.0036		0.00021	1		1	1	1					
	Heptachlor Epoxide	0.00021	0.00021	0.0036								-	+	1	1	1	0.053	0.0036		0.00021	1	1	1	1			t –	t –	1	
	5 PCBs sum (303d listed)	0.00017	0.00017	0.03000		1						-		+	1	1	5.000	0.0030		0.00017	1	1	1	1			1	1	1	1
	Toxaphene	0.0002	0.00075	0.00020	0.21000	D								1	1		0.21			0.00075		1	1	1	l		1	1		
	Ammonia measured as N (3)	1500		1500			i d				1.5	00 15,0	00	1	1	1					Ĩ	İ		1	1		İ	l		
	Tributyltin	0.01		0.01		1				1	0.0			1	1	1	1		1	1	Ī	1	1	1	1		Î	1		
	Total PAHs	15		15.00000	D								1	5																
1											Î				1						1			1						
Notes:																														
1)	Receiving water is Marine based on sali	nity data from BA	A40 and BB15																											
2)	pH is mean of results from monitoring lo					1																								
	Criteria in Basin Plan, measured at the 0	Queter Deint Rea	nional Monitoring	Program station		1	1 -	1 -	1 7		1 -	1 -		1	1 -	1 -	1		1	1	1 -	1	1	1 -	1 -	1 -	1	1	1	1 -

SFIA - Mel Leong WQCP Sanitary Treatment Plant Table 2. Data Input for RPA

				EFFLUENT	ΠΑΤΑ				BACKGROUN			
OTOM		Effluent Data Available	Are all data points non- detects	If all data points ND Enter the min detection limit (MDL)	Enter the pollutant effluent detected max	Input Check	B Available	Are all B non- detects	If all data points ND Enter the min detection limit (MDL)	Enter the Detected Maximum Background Conc	Input Check	7) Review other information in the SIP page 4. If information is unavailable or insufficient: 8) the RWQCB shall establish interim
CTR No. 1	Constituent name Antimony	(Y/N)? Y	(Y/N)? N	(ug/L)	conc (ug/L) 0.41	при спеск	<u>(Y/N)?</u> Y	<u>(Y/N)?</u> N	(ug/L)	1.8	прагонеск	monitoring requirements.
2	Arsenic Beryllium	Y	N	0.5	5		Y	N N		2.46 0.215		No Criteria
4	Cadmium	Y	N	0.5	0.58		Y	N		0.215		NO CITIEITA
5a 5b	Chromium (III) Chromium (VI)	N	N		6.77		N Y	N		4.4		
6	Copper	Y	N		13.95		Y	N		2.45		
7	Lead	Y	N		5		Y	N		0.8040		
8	Mercury (303d listed) Nickel (303d listed)	Y Y	N N		0.0867 14.91		Y Y	N N		0.0086 3.73		
10	Selenium	Y	N		1.563		Y	N		0.39		
11	Silver Thallium	Y Y	N N		0.5 1.3		Y Y	N N		0.052		
13	Zinc	Y	N		71.4		Y	N		5.1		
14 15	Cyanide Asbestos	Y N	N		15.8		Y N	Y	0.4			No Criteria
16	2,3,7,8-TCDD (303d listed)	Y	Y	9.80E-07			N					
16-TEQ 17	Dioxin TEQ (303d listed) Acrolein	Y Y	Y Y	3.55E-07 5			Y Y	N Y	0.5	7.10E-08		
18	Acrylonitrile	Y	Y	5			Y	N		0.03		
19 20	Benzene Bromoform	Y Y	Y N	0.5	0.6		Y Y	Y Y	0.05			
20	Carbon Tetrachloride	Y	Y	0.5	0.0		Y	N	0.5	0.06		
22	Chlorobenzene	Y Y	Y N	0.5	1		Y Y	Y Y	0.5			
23 24	Chlorodibromomethane Chloroethane	Y	N		0.075		Y	Y	0.05			No Criteria
25 26	2-Chloroethylvinyl Ether Chloroform	Y Y	YN	20	11		Y	Y Y	0.5			No Criteria No Criteria
26 27	Chloroform Dichlorobromomethane	Y Y	N		5		Y	Y	0.5			
28	1,1-Dichloroethane	Y	Y Y	0.5 0.5			Y	Y	0.05	0.04		No Criteria
29 30	1,2-Dichloroethane 1,1-Dichloroethylene	Y Y	Y Y	0.5			Y	N Y	0.5	0.04		
31	1,2-Dichloropropane	Y	Y	0.5			Y	Y	0.05			
32 33	1,3-Dichloropropylene Ethylbenzene	Y Y	Y Y	0.5			N Y	Y	0.5			
34	Methyl Bromide	Y	Y	0.5			Y	Y	0.5			
35 36	Methyl Chloride Methylene Chloride	Y Y	Y N	0.5	0.485		Y Y	Y N	0.5	0.5		No Criteria
37	1,1,2,2-Tetrachloroethane	Y	Y	0.5			Y	Y	0.05			
38 39	Tetrachloroethylene Toluene	Y Y	Y N	0.5	0.46		Y Y	Y Y	0.05			
40	1,2-Trans-Dichloroethylene	Y	Y	0.5	0.40		Y	Y	0.5			
41 42	1,1,1-Trichloroethane	Y	Y Y	0.5			Y	Y Y	0.5			No Criteria
42	1,1,2-Trichloroethane Trichloroethylene	Y	Y	0.5			Y	Y	0.05			
44	Vinyl Chloride	Y Y	Y	0.5			Y	Y	0.5			
45 46	Chlorophenol 2,4-Dichlorophenol	Y	Y Y	1.05			Y	Y Y	1.2 1.3			
47	2,4-Dimethylphenol	Y	Y	1			Y	Y	1.3			
48 49	2-Methyl-4,6-Dinitrophenol 2,4-Dinitrophenol	Y Y	Y Y	1 3.89			Y Y	Y Y	1.2			
50	2-Nitrophenol	Y	Y	1.86			Y	Y	1.3			No Criteria
51 52	4-Nitrophenol 3-Methyl-4-Chlorophenol	Y	Y Y	1.96 1			Y Y	Y Y	1.6 1.1			No Criteria No Criteria
53	Pentachlorophenol	Y	Y	1.04			Y	Y	1			
54 55	Phenol 2,4,6-Trichlorophenol	Y	Y Y	1 1.88			Y Y	Y Y	1.3 1.3			
56	Acenaphthene	Y	Y	0.52			Y	N	1.0	0.0015		
57 58	Acenephthylene Anthracene	Y Y	Y Y	0.39			Y	N N		0.00053		No Criteria
59	Benzidine	Y	Y	2.5			Y	Y	0.0015			
60 61	Benzo(a)Anthracene Benzo(a)Pyrene	Y Y	Y Y	0.05			Y	N N		0.0053 0.00029		
62	Benzo(b)Fluoranthene	Y	Y	0.00			Y	N		0.0046		
63 64	Benzo(ghi)Perylene Benzo(k)Fluoranthene	Y Y	Y Y	0.09			Y	N N		0.0027 0.0015		No Criteria
65	Bis(2-Chloroethoxy)Methane	Y	Y	0.97			Y	Y	0.3	0.0013		No Criteria
66 67	Bis(2-Chloroethyl)Ether Bis(2-Chloroisopropyl)Ether	Y Y	Y Y	0.97			Y N	Y	0.3			
68	Bis(2-Ethylhexyl)Phthalate	Y	Y	0.69			Y	Y	0.5			
69 70	4-Bromophenyl Phenyl Ether Butylbenzyl Phthalate	Y Y	Y Y	1 0.26			Y Y	Y Y	0.23			No Criteria
71	2-Chloronaphthalene	Y Y	Y	1			Y Y	Y Y	0.52			
72	4-Chlorophenyl Phenyl Ether	Y	Y	0.89			Y	Y	0.3			No Criteria
73 74	Chrysene Dibenzo(a,h)Anthracene	Y Y	Y Y	0.9			Y Y	N N		0.0024 0.00064		
75	1,2-Dichlorobenzene	Y	Y	0.5			Y	Y	0.8			
76 77	1,3-Dichlorobenzene 1,4-Dichlorobenzene	Y Y	Y N	0.5	0.13		Y	Y Y	0.8			
78	3,3'-Dichlorobenzidine	Y	Y	0.9			Y	Y	0.001			
79 80	Diethyl Phthalate Dimethyl Phthalate	Y Y	Y Y	1			Y Y	Y Y	0.24			
81	Di-n-Butyl Phthalate	Y	Y	1			Y	Y	0.5			
82 83	2,4-Dinitrotoluene 2.6-Dinitrotoluene	Y Y	Y Y	1 1.29			Y Y	Y Y	0.27]	No Criteria
84	2,6-Dinitrotoluene Di-n-Octyl Phthalate	Y	N	1.23	2		Y	Y	0.29			No Criteria No Criteria
85	1,2-Diphenylhydrazine	Y	Y	1 0.1			Y	N		0.0037		
86 87	Fluoranthene Fluorene	Y Y	Y Y	0.1			Y Y	N		0.011 0.00208		
88	Hexachlorobenzene	Y	Y	0.98			Y	N		0.0000202		
89 90	Hexachlorobutadiene Hexachlorocyclopentadiene	Y Y	Y Y	1			Y Y	Y Y	0.3			
91	Hexachloroethane	Y	Y	1			Y	Y	0.2			
92 93	Indeno(1,2,3-cd) Pyrene Isophorone	Y Y	Y Y	0.1 0.95			Y Y	N Y	0.3	0.004		
94	naphthalene	Y	Y	1			Y	N		0.0023		No Criteria
95 96	Nitrobenzene N-Nitrosodimethylamine	Y Y	Y Y	0.71			Y Y	Y Y	0.25			
97	N-Nitrosodi-n-Propylamine	Y	Y	0.84			Y	Y	0.001			
98 99	N-Nitrosodiphenylamine	Y Y	Y Y	0.94 0.93			Y Y	Y N	0.001	0.0061		No Criteria
99 100	Phenanthrene Pyrene	Y Y	Y	0.1			Y	N		0.0061		NO CITIENTA
101	1,2,4-Trichlorobenzene	Y	Y	0.94	0.000		Y	Y	0.3			No Criteria
102 103	Aldrin alpha-BHC	Y Y	N Y	0.005	0.009		N Y	N		0.000496		
104	beta-BHC	Y	N		0.13		Y	N		0.000413		

SFIA - Mel Leong WQCP Sanitary Treatment Plant Table 2. Data Input for RPA

				EFFLUENT	DATA				BACKGROUN	ID DATA (B)		
CTR No.	Constituent name	Effluent Data Available (Y/N)?	Are all data points non- detects (Y/N)?	If all data points ND Enter the min detection limit (MDL) (ug/L)	Enter the pollutant effluent detected max conc (ug/L)	Input Check	B Available (Y/N)?	Are all B non detects (Y/N)?	If all data points ND Enter the min detection limit (MDL) (ug/L)	Enter the Detected Maximum Background Conc	Input Check	7) Review other information in the SIP page 4. If information is unavailable or insufficient: 8) the RWQCB shall establish interim monitoring requirements.
105	gamma-BHC	Y	N		0.036		Y	N		0.0007034		
106	delta-BHC	Y	N		0.097		Y	N		0.000042		No Criteria
107	Chlordane (303d listed)	Y	Y	0.1			Y	N		0.00018		
108	4,4-DDT (303d listed)	Y	N		0.053		Y	N		0.000066		
109	4,4-DDE	Y	N		0.05		Y	N		0.000693		
110	4,4-DDD	Y	Y	0.03			Y	N		0.000313		
111	Dieldrin (303d listed)	Y	N		0.014		Y	N		0.000264		
112	alpha-Endosulfan	Y	Y	0.01			Y	N		0.000031		
113	beta-Endosulfan	Y	Y	0.01			Y	N		0.000069		
114	Endosulfan Sulfate	Y	Y	0.03			Y	N		0.0000819		
115	Endrin	Y	N		0.021		Y	N		0.000036		
116	Endrin Aldehyde	Y	Y	0.01			N					
117	Heptachlor	Y	N		0.26		Y	N		0.000019		
118	Heptachlor Epoxide	Y	N		0.022		Y	N		0.00002458		
119-125	PCBs sum (303d listed)	Y	Y	0.47			N					
126	Toxaphene	Y	Y	0.5			N					
	Ammonia ⁽²⁾	Y	N		118,000		Y	N		210		
	Tributyltin	Y	N		0.019		N					
	Total PAHs	Y	Y	0.02			Y	N		0.26		

Notes:

Background data used for toxics is from monitoring location BC10 (Yerba Buena Island).
 Background data for ammonia taken from Oyster Point RMP station

Beginning			Step 2	Step 3					Step 4	Step 2	Step 3		Step 4.	Step 5.	Step 6.	Step 7 & 8.		
				1				Maximum Pollutant								-		
								Concentration										
		C (µg/L)						(MEC) (ug/L)	MEC vs. C						B vs. C	7) Review other information in the		
		Lowest (most														SIP page 4.		
		stringent)				Enter the						If all background	Enter the			Y if other information indicates limits are required.		
		Criteria ^(a) (Enter "No				pollutant		(MEC= deteted max value:			Are all	data points ND	pollutant			If information is unavailable or		
		Criteria" for	Effluent Data	Are all data points non-	Minimum MDL (ug/L) if all data	effluent detected max	If all data points are ND and MinDL>C, interim monitoring is	if all ND & MDL <c< td=""><td>Y if If MEC >= C, effluent limitation is required;</td><td>Background Data</td><td>background data points</td><td>Enter the min detection limit</td><td>background detected max</td><td>If all B is ND, is MDL>C?</td><td></td><td>insufficient: 8) the RWQCB shall establish interim monitoring</td><td></td><td></td></c<>	Y if If MEC >= C, effluent limitation is required;	Background Data	background data points	Enter the min detection limit	background detected max	If all B is ND, is MDL>C?		insufficient: 8) the RWQCB shall establish interim monitoring		
	Constituent name	no criteria) C	Available?	detects?	ND.	conc (ug/L)	required	then MEC = MDL)		Available?	non-detects?	(MDL) (ug/L)	conc (ug/L)	(If Y, Go To Step 7)	If B>C, effluent limitation is required Q	requirements.	RPA Result	Reason
A 1	B Antimony	4300	D Y	E	F	G 0.41	н	0.41	J MEC <c, 5<="" go="" step="" td="" to=""><td></td><td>м</td><td>N</td><td>0 1.8</td><td>Р</td><td>Q B<c, 7<="" step="" td=""><td>r</td><td>5</td><td>T</td></c,></td></c,>		м	N	0 1.8	Р	Q B <c, 7<="" step="" td=""><td>r</td><td>5</td><td>T</td></c,>	r	5	T
	Arsenic	4300	Y	N		5		5	MEC <c, 5<br="" go="" step="" to="">MEC<c, 5<="" go="" step="" td="" to=""><td>Y</td><td></td><td></td><td>2.46</td><td></td><td>B<c, 7<br="" step="">B<c, 7<="" step="" td=""><td></td><td></td><td></td></c,></c,></td></c,></c,>	Y			2.46		B <c, 7<br="" step="">B<c, 7<="" step="" td=""><td></td><td></td><td></td></c,></c,>			
3	Beryllium	No Criteria	Y	Y	0.5		No Criteria	0.5	No Criteria	Y			0.215		No Criteria	No Criteria		Uo - No Criteria
	Cadmium Chromium (III)	9.356136821 No Criteria	Y N			0.58	No Effluent Data	0.58	MEC <c, 5<="" go="" step="" td="" to=""><td>Y</td><td></td><td></td><td>0.1268</td><td></td><td>B<c, 7<br="" step="">No detected value of B. Step 7</c,></td><td></td><td></td><td></td></c,>	Y			0.1268		B <c, 7<br="" step="">No detected value of B. Step 7</c,>			
	Chromium (VI)	50.35246727	Y	N		6.77	No Endent Data	6.77	MEC <c, 5<="" go="" step="" td="" to=""><td>Y</td><td></td><td></td><td>4.4</td><td></td><td>B<c, 7<="" step="" td=""><td></td><td></td><td></td></c,></td></c,>	Y			4.4		B <c, 7<="" step="" td=""><td></td><td></td><td></td></c,>			
	Copper	4.189	Y	N		13.95		13.95	Y	Y			2.45	-	B <c, 7<="" step="" td=""><td></td><td>Y</td><td>MEC => C [13.95 ug/l vs 4.19 ug/l]</td></c,>		Y	MEC => C [13.95 ug/l vs 4.19 ug/l]
	Lead Mercury (303d listed)	8.517350158 0.025	Y Y	N		5 0.0867		5 0.0867	MEC <c, 5<="" go="" step="" td="" to=""><td>Y</td><td></td><td></td><td>0.804</td><td></td><td>B<c, 7<br="" step="">B<c, 7<="" step="" td=""><td></td><td>Y</td><td>MEC => C [0.09 ug/l vs 0.03 ug/l]</td></c,></c,></td></c,>	Y			0.804		B <c, 7<br="" step="">B<c, 7<="" step="" td=""><td></td><td>Y</td><td>MEC => C [0.09 ug/l vs 0.03 ug/l]</td></c,></c,>		Y	MEC => C [0.09 ug/l vs 0.03 ug/l]
9	Nickel (303d listed)	12.61538462	Ŷ	N		14.91		14.91	Ŷ	Y			3.73		B <c, 7<="" step="" td=""><td></td><td>Y</td><td>MEC => C [14.91 ug/l vs 12.62 ug/l]</td></c,>		Y	MEC => C [14.91 ug/l vs 12.62 ug/l]
	Selenium	5	Y	N		1.563		1.563	MEC <c, 5<="" go="" step="" td="" to=""><td>Y</td><td></td><td></td><td>0.39</td><td>-</td><td>B<c, 7<="" step="" td=""><td></td><td></td><td></td></c,></td></c,>	Y			0.39	-	B <c, 7<="" step="" td=""><td></td><td></td><td></td></c,>			
	Silver Thallium	2.235294118	Y	N		0.5		0.5	MEC <c, 5<br="" go="" step="" to="">MEC<c, 5<="" go="" step="" td="" to=""><td>Y</td><td></td><td></td><td>0.052</td><td></td><td>B<c, 7<br="" step="">B<c, 7<="" step="" td=""><td></td><td></td><td></td></c,></c,></td></c,></c,>	Y			0.052		B <c, 7<br="" step="">B<c, 7<="" step="" td=""><td></td><td></td><td></td></c,></c,>			
13	Zinc	85.62367865	Y	N		71.4		71.4	MEC <c, 5<br="" go="" step="" to="">MEC<c, 5<="" go="" step="" td="" to=""><td>Y</td><td></td><td></td><td>5.1</td><td></td><td>B<c, 7<br="" step="">B<c, 7<="" step="" td=""><td></td><td></td><td></td></c,></c,></td></c,></c,>	Y			5.1		B <c, 7<br="" step="">B<c, 7<="" step="" td=""><td></td><td></td><td></td></c,></c,>			
	Cyanide	1	Y	N	-	15.8		15.8	Y	Y	Y	0.4		N	No detected value of B, Step 7		Y	MEC => C [15.8 ug/l vs 1.0 ug/l]
	Asbestos 2,3,7,8-TCDD (303d listed)	No Criteria 0.000000014	N Y	Y	9.80E-07	0	No Criteria MDL > C, Interim Monitor, Go To Si	10	No Criteria						No Criteria No detected value of B, Step 7	No Criteria	┣────	Uo - No Criteria
	Dioxin TEQ (303d listed)	0.000000014	Y	Y	0.000000355		MDL > C, Interim Monitor, Go To S MDL > C, Interim Monitor, Go To S			Y			7.10E-08		Y		1	
	Acrolein	780	Y	Y	5		MDL<=C, MDL=MEC	5	MEC <c, 5<="" go="" step="" td="" to=""><td>Y</td><td>Y</td><td>0.5</td><td></td><td>N</td><td>No detected value of B, Step 7</td><td></td><td></td><td></td></c,>	Y	Y	0.5		N	No detected value of B, Step 7			
	Acrylonitrile Benzene	0.66	Y Y	Y	5 0.5		MDL > C, Interim Monitor, Go To S MDL<=C, MDL=MEC	0.5	MEC <c, 5<="" go="" step="" td="" to=""><td>Y</td><td>Y</td><td>0.05</td><td>0.03</td><td>N</td><td>B<c, 7<br="" step="">No detected value of B, Step 7</c,></td><td></td><td>∦</td><td>Effluent MDL > C, Interim Monitor</td></c,>	Y	Y	0.05	0.03	N	B <c, 7<br="" step="">No detected value of B, Step 7</c,>		∦	Effluent MDL > C, Interim Monitor
	Bromoform	360	Y	N	0.5	0.6	MUC-MEU	0.6	MEC <c, 5<br="" go="" step="" to="">MEC<c, 5<="" go="" step="" td="" to=""><td>Y</td><td>Y</td><td>0.05</td><td></td><td>N</td><td>No detected value of B, Step 7 No detected value of B, Step 7</td><td></td><td>1</td><td></td></c,></c,>	Y	Y	0.05		N	No detected value of B, Step 7 No detected value of B, Step 7		1	
21	Carbon Tetrachloride	4.4	Y	Y	0.5		MDL<=C, MDL=MEC	0.5	MEC <c, 5<="" go="" step="" td="" to=""><td>Y</td><td></td><td></td><td>0.06</td><td></td><td>B<c, 7<="" step="" td=""><td></td><td></td><td></td></c,></td></c,>	Y			0.06		B <c, 7<="" step="" td=""><td></td><td></td><td></td></c,>			
	Chlorobenzene Chlorodibromomethane	21000 34	Y	Y	0.5		MDL<=C, MDL=MEC	0.5	MEC <c, 5<br="" go="" step="" to="">MEC<c, 5<="" go="" step="" td="" to=""><td>Y</td><td>Y</td><td>0.5</td><td></td><td>N N</td><td>No detected value of B, Step 7 No detected value of B, Step 7</td><td></td><td></td><td></td></c,></c,>	Y	Y	0.5		N N	No detected value of B, Step 7 No detected value of B, Step 7			
	Chloroethane	34 No Criteria	Y	N		0.075	No Criteria	0.075	NeC <c, 5<br="" go="" step="" to="">No Criteria</c,>	Y	Y	0.05		N	No detected value of B, Step 7 No Criteria	No Criteria		Uo - No Criteria
	2-Chloroethylvinyl Ether	No Criteria	Y	Y	20		No Criteria	20	No Criteria	Y	Y	0.5		N	No Criteria	No Criteria		Uo - No Criteria
	Chloroform	No Criteria	Y Y	N		11	No Criteria	11	No Criteria	Y	Y	0.5		N	No Criteria	No Criteria		Uo - No Criteria
	Dichlorobromomethane 1,1-Dichloroethane	46 No Criteria	Y	Y	0.5	5	No Criteria	0.5	MEC <c, 5<br="" go="" step="" to="">No Criteria</c,>	Y	Y	0.05		N	No detected value of B, Step 7 No Criteria	No Criteria		Uo - No Criteria
29	1,2-Dichloroethane	99	Y	Y	0.5		MDL<=C, MDL=MEC	0.5	MEC <c, 5<="" go="" step="" td="" to=""><td>Y</td><td></td><td></td><td>0.04</td><td></td><td>B<c, 7<="" step="" td=""><td></td><td></td><td></td></c,></td></c,>	Y			0.04		B <c, 7<="" step="" td=""><td></td><td></td><td></td></c,>			
30 31	1,1-Dichloroethylene 1,2-Dichloropropane	3.2 39	Y Y	Y	0.5		MDL<=C, MDL=MEC MDL<=C, MDL=MEC	0.5	MEC <c, 5<br="" go="" step="" to="">MEC<c, 5<="" go="" step="" td="" to=""><td>Y</td><td>Y Y</td><td>0.5</td><td></td><td>N N</td><td>No detected value of B, Step 7 No detected value of B, Step 7</td><td></td><td></td><td></td></c,></c,>	Y	Y Y	0.5		N N	No detected value of B, Step 7 No detected value of B, Step 7			
	1,3-Dichloropropylene	1700	Y	Y	0.5		MDL<=C, MDL=MEC	0.5	MEC <c, 5<br="" go="" step="" to="">MEC<c, 5<="" go="" step="" td="" to=""><td></td><td></td><td>0.05</td><td></td><td>IN</td><td>No detected value of B, Step 7 No detected value of B, Step 7</td><td></td><td></td><td></td></c,></c,>			0.05		IN	No detected value of B, Step 7 No detected value of B, Step 7			
33	Ethylbenzene	29000	Y	Y	0.5		MDL<=C, MDL=MEC	0.5	MEC <c, 5<="" go="" step="" td="" to=""><td>Y</td><td>Y</td><td>0.5</td><td></td><td>N</td><td>No detected value of B, Step 7</td><td></td><td></td><td></td></c,>	Y	Y	0.5		N	No detected value of B, Step 7			
	Methyl Bromide Methyl Chloride	4000 No Criteria	Y Y	Y	0.5		MDL<=C, MDL=MEC No Criteria	0.5	MEC <c, 5<br="" go="" step="" to="">No Criteria</c,>	Y	Y Y	0.5		N N	No detected value of B, Step 7 No Criteria	No Criteria		Uo - No Criteria
	Methylene Chloride	1600	Y	N	0.5	0.485	No Criteria	0.485	MEC <c, 5<="" go="" step="" td="" to=""><td>Y</td><td></td><td>0.5</td><td>0.5</td><td>IN</td><td>B<c, 7<="" step="" td=""><td>NO CIItella</td><td></td><td>00 - No Chiena</td></c,></td></c,>	Y		0.5	0.5	IN	B <c, 7<="" step="" td=""><td>NO CIItella</td><td></td><td>00 - No Chiena</td></c,>	NO CIItella		00 - No Chiena
37	1,1,2,2-Tetrachloroethane	11	Y	Y	0.5		MDL<=C, MDL=MEC	0.5	MEC <c, 5<="" go="" step="" td="" to=""><td>Y</td><td>Y</td><td>0.05</td><td></td><td>N</td><td>No detected value of B, Step 7</td><td></td><td></td><td></td></c,>	Y	Y	0.05		N	No detected value of B, Step 7			
	Tetrachloroethylene Toluene	8.85	Y	Y	0.5	0.46	MDL<=C, MDL=MEC	0.5	MEC <c, 5<="" go="" step="" td="" to=""><td>Y</td><td>Y Y</td><td>0.05</td><td></td><td>N</td><td>No detected value of B, Step 7 No detected value of B, Step 7</td><td></td><td></td><td></td></c,>	Y	Y Y	0.05		N	No detected value of B, Step 7 No detected value of B, Step 7			
	1,2-Trans-Dichloroethylene	140000	Y	Y	0.5	0.46	MDL<=C, MDL=MEC	0.46	MEC <c, 5<br="" go="" step="" to="">MEC<c, 5<="" go="" step="" td="" to=""><td>Y</td><td>Y</td><td>0.3</td><td></td><td>N</td><td>No detected value of B, Step 7 No detected value of B, Step 7</td><td></td><td></td><td></td></c,></c,>	Y	Y	0.3		N	No detected value of B, Step 7 No detected value of B, Step 7			
41	1,1,1-Trichloroethane	No Criteria	Y	Y	0.5		No Criteria	0.5	No Criteria	Y	Y	0.5		N	No Criteria	No Criteria		Uo - No Criteria
	1,1,2-Trichloroethane	42	Y	Y	0.5		MDL<=C, MDL=MEC	0.5	MEC <c, 5<="" go="" step="" td="" to=""><td>Y</td><td>Y</td><td>0.05</td><td></td><td>N</td><td>No detected value of B, Step 7</td><td></td><td></td><td></td></c,>	Y	Y	0.05		N	No detected value of B, Step 7			
43	Trichloroethylene Vinyl Chloride	81 525	Y	Y	0.5		MDL<=C, MDL=MEC MDL<=C, MDL=MEC	0.5	MEC <c, 5<br="" go="" step="" to="">MEC<c, 5<="" go="" step="" td="" to=""><td>Y</td><td>Y Y</td><td>0.5</td><td></td><td>N</td><td>No detected value of B, Step 7 No detected value of B, Step 7</td><td></td><td></td><td><u> </u></td></c,></c,>	Y	Y Y	0.5		N	No detected value of B, Step 7 No detected value of B, Step 7			<u> </u>
45	Chlorophenol	400	Y	Y	1.05		MDL<=C, MDL=MEC	1.05	MEC <c, 5<="" go="" step="" td="" to=""><td>Y</td><td>Y</td><td>1.2</td><td></td><td>N</td><td>No detected value of B, Step 7</td><td></td><td>1</td><td></td></c,>	Y	Y	1.2		N	No detected value of B, Step 7		1	
	2,4-Dichlorophenol 2,4-Dimethylphenol	790 2300	Y	Y	1.2		MDL<=C, MDL=MEC MDL<=C, MDL=MEC	1.2	MEC <c, 5<="" go="" step="" td="" to=""><td>Y</td><td>Y Y</td><td>1.3</td><td> </td><td>N</td><td>No detected value of B, Step 7 No detected value of B, Step 7</td><td></td><td>∦</td><td></td></c,>	Y	Y Y	1.3		N	No detected value of B, Step 7 No detected value of B, Step 7		∦	
	2,4-Dimethylphenol 2-Methyl-4,6-Dinitrophenol	2300	Y	Y	1		MDL<=C, MDL=MEC MDL<=C, MDL=MEC	1	MEC <c, 5<br="" go="" step="" to="">MEC<c, 5<="" go="" step="" td="" to=""><td>Y</td><td>Y</td><td>1.3</td><td> </td><td>N</td><td>No detected value of B, Step 7 No detected value of B, Step 7</td><td></td><td>1</td><td></td></c,></c,>	Y	Y	1.3		N	No detected value of B, Step 7 No detected value of B, Step 7		1	
49	2,4-Dinitrophenol	14000	Y	Y	3.89		MDL<=C, MDL=MEC	3.89	MEC <c, 5<="" go="" step="" td="" to=""><td>Y</td><td>Y</td><td>0.7</td><td></td><td>N</td><td>No detected value of B, Step 7</td><td></td><td>1</td><td></td></c,>	Y	Y	0.7		N	No detected value of B, Step 7		1	
	2-Nitrophenol 4-Nitrophenol	No Criteria No Criteria	Y Y	Y	1.86		No Criteria No Criteria	1.86	No Criteria No Criteria	Y	Y Y	1.3		N	No Criteria No Criteria	No Criteria No Criteria	∦	Uo - No Criteria Uo - No Criteria
	3-Methyl-4-Chlorophenol	No Criteria No Criteria	Y	Y	1.96		No Criteria	1	No Criteria No Criteria	Y	Y	1.6		N	No Criteria	No Criteria	1	Uo - No Criteria Uo - No Criteria
	Pentachlorophenol	7.9	Y	Y	1.04		MDL<=C, MDL=MEC	1.04	MEC <c, 5<="" go="" step="" td="" to=""><td>Y</td><td>Y</td><td>1</td><td></td><td>N</td><td>No detected value of B, Step 7</td><td></td><td></td><td></td></c,>	Y	Y	1		N	No detected value of B, Step 7			
	Phenol 2.4.6 Trichlorophonol	4600000	Y Y	Y	1		MDL<=C, MDL=MEC All ND MDL<=C, MDL=MEC	1	MEC <c, 5<="" go="" step="" td="" to=""><td>Y</td><td>Y Y</td><td>1.3</td><td></td><td>N N</td><td>No detected value of B, Step 7</td><td></td><td>∦</td><td></td></c,>	Y	Y Y	1.3		N N	No detected value of B, Step 7		∦	
	2,4,6-Trichlorophenol Acenaphthene	6.5 2700	Y	Y	0.52		All ND MDL<=C, MDL=MEC All ND MDL<=C, MDL=MEC	0.52	MEC <c, 5<br="" go="" step="" to="">MEC<c, 5<="" go="" step="" td="" to=""><td>Y</td><td>T</td><td>1.3</td><td>0.0015</td><td>IN</td><td>No detected value of B, Step 7 B<c, 7<="" step="" td=""><td></td><td>1</td><td></td></c,></td></c,></c,>	Y	T	1.3	0.0015	IN	No detected value of B, Step 7 B <c, 7<="" step="" td=""><td></td><td>1</td><td></td></c,>		1	
57	Acenephthylene	No Criteria	Y	Y	0.39		No Criteria	0.39	No Criteria	Y			0.00053		No Criteria	No Criteria		Uo - No Criteria
	Anthracene Benzidine	110000 0.00054	Y	Y	0.02		All ND MDL<=C, MDL=MEC MDL > C. Go to Step 5	0.02	MEC <c, 5<="" go="" step="" td="" to=""><td>Y</td><td>Y</td><td>0.0015</td><td>0.0005</td><td>×</td><td>B<c, 7<br="" step="">No detected value of B. Step 7</c,></td><td></td><td>∦</td><td></td></c,>	Y	Y	0.0015	0.0005	×	B <c, 7<br="" step="">No detected value of B. Step 7</c,>		∦	
	Benzidine Benzo(a)Anthracene	0.00054	Y	Y	0.05		MDL > C, Go to Step 5 MDL > C, Go to Step 5			Y		0.0015	0.0053	· ·	B <c, 7<="" step="" td=""><td></td><td>1</td><td><u></u></td></c,>		1	<u></u>
61	Benzo(a)Pyrene	0.049	Y	Y	0.05		MDL > C, Go to Step 5			Y			0.00029		B <c, 7<="" step="" td=""><td></td><td></td><td></td></c,>			
	Benzo(b)Fluoranthene	0.049	Y Y	Y	0.1		MDL > C, Go to Step 5	0.09	No Crimin	Y			0.0046		B <c, 7<="" step="" td=""><td>No Crission</td><td>∦</td><td>lla. Na Criteria</td></c,>	No Crission	∦	lla. Na Criteria
63 64	Benzo(ghi)Perylene Benzo(k)Fluoranthene	No Criteria 0.049	Y	Y	0.09		No Criteria MDL > C, Go to Step 5	0.09	No Criteria	Y			0.0027 0.0015		No Criteria B <c, 7<="" step="" td=""><td>No Criteria</td><td>l</td><td>Uo - No Criteria</td></c,>	No Criteria	l	Uo - No Criteria
65	Bis(2-Chloroethoxy)Methane	No Criteria	Y	Y	0.97		No Criteria	0.97	No Criteria	Y	Y	0.3		N	No Criteria	No Criteria	1	Uo - No Criteria
	Bis(2-Chloroethyl)Ether	1.4	Y Y	Y	0.97		All ND MDL<=C, MDL=MEC	0.97	MEC <c, 5<="" go="" step="" td="" to=""><td>Y</td><td>Y</td><td>0.3</td><td></td><td>N</td><td>No detected value of B, Step 7</td><td></td><td></td><td></td></c,>	Y	Y	0.3		N	No detected value of B, Step 7			
67	Bis(2-Chloroisopropyl)Ether Bis(2-Ethylhexyl)Phthalate	170000 5.9	Y	Y	0.81		All ND MDL<=C, MDL=MEC All ND MDL<=C, MDL=MEC	0.81	MEC <c, 5<br="" go="" step="" to="">MEC<c, 5<="" go="" step="" td="" to=""><td>Y</td><td>Y</td><td>0.5</td><td></td><td>N</td><td>No detected value of B, Step 7 No detected value of B, Step 7</td><td></td><td></td><td><u> </u></td></c,></c,>	Y	Y	0.5		N	No detected value of B, Step 7 No detected value of B, Step 7			<u> </u>
69	4-Bromophenyl Phenyl Ether	No Criteria	Y	Y	1		No Criteria	1	No Criteria	Y	Y	0.23		N	No Criteria	No Criteria		Uo - No Criteria
	Butylbenzyl Phthalate	5200 4300	Y Y	Y	0.26		All ND MDL<=C, MDL=MEC	0.26	MEC <c, 5<="" go="" step="" td="" to=""><td>Y</td><td>Y</td><td>0.52</td><td></td><td>N N</td><td>No detected value of B, Step 7</td><td></td><td></td><td></td></c,>	Y	Y	0.52		N N	No detected value of B, Step 7			
	2-Chloronaphthalene 4-Chlorophenyl Phenyl Ether		Y	Y	0.89		All ND MDL<=C, MDL=MEC No Criteria	1 0.89	MEC <c, 5<br="" go="" step="" to="">No Criteria</c,>	Y	Y Y	0.3		N	No detected value of B, Step 7 No Criteria	No Criteria		Uo - No Criteria
	opnonyr i nonyr Euler	II NO OMONA	· ·		0.00	1		1	No Ontona			0.0	п	u 0	No oniona	no omena		

Beginning	1	Step 2	Step 3					Step 4	Step 2	Step 3		Step 4.	Step 5.	Step 6.	Step 7 & 8.		
					1		Maximum	•			1						
							Pollutant										
							Concentration										
	C (µg/L)						(MEC) (ug/L)	MEC vs. C						B vs. C			
															 Review other information in the SIP page 4. 		
	Lowest (most										If all				Y if other information indicates		
	stringent)				Enter the						background	Enter the			limits are required.		
	Criteria ^(a)				pollutant		(MEC= deteted			Are all	data points ND				If information is unavailable or		
	(Enter "No	Effluent	Are all data	Minimum MDL	effluent	If all data points are ND and	max value;		Background	background	Enter the min	background			insufficient: 8) the RWQCB shall		
	Criteria" for	Data	points non-			MinDL>C, interim monitoring is	if all ND & MDL <c< td=""><td>Y if If MEC >= C, effluent limitation is required;</td><td>Data</td><td>data points</td><td>detection limit</td><td></td><td>If all B is ND, is MDL>C?</td><td></td><td>establish interim monitoring</td><td></td><td></td></c<>	Y if If MEC >= C, effluent limitation is required;	Data	data points	detection limit		If all B is ND, is MDL>C?		establish interim monitoring		
Constituent name	no criteria)	Available?	detects?	ND.	conc (ug/L)	required	then MEC = MDL)	If MEC<c, 5<="" go="" li="" step="" to=""></c,>	Available?	non-detects?	(MDL) (ug/L)	conc (ug/L)	(If Y, Go To Step 7)	If B>C, effluent limitation is required	requirements.	RPA Result	Reason
73 Chrysene	0.049	Y	Y	0.9		MDL > C, Go to Step 5			Y			0.0024		B <c, 7<="" step="" td=""><td></td><td></td><td></td></c,>			
74 Dibenzo(a,h)Anthracene	0.049	Y	Y	0.09		MDL > C, Go to Step 5			Y			0.00064		B <c, 7<="" step="" td=""><td></td><td></td><td></td></c,>			
75 1,2-Dichlorobenzene	17000	Y	Y	0.5		All ND MDL<=C, MDL=MEC	0.5	MEC <c, 5<="" go="" step="" td="" to=""><td>Y</td><td>Y</td><td>0.8</td><td></td><td>N</td><td>No detected value of B, Step 7</td><td></td><td></td><td></td></c,>	Y	Y	0.8		N	No detected value of B, Step 7			
76 1,3-Dichlorobenzene	2600	Y	Y	0.5		All ND MDL<=C, MDL=MEC	0.5	MEC <c, 5<="" go="" step="" td="" to=""><td>Y</td><td>Y</td><td>0.8</td><td></td><td>N</td><td>No detected value of B, Step 7</td><td></td><td></td><td></td></c,>	Y	Y	0.8		N	No detected value of B, Step 7			
77 1,4-Dichlorobenzene	2600	Y	N		0.13		0.13	MEC <c, 5<="" go="" step="" td="" to=""><td>Y</td><td>Y</td><td>0.8</td><td></td><td>N</td><td>No detected value of B, Step 7</td><td></td><td></td><td></td></c,>	Y	Y	0.8		N	No detected value of B, Step 7			
78 3,3'-Dichlorobenzidine	0.077	Y	Y	0.9		MDL > C, Go to Step 5			Y	Y	0.001		N	No detected value of B, Step 7			
79 Diethyl Phthalate	120000	Y	Y	1		All ND MDL<=C. MDL=MEC	1	MEC <c, 5<="" go="" step="" td="" to=""><td>Y</td><td>Y</td><td>0.24</td><td></td><td>N</td><td>No detected value of B. Step 7</td><td></td><td></td><td></td></c,>	Y	Y	0.24		N	No detected value of B. Step 7			
80 Dimethyl Phthalate	2900000	Ŷ	Y	1		All ND MDL<=C, MDL=MEC	1	MEC <c, 5<="" go="" step="" td="" to=""><td>Y</td><td>Y</td><td>0.24</td><td></td><td>N</td><td>No detected value of B, Step 7</td><td></td><td></td><td></td></c,>	Y	Y	0.24		N	No detected value of B, Step 7			
81 Di-n-Butyl Phthalate	12000	Ý	Ŷ	1		AII ND MDL<=C, MDL=MEC	1	MEC <c, 5<="" go="" step="" td="" to=""><td>Ý</td><td>Ý</td><td>0.5</td><td></td><td>N</td><td>No detected value of B, Step 7</td><td></td><td></td><td></td></c,>	Ý	Ý	0.5		N	No detected value of B, Step 7			
82 2,4-Dinitrotoluene	9.1	Ý	v	1		All ND MDL<=C, MDL=MEC	1	MEC <c, 5<br="" go="" step="" to="">MEC<c, 5<="" go="" step="" td="" to=""><td>Ý</td><td>Y</td><td>0.27</td><td>1</td><td>N</td><td>No detected value of B, Step 7 No detected value of B, Step 7</td><td></td><td>1</td><td>1</td></c,></c,>	Ý	Y	0.27	1	N	No detected value of B, Step 7 No detected value of B, Step 7		1	1
83 2,6-Dinitrotoluene	9.1 No Criteria	Ý	Y	1.29		No Criteria	1 29	No Criteria	Y Y	Y	0.27	1	N	No Criteria	No Criteria		Uo - No Criteria
83 2,5-Dinitrotoluene 84 Di-n-Octyl Phthalate	No Criteria No Criteria	Ý	N	1.29	2	No Criteria No Criteria	0	No Criteria No Criteria	Y	Y	0.29	1	N	No Criteria No Criteria	No Criteria No Criteria	∦	Uo - No Criteria Uo - No Criteria
			N Y		2		4	No Unteria	Y	T	0.38	0.0007	IN		No Unteria		
85 1,2-Diphenylhydrazine	0.54	Y		1		MDL > C, Interim Monitor, Go To St				+	+	0.0037		B <c, 7<="" step="" td=""><td></td><td>┣────</td><td>Effluent MDL > C, Interim Monitor</td></c,>		┣────	Effluent MDL > C, Interim Monitor
86 Fluoranthene	370	Y	Y	0.1		All ND MDL<=C, MDL=MEC	0.1	MEC <c, 5<="" go="" step="" td="" to=""><td>Y</td><td>-</td><td>1</td><td>0.011</td><td>-</td><td>B<c, 7<="" step="" td=""><td></td><td> </td><td>l</td></c,></td></c,>	Y	-	1	0.011	-	B <c, 7<="" step="" td=""><td></td><td> </td><td>l</td></c,>			l
87 Fluorene	14000	Y	Y	0.1		All ND MDL<=C, MDL=MEC	0.1	MEC <c, 5<="" go="" step="" td="" to=""><td>Y</td><td></td><td></td><td>0.00208</td><td></td><td>B<c, 7<="" step="" td=""><td></td><td></td><td></td></c,></td></c,>	Y			0.00208		B <c, 7<="" step="" td=""><td></td><td></td><td></td></c,>			
88 Hexachlorobenzene	0.00077	Y	Y	0.98		MDL > C, Go to Step 5			Y			0.0000202		B <c, 7<="" step="" td=""><td></td><td></td><td></td></c,>			
89 Hexachlorobutadiene	50	Y	Y	1		All ND MDL<=C, MDL=MEC	1	MEC <c, 5<="" go="" step="" td="" to=""><td>Y</td><td>Y</td><td>0.3</td><td></td><td>N</td><td>No detected value of B, Step 7</td><td></td><td></td><td></td></c,>	Y	Y	0.3		N	No detected value of B, Step 7			
90 Hexachlorocyclopentadiene	17000	Y	Y	1		All ND MDL<=C, MDL=MEC	1	MEC <c, 5<="" go="" step="" td="" to=""><td>Y</td><td>Y</td><td>0.31</td><td></td><td>N</td><td>No detected value of B, Step 7</td><td></td><td></td><td></td></c,>	Y	Y	0.31		N	No detected value of B, Step 7			
91 Hexachloroethane	8.9	Y	Y	1		All ND MDL<=C, MDL=MEC	1	MEC <c, 5<="" go="" step="" td="" to=""><td>Y</td><td>Y</td><td>0.2</td><td></td><td>N</td><td>No detected value of B, Step 7</td><td></td><td></td><td></td></c,>	Y	Y	0.2		N	No detected value of B, Step 7			
92 Indeno(1,2,3-cd) Pyrene	0.049	Y	Y	0.1		MDL > C, Go to Step 5			Y			0.004		B <c, 7<="" step="" td=""><td></td><td></td><td></td></c,>			
93 Isophorone	600	Y	Y	0.95		All ND MDL<=C. MDL=MEC	0.95	MEC <c, 5<="" go="" step="" td="" to=""><td>Y</td><td>Y</td><td>0.3</td><td></td><td>N</td><td>No detected value of B, Step 7</td><td></td><td></td><td>1</td></c,>	Y	Y	0.3		N	No detected value of B, Step 7			1
94 naphthalene	No Criteria	Y	Y	1		No Criteria	1	No Criteria	Y			0.0023		No Criteria	No Criteria		Uo - No Criteria
95 Nitrobenzene	1900	Ý	Ý	0.71		All ND MDL<=C, MDL=MEC	0.71	MEC <c, 5<="" go="" step="" td="" to=""><td>Ý</td><td>Y</td><td>0.25</td><td>0.0020</td><td>N</td><td>No detected value of B, Step 7</td><td>No omena</td><td></td><td>oo noonana</td></c,>	Ý	Y	0.25	0.0020	N	No detected value of B, Step 7	No omena		oo noonana
96 N-Nitrosodimethylamine	8.1	Ý	Y	0.1		AII ND MDL<=C, MDL=MEC	0.1	MEC <c, 5<br="" go="" step="" to="">MEC<c, 5<="" go="" step="" td="" to=""><td>Ý</td><td>Ý</td><td>0.25</td><td></td><td>N</td><td>No detected value of B, Step 7 No detected value of B. Step 7</td><td></td><td></td><td></td></c,></c,>	Ý	Ý	0.25		N	No detected value of B, Step 7 No detected value of B. Step 7			
97 N-Nitrosodi-n-Propylamine	1.4	Y	Y	0.84		All ND MDL<=C, MDL=MEC	0.84	MEC <c, 5<br="" go="" step="" to="">MEC<c, 5<="" go="" step="" td="" to=""><td>Y</td><td>Y</td><td>0.001</td><td></td><td>N</td><td>No detected value of B, Step 7 No detected value of B, Step 7</td><td></td><td></td><td>1</td></c,></c,>	Y	Y	0.001		N	No detected value of B, Step 7 No detected value of B, Step 7			1
98 N-Nitrosodiphenylamine	1.4	Ý	Y	0.94		AII ND MDL<=C, MDL=MEC	0.94	MEC <c, 5<br="" go="" step="" to="">MEC<c, 5<="" go="" step="" td="" to=""><td>Y</td><td>Y</td><td>0.001</td><td></td><td>N</td><td>No detected value of B, Step 7 No detected value of B. Step 7</td><td></td><td>-</td><td></td></c,></c,>	Y	Y	0.001		N	No detected value of B, Step 7 No detected value of B. Step 7		-	
		-	v						Y	Y	0.001	0.0004	IN		N. 0.3. ()		u. N. Oriente
99 Phenanthrene	No Criteria	Y		0.93		No Criteria	0.93	No Criteria				0.0061	-	No Criteria	No Criteria		Uo - No Criteria
100 Pyrene	11000	Y	Y	0.1		All ND MDL<=C, MDL=MEC	0.1	MEC <c, 5<="" go="" step="" td="" to=""><td>Y</td><td></td><td></td><td>0.0051</td><td></td><td>B<c, 7<="" step="" td=""><td></td><td></td><td></td></c,></td></c,>	Y			0.0051		B <c, 7<="" step="" td=""><td></td><td></td><td></td></c,>			
101 1,2,4-Trichlorobenzene	No Criteria	Y	Y	0.94		No Criteria	0.94	No Criteria	Y	Y	0.3		N	No Criteria	No Criteria		Uo - No Criteria
102 Aldrin	0.00014	Y	N		0.009		0.009	Y						No detected value of B, Step 7		Y	MEC => C [0.009 ug/l vs 0.00014 ug/l]
103 alpha-BHC	0.013	Y	Y	0.005		All ND MDL<=C, MDL=MEC	0.005	MEC <c, 5<="" go="" step="" td="" to=""><td>Y</td><td></td><td></td><td>0.000496</td><td></td><td>B<c, 7<="" step="" td=""><td></td><td></td><td></td></c,></td></c,>	Y			0.000496		B <c, 7<="" step="" td=""><td></td><td></td><td></td></c,>			
104 beta-BHC	0.046	Y	N		0.13		0.13	Y	Y			0.000413		B <c, 7<="" step="" td=""><td></td><td>Y</td><td>MEC => C [0.13 ug/l vs 0.046 ug/l]</td></c,>		Y	MEC => C [0.13 ug/l vs 0.046 ug/l]
105 gamma-BHC	0.063	Y	N		0.036		0.036	MEC <c, 5<="" go="" step="" td="" to=""><td>Y</td><td></td><td>1</td><td>0.0007034</td><td></td><td>B<c, 7<="" step="" td=""><td>l</td><td></td><td><u> </u></td></c,></td></c,>	Y		1	0.0007034		B <c, 7<="" step="" td=""><td>l</td><td></td><td><u> </u></td></c,>	l		<u> </u>
106 delta-BHC	No Criteria	Y	N		0.097	No Criteria	0.097	No Criteria	Y			0.000042		No Criteria	No Criteria		Uo - No Criteria
107 Chlordane (303d listed)	0.00059	Y	Y	0.1		MDL > C, Go to Step 5			Y		1	0.00018		B <c, 7<="" step="" td=""><td></td><td></td><td></td></c,>			
108 4,4-DDT (303d listed)	0.00059	Y	N		0.053	MDL > C, Go to Step 5	0.053	Y	Y			0.000066		B <c, 7<="" step="" td=""><td></td><td>Y</td><td>MEC => C [0.053 ug/l vs 0.00059 ug/l]</td></c,>		Y	MEC => C [0.053 ug/l vs 0.00059 ug/l]
109 4,4-DDE	0.00059	Y	N		0.05	MDL > C, Go to Step 5	0.05	Y	Y		1	0.000693	1			Y	MEC => C [0.050 ug/l vs 0.00059 ug/l]
110 4,4-DDD	0.00084	Y	Y	0.03		MDL > C, Go to Step 5			Y			0.000313	1	B <c, 7<="" step="" td=""><td></td><td></td><td>1</td></c,>			1
111 Dieldrin (303d listed)	0.00014	Ŷ	N		0.014	MDL > C, Go to Step 5	0.014	Y	Ý		1	0.000264	1			Y	MEC => C [0.014 ug/l vs 0.00014 ug/l]
112 alpha-Endosulfan	0.0087	Y	Y	0.01		MDL > C, Interim Monitor, Go To St			Ý	1	1	0.000031		B <c, 7<="" step="" td=""><td></td><td></td><td>Effluent MDL > C, Interim Monitor</td></c,>			Effluent MDL > C, Interim Monitor
113 beta-Endosulfan	0.0087	Ý	Y	0.01		MDL > C, Interim Monitor, Go To St			Ý	1	1	0.000069	1	B <c, 7<br="" step="">B<c, 7<="" step="" td=""><td></td><td>1</td><td>Effluent MDL > C, Interim Monitor</td></c,></c,>		1	Effluent MDL > C, Interim Monitor
114 Endosulfan Sulfate	240	Ý	v	0.03		All ND MDL<=C, MDL=MEC	0.03	MEC <c, 5<="" go="" step="" td="" to=""><td>Ý</td><td></td><td>1</td><td>0.0000819</td><td>1</td><td>B<c, 7<br="" step="">B<c, 7<="" step="" td=""><td></td><td>1</td><td></td></c,></c,></td></c,>	Ý		1	0.0000819	1	B <c, 7<br="" step="">B<c, 7<="" step="" td=""><td></td><td>1</td><td></td></c,></c,>		1	
115 Endrin	0.0023	Ý	N	0.05	0.021	A AD ADEX-0, MDE-MED	0.021	MEC <c, 5<="" go="" step="" td="" to=""><td>Y</td><td>1</td><td>1</td><td>0.000036</td><td>1</td><td>B<c, 7<br="" step="">B<c, 7<="" step="" td=""><td></td><td>Y</td><td>MEC => C [0.0210 ug/l vs 0.0023 ug/l]</td></c,></c,></td></c,>	Y	1	1	0.000036	1	B <c, 7<br="" step="">B<c, 7<="" step="" td=""><td></td><td>Y</td><td>MEC => C [0.0210 ug/l vs 0.0023 ug/l]</td></c,></c,>		Y	MEC => C [0.0210 ug/l vs 0.0023 ug/l]
115 Endrin 116 Endrin Aldehvde	0.0023	Y	Y	0.01	0.021	AII ND MDL<=C. MDL=MEC	0.021		H	-	+	0.000036		B <c, 7<br="" step="">No detected value of B. Step 7</c,>		-	mico => o [0.0210 ug/1 vs 0.0023 ug/1]
				0.01	0.00			MEC <c, 5<="" go="" step="" td="" to=""><td>H .</td><td>-</td><td>+</td><td>0.0000/-7</td><td></td><td></td><td>-</td><td>N .</td><td>NEO 0 10 000</td></c,>	H .	-	+	0.0000/-7			-	N .	NEO 0 10 000
117 Heptachlor	0.00021	Y	N	1	0.26	MDL > C, Go to Step 5	0.26	Y	Y	+	+	0.000019		B <c, 7<="" step="" td=""><td></td><td>Y</td><td>MEC => C [0.260 ug/l vs 0.00021 ug/l]</td></c,>		Y	MEC => C [0.260 ug/l vs 0.00021 ug/l]
118 Heptachlor Epoxide	0.00011	Y	N	+	0.022	MDL > C, Go to Step 5	0.022	Y	Y	+	+	0.00002458		B <c, 7<="" step="" td=""><td>-</td><td>Y</td><td>MEC => C [0.022 ug/l vs 0.00011 ug/l]</td></c,>	-	Y	MEC => C [0.022 ug/l vs 0.00011 ug/l]
119-125 PCBs sum (303d listed)	0.00017	Y	Y	0.47		MDL > C, Go to Step 5					1	-		No detected value of B, Step 7			l
126 Toxaphene	0.0002	Y	Y	0.5		MDL > C, Go to Step 5						-		No detected value of B, Step 7		I	
Ammonia	1,500	Y	N	1	118,000	MDL > C, Go to Step 5	118,000	Y	Y	-	1	210		B <c, 7<="" step="" td=""><td></td><td>Y</td><td>MEC => C (120 mg/l vs 1.5 mg/l)</td></c,>		Y	MEC => C (120 mg/l vs 1.5 mg/l)
Tributyltin	0.01	Y	N		0.019		0.019	Y						No detected value of B, Step 7		Y	MEC => C [0.019 ug/l vs 0.010 ug/l]
Total PAHs	15	Y	Y	0.02		All ND MDL<=C, MDL=MEC	0.02	MEC <c, 5<="" go="" step="" td="" to=""><td>Y</td><td></td><td>1</td><td>0.26</td><td></td><td>B<c, 7<="" step="" td=""><td></td><td></td><td></td></c,></td></c,>	Y		1	0.26		B <c, 7<="" step="" td=""><td></td><td></td><td></td></c,>			
a. The most stringent of salt and		eria were sele	cted for this a									1	1	1	1	Ϋ́	1
b. Acronyms in the "Final Result"					due to the absend	ce of data, or because Minimum DL is	greater than water o	uality objective or CTR criteria	11		1	1			1		
	1	Uo: No criter				_			11		1	1			1	·····	
	1		nonitoring is re	aquired	1				11		1	1	1			· · · · · · · · · · · · · · · · · · ·	
	1	Parts and and the			1	1	I		L.	1	1	1	1	1	1	1	1

Beginning		
Deginning		
	Constituent name	
A	В	
1	Antimony	
2	Arsenic	
3	Beryllium	
4	Cadmium	
5a	Chromium (III)	
5b 6	Chromium (VI)	
7	Copper Lead	
8	Mercury (303d listed)	
9	Nickel (303d listed)	
10	Selenium	
10	Silver	
12	Thallium	
13	Zinc	
14	Cyanide	
15	Asbestos	
16	2,3,7,8-TCDD (303d listed) Dioxin TEQ (303d listed)	
16-TEQ	Dioxin TEQ (303d listed)	
17	Acrolein	
18	Acrylonitrile	
19	Benzene	
20	Bromoform	
21	Carbon Tetrachloride	
22	Chlorobenzene	
23	Chlorodibromomethane Chloroethane	
24		
25	2-Chloroethylvinyl Ether Chloroform	
20	Dichlorobromomethane	
28	1,1-Dichloroethane	
29	1,2-Dichloroethane	
30	1,1-Dichloroethylene	
31	1,2-Dichloropropane	
32	1,3-Dichloropropylene	
33	Ethylbenzene	
34	Methyl Bromide	
35	Methyl Chloride	
36	Methylene Chloride	
37	1,1,2,2-Tetrachloroethane	
38	Tetrachloroethylene	
39	Toluene	
40	1,2-Trans-Dichloroethylene	
41	1,1,1-Trichloroethane	
42	1,1,2-Trichloroethane	
43	Trichloroethylene Vinyl Chloride	
44	Chlorophenol	
45	2,4-Dichlorophenol	
40	2,4-Dimethylphenol	
48	2-Methyl-4,6-Dinitrophenol	
49	2,4-Dinitrophenol	
50	2-Nitrophenol	
51	4-Nitrophenol	
52	3-Methyl-4-Chlorophenol	
53	Pentachlorophenol	
54	Phenol	
55 56	2,4,6-Trichlorophenol	
56	Acenaphthene Acenephthylene	
58	Anthracene	
59	Benzidine	
60	Benzo(a)Anthracene	
61	Benzo(a)Pyrene	
62	Benzo(b)Fluoranthene	
63	Benzo(ghi)Perylene	
64	Benzo(k)Fluoranthene	
65	Bis(2-Chloroethoxy)Methane	
3		
66	Bis(2-Chloroethyl)Ether	
66 67	Bis(2-Chloroisopropyl)Ether	
66 67 68	Bis(2-Chloroisopropyl)Ether Bis(2-Ethylhexyl)Phthalate	
66 67 68 69	Bis(2-Chloroisopropyl)Ether Bis(2-Ethylhexyl)Phthalate 4-Bromophenyl Phenyl Ether	
66 67 68 69 70	Bis(2-Chloroisopropyl)Ether Bis(2-Ethylhexyl)Phthalate 4-Bromophenyl Phenyl Ether Butylbenzyl Phthalate	
66 67 68 69	Bis(2-Chloroisopropyl)Ether Bis(2-Ethylhexyl)Phthalate 4-Bromophenyl Phenyl Ether	

Beginning		
	0	
	Constituent name	
73	Chrysene	
74	Dibenzo(a,h)Anthracene	
75	1,2-Dichlorobenzene	
76 77	1,3-Dichlorobenzene 1.4-Dichlorobenzene	
78	3,3'-Dichlorobenzidine	
79	Diethyl Phthalate	
80	Dimethyl Phthalate	
81 82	Di-n-Butyl Phthalate 2.4-Dinitrotoluene	
83	2,6-Dinitrotoluene	
84	Di-n-Octyl Phthalate	
85	1,2-Diphenylhydrazine	
86 87	Fluoranthene Fluorene	
88	Hexachlorobenzene	
89	Hexachlorobutadiene	
90	Hexachlorocyclopentadiene	
91 92	Hexachloroethane	
	Indeno(1,2,3-cd) Pyrene	
93	Isophorone	
94	naphthalene	
95	Nitrobenzene	
96	N-Nitrosodimethylamine	
97	N-Nitrosodi-n-Propylamine	
98 99	N-Nitrosodiphenylamine	
100	Phenanthrene	
100	Pyrene 1,2,4-Trichlorobenzene	
101	Aldrin	
102	alpha-BHC	
103		
104	beta-BHC gamma-BHC	
105	delta-BHC	
108	Chlordane (303d listed)	
107		
108	4,4-DDT (303d listed)	
110	4,4-DDE 4,4-DDD	
111	Dieldrin (303d listed)	
112	alpha-Endosulfan	
112	beta-Endosulfan	
114	Endosulfan Sulfate	
115	Endrin	
116	Endrin Aldehyde	
117	Heptachlor	
118	Heptachlor Epoxide	
	PCBs sum (303d listed)	
126	Toxaphene	
	Ammonia	
	Tributyltin Tatal DAUs	
	Total PAHs a. The most stringent of salt and fi	
	 a. The most stringent of sait and fi b. Acronyms in the "Final Result" 	
	o. norodynio in the Tinai Result	
	1	

SFIA Mel Leong WQCP Sanitary Treatment Plant Table 6. Salinity Hardness

										itment Plai ity Hardne											
Sort 1				Hard	ness			Salinity (by		-		Salinity (by sa	linometer)		Salinity (t	ov SCT)			pН		I
2																					1
3 Test Material Matrix	Site Code Cruise #	Sample Date	Qual	Result	MDL	Unit	Qual	Result	MDL	Unit	Qual	Result	MDL Unit	Qual	Result	MDL	Unit	Qual	Result	MDL	Unit
187 ES_WATER WCD	BB15 1994-01	01/31/1994																			
188 ES_WATER WCD	BB15 1994-04	04/18/1994																			
189 ES_WATER WCD 190 ES_WATER WCD	BB15 1994-08 BB15 1995-02	08/15/1994 02/06/1995										15.1	1.0 0/00								
191 ES_WATER WCD	BB15 1995-02 BB15 1995-04	04/25/1995										16.2	2.0 0/00								
192 ES_WATER WCD	BB15 1995-08	08/15/1995										23.8	2.0 0/00								
193 ES_WATER WCD	BB15 1996-02	02/05/1996										22.3	2.0 0/00								
194 ES_WATER WCD 195 ES_WATER WCD	BB15 1996-04 BB15 1996-07	04/30/1996 07/29/1996										21.1 27.1	2.0 o/oo 2.0 o/oo								
196 ES_WATER WCD	BB15 1997-01	01/21/1997						12.9		0 0/00											
197 ES_WATER WCD	BB15 1997-04	04/16/1997						24.1	2.0	0 0/00			0.0								
198 ES_WATER WCD 199 ES WATER WCD	BB15 1997-07 BB15 1998-02	07/28/1997 01/27/1998										30.0 19.2	2.0 o/oo 2.0 o/oo								
200 ES_WATER WCD	BB15 1998-04	04/20/1998										17.7	0/00								
201 ES_WATER WCD	BB15 1998-07	07/20/1998										22.1	2.0 0/00								
202 ES_WATER WCD 203 ES WATER WCD	BB15 1999-02 BB15 1999-04	02/01/1999 04/12/1999										24.0 21.0	2.0 psu 2.0 psu								
204 ES_WATER WCD	BB15 1999-07	07/13/1999										27.9	2.0 psu								
205 ES_WATER WCD	BB15 2000-02	02/01/2000										26.8	2.0 psu								
206 ES_WATER WCD 207 ES_WATER WCD	BB15 2000-07 BB15 2001-02	07/11/2000 02/06/2001										28.1 28.6	2.0 psu 2.0 psu								
208 ES WATER WCD	BB15 2001-02 BB15 2001-08	07/31/2001										30.4	2.0 psu 2.0 psu								
386 ES_WATER WCT	BB15 1994-01	01/31/1994													28.2		0.0 0/00		7.7	0.1 pl	
387 ES_WATER WCT 388 ES_WATER WCT	BB15 1994-04 BB15 1994-08	04/18/1994 08/15/1994													26.7 31.0		0.0 0/00 1.0 0/00		8.1 8.0	0.1 pl 0.1 pl	
389 ES_WATER WCT	BB15 1995-02	02/06/1995													16.0		0/00		7.6	0.1 pl	
390 ES_WATER WCT	BB15 1995-04	04/25/1995													16.8		0/00		8.1	0.1 pl	н
391 ES_WATER WCT	BB15 1995-08	08/15/1995 02/05/1996													24.2		0/00		7.8	0.1 pl	
392 ES_WATER WCT 393 ES_WATER WCT	BB15 1996-02 BB15 1996-04	02/05/1996 04/30/1996													18.0 18.0		00/00 0.1		7.9 8.0	0.0 pl 0.0 pl	
394 ES_WATER WCT	BB15 1996-07	07/29/1996													21.0		0/00		8.0	0.0 pl	
395 ES_WATER WCT	BB15 1997-01	01/21/1997													12.2		0/00		7.8	0.0 pl	
396 ES_WATER WCT 397 ES_WATER WCT	BB15 1997-04 BB15 1997-07	04/16/1997 07/28/1997													28.9		0/00		8.0 7.8	0.0 pl 0.0 pl	
398 ES_WATER WCT	BB15 1998-02														19.0		0/00		7.8	0.0 pl	
399 ES_WATER WCT	BB15 1998-04	04/20/1998													16.8		0/00		8.3	0.0 pl	
400 ES_WATER WCT 401 ES_WATER WCT	BB15 1998-07 BB15 1999-02	07/20/1998 02/01/1999													22.6 28.8		0/00 0/00		8.0 7.8	0.0 pl pl	
402 ES_WATER WCT	BB15 1999-04	04/12/1999													20.0		0/00		8.4	pl	
403 ES_WATER WCT	BB15 1999-07	07/13/1999													28.0		0/00		8.0	pl	
404 ES_WATER WCT 405 ES_WATER WCT	BB15 2000-02 BB15 2000-07	02/01/2000 07/11/2000													26.0 28.3).1 o/oo).1 o/oo		7.8 7.9	0.0 pl 0.0 pl	
406 ES_WATER WCT	BB15 2001-02	02/06/2001													28.3).2 0/00		8.0	0.0 pl	
407 ES_WATER WCT	BB15 2001-08	07/31/2001													30.0		0.2 0/00		7.9	0.0 pl	
27 ES_WATER WCD 28 ES_WATER WCD	BA40 1993-03 BA40 1993-05	03/02/1993 05/24/1993										18.0 24.2	0.0 o/oo 0.0 o/oo								
29 ES_WATER_WCD	BA40 1993-05 BA40 1993-09	09/13/1993										24.2	0.0 0/00								
30 ES_WATER WCD	BA40 1994-01	02/02/1994																			
31 ES_WATER WCD 32 ES_WATER WCD	BA40 1994-04 BA40 1994-08	04/18/1994 08/16/1994																			
33 ES_WATER WCD	BA40 1995-02	02/07/1995										16.2	1.0 0/00								
34 ES_WATER WCD	BA40 1995-04	04/24/1995										15.8	2.0 o/oo								
35 ES_WATER WCD	BA40 1995-08	08/15/1995										23.8	2.0 0/00								
36 ES_WATER WCD 37 ES_WATER WCD	BA40 1996-02 BA40 1996-04	02/06/1996 05/02/1996										20.6 19.8	2.0 o/oo 2.0 o/oo								
38 ES_WATER WCD	BA40 1996-07	07/29/1996										26.8	2.0 0/00								
39 ES_WATER WCD	BA40 1997-01	01/22/1997						12.1		0 0/00											
40 ES_WATER WCD 41 ES_WATER WCD	BA40 1997-04 BA40 1997-07	04/16/1997 07/29/1997						22.2	2.0	0 0/00		29.7	2.0 0/00					1			
42 ES_WATER WCD	BA40 1998-02	01/27/1998										19.2	2.0 o/oo					1			
43 ES_WATER WCD	BA40 1998-04 BA40 1998-07	04/22/1998										16.9 20.5	0/00					1			
44 ES_WATER WCD 45 ES_WATER WCD	BA40 1998-07 BA40 1999-02	07/20/1998 02/01/1999										20.5	2.0 o/oo 2.0 psu					1			
46 ES_WATER WCD	BA40 1999-04	04/12/1999										19.4	2.0 psu								
47 ES_WATER WCD	BA40 1999-07											27.6	2.0 psu								
48 ES_WATER WCD 49 ES_WATER WCD	BA40 2000-02 BA40 2000-07	02/01/2000 07/11/2000										26.6 27.3	2.0 psu 2.0 psu								
50 ES_WATER WCD	BA40 2001-02											28.5	2.0 psu 2.0 psu					1			
51 ES_WATER WCD	BA40 2001-08	07/31/2001										30.1	2.0 psu								
98 ES_WATER WCT	BA40 1993-03 BA40 1993-05	03/02/1993													17.0		0/00 0/00	1	8.2	0.1 pl 0.1 pl	
99 ES_WATER WCT 100 ES WATER WCT	BA40 1993-05 BA40 1993-09	05/24/1993 09/13/1993													23.5 25.5		0/00 0/00	1	7.9 7.8	0.1 pi 0.1 pl	
101 ES_WATER WCT	BA40 1994-01	02/02/1994													27.6		0.0 0/00	1	7.8	0.1 pl	н
102 ES_WATER WCT	BA40 1994-04 BA40 1994-08														26.4 29.9		0.0 0/00	1	7.7 8.1	0.1 pl	
103 ES_WATER WCT 104 ES WATER WCT		08/16/1994 02/07/1995													29.9 17.0	1	00/00 0.1	1	8.1 7.7	0.1 pl 0.1 pl	
105 ES_WATER WCT	BA40 1995-04	04/24/1995													16.0		0/00	1	8.0	0.1 pl	н
106 ES_WATER WCT	BA40 1995-08	08/15/1995													24.1		0/00	1	7.9	0.1 pl	
107 ES_WATER WCT 108 ES_WATER WCT		02/06/1996 05/02/1996													20.1 16.1	1	00/00 0.1	1	7.8 7.8	0.0 pl 0.0 pl	
to be_initiate wor		50,02,1000												i.	10.1		0,00	1	7.0	0.0 pi	

SFIA Mel Leong WQCP Sanitary Treatment Plant

				Table 6. Salinity Hardness				
109 ES_WATER WCT	BA40	1996-07	07/29/1996	Table 0. Gainity Hardness	23.0	0/00	7.9	0.0 pH
110 ES_WATER WCT	BA40	1997-01	01/22/1997		11.4	0/00	7.8	0.0 pH
111 ES_WATER WCT	BA40	1997-04	04/16/1997				8.2	0.0 pH
112 ES_WATER WCT	BA40	1997-07	07/29/1997		29.1	0/00	7.7	0.0 pH
113 ES_WATER WCT	BA40	1998-02	01/27/1998		19.0	0/00	7.7	0.0 pH
114 ES_WATER WCT	BA40	1998-04	04/22/1998		17.3	0/00	8.4	0.0 pH
115 ES_WATER WCT	BA40	1998-07	07/20/1998		20.7	0/00	8.0	0.0 pH
116 ES_WATER WCT	BA40	1999-02	02/01/1999		25.2	0/00	7.8	pН
117 ES_WATER WCT	BA40	1999-04	04/12/1999		19.3	0/00	8.3	pН
118 ES_WATER WCT	BA40	1999-07	07/13/1999		27.7	0/00	8.0	pН
119 ES_WATER WCT	BA40	2000-02	02/01/2000		25.9	0.1 o/oo	7.8	0.0 pH
120 ES_WATER WCT	BA40	2000-07	07/11/2000		27.6	0.1 o/oo	7.8	0.0 pH
121 ES_WATER WCT	BA40	2001-02	02/06/2001		28.3	0.2 o/oo	8.2	0.0 pH
122 ES_WATER WCT	BA40	2001-08	07/31/2001		29.8	0.2 o/oo	8.0	0.0 pH

SFIA Mel Leong WQCP Sanitary Treatment Plant Table 8. Dioxin Data

sort Dioxin Data from San Francisco International Airport - Municipal Wastewater Treatment Plant

Permit Title	Analyte	Sampled Date	Qualifier	Result, pg/L	Unit in pg/L	Reporting Limit / ML	MDL	CTR No.
S.F. Airport, Water Quality Control Plant	2,3,7,8-TCDD	9/27/2002	ND	2.64	pg/L	2.64		16-01
5 S.F. Airport, Water Quality Control Plant	2,3,7,8-TCDD	2/28/2003	ND	1.77	pg/L	1.77		16-01
5 S.F. Airport, Water Quality Control Plant	2,3,7,8-TCDD	7/25/2003	ND	1.72	pg/L	1.72		16-01
S.F. Airport, Water Quality Control Plant	2,3,7,8-TCDD	3/30/2004	ND	3.9	pg/L	3.9		16-01
S.F. Airport, Water Quality Control Plant	2,3,7,8-TCDD	8/24/2004	ND	1.32	pg/L	2.24		16-01
S.F. Airport, Water Quality Control Plant	2,3,7,8-TCDD	3/22/2005	ND	0.543	pg/L	2.81		16-01
S.F. Airport, Water Quality Control Plant	2,3,7,8-TCDD	9/19/2005	ND	10	pg/L	10		16-01
S.F. Airport, Water Quality Control Plant	2,3,7,8-TCDD	3/13/2006	ND	0.975	pg/L	0.975		16-01
S.F. Airport, Water Quality Control Plant	1,2,3,7,8-PeCDD	9/27/2002	ND	3.32	pg/L	3.32		16-02
S.F. Airport, Water Quality Control Plant	1,2,3,7,8-PeCDD	2/28/2003	ND	2.9	pg/L	2.9		16-02
S.F. Airport, Water Quality Control Plant	1,2,3,7,8-PeCDD	7/25/2003	ND	3.34	pg/L	3.34		16-02
S.F. Airport, Water Quality Control Plant	1,2,3,7,8-PeCDD	3/30/2004	ND	11	pg/L	11.0		16-02
S.F. Airport, Water Quality Control Plant	1,2,3,7,8-PeCDD	8/24/2004	ND	1.97	pg/L	4.10		16-02
S.F. Airport, Water Quality Control Plant	1,2,3,7,8-PeCDD	3/22/2005	ND	0.771	pg/L	2.13		16-02
S.F. Airport, Water Quality Control Plant	1,2,3,7,8-PeCDD	9/19/2005	ND	50	pg/L	50		16-02
S.F. Airport, Water Quality Control Plant	1,2,3,7,8-PeCDD	3/13/2006	ND	0.844	pg/L	0.844		16-02
S.F. Airport, Water Quality Control Plant	1,2,3,4,7,8-HxCDD	9/27/2002	ND	4.43	pg/L	4.43		16-03
S.F. Airport, Water Quality Control Plant	1,2,3,4,7,8-HxCDD	2/28/2003	ND	3.67	pg/L	3.67		16-03
S.F. Airport, Water Quality Control Plant	1,2,3,4,7,8-HxCDD	7/25/2003	ND	4.28	pg/L	4.28		16-03
S.F. Airport, Water Quality Control Plant	1,2,3,4,7,8-HxCDD	3/30/2004	ND	11	pg/L	11.0		16-03
S.F. Airport, Water Quality Control Plant	1,2,3,4,7,8-HxCDD	8/24/2004	ND	2.86	pg/L	5.19		16-03
5 S.F. Airport, Water Quality Control Plant	1,2,3,4,7,8-HxCDD	3/22/2005	ND	0.845	pg/L	2.89		16-03
5 S.F. Airport, Water Quality Control Plant	1,2,3,4,7,8-HxCDD	9/19/2005	ND	50	pg/L	50		16-03
S.F. Airport, Water Quality Control Plant	1,2,3,4,7,8-HxCDD	3/13/2006	ND	0.704	pg/L pg/L	0.704		16-03
3 S.F. Airport, Water Quality Control Plant	1,2,3,6,7,8-HxCDD	9/27/2002	ND	4.97	pg/L pg/L	4.97		16-04
S.F. Airport, Water Quality Control Plant	1,2,3,6,7,8-HxCDD	2/28/2003	ND	4.97		4.97		16-04
S.F. Airport, Water Quality Control Plant	1,2,3,6,7,8-HxCDD	7/25/2003	ND	4.62	pg/L pg/L	4.07		16-04
S.F. Airport, Water Quality Control Plant	1,2,3,6,7,8-HxCDD	3/30/2004	ND	10		10.0		16-04
2 S.F. Airport, Water Quality Control Plant		3/30/2004 8/24/2004	ND	2.82	pg/L	5.51		16-04
	1,2,3,6,7,8-HxCDD				pg/L			
S.F. Airport, Water Quality Control Plant	1,2,3,6,7,8-HxCDD	3/22/2005	ND	1.05	pg/L	3.6		16-04
S.F. Airport, Water Quality Control Plant	1,2,3,6,7,8-HxCDD	9/19/2005	ND	50	pg/L	50		16-04
S.F. Airport, Water Quality Control Plant	1,2,3,6,7,8-HxCDD	3/13/2006	ND	0.758	pg/L	0.758		16-04
5 S.F. Airport, Water Quality Control Plant	1,2,3,7,8,9-HxCDD	9/27/2002	ND	4.62	pg/L	4.62		16-05
S.F. Airport, Water Quality Control Plant	1,2,3,7,8,9-HxCDD	2/28/2003	ND	3.28	pg/L	3.28		16-05
8 S.F. Airport, Water Quality Control Plant	1,2,3,7,8,9-HxCDD	7/25/2003	ND	4.15	pg/L	4.15		16-05
S.F. Airport, Water Quality Control Plant	1,2,3,7,8,9-HxCDD	3/30/2004	ND	10	pg/L	10.0		16-05
S.F. Airport, Water Quality Control Plant	1,2,3,7,8,9-HxCDD	8/24/2004	ND	2.68	pg/L	5.19		16-05
S.F. Airport, Water Quality Control Plant	1,2,3,7,8,9-HxCDD	3/22/2005	ND	0.91	pg/L	3.02		16-05
S.F. Airport, Water Quality Control Plant	1,2,3,7,8,9-HxCDD	9/19/2005	ND	50	pg/L	50		16-05
S.F. Airport, Water Quality Control Plant	1,2,3,7,8,9-HxCDD	3/13/2006	ND	0.804	pg/L	0.804		16-05
S.F. Airport, Water Quality Control Plant	1,2,3,4,6,7,8-HpCDD	9/27/2002	ND	5	pg/L	5.00		16-06
5 S.F. Airport, Water Quality Control Plant	1,2,3,4,6,7,8-HpCDD	2/28/2003	ND	3.14	pg/L	3.14		16-06
5 S.F. Airport, Water Quality Control Plant	1,2,3,4,6,7,8-HpCDD	7/25/2003	ND	3.85	pg/L	3.85		16-06
S.F. Airport, Water Quality Control Plant	1,2,3,4,6,7,8-HpCDD	3/30/2004	ND	11	pg/L	11.0		16-06
S.F. Airport, Water Quality Control Plant	1,2,3,4,6,7,8-HpCDD	8/24/2004	ND	2.4	pg/L	5.98		16-06
9 S.F. Airport, Water Quality Control Plant	1,2,3,4,6,7,8-HpCDD	3/22/2005	ND	1.18	pg/L	3		16-06
S.F. Airport, Water Quality Control Plant	1,2,3,4,6,7,8-HpCDD	9/19/2005	ND	50	pg/L	50		16-06
S.F. Airport, Water Quality Control Plant	1,2,3,4,6,7,8-HpCDD	3/13/2006	ND	0.919	pg/L	0.613		16-06
2 S.F. Airport, Water Quality Control Plant	OCDD	9/27/2002	ND	6.26	pg/L	6.26		16-07
S.F. Airport, Water Quality Control Plant	OCDD	2/28/2003	ND	5.62	pg/L	5.62		16-07
S.F. Airport, Water Quality Control Plant	OCDD	7/25/2003	ND	4.42	pg/L	4.42		16-07
S.F. Airport, Water Quality Control Plant	OCDD	3/30/2004	ND	13	pg/L	13.0		16-07
S.F. Airport, Water Quality Control Plant	OCDD	8/24/2004	ND	4.89	pg/L	9.38		16-07
S.F. Airport, Water Quality Control Plant	OCDD	3/22/2005	ND	2.26	pg/L	5.58		16-07
S.F. Airport, Water Quality Control Plant	OCDD	9/19/2005	ND	100	pg/L	100		16-07
S.F. Airport, Water Quality Control Plant	OCDD	3/13/2006	ND	2.49	pg/L	1.07		16-07
S.F. Airport, Water Quality Control Plant	2,3,7,8-TCDF	9/27/2002	ND	1.78	pg/L pg/L	1.78		16-08
S.F. Airport, Water Quality Control Plant	2,3,7,8-TCDF 2,3,7,8-TCDF	2/28/2003	ND	1.24	pg/L pg/L	1.78		16-08
2 S.F. Airport, Water Quality Control Plant	2,3,7,8-TCDF 2,3,7,8-TCDF	7/25/2003	ND	1.24	pg/L pg/L	1.24		16-08

SFIA Mel Leong WQCP Sanitary Treatment Plant Table 8. Dioxin Data

63 S.F. Airport, Water Quality Control Plant	2,3,7,8-TCDF	3/30/2004	ND	4	pg/L	4.0	16-08
64 S.F. Airport, Water Quality Control Plant	2,3,7,8-TCDF	8/24/2004	ND	1.01	pg/L	1.40	16-08
65 S.F. Airport, Water Quality Control Plant	2,3,7,8-TCDF	3/22/2005	ND	0.449	pg/L	2.16	16-08
66 S.F. Airport, Water Quality Control Plant	2,3,7,8-TCDF	9/19/2005	ND	10	pg/L	10	16-08
67 S.F. Airport, Water Quality Control Plant	2,3,7,8-TCDF	3/13/2006	ND	0.675	pg/L	0.675	16-08
68 S.F. Airport, Water Quality Control Plant	1,2,3,7,8-PeCDF	9/27/2002	ND	3.19	pg/L	3.19	16-09
69 S.F. Airport, Water Quality Control Plant	1,2,3,7,8-PeCDF	2/28/2003	ND	3.15	pg/L	3.15	16-09
70 S.F. Airport, Water Quality Control Plant	1,2,3,7,8-PeCDF	7/25/2003	ND	3.7	pg/L	3.70	16-09
71 S.F. Airport, Water Quality Control Plant	1,2,3,7,8-PeCDF	3/30/2004	ND	6.5	pg/L	6.5	16-09
72 S.F. Airport, Water Quality Control Plant	1,2,3,7,8-PeCDF	8/24/2004	ND	1.8	pg/L	4.65	16-09
73 S.F. Airport, Water Quality Control Plant	1,2,3,7,8-PeCDF	3/22/2005	ND	1.05	pg/L	2.11	16-09
74 S.F. Airport, Water Quality Control Plant	1,2,3,7,8-PeCDF	9/19/2005	ND	50	pg/L	50	16-09
75 S.F. Airport, Water Quality Control Plant	1,2,3,7,8-PeCDF	3/13/2006	ND	0.95	pg/L	0.95	16-09
76 S.F. Airport, Water Quality Control Plant	2,3,4,7,8-PeCDF	9/27/2002	ND	2.88	pg/L	2.88	16-10
77 S.F. Airport, Water Quality Control Plant	2,3,4,7,8-PeCDF	2/28/2003	ND	2.97	pg/L	2.97	16-10
78 S.F. Airport, Water Quality Control Plant	2,3,4,7,8-PeCDF	7/25/2003	ND	3.28	pg/L	3.28	16-10
79 S.F. Airport, Water Quality Control Plant	2,3,4,7,8-PeCDF	3/30/2004	ND	7.9	pg/L	7.9	16-10
80 S.F. Airport, Water Quality Control Plant	2,3,4,7,8-PeCDF	8/24/2004	ND	1.77	pg/L	4.14	16-10
81 S.F. Airport, Water Quality Control Plant	2,3,4,7,8-PeCDF	3/22/2005	ND	1.08	pg/L	2	16-10
82 S.F. Airport, Water Quality Control Plant	2,3,4,7,8-PeCDF	9/19/2005	ND	50	pg/L	50	16-10
83 S.F. Airport, Water Quality Control Plant	2,3,4,7,8-PeCDF	3/13/2006	ND	0.892	pg/L	0.892	16-10
84 S.F. Airport, Water Quality Control Plant	1,2,3,4,7,8-HxCDF	9/27/2002	ND	1.22	pg/L	1.22	16-11
85 S.F. Airport, Water Quality Control Plant	1,2,3,4,7,8-HxCDF	2/28/2003	ND	0.871	pg/L	0.871	16-11
86 S.F. Airport, Water Quality Control Plant 87 S.F. Airport, Water Quality Control Plant	1,2,3,4,7,8-HxCDF 1,2,3,4,7,8-HxCDF	7/25/2003 3/30/2004	ND ND	0.918 11	pg/L	0.918 11.0	16-11 16-11
		8/24/2004	ND	1	pg/L	1.57	16-11
88 S.F. Airport, Water Quality Control Plant 89 S.F. Airport, Water Quality Control Plant	1,2,3,4,7,8-HxCDF		ND	0.545	pg/L	1.01	
90 S.F. Airport, Water Quality Control Plant	1,2,3,4,7,8-HxCDF 1,2,3,4,7,8-HxCDF	3/22/2005 9/19/2005	ND	50	pg/L pg/L	50	16-11 16-11
91 S.F. Airport, Water Quality Control Plant	1,2,3,4,7,8-HxCDF	3/13/2005	ND	0.567	pg/L pg/L	0.567	16-11
92 S.F. Airport, Water Quality Control Plant	1,2,3,6,7,8-HxCDF	9/27/2002	ND	1.51	pg/L pg/L	1.51	16-12
93 S.F. Airport, Water Quality Control Plant	1,2,3,6,7,8-HxCDF	2/28/2003	ND	1.08	pg/L pg/L	1.08	16-12
94 S.F. Airport, Water Quality Control Plant	1,2,3,6,7,8-HxCDF	7/25/2003	ND	1.09	pg/L	1.09	16-12
95 S.F. Airport, Water Quality Control Plant	1,2,3,6,7,8-HxCDF	3/30/2004	ND	9.4	pg/L pg/L	9.4	16-12
96 S.F. Airport, Water Quality Control Plant	1,2,3,6,7,8-HxCDF	8/24/2004	ND	1.01	pg/L	2.13	16-12
97 S.F. Airport, Water Quality Control Plant	1,2,3,6,7,8-HxCDF	3/22/2005	ND	0.355	pg/L	0.94	16-12
98 S.F. Airport, Water Quality Control Plant	1,2,3,6,7,8-HxCDF	9/19/2005	ND	50	pg/L	50	16-12
99 S.F. Airport, Water Quality Control Plant	1,2,3,6,7,8-HxCDF	3/13/2006	ND	0.596	pg/L	0.596	16-12
100 S.F. Airport, Water Quality Control Plant	2,3,4,6,7,8-HxCDF	9/27/2002	ND	1.46	pg/L	1.46	16-13
101 S.F. Airport, Water Quality Control Plant	2,3,4,6,7,8-HxCDF	2/28/2003	ND	1.1	pg/L	1.1	16-13
102 S.F. Airport, Water Quality Control Plant	2,3,4,6,7,8-HxCDF	7/25/2003	ND	1.29	pg/L	1.29	16-13
103 S.F. Airport, Water Quality Control Plant	2,3,4,6,7,8-HxCDF	3/30/2004	ND	6.9	pg/L	6.9	16-13
104 S.F. Airport, Water Quality Control Plant	2,3,4,6,7,8-HxCDF	8/24/2004	ND	1.01	pg/L	2.04	16-13
105 S.F. Airport, Water Quality Control Plant	2,3,4,6,7,8-HxCDF	3/22/2005	ND	0.37	pg/L	0.884	16-13
106 S.F. Airport, Water Quality Control Plant	2,3,4,6,7,8-HxCDF	9/19/2005	ND	50	pg/L	50	16-13
107 S.F. Airport, Water Quality Control Plant	2,3,4,6,7,8-HxCDF	3/13/2006	ND	0.58	pg/L	0.58	16-13
108 S.F. Airport, Water Quality Control Plant	1,2,3,7,8,9-HxCDF	9/27/2002	ND	1.87	pg/L	1.87	16-14
109 S.F. Airport, Water Quality Control Plant	1,2,3,7,8,9-HxCDF	2/28/2003	ND	1.35	pg/L	1.35	16-14
110 S.F. Airport, Water Quality Control Plant	1,2,3,7,8,9-HxCDF	7/25/2003	ND	1.55	pg/L	1.55	16-14
111 S.F. Airport, Water Quality Control Plant	1,2,3,7,8,9-HxCDF	3/30/2004	ND	6.4	pg/L	6.4	16-14
112 S.F. Airport, Water Quality Control Plant	1,2,3,7,8,9-HxCDF	8/24/2004	ND	1.06	pg/L	2.98	16-14
113 S.F. Airport, Water Quality Control Plant	1,2,3,7,8,9-HxCDF	3/22/2005	ND	0.476	pg/L	1.21	16-14
114 S.F. Airport, Water Quality Control Plant	1,2,3,7,8,9-HxCDF	9/19/2005	ND	50	pg/L	50	16-14
115 S.F. Airport, Water Quality Control Plant	1,2,3,7,8,9-HxCDF	3/13/2006	ND	0.597	pg/L	0.597	16-14
116 S.F. Airport, Water Quality Control Plant	1,2,3,4,6,7,8-HpCDF	9/27/2002	ND	2.73	pg/L	2.73	16-15
117 S.F. Airport, Water Quality Control Plant	1,2,3,4,6,7,8-HpCDF	2/28/2003	ND	1.32	pg/L	1.32	16-15
118 S.F. Airport, Water Quality Control Plant	1,2,3,4,6,7,8-HpCDF	7/25/2003	ND	1.78	pg/L	1.78	16-15
119 S.F. Airport, Water Quality Control Plant	1,2,3,4,6,7,8-HpCDF	3/30/2004	ND	5.1	pg/L	5.1	16-15
120 S.F. Airport, Water Quality Control Plant	1,2,3,4,6,7,8-HpCDF	8/24/2004	ND	1.03	pg/L	4.14	16-15
121 S.F. Airport, Water Quality Control Plant	1,2,3,4,6,7,8-HpCDF	3/22/2005	ND	0.516	pg/L	1.56	16-15
122 S.F. Airport, Water Quality Control Plant	1,2,3,4,6,7,8-HpCDF	9/19/2005	ND	50	pg/L	50	16-15
123 S.F. Airport, Water Quality Control Plant	1,2,3,4,6,7,8-HpCDF	3/13/2006	ND	0.811	pg/L	0.811	16-15
124 S.F. Airport, Water Quality Control Plant	1,2,3,4,7,8,9-HpCDF	9/27/2002	ND	3.64	pg/L	3.64	16-16
125 S.F. Airport, Water Quality Control Plant	1,2,3,4,7,8,9-HpCDF	2/28/2003	ND	1.65	pg/L	1.65	16-16
126 S.F. Airport, Water Quality Control Plant	1,2,3,4,7,8,9-HpCDF	7/25/2003	ND	2.52	pg/L	2.52	16-16

SFIA Mel Leong WQCP Sanitary Treatment Plant Table 8. Dioxin Data

127 S.F. Airport, Water Quality Control Plant	1,2,3,4,7,8,9-HpCDF	3/30/2004	ND	7.1	pg/L	7.1	16-16
128 S.F. Airport, Water Quality Control Plant	1,2,3,4,7,8,9-HpCDF	8/24/2004	ND	1.25	pg/L	5.52	16-16
129 S.F. Airport, Water Quality Control Plant	1,2,3,4,7,8,9-HpCDF	3/22/2005	ND	0.654	pg/L	2.03	16-16
130 S.F. Airport, Water Quality Control Plant	1,2,3,4,7,8,9-HpCDF	9/19/2005	ND	50	pg/L	50	16-16
131 S.F. Airport, Water Quality Control Plant	1,2,3,4,7,8,9-HpCDF	3/13/2006	ND	0.912	pg/L	0.912	16-16
132 S.F. Airport, Water Quality Control Plant	OCDF	9/27/2002	ND	9.18	pg/L	9.18	16-17
133 S.F. Airport, Water Quality Control Plant	OCDF	2/28/2003	ND	5.01	pg/L	5.01	16-17
134 S.F. Airport, Water Quality Control Plant	OCDF	7/25/2003	ND	5.04	pg/L	5.04	16-17
135 S.F. Airport, Water Quality Control Plant	OCDF	3/30/2004	ND	14	pg/L	14.0	16-17
136 S.F. Airport, Water Quality Control Plant	OCDF	8/24/2004	ND	3.97	pg/L	9.25	16-17
137 S.F. Airport, Water Quality Control Plant	OCDF	3/22/2005	ND	1.22	pg/L	3.5	16-17
138 S.F. Airport, Water Quality Control Plant	OCDF	9/19/2005	ND	100	pg/L	100	16-17
139 S.F. Airport, Water Quality Control Plant	OCDF	3/13/2006	ND	1.09	pg/L	1.09	16-17
140 S.F. Airport, Water Quality Control Plant	TCDD-TEQ	9/27/2002	ND	1.22	pg/L	1.22	16-TEQ
141 S.F. Airport, Water Quality Control Plant	TCDD-TEQ	2/28/2003	ND	0.871	pg/L	0.871	16-TEQ
142 S.F. Airport, Water Quality Control Plant	TCDD-TEQ	7/25/2003	ND	0.918	pg/L	0.918	16-TEQ
143 S.F. Airport, Water Quality Control Plant	TCDD-TEQ	3/30/2004	ND	3.9	pg/L	3.9	16-TEQ
144 S.F. Airport, Water Quality Control Plant	TCDD-TEQ	8/24/2004	ND	1	pg/L	1	16-TEQ
145 S.F. Airport, Water Quality Control Plant	TCDD-TEQ	3/22/2005	ND	0.355	pg/L	0.355	16-TEQ
146 S.F. Airport, Water Quality Control Plant	TCDD-TEQ	9/19/2005	ND	10	pg/L	10	16-TEQ
147 S.F. Airport, Water Quality Control Plant	TCDD-TEQ	3/13/2006	ND	0.567	pg/L	0.567	16-TEQ

PermitTitle	Pollutant	Table 9. Data	RAHS	Value	Unit M	íL м	DL RDL	CTR	Comment
S.F. Airport, Water Quality Control Plant	Acenaphthene	9/27/02	ND	2.3	ug/l	4.8	2.3		3520C/831
S.F. Airport, Water Quality Control Plant	Acenaphthene	2/28/03	ND	2.3	ug/l	4.7	2.3	56	3520C/831
5 S.F. Airport, Water Quality Control Plant	Acenaphthene	7/25/03	ND	2.4	ug/l	5	2.4	56	3520C/831
S.F. Airport, Water Quality Control Plant	Acenaphthene	3/30/04	ND	0.52	ug/l	0.52	0.11	56	3520C/831
S.F. Airport, Water Quality Control Plant	Acenaphthene	8/24/04	ND	0.11	ug/l	0.52	0.11	56	3520C/831
S.F. Airport, Water Quality Control Plant	Acenaphthene	3/22/05	ND	0.11	ug/l	0.52	0.11	56	3520C/831
S.F. Airport, Water Quality Control Plant	Acenaphthene	9/19/05	ND	0.13	ug/l	1	0.13	56	3520C/831
S.F. Airport, Water Quality Control Plant	Acenaphthene	3/13/06	ND	0.13	ug/l	1	0.13	56	3520C/831
S.F. Airport, Water Quality Control Plant	Acenaphthylene	9/27/02	ND	2.4	ug/l	4.8	2.4	57	3520C/831
S.F. Airport, Water Quality Control Plant	Acenaphthylene	2/28/03	ND	2.4	ug/l	4.7	2.4	57	3520C/831
S.F. Airport, Water Quality Control Plant	Acenaphthylene	7/25/03	ND	2.6	ug/l	5	2.6	57	3520C/831
S.F. Airport, Water Quality Control Plant	Acenaphthylene	3/30/04	ND	0.39	ug/l	0.39	0.07	57	3520C/831
S.F. Airport, Water Quality Control Plant	Acenaphthylene	8/24/04	ND	0.07	ug/l	0.39	0.07	57	3520C/831
S.F. Airport, Water Quality Control Plant	Acenaphthylene	3/22/05	ND	0.07	ug/l	0.39	0.07	57	3520C/831
S.F. Airport, Water Quality Control Plant S.F. Airport, Water Quality Control Plant	Acenaphthylene Acenaphthylene	9/19/05 3/13/06	ND ND	0.4 0.4	ug/l ug/l	1	0.4 0.4	57 57	3520C/831 3520C/831
bir million, maer Quanty Condorrhan	. iconapitaly iono	5/15/00	112	0.1	ug/1		0.1		35200,051
S.F. Airport, Water Quality Control Plant	Anthracene	9/27/02	ND	2.3	ug/l	4.8	2.3	58	3520C/831
S.F. Airport, Water Quality Control Plant	Anthracene	2/28/03	ND	2.3	ug/l	4.7	2.3	58	3520C/83
S.F. Airport, Water Quality Control Plant	Anthracene	7/25/03	ND	2.4	ug/l	5	2.4	58	3520C/831
S.F. Airport, Water Quality Control Plant	Anthracene	3/30/04	ND	0.52	ug/l	0.52	0.01	58	3520C/831
S.F. Airport, Water Quality Control Plant	Anthracene	8/24/04	ND	0.01	ug/l	0.02	0.01	58	3520C/831
S.F. Airport, Water Quality Control Plant	Anthracene	3/22/05	ND	0.01	ug/l	0.02	0.01	58	3520C/831
5 S.F. Airport, Water Quality Control Plant V S.F. Airport, Water Quality Control Plant	Anthracene Anthracene	9/19/05 3/13/06	ND ND	0.0083 0.0083	ug/l ug/l	0.05 0.05	0.0083 0.0083	58 58	3520C/831 3520C/831
2		5/15/00		0.0000	u _E /1	0.00	5.0003	20	20200/031
S.F. Airport, Water Quality Control Plant	Benzo(a)Anthracene or 1,2-Benzanthracene	9/27/02	ND	1.2	ug/l	4.8	1.2	60	3520C/831
S.F. Airport, Water Quality Control Plant	Benzo(a)Anthracene or 1,2-Benzanthracene	2/28/03	ND	4.7	ug/l	4.7	1.2	60	3520C/831
S.F. Airport, Water Quality Control Plant	Benzo(a)Anthracene or 1,2-Benzanthracene	7/25/03	ND	1.3	ug/l	5	1.3	60 60	3520C/83
S.F. Airport, Water Quality Control Plant	Benzo(a)Anthracene or 1,2-Benzanthracene	3/30/04	ND	0.1	ug/l	0.1	0.02	60 60	3520C/83
S.F. Airport, Water Quality Control Plant S.F. Airport, Water Quality Control Plant	Benzo(a)Anthracene or 1,2-Benzanthracene Benzo(a)Anthracene or 1,2-Benzanthracene	8/24/04 3/22/05	ND ND	0.02 0.02	ug/l ug/l	0.1 0.1	0.02 0.02	60 60	3520C/83 3520C/83
2 S.F. Airport, Water Quality Control Plant	Benzo(a)Anthracene or 1,2-Benzanthracene Benzo(a)Anthracene or 1,2-Benzanthracene	9/19/05	ND	0.02	ug/l	0.05	0.02	60 60	3520C/831
S.F. Airport, Water Quality Control Plant	Benzo(a)Anthracene or 1,2-Benzanthracene Benzo(a)Anthracene or 1,2-Benzanthracene	3/13/06	ND	0.015	ug/l	0.05	0.015	60	3520C/831
S.F. Airport, Water Quality Control Plant	Benzo(a)Pyrene	9/27/02	ND	0.05	ug/l	0.05	2.1	61	3520C/831
S.F. Airport, Water Quality Control Plant	Benzo(a)Pyrene	2/28/03	ND	4.7	ug/l	4.7	2.1	61	3520C/831
5 S.F. Airport, Water Quality Control Plant	Benzo(a)Pyrene	7/25/03	ND	2.2	ug/l	5	2.2	61	3520C/831
S.F. Airport, Water Quality Control Plant	Benzo(a)Pyrene Benzo(a)Pyrene	3/30/04 8/24/04	ND ND	0.12 0.02	ug/l	0.12 0.12	0.02 0.02	61 61	3520C/831 3520C/831
S.F. Airport, Water Quality Control Plant	Benzo(a)Pyrene	3/22/04	ND	0.02	ug/l ug/l	0.12	0.02	61	3520C/831 3520C/831
S.F. Airport, Water Quality Control Plant	Benzo(a)Pyrene	9/19/05	ND	0.018	ug/l	0.05	0.018	61	3520C/83
S.F. Airport, Water Quality Control Plant	Benzo(a)Pyrene	3/13/06	ND	0.018	ug/l	0.05	0.018	61	3520C/83
2 S.F. Airport, Water Quality Control Plant	Benzo(b)Fluoranthene or 3,4 Benzofluoranthene	9/27/02	ND	2.1	ug/l	4.8	2.1	62	3520C/83
S.F. Airport, Water Quality Control Plant	Benzo(b)Fluoranthene or 3,4 Benzofluoranthene	2/28/03	ND	2.1	ug/l	4.7	2.1	62	3520C/83
S.F. Airport, Water Quality Control Plant	Benzo(b)Fluoranthene or 3,4 Benzofluoranthene	7/25/03	ND	2.2	ug/l	5	2.2	62	3520C/83
S.F. Airport, Water Quality Control Plant	Benzo(b)Fluoranthene or 3,4 Benzofluoranthene	3/30/04	ND	0.1	ug/l	0.1	0.02	62	3520C/831
5 S.F. Airport, Water Quality Control Plant V S.F. Airport, Water Quality Control Plant	Benzo(b)Fluoranthene or 3,4 Benzofluoranthene	8/24/04	ND	0.03	ug/l	0.12	0.03	62	3520C/831
S.F. Airport, Water Quality Control Plant	Benzo(b)Fluoranthene or 3,4 Benzofluoranthene Benzo(b)Fluoranthene or 3,4 Benzofluoranthene	3/22/05 9/19/05	ND ND	0.02 0.014	ug/l ug/l	0.1 0.1	0.02 0.014	62 62	3520C/831 3520C/831
9 S.F. Airport, Water Quality Control Plant	Benzo(b)Fluoranthene or 3,4 Benzofluoranthene	3/13/06	ND	0.014	ug/l	0.1	0.014	62	3520C/831
					0				
S.F. Airport, Water Quality Control Plant	Benzo(ghi)Perylene	9/27/02	ND	5.9	ug/l	9.5	5.9		3520C/831
S.F. Airport, Water Quality Control Plant	Benzo(ghi)Perylene	2/28/03	ND	5.8	ug/l	9.4	5.8		3520C/831
2 S.F. Airport, Water Quality Control Plant	Benzo(ghi)Perylene	7/25/03	ND	6.2	ug/l	10	6.2	63	3520C/831
S.F. Airport, Water Quality Control Plant	Benzo(ghi)Perylene	3/30/04	ND	0.09	ug/l	0.09	0.02	63	3520C/831
S.F. Airport, Water Quality Control Plant	Benzo(ghi)Perylene	8/24/04	ND	0.02	ug/l	0.09	0.02	63	3520C/831
5 S.F. Airport, Water Quality Control Plant 5 S.F. Airport, Water Quality Control Plant	Benzo(ghi)Perylene	3/22/05	ND	0.02	ug/l	0.09	0.02	63	3520C/831 3520C/831
S.F. Airport, Water Quality Control Plant S.F. Airport, Water Quality Control Plant	Benzo(ghi)Perylene Benzo(ghi)Perylene	9/19/05 3/13/06	ND ND	0.034 0.034	ug/l ug/l	0.1 0.1	0.034 0.034	63 63	3520C/83
					0				
S.F. Airport, Water Quality Control Plant	Benzo(k)Fluoranthene	9/27/02	ND	2.6	ug/l	4.8	2.6	64	3520C/831
S.F. Airport, Water Quality Control Plant	Benzo(k)Fluoranthene	2/28/03	ND	2.5	ug/l	4.7	2.5	64	3520C/83
S.F. Airport, Water Quality Control Plant	Benzo(k)Fluoranthene	7/25/03	ND	2.7	ug/l	5	2.7	64	3520C/831
S.F. Airport, Water Quality Control Plant	Benzo(k)Fluoranthene	3/30/04	ND	0.12	ug/l	0.12	0.02	64	3520C/831
2 S.F. Airport, Water Quality Control Plant	Benzo(k)Fluoranthene	8/24/04	ND	0.03	ug/l	0.12	0.03	64 64	3520C/831
S.F. Airport, Water Quality Control Plant	Benzo(k)Fluoranthene Benzo(k)Fluoranthene	3/22/05	ND ND	0.03	ug/l	0.12	0.03	64 64	3520C/831 3520C/831
S.F. Airport, Water Quality Control Plant S.F. Airport, Water Quality Control Plant	Benzo(k)Fluoranthene Benzo(k)Fluoranthene	9/19/05 3/13/06	ND ND	0.019 0.019	ug/l ug/l	0.05 0.1	0.019 0.019	64 64	3520C/831 3520C/831
S.F. Airport, Water Quality Control Plant	Chrysene	9/27/02	ND	1	ug/l	4.8	1	73	8270C
S.F. Airport, Water Quality Control Plant	Chrysene	2/28/03	ND	1	ug/l	4.7	1	73	8270C
2 S.F. Airport, Water Quality Control Plant	Chrysene	7/25/03	ND	1.1	ug/l	5	1.1	73	8270C
S.F. Airport, Water Quality Control Plant S.F. Airport, Water Quality Control Plant	Chrysene Chrysene	3/30/04 8/24/04	ND ND	0.9 0.42	ug/l	0.9 1	0.9 0.42	73 73	8270C 8270C
S.F. Airport, Water Quality Control Plant	Chrysene	3/22/04	ND	0.42	ug/l ug/l	1	0.42	73	8270C 8270C
5 S.F. Airport, Water Quality Control Plant	Chrysene	9/19/05	ND	0.42	ug/l	4.8	0.42	73	8270C 8270C
S.F. Airport, Water Quality Control Plant	Chrysene	3/13/06	ND	0.49	ug/l	4.7	0.49	73	8270C
	-								
S.F. Airport, Water Quality Control Plant	Dibenzo(a,h)Anthracene	9/27/02	ND	3.9	ug/l	4.8	3.9	74	3520C/83
S.F. Airport, Water Quality Control Plant	Dibenzo(a,h)Anthracene	2/28/03	ND ND	3.9	ug/l	4.7	3.9	74 74	3520C/83
S.F. Airport, Water Quality Control Plant	Dibenzo(a,h)Anthracene	7/25/03	ND	4.1	ug/l	5	4.1	74	3520C/83
S.F. Airport, Water Quality Control Plant S.F. Airport, Water Quality Control Plant	Dibenzo(a,h)Anthracene	3/30/04 8/24/04	ND ND	0.09 0.02	ug/l	0.09 0.09	0.02 0.02	74 74	3520C/831 3520C/831
S.F. Airport, Water Quality Control Plant	Dibenzo(a,h)Anthracene Dibenzo(a,h)Anthracene	8/24/04 3/22/05	ND ND	0.02	ug/l ug/l	0.09	0.02	74	3520C/83
S.F. Airport, Water Quality Control Plant	Dibenzo(a,h)Anthracene	9/19/05	ND	0.02	ug/l	0.09	0.02	74	3520C/83
S.F. Airport, Water Quality Control Plant	Dibenzo(a,h)Anthracene	3/13/06	ND	0.011	ug/l	0.1	0.011	74	3520C/83 3520C/83
					2				
S.F. Airport, Water Quality Control Plant	Fluoranthene	9/27/02	ND	2	ug/l	4.8	2	86	3520C/83
	Fluoranthene	2/28/03	ND	1.9	ug/l	4.7	1.9	86	3520C/83
S.F. Airport, Water Quality Control Plant S.F. Airport, Water Quality Control Plant	Fluoranthene	7/25/03	ND	2	ug/l	5	2	86	3520C/831
		7/25/03 3/30/04 8/24/04	ND ND ND	2 0.19 0.06	ug/l ug/l ug/l	5 0.19 0.19	2 0.06 0.06	86 86 86	3520C/831 3520C/831 3520C/831

Sort SF International Airport, V	Water Ouality Control Pl	ant - Prio SFIA Mellkaana	WAGP	(2002-20	006) - 1	Update	ed On S	eptemb	er 18, 2006)
1	• • • • • • •	Sanitary Treatme	nt Plan	t					
2 PermitTitle	Pollutant	Table 9. Data	PAHs	Value	Unit	MT	MDL I	ры ст	R Comment
1120 S.F. Airport, Water Quality Control Plant	Fluoranthene	9/19/05	ND	0.031	ug/l	0.1	0.031	<u> 80 CI</u> 80	
1120 S.F. Airport, Water Quality Control Plant	Fluoranthene	3/13/06	ND	0.031	ug/l	0.1	0.031	80	
1121 S.F. Anport, water Quanty Control Flant	Fluoranmene	5/15/00	ND	0.051	ug/1	0.1	0.051	0	33200/8310
1122 S.F. Airport, Water Quality Control Plant	Fluorene	9/27/02	ND	1.8	ug/l	4.8	1.8	87	3520C/8310
1123 S.F. Airport, Water Quality Control Plant	Fluorene	2/28/03	ND	1.8	ug/l	4.7	1.8	87	3520C/8310
1124 S.F. Airport, Water Quality Control Plant	Fluorene	7/25/03	ND	5	ug/l	5	1.9	87	3520C/8310
1125 S.F. Airport, Water Quality Control Plant	Fluorene	3/30/04	ND	0.12	ug/l	0.12	0.03	87	3520C/8310
1126 S.F. Airport, Water Quality Control Plant	Fluorene	8/24/04	ND	0.03	ug/l	0.12	0.03	87	3520C/8310
1127 S.F. Airport, Water Quality Control Plant	Fluorene	3/22/05	ND	0.03	ug/l	0.12	0.03	87	3520C/8310
1128 S.F. Airport, Water Quality Control Plant	Fluorene	9/19/05	ND	0.028	ug/l	0.1	0.028	87	3520C/8310
1129 S.F. Airport, Water Quality Control Plant	Fluorene	3/13/06	ND	0.028	ug/l	0.1	0.028	87	3520C/8310
		0/27/02	NE			0.5		0	25205/0210
1162 S.F. Airport, Water Quality Control Plant	Indeno(1,2,3-cd)Pyrene	9/27/02	ND	5.1	ug/l	9.5	5.1	92	
1163 S.F. Airport, Water Quality Control Plant	Indeno(1,2,3-cd)Pyrene	2/28/03	ND	5.1	ug/l	9.4	5.1	92	
1164 S.F. Airport, Water Quality Control Plant	Indeno(1,2,3-cd)Pyrene	7/25/03	ND	5	ug/l	5	1.9	92	
1165 S.F. Airport, Water Quality Control Plant	Indeno(1,2,3-cd)Pyrene	3/30/04	ND	0.11	ug/l	0.11	0.08	92	
1166 S.F. Airport, Water Quality Control Plant	Indeno(1,2,3-cd)Pyrene	8/24/04	ND	0.03	ug/l	0.11	0.03	92	
1167 S.F. Airport, Water Quality Control Plant	Indeno(1,2,3-cd)Pyrene	3/22/05	ND	0.03	ug/l	0.11	0.03	92	
1168 S.F. Airport, Water Quality Control Plant	Indeno(1,2,3-cd)Pyrene	9/19/05	ND	0.021	ug/l	0.1	0.021	92	
1169 S.F. Airport, Water Quality Control Plant	Indeno(1,2,3-cd)Pyrene	3/13/06	ND	0.021	ug/l	0.1	0.021	92	3520C/8310
1178 S.F. Airport, Water Quality Control Plant	Naphthalene	9/27/02	ND	3.4	ug/l	4.8	3.4	94	8270C
1179 S.F. Airport, Water Quality Control Plant	Naphthalene	2/28/03	ND	3.3	ug/l	4.7	3.3	94	8270C
1180 S.F. Airport, Water Quality Control Plant	Naphthalene	7/25/03	ND	3.6	ug/l	5	3.6	94	8270C
1181 S.F. Airport, Water Quality Control Plant	Naphthalene	3/30/04	ND	1.04	ug/l	1.04	1.04	94	8270C
1182 S.F. Airport, Water Quality Control Plant	Naphthalene	8/24/04	ND	0.93	ug/l	1	0.93	94	8270C
1183 S.F. Airport, Water Quality Control Plant	Naphthalene	3/22/05	ND	0.93	ug/l	1	0.93	94	8270C
1184 S.F. Airport, Water Quality Control Plant	Naphthalene	9/19/05	ND	0.82	ug/l	4.8	0.82	94	
1185 S.F. Airport, Water Quality Control Plant	Naphthalene	3/13/06	ND	0.81	ug/l	4.7	0.81	94	
1218 S.F. Airport, Water Quality Control Plant	Phenanthrene	9/27/02	ND	2.3	ug/l	4.8	2.3	99	8270C
1219 S.F. Airport, Water Quality Control Plant	Phenanthrene	2/28/03	ND	2.3	ug/l	4.8	2.3	99	
1220 S.F. Airport, Water Quality Control Plant	Phenanthrene	7/25/03	ND	2.5	-	4.7	2.5	99	
	Phenanthrene	3/30/04	ND	0.93	ug/l	0.93	0.93	99	
1221 S.F. Airport, Water Quality Control Plant					ug/l				
1222 S.F. Airport, Water Quality Control Plant	Phenanthrene	8/24/04	ND	0.41	ug/l	1	0.41	99	
1223 S.F. Airport, Water Quality Control Plant	Phenanthrene	3/22/05	ND	0.41	ug/l	1	0.41	99	
1224 S.F. Airport, Water Quality Control Plant	Phenanthrene	9/19/05	ND	0.56	ug/l	4.8	0.56	99	
1225 S.F. Airport, Water Quality Control Plant	Phenanthrene	3/13/06	ND	0.55	ug/l	4.7	0.55	99	8270C
1226 S.F. Airport, Water Quality Control Plant	Pyrene	9/27/02	ND	1.3	ug/l	4.8	1.3	10	0 3520C/8310
1227 S.F. Airport, Water Quality Control Plant	Pyrene	2/28/03	ND	1.3	ug/l	4.7	1.3	10	0 3520C/8310
1228 S.F. Airport, Water Quality Control Plant	Pyrene	7/25/03	ND	5	ug/l	5	1.4	10	0 3520C/8310
1229 S.F. Airport, Water Quality Control Plant	Pyrene	3/30/04	ND	0.21	ug/l	0.21	0.06	10	0 3520C/8310
1230 S.F. Airport, Water Quality Control Plant	Pyrene	8/24/04	ND	0.06	ug/l	0.21	0.06	10	0 3520C/8310
1231 S.F. Airport, Water Quality Control Plant	Pyrene	3/22/05	ND	0.06	ug/l	0.21	0.06	10	0 3520C/8310
1232 S.F. Airport, Water Quality Control Plant	Pyrene	9/19/05	ND	0.025	ug/l	0.1	0.025	10	0 3520C/8310
1233 S.F. Airport, Water Quality Control Plant	Pyrene	3/13/06	ND	0.025	ug/l	0.1	0.025	10	0 3520C/8310
• • •					-				

Table 7

San Francisco International Airport MEL LEONG TREATMENT PLANT

Ammonia-Nitrogen Levels

(Monthly Average Values)

	San	itary	Industrial		
Month	<i>M.E.C.</i> =	118 mg/L	<i>M.E.C.</i> =	6.9 mg/L	
	Influent	Effluent	Influent	Effluent	
May-05	92	72.8	0.6	0.2	
Jun-05	98	53.6	1.2	0.2	
Jul-05	99	33.9	3.8	0.2	
Aug-05	98	37.6	0.8	0.3	
Sep-05	92	29.4	0.9	0.3	
Oct-05	93	51.2	1.7	0.3	
Nov-05	92	46.0	1.0	0.1	
Dec-05	83	38.4	2.4	0.4	
Jan-06	89	47.1	0.8	0.5	
Feb-06	85	48.1	0.3	0.1	
Mar-06	82	77.1	0.8	0.3	
Apr-06	93	85.6	2.3	1.0	
May-06	81	73.7	6.5	1.4	
Jun-06	86	56.9	1.5	0.8	
Jul-06	86	42.1	1.5	3.0	
Aug-06	92	55.5	7.9	5.6	
Sep-06	99	60.0	2.1	0.5	
Oct-06	98	98.0	1.4	0.4	
Nov-06	95	67.8	0.7	0.4	
Dec-06	87	74.5	0.3	0.4	
Jan-07	97	91.4	2.6	0.7	
Feb-07	92	93.1	1.0	0.6	
Mar-07	100	96.9	0.9	1.8	
Apr-07	103	91.1	1.0	0.9	
2-year Average value	92.2	63.4	1.8	0.9	

All values are in mg/L

JUNE 8, 2007

ATTACHMENT G – REGIONAL WATER BOARD ATTACHMENTS

The following documents are part of this Order but are not physically attached due to volume. They are available on the Internet at: http://www.waterboards.ca.gov/sanfranciscobay/Download.htm

- Self-Monitoring Program, Part A (August 1993).
- Standard Provisions and Reporting Requirements, August 1993.
- Regional Water Board Resolution No. 74-10.
- August 6, 2001 Regional Water Board staff letter, "Requirement for Monitoring of Pollutants in Effluent and Receiving Water to Implement New Statewide Regulations and Policy".

B. Revised Cease & Desist Order

CALIFORNIA REGIONAL WATER QUALITY CONTROL BOARD SAN FRANCISCO BAY REGION

REVISED CEASE AND DESIST ORDER NO. R2-2007-00XX

REQUIRING THE CITY AND COUNTY OF SAN FRANCISCO TO CEASE AND DESIST DISCHARGING PARTIALLY-TREATED WASTEWATER TO WATERS OF THE STATE

WHEREAS the California Regional Water Quality Control Board, San Francisco Bay Region (hereinafter "Regional Water Board"), finds that:

- 1. The City and County of San Francisco (hereinafter "Discharger") owns and operates the Mel Leong Treatment Plant, Sanitary Plant (hereinafter "Sanitary Plant"), located at 676 McDonnell Road, San Francisco International Airport, San Mateo County. The Sanitary Plant treats sanitary wastewater from airplanes and airport facilities, such as terminal restrooms, hangars, restaurants, and shops. It has a dry weather design capacity of 2.2 million gallons per day.
- 2. The Sanitary Plant discharge has been regulated by waste discharge requirements in Order No. 01-145 (NPDES Permit No. CA0038318).
- 3. Concurrent with the adoption of this Cease and Desist Order, the Regional Water Board adopted Order No. R2-2007-00XX (hereinafter "Permit"), reissuing waste discharge requirements for the Discharger. The Permit contains prohibitions, limitations, and provisions regulating the discharge. The limitations include those listed in Table 1 below, among others.

Parameter	Final Effluent I	Monitoring Station	
	Average Monthly Effluent Limit (µg/L)	Maximum Daily Effluent Limit (µg/L)	
Mercury	0.020	0.041	EFF-001A
Aldrin	0.00014	0.00028	EFF-001A
4,4-DDT	0.00059	0.0012	EFF-001A
4,4-DDE	0.00059	0.0012	EFF-001A
Dieldrin	0.00014	0.00028	EFF-001A
Heptachlor	0.0020	0.0041	EFF-001A
Heptachor epoxide	0.00089	0.0018	EFF-001A

- 4. The Discharger submitted an infeasibility study demonstrating that it cannot comply with the effluent limits listed in Table 1. As stated in the Permit findings, the Regional Water Board concurs with the Discharger because the effluent limits are more stringent than the maximum effluent concentrations estimated for the combined flow from the Sanitary Plant and the nearby Industrial Plant (which contributes to effluent concentrations at the combined monitoring station). The Permit grants compliance schedules for some but not all of these pollutants; therefore, the Discharger will discharge waste in violation of the Permit.
- 5. Although the Permit contains final effluent limits for aldrin, 4,4-DDT, heptachlor, and heptachlor epoxide, the Permit also provides compliance schedules to meet these effluent limits. The compliance schedules last until May 18, 2010, which is the last day the *Policy for Implementation of Toxics Standards for Inland Surface Waters, Enclosed Bays, and Estuaries of California* (State Implementation Policy) authorizes compliance schedules for California Toxics Rule pollutants. As stated in the Permit findings, the actions these compliance schedules require are, by themselves, unlikely to result in compliance by May 18, 2010, because this length of time is insufficient to complete all necessary actions. Therefore, when the compliance schedules for these pollutants end, the Discharger threatens to violate the effluent limitations for these pollutants.
- 6. Water Code § 13301 authorizes the Regional Water Board to issue a Cease and Desist Order when it finds that a waste discharge is taking place, or threatening to take place, in violation of Regional Water Board requirements.
- 7. Because the Discharger will violate or threatens to violate required effluent limits, this Order is necessary to ensure that the Discharger achieves compliance. This Order establishes time schedules for the Discharger to complete necessary investigative, preventive, and remedial actions to address its imminent and threatened violations. The Permit requires certain actions as conditions of its compliance schedules. This Order continues those efforts once the compliance schedules end so the Discharger will eventually comply with its final effluent limitations.
- 8. The time schedules in this Order are parameter-specific and intended to be as short as possible. They account for the considerable uncertainty in determining effective measures (e.g., pollution prevention and treatment plant upgrades) necessary to achieve compliance. This Order allows some time to first explore source control measures before requiring further actions, such as treatment plant upgrades, which are likely to be much more costly. The time schedules are based on reasonably expected times needed to implement source identification and upstream source control, evaluate success, identify on-site treatment alternatives if necessary, test and select from among alternatives, and construct plant upgrades. The Regional Water Board may wish to revisit these assumptions as more information becomes available.
- 9. As part of the time schedules to achieve compliance, this Order requires the Discharger to comply with interim effluent limits, where feasible. These interim limits are intended to ensure that the Discharger maintains at least its existing performance while completing all tasks required during the time schedules. The interim limits are based on past performance or limits in previous orders, whichever are more stringent. If based on past performance, the interim limits represent the 99.87th percentile of actual measured discharge concentrations (three standard deviations from the mean). If insufficient monitoring data exist to derive a reliable performance-based limit, and if no previous order contained a limit, then this Order does not establish an interim limit.
- 10. This Order is an enforcement action and, as such, is exempt from the provisions of the California Environmental Quality Act (Public Resources Code § 21000 et seq.) in accordance with 14 CCR § 15321.

11. The Regional Water Board notified the Discharger and interested persons of its intent to consider adoption of this Cease and Desist Order, and provided an opportunity to submit written comments and appear at a public hearing. The Regional Water Board, in a public hearing, heard and considered all comments.

IT IS HEREBY ORDERED, in accordance with Water Code § 13301, that the Discharger shall cease and desist from discharging and threatening to discharge wastes in violation of its Permit by complying with the following provisions:

- 1. <u>Prescribed Actions</u>. The Discharger shall comply with the required actions in Table 2 in accordance with the time schedules provided therein to comply with all effluent limits contained in the Permit. All deliverables listed in Table 2 shall be acceptable to the Executive Officer, who will review them for adequacy and compliance with the Table 2 requirements. The Discharger shall further implement all actions set forth in each deliverable, unless the Executive Officer finds the deliverable to be unacceptable.
- 2. <u>Exceptions</u>. The following exceptions apply to the parameter-specific time schedules and prescribed actions in Table 2.
 - a. *Mercury*. The mercury-related time schedules and prescribed actions shall cease to be in effect upon the effective date of a permit^{*} that supersedes the mercury limits in the Permit.
 - b. *Aldrin, 4,4-DDT, Heptachlor, and Heptachlor Epoxide*. The prescribed actions in Table 2, actions "a," "b," "c," and "d," shall not apply to aldrin, 4,4-DDT, heptachlor, and heptachlor epoxide because the Permit already requires these actions. Actions "e," "f," "g," and "h" shall apply to aldrin, 4,4-DDT, heptachlor, and heptachlor epoxide beginning May 18, 2010.
- 3. <u>Reporting Delays</u>. If the Discharger is delayed, interrupted, or prevented from meeting one or more of the time schedules in Table 3 due to circumstances beyond its reasonable control, the Discharger shall promptly notify the Executive Officer, provide the reasons and justification for the delay, and propose time schedules for resolving the delay.
- 4. <u>Consequences of Non-Compliance</u>. If the Discharger fails to comply with the provisions of this Order, the Executive Officer is authorized to take further enforcement action or to request the Attorney General to take appropriate actions against the Discharger in accordance with Water Code §§ 13331, 13350, 13385, and 13386. Such actions may include injunctive and civil remedies, if appropriate, or the issuance of an Administrative Civil Liability Complaint for Regional Water Board consideration.
- 5. <u>Effective Date</u>. This Order shall be effective on the effective date of the Permit.

^{*} In March 2007, Regional Water Board staff publicly noticed a draft permit that could supersede existing mercury requirements and implement the wasteload allocations for municipal and industrial wastewater discharges identified in the San Francisco Bay Mercury TMDL that the Regional Water Board adopted in August 2006.

Table 2:	Time	Schedules	and Prescribed	Actions
----------	------	-----------	----------------	---------

	Action	Deadline			
		Mercury	Pesticides		
a.	Comply with the following interim effluent limits: Mercury (at Monitoring Station EFF-001A): Average monthly effluent limit = 0.087 µg/L Maximum daily effluent limit = 1.0 µg/L	Upon the effective date of this Order	Not Applicable		
b.	Investigate sample collection, sample handling, and analytical laboratory quality assurance and quality control practices to ensure that analytical results for aldrin, 4,4-DDT, 4,4-DDE, dieldrin, heptachlor, and heptachlor epoxide (hereinafter "Pesticides") are accurately determined and reported. Submit a report by the deadline describing the results of the investigation and any changes in quality assurance and quality control practices implemented.	Not Applicable	January 1, 2008		
с.	Submit a plan for identifying all mercury, and Pesticides sources to the discharge. Examples of potential mercury sources include chemicals used on site, medical devices, laundry services, fluorescent light tubes, and electrical switches. Examples of potential Pesticide sources include stored pesticides and pesticide-treated soils near sewer lines. The plan shall, at a minimum, include sampling influent waste streams to identify and quantify pollutant sources.	June 1, 2008	June 1, 2008		
d.	Implement the plan developed in action "c" within 30 days of the deadline for action "c," and submit by the deadline for this action a report that contains an inventory of the pollutant sources.	October 1, 2008	October 1, 2008		
e.	Submit a report documenting development and initial implementation of a program to reduce and prevent the pollutants of concern in the discharge. The program shall consist, at a minimum, of the following elements:	December 1, 2008	December 1, 2008		
	i. Maintain a list of sources of pollutants of concern.				
	ii. Investigate each source to assess the need to include it in the program.				
	iii. Identify and implement targeted actions to reduce or eliminate discharges from each source in the program.				

	Action	Deadline			
		Mercury	Pesticides		
	iv. Develop and distribute, as appropriate, educational materials regarding the need to prevent sources to the sewer system.				
f. Continue to implement the program described in action "e" and submit annual status reports that evaluate its effectiveness and summarize planned changes. Report whether the program has successfully brought the discharge into compliance with the effluent limits in the Permit. If not, identify and implement additional measures to further reduce discharges.		Annually each February 28 in Best Management Practices and Pollutant Minimization Report required by Permit Provision VI.C.3			
g.	If by February 28, 2011 , discharge data continue to show the discharge is out of compliance (as defined in 2.4.5 of the State Implementation Policy) with the Permit effluent limits, submit a report, by the deadline for this action, identifying more aggressive actions to ensure compliance. These actions shall include, but not be limited to, reviewing options for pretreatment and upgrades to the treatment plant. The report shall identify an implementation schedule for investigating these options, selecting a preferred option, and implementing the chosen option. At a minimum, the report shall plan for the following activities:	June 1, 2011	June 1, 2011		
	i. Bench scale testing or pilot scale testing or both				
	ii. Development of preliminary design specifications				
	iii. Development of final design specifications				
	iv. Procurement of funding				
	v. Acquisition of necessary permits and approvals				
	vi. Construction				
h.	Implement the plan required in action "g" within 45 days of the deadline for action "g," and submit annual status reports.	Annually each February 1 in Annu Report required by Permit Attachr & Reporting Progr	nent E, Monitoring		
i.	Submit documentation confirming complete plan implementation and comply with effluent limits in the Permit.	June 1, 2015	June 1, 2015		

I, Bruce H. Wolfe, Executive Officer, do hereby certify the foregoing is a full, true, and correct copy of an Order adopted by the California Regional Water Quality Control Board, San Francisco Bay Region, on ______, 2007.

BRUCE H. WOLFE Executive Officer

C. Comments

July 11, 2007

Mr. Bruce Wolfe, Executive Officer Regional Water Quality Control Board San Francisco Bay Region 1515 Clay Street, Suite 1400 Oakland, CA 94612-1404

<u>Attention: Mr. Derek Whitworth</u> *Via email:* <u>dwhitworth@waterboards.ca.gov</u> & *Fax*: (510) 622-2460

RE: Comments on SFIA Tentative Orders and Cease and Desist Orders Reissuing the San Francisco International Airport's for the Mel Leong Treatment Plant Sanitary NPDES Permit (CA0038318) and Industrial NPDES Permit (CA0028070)

San Francisco International Airport (SFIA) appreciates the opportunity to comment on the Tentative Orders for the San Francisco International Airport's Sanitary and Industrial Plants (generally referred to collectively as "permit").

SFIA is concerned that this permit, unlike prior permits, requires immediate compliance with calculated limits. The Board has provided compliance schedules only as part of enforcement orders, placing SFIA in the untenable position of being in non-compliance immediately upon issuance of the permit. This permit will have a major impact on our operations and future compliance status. It may also likely trigger new construction. We are extremely concerned that the Board has elected to adopt a radically different permitting approach than it has used in the past without first undertaking a broad assessment of the implications this new approach will have on the Bay Area POTWs. This new approach will likely place SFIA in an extremely vulnerable position of significant non-compliance with no reasonable means of coming into compliance. Consequently, SFIA is requesting that the Board consider a general permit moratorium until the current Bay standards issues are resolved (mercury, dioxin, CN, NH3). The risk to SFIA is that the Boards plans to address these pollutants procedurally may not go according to schedule and SFIA will be forced into non-compliance status and possible enforcement action or third party lawsuits because of pollutant limitations that the Board knows should be changed.

Mr. Bruce Wolfe, RWQCB July 11, 2007 Page 2

In the event that the Board does not issue a moratorium and because this permit represents a fundamentally new approach to permitting, which we did not anticipate, we request that the permit be delayed until we have had an additional 60 days to review the permit. An extension would also enable the Board to use this additional time to reassess its new permitting approach, to identify alternatives that do not lead to substantial non-compliance for Bay Area POTWs, and to generally evaluate the impact this new permitting approach has on Bay Area POTWs.

We have divided our comments into the following sections: comments applicable to both permits and cease and desist orders, sanitary tentative order comments, and industrial waste tentative order comments. Mr. Bruce Wolfe, RWQCB July 11, 2007 Page 3

- I. Comments Applicable to Both Proposed Permits and C&D Orders
 - **a.** Final Limits will not be achieved. There is no indication that SFIA will be able to meet the final effluent limits for mercury, aldrin, 4,4'-DDT, 4,4'-DDE, dieldrin, endrin, heptachlor, and heptachlor dioxide. These final limits should be only provided for reference and should not be enforceable. SFIA requests removal of these final concentration limits. We are specifically concerned about mercury, which is being addressed through the TMDL program. EPA Region 9 has provided an opinion that TMDLs cannot be used to delay the implementation of a final limit in a permit. This is an opinion of EPA Region 9, this is not a regulation adopted by either the state of California or the USEPA. We strongly object to having final limits and a Cease and Desist Order for mercury when BACWA agencies have worked tirelessly with the Clean Estuary Partnership (CEP), the Regional Water Board and the State Water Board to have a final mercury TMDL adopted. Now BACWA members are being punished because a final TMDL has not been adopted. We urge the Water Board to question EPA Region 9.
 - b. SFIA Objects to Including Numeric Final Effluent Limits for Dioxin-TEQ. SFIA requests that the dioxin-TEQ numeric final effluent limit be removed because there is no approved numeric water quality objective for dioxin-TEQ, and not only is SFIA unable to meet this limit, but there are no analytical methodologies that accurately detect to this level. SFIA believes that the Regional Water Board has discretion to maintain the narrative standard that exists in the San Francisco Bay Basin Plan. There is no value in developing a numerical standard at this time since dioxin at these levels cannot be measured. The recognized source is air emissions and combustion, neither of which SFIA can control or prevent. The Board has identified dioxins as the "unintentional byproducts of combustion and incineration" (1998 report, Dioxin in the Bay Environment). Although an optional offset provision may provide an alternative to compliance with a final effluent limit for dioxin-TEQ, such a program does not currently exist. Even though the Regional Water Board directed Regional Water Board staff to develop such a program, there do not appear to be any plans in place. Until such a program is developed with a feasible implementation strategy, SFIA believes this is not a realistic alternative and it is misleading to expect that such a program would lead to compliance. Lastly, dioxin samples typically cost over \$1,000 each. The sampling required for the mandated source control program will create a substantial burden on SFIA with no commensurate benefit.
 - c. Dilution Should be Used for ALL Constituents A locally appropriate dilution factor will be used for ammonia but not for other constituents. The SIP specifically allows for the use of dilution credits and also specifically takes precedence over prior Basin Plan policies. Nevertheless the Regional Board has continued with its arbitrary 10:1 cap on the dilution factor. Faced with the bizarre result of ammonia being considered in non-compliance as discharged by a POTW, the Board has now relented and plans to allow actual dilution for this one constituent. If the Board allows dilution, the

Board should develop a dilution policy, which specifies the parameters to be used in identifying dilution factors.

- d. Amend Permit to Clarify Single Violation at New Monitoring Location for Combined Flow - A violation of an effluent limit from point EFF-001A will result in a MMP violation on both permits. Each exceedance should result in only one permit violation. The permit for each plant should be amended to clarify this point. Otherwise, the Airport will face double jeopardy for a single violation. Alternatively, the Board can combine the permits into a single permit for both plants to eliminate this problem.
- e. **Ammonia -** The Board has elevated ammonia and cyanide as constituents of critical status when previously there has been consensus that these pollutants are unlikely to cause problems when discharged by POTWs. Ammonia limits should be taken out of the cease and desist order. By RWQCB staff's analysis, it **is** feasible (see page F-48) for SFIA to comply with the limits, even though the limits were derived incorrectly using the RPA instead of the TSD method (see BACWA's comment letter).
- f. Mercury The Regional Water Board has been in the process of developing a mercury total maximum daily load (TMDL) for at least 10 years. The mercury TMDL approved by the Regional Water Board contains requirements that have been developed in a meaningful way throughout the process of its development and deliberation. SFIA is ready to implement the mercury TMDL through activities that will address impairment in San Francisco Bay. This is in contrast to the requirements in the Cease and Desist Order that requires extensive actions, including significant expenditures of public funds, within the next three to six months solely because the State Water Board has not yet approved the mercury TMDL. This timeline is completely unreasonable given the history of the TMDL process, and the insignificant contribution of mercury by municipal wastewater treatment plants to San Francisco Bay. The calculated final limits based on the current Basin Plan standard will be very difficult to meet. The Board should hold the mercury limitation in abeyance until the State Board and the EPA complete their action on the new standard. The Board should not set a limit based on an objective that it has acknowledged is inappropriate and is in the process of vacating. SFIA requests that mercury be taken out of the Cease and Desist Order.
- g. **Cyanide** The Regional Water Board has adopted a site-specific objective for cyanide that will result in appropriate water quality objectives that are protective, technically feasible, and reasonable. Approval of the cyanide site-specific objective by the State Water Board, which must happen before approval by the Office of Administrative Law and USEPA, is currently stalled because State Water Board staff has been pulled to work on other initiatives. Cyanide is *not* a significant water quality issue for San Francisco Bay. Cyanide has been considered a non-persistent pollutant and generally not of regulatory concern. Cyanide has commonly been omitted from

previous permitting possibly due to the lack of monitoring data with sufficiently low detection levels and a general consensus that it does not present a risk to water quality. Yet the Cease and Desist Order requires significant outlay of public funds on all kinds of activities to reduce cyanide from municipal wastewater effluent. These requirements are a waste of public resources. Until the site-specific objective is adopted, SFIA will not be able to comply with the expected final objective. SFIA propose that the Board hold the limitation in abeyance until the State Board and the EPA complete their action on the new standard. SFIA requests that cyanide be taken out of the Cease and Desist Order.

- h. Pesticides Most if not all of the pesticides listed in the Cease and Desist Order were banned for use as a pesticide in the United State 19 years ago in 1988. Since then many have been banned in many other countries around the world as well. To include nine separate tasks to reduce these pesticides in municipal wastewater effluent when the effluent limit is based on only one non-quantified, non-reproducible data point is an irresponsible use of public resources. Additionally, the East Bay MUD remand order did not limit compliance schedules for constituents other than mercury, cyanide and selenium. SFIA requests that pesticides be taken out of the Cease and Desist Order.
- i. Eliminate Cease & Desist Orders The Cease and Desist orders for both treatment processes should be eliminated as is requested above. If the Board is unwilling to eliminate the Cease & Desist Orders, the action plans in the Orders should remove all activities related to the installation of capital improvements.
- j. **Incorporation of BACWA Comments -** SFIA agrees with and incorporates by reference the comments made by BACWA in its comment letter dated July 10, 2007.
- II. Sanitary Tentative Order Comments
 - a. Attachment C. Wrong Process Schematic used (the industrial system was included instead).
 - b. Page 14. 3. Acute Toxicity: "Representative samples of the effluent at <u>Discharge</u> <u>Point 001, collected before chlorination</u>, shall meet the following limitations....." Need parallel changes to Page E-8, V. to read "The Discharger shall monitor acute and chronic Toxicity at <u>EFF-001A</u> <u>EFF-001-</u> <u>SAN (prior to chlorination)</u>
 - c. **Page E-8, V.A.5.** Delete the sentence "Effluent used for fish bioassays must be dechlorinated prior to testing".
 - d. Table E-5 (Page E-6 in both T.O.s) shows location EFF-001A to be monitored for Acute Toxicity. We ask to include a footnote, saying that a combination of <u>prechlorinated</u> effluent flows from EFF-001-SAN and EFF-001-IND is to be used for the Acute Toxicity test. The flows are to be mixed in proportion to the actual flow of the 2 plants.
- III. Industrial Tentative Order Comments

- a. Attachment C. Wrong Process Schematic used (The sanitary system was included instead).
- b. **Page E-8: Monthly** Monitoring for T.S.S. and Fecal Coliform on EFF003, EFF005-EFF010 and EFF013 will be problematic in the dry season when there will not be any flows at all. Samples will certainly not be representative. We request the sampling frequency to be twice a year to match the other parameters.
- c. Page E-7. Footnote (4): Add a phrase to include alternative Enterococci method, so the footnote reads: "The Discharger shall monitor for enterococci using USEPA's Membrane Filter Test Method 1600, or an EPA approved method such as Enterolert." The same phrase was already added to the Sanitary T.O.
- d. **Page F-53**, second bulleted paragraph should read: "<u>Once</u> per month monitoring for enterococci bacteria....."
- Page 16. 3. Acute Toxicity: "Representative samples of the effluent at Discharge Point 001 (Monitoring Location EFF-001-Ind, shall meet the following limitations...." Need to add the same phrase "collected before chlorination" to EFF-001-IND. Need parallel changes Page E-10, V. to read, "The Discharger shall monitor acute and chronic Toxicity at EFF-001A EFF-001-IND (prior to chlorination).
- f. **Page E-10. V.A.5**. Delete the sentence "Effluent used for fish bioassays must be dechlorinated prior to testing.
- g. **Table E-5** (**Page E-6** in both T.O.s) shows location EFF-001A to be monitored for Acute Toxicity. We ask to include a footnote, saying that a combination of <u>prechlorinated</u> effluent flows from EFF-001-SAN and EFF-001-IND is to be used for the Acute Toxicity test. The flows are to be mixed in proportion to the actual flow of the 2 plants.

SFIA appreciates the Regional Water Board's close attention to the comments made herein. Mark Costanzo, of my staff, can meet with you to discuss our comments and concerns in more detail. He can be reached at (650) 821-7809.

Very truly yours,

Ernie Eavis Deputy Airport Director - Facilities

cc: Michele Pla, BACWA Executive Director Arleen Navarret, BACWA Permit Committee Chair Robert Cole, BACWA Permit Committee Chair BACWA Executive Board



Bay Area Clean Water Agencies

Leading the Way to Protect Our Bay

A Joint Powers Public Agency

P.O. Box 24055, MS 702 Oakland, California 94623

July 10, 2007

VIA EMAIL AND FACSIMILE: (510) 622-2460

Mr. Bruce Wolfe, Executive Officer San Francisco Bay Regional Water Quality Control Board 1515 Clay Street, Suite 1400 Oakland, CA 94612

RE: <u>Comments on the Tentative Order Reissuing the San Francisco International Airport's</u> Sanitary Plant NPDES Permit (CA0038318)

Dear Mr. Wolfe:

The Bay Area Clean Water Agencies (BACWA) appreciate the opportunity to comment on the Tentative Order for the San Francisco International Airport's Sanitary Plant (SFIA), as well as to make comments on policy issues related to the NPDES permit. BACWA members own and operate publicly-owned treatment works (POTWs) that discharge to San Francisco Bay and its tributaries. Collectively, BACWA's members serve over 6.5 million people in the nine-county Bay Area, treating all domestic, commercial and a significant amount of industrial wastewater. BACWA was formed to develop a region-wide understanding of the watershed protection and enhancement needs through reliance on sound technical, scientific, environmental and economic information and to ensure that this understanding leads to long-term stewardship of the San Francisco Bay Estuary. BACWA member agencies are public agencies, governed by elected officials and managed by professionals who are dedicated to protecting our water environment and the public health.

BACWA hopes that the following comments will result in changes being made to the tentative order prior to issuance of the final NPDES permit for SFIA. Further, in order to avoid repetition, but to preserve these arguments, BACWA supports and incorporates by reference the comments made by SFIA in its comment letters.

1. BACWA Objects to Including Numeric Final Effluent Limits for Dioxin-TEQ.

BACWA requests that the dioxin-TEQ numeric final effluent limit be removed because there is no approved numeric water quality objective for dioxin-TEQ, and not only is SFIA unable to meet this limit, but there are no analytical methodologies that accurately detect to this level. BACWA believes that the Regional Water Board has discretion to maintain the narrative standard that exists in the San Francisco Bay Basin Plan. There is no value in developing a numerical standard at this time since dioxin at these levels cannot be measured. The recognized source is air emissions and combustion, neither of which SFIA, or any BACWA member agency, can control or prevent. Although an optional offset provision may provide an alternative to compliance with a final effluent limit for dioxin-TEQ, such a program does not currently exist. Even though the Regional Water Board directed Regional Water Board staff to develop such a program, there do not appear to be any plans in place. Until such a program is developed with a feasible implementation strategy, BACWA believes this is not a realistic alternative and it is misleading to expect that such a program would lead to compliance.

2. BACWA Has Concerns About Including Final Effluent Limits in the Permit With Which SFIA Cannot Comply.

The existing permit includes final effluent limits for mercury, aldrin, 4,4'-DDT, 4,4'-DDE, dieldrin, endrin, heptachlor, and heptachlor dioxide. These final limits should be only provided for reference and should not be enforceable. BACWA requests removal of these final concentration limits.

We are specifically concerned about mercury which is being addressed through the TMDL program. EPA Region 9 has provided an opinion that TMDLs cannot be used to delay the implementation of a final limit in a permit. This is an opinion of EPA Region 9, this is not a regulation adopted by either the state of California, nor the USEPA. We strongly object to having final limits and a Cease and Desist Order for mercury when we have worked tirelessly with the Clean Estuary Partnership (CEP), the Regional Water Board and the State Water Board to have a mercury TMDL adopted. Now BACWA members are being punished because a final TMDL has not been adopted. We urge the Water Board to question EPA Region 9's opinion.

3. BACWA Has Legal Concerns with the Mercury Mass Limit.

BACWA incorporates by reference earlier legal arguments made in BACWA petitions for review of Bay Area permits adopted from 2000 through 2003 (e.g. Petition for Review of Central Contra Costa Sanitary District's Permit, Appear No. OCC A-1399(a)), in order to preserve BACWA's legal rights to challenge the mercury mass limits should the mercury TMDL not be timely adopted or should it be adopted in a manner different than that proposed by the San Francisco Bay Regional Water Board in 2006. BACWA intends to withdraw this comment or any legal action taken to enforce this comment once acceptable mercury TMDL has been timely adopted and implemented.

4. The Technical Support Document (TSD) Should Be Used For the Ammonia Reasonable Potential Analysis.

BACWA appreciates that as a consequence of the ruling of the SWRCB on the EBMUD wet weather permit that the Water Board has responded quickly by including ammonia limits in BACWA member permits. We believe that the application of actual dilution is the correct approach precisely because ammonia is neither a persistent pollutant nor a bioaccumulative pollutant. BACWA commends the Water Board staff for using the best available information for the SFIA discharge to ensure that the most reasonable dilution factor is applied to this effluent standard. We disagree however with using dilution after the reasonable potential analysis rather than as part of the reasonable potential analysis.

(Page F-43)

The tentative order indicates that the driver for conducting a reasonable potential analysis for ammonia was the adoption of State Water Resources Control Board Order WQ 2007-0004 on May 1, 2007. In that order, the language regarding establishment of reasonable potential for ammonia which forms the basis for the ammonia effluent limits analysis in this tentative order is as follows:

"...the effluent can appropriately be characterized as having reasonable potential to exceed the ammonia objective.⁹⁰ [Footnote 90: See U.S. EPA's Technical Support Document for Water Quality-based Toxics Control (March 1991), EPA 505 2-90-001, 3.2 at page 50.]"

The State Water Resources Control Board used the Technical Support Document (TSD) to determine that reasonable potential for ammonia existed for Order WQ 2007-0004 (East Bay MUD remand order, upon which the proposed ammonia limits are based). The Regional Water Board has opted to use the State Implementation Policy (SIP) to determine reasonable potential for ammonia in this permit instead. Given that ammonia is not a water quality pollutant of concern in San Francisco Bay, the Regional Water Board is allowed to, and should use, the TSD, a USEPA-supported and SWRCB- supported reasonable potential determination approach.

5. The Compliance Schedule Action Plans in the Permit and in the Cease and Desist Order are Overly Stringent.

This permit includes compliance schedules for pollutants that have been banned for use or for which wastewater treatment plant effluents have been identified as non-significant sources. Additionally, each pollutant is already being addressed through an alternative regulatory strategy that will appropriately resolve beneficial use concerns for the San Francisco Bay. The compliance schedules are overly burdensome for every constituent, as specified below:

- <u>Dioxin</u> Dioxin congeners are characterized as persistent and stable. The dioxin congeners found in fish tissue samples, which form the basis for the dioxin 303(d) listing, are different than the congeners detected in publicly-owned treatment works. Given that the sources of dioxin are uncontrollable by municipal wastewater treatment plants and are primarily introduced through air deposition, the compliance requirements for dioxin reduction in the effluent will have little if any environmental benefit to reduce the concentrations of dioxin congeners found in fish tissue.
- <u>Mercury</u> The Regional Water Board has been in the process of developing a mercury total maximum daily load (TMDL) for at least 10 years. The mercury

TMDL approved by the Regional Water board contains requirements that have been developed in a meaningful way throughout the process of its development and deliberation. Bay Area POTWs are ready to implement the mercury TMDL through activities that will address impairment in San Francisco Bay. This is in contrast to the requirements in the Cease and Desist Order that requires extensive actions, including significant expenditures of public funds, within the next three to six months solely because the State Water Board has not yet approved the mercury TMDL. This timeline is completely unreasonable given the history of the TMDL process, and the insignificant contribution of mercury by municipal wastewater treatment plants to San Francisco Bay.

- <u>Cyanide</u> The Regional Water Board has adopted a site-specific objective for cyanide that will result in appropriate water quality objectives that are protective, technically feasible, and reasonable. Approval of the cyanide site-specific objective by the State Water Board, which must happen before approval by the Office of Administrative Law and USEPA, is currently stalled because State Water Board staff has been pulled to work on other initiatives. Cyanide is *not* a significant water quality issue for San Francisco Bay. Yet the Cease and Desist Order requires significant outlay of public funds on all kinds of activities to reduce cyanide from municipal wastewater effluent. These requirements are a waste of public resources.
- <u>Pesticides</u> Most if not all of the pesticides listed in the Cease and Desist Order were banned for use as a pesticide in the United State 19 years ago in 1988. Since then many have been banned in many other countries around the world as well. To include nine separate tasks to reduce these pesticides in municipal wastewater effluent is an irresponsible use of public resources.

For these reasons, the action plans should be revised to remove all activities related to installation of capital improvements. In addition, any pollution prevention activities should be identical to resolutions or orders already adopted by the Regional Water Board for specific constituents, such as mercury and cyanide. No new or different activities should be required for those constituents.

If the Regional Water Board is unwilling to remove all requirements related to capital improvements, then at a minimum the initiation of capital improvements should only be triggered if a quantified result, without any quality assurance/quality control issues, of the respective constituent, is observed.

BACWA appreciates the Regional Water Board's close attention to the comments made herein. I would be more than happy to meet with you to discuss our comments and concerns in more detail as you wish.

Respectfully submitted,

Mar

Michele Pla BACWA Executive Director

cc: BACWA Executive Board Robert Cole, BACWA Permits Committee Chair

D. Responses to Comments

CALIFORNIA REGIONAL WATER QUALITY CONTROL BOARD SAN FRANCISCO BAY REGION

RESPONSE TO WRITTEN COMMENTS

ON THE REISSUANCE OF WASTE DISCHARGE REQUIREMENTS AND ISSUANCE OF CEASE & DESIST ORDERS FOR

San Francisco International Airport Mel Leong Treatment Plant – Sanitary Plant and Industrial Plant 676 McDonnell Rd. San Francisco, CA 94128

The Tentative Orders for reissuance of the San Francisco International Airport Mel Leong Treatment Plant – Sanitary Plant, NPDES Permit No. CA0038318, and the Industrial Plant, NPDES Permit No. CA0028070, and respective Cease and Desist Orders were made available for public comment for 30 days from June 11, 2007, to July 11, 2007. The Regional Water Board received six pages of comments from the San Francisco International Airport. These comments covered both the Sanitary Plant permit and the Industrial Plant permit. We received one email comment from South San Francisco – San Bruno Water Quality Control Plant that also related to both permits. We also received five pages of comments from the Bay Area Clean Water Agencies (BACWA). These comments were directed to the Sanitary Plant, but are relevant to the Industrial Plant as well. To avoid duplication, the responses here apply to both the Sanitary Plant and the Industrial Plant.

San Francisco International Airport, July 11, 2007

P.O. Box 8097 San Francisco, CA 94128 Earnie Eavis, Deputy Airport Director

South San Francisco – San Bruno Water Quality Control Plant, July 3, 2007

195 Belle Air Road, South San Francisco, CA 94080 David Castagnola, Superintendent

Bay Area Clean Water Agencies (BACWA), July 10, 2007

P.O. Box 24055, MS 702, Oakland, CA 94623 Michele Pla, Executive Director

Comments were both substantive and editorial. Only substantive comments, those that would change the content of the Order, are addressed in depth. Generally, editorial comments were incorporated into the Revised Tentative Orders and the Cease and Desist Orders.

COMMENTS FROM SAN FRANCISCO INTERNATIONAL AIRPORT (SFIA)

General Comments in the July 11, 2007, Cover Letter referencing the Tentative Orders and Cease and Desist Orders for both the Sanitary Plant and the Industrial Plant. SFIA expressed concern that this permit required immediate compliance with calculated limits and that the SFIA will be in non-compliance upon issue of the permit. SFIA stated its concern that the impacts of the new permit could require new construction both for these plants and for other facilities with similar requirements, and this could have a significant impact on Bay Area POTWs. Giving this reason, SFIA requested a general moratorium until current Bay standards issues are resolved for mercury, dioxin, cyanide and ammonia. SFIA expresses concern that plans to address these constituents may not go as expected and SFIA would be forced into non-compliance and subject to enforcement or third party lawsuits.

Response to Cover Letter:

SFIA's concerns over final effluent limits in the permits with which it cannot comply were also raised in the July 10, 2007, letter from BACWA. Regional Water Board responses to these concerns are described in the Master Response to BACWA Comment 3 (Comment 2 for SFIA) and Comment 6 (Comment 5 for SFIA).

With respect to the requested moratorium, the Regional Water Board disagrees that this is appropriate. Re-issuance of these permits has already been delayed to consider and incorporate recent regulatory actions, specifically SWRCB Order WQ 2007-0004 (May 2007) reviewing the EBMUD Wet Weather Permit. U.S. EPA requires the Regional Water Board to re-issue permits in a timely manner and will not accept unnecessary delays. Existing permits for SFIA were issued more than 5-years ago, the statutory limit for permits.

Comments applicable to both Proposed Permits and both Cease & Desist Orders.

SFIA Comment a: Final Limits will not be achieved. SFIA claims that it will not be able to meet final limits for mercury, aldrin, 4,4'-DDT, 4,4'-DDE, dieldrin, endrin, heptachlor, and heptachlor epoxide and that these limits should be only for reference and not be enforceable. SFIA expresses particular concern over the final limits for mercury which is being addressed through the TMDL program. SFIA proposes that the December 13, 2006, letter from U.S. EPA to the Regional Board that notes final limits are required even if TMDLs are being developed is only an opinion that the Regional Water Board should question.

Response a: We received similar comments from BACWA and our responses to these concerns are provided in the Consolidated Response to BACWA Comment 3 (Comment 2 for SFIA).

SFIA Comment b: SFIA objects to including numeric final effluent limits for dioxin-TEQ. SFIA claims that that final effluent limit should be removed because there is no approved numeric water quality objective for dioxin-TEQ, no analytical method that can detect concentrations as low as the limit, and thus there is no value in developing a numeric limit. In addition, SFIA notes that dioxins in water result from air emissions and asserts that an offset provision should not be included because it is not a realistic alternative. In addition, SFIA comments that analysis for dioxins costs over \$1,000 for each sample and this creates a substantial burden with no compensating benefits.

Response b: We received similar comments from BACWA and our responses to these concerns, are provided in the Consolidated Response to BACWA Comment 2 (Comment 1 for SFIA). As regards the cost of each analysis, the Regional Water Board notes that with the new permit, there is one sampling location for the effluent from both the sanitary and the industrial plants. The monitoring program requires sampling and analysis twice per year, but with the new permit the number of samples is reduced by half. We do not consider these costs to be overly burdensome given the need for dioxins data to monitor compliance and complete reasonable potential analyses for the next permitting cycle.

SFIA Comment c: Dilution should be used for ALL constituents. SFIA notes that a local dilution factor will be used for ammonia but not for other constituents. SFIA interprets the SIP as allowing for dilution credits that could take precedence over Basin Plan policies, which, they claim, has an arbitrary 10:1 cap on the dilution factor. SFIA proposes that since application of the 10:1 dilution factor would have resulted in non-compliance for ammonia, the Regional Board waived this limit and allowed actual dilution for this one constituent. SFIA asserts that based on this, actual dilution should be allowed for all constituents.

Response c: As explained on pages F-35 and F-36 of the Fact Sheet, we granted full dilution for ammonia because the circumstances of ammonia discharge are different from the circumstances of other pollutants that have been given limits. Ammonia is a nonpersistent pollutant that is quickly dispersed and rapidly degraded. Since we have background concentrations from samples collected relatively close to the outfall, we can be reasonably confident in accounting for dilution. For other non-bioaccumulative pollutants discharged to the Bay, a more stringent dilution ratio of 10:1 is still required. This 10:1 dilution ratio is considered necessary because most pollutants persist in the Bay. Also SFIA shares its outfall with three other dischargers. In fact more than nine wastewater treatment plants discharge at least 200 million gallons of water per day into the same part of the Bay. Another pollutant, cyanide, like ammonia, also degrades rapidly. In the revised Tentative Order, we revised the effluent limit calculations for cyanide to account for greater dilution, as discussed further in the Consolidated Response to BACWA Comment 6 (Comment 5 for SFIA). For bioaccumuluative pollutants, no dilution credit is used in calculating WQBELs when no assimilative capacity exists in the receiving water.

SFIA Comment d: Amend Permit to clarify single violation at new monitoring location for combined flow. SFIA notes that a violation of an effluent limit from Point EFF-001A would result in a violation of both permits and asserts that an exceedance of an effluent limit should result in only one violation. SFIA proposes that each permit be amended to clarify this point, so that an exceedance would not be counted as violations of two permits. SFIA also suggests that the Board combine the permits into a single permit.

Response d: To simplify its monitoring efforts and reduce its monitoring costs, SFIA requested permission to monitor effluent from the two treatment plants at a location after the two effluents are combined. By doing so, violations are less likely because pollutant concentrations from one plant could be reduced by dilution from flows from the other plant. However, because there are two permits, each with its own effluent limits, we cannot count violation of these limits as a single violation. Historically, the two treatment plants have been permitted separately and combining the plants under one permit would add an unnecessary level of complexity to the permitting process for no water quality benefit.

SFIA Comment e: Ammonia. SFIA claims that the Board has assigned ammonia and cyanide as constituents of concern when previously there was consensus that these pollutants were unlikely to cause problems when discharged by POTWs. SFIA asserts that ammonia limits should be taken out of the Cease and Desist Order since SFIA can comply with these limits derived using the RPA.

Response e: We agree that references to ammonia should be removed from the Cease and Desist Order. Cyanide is addressed in comment **g** below.

SFIA Comment f: Mercury. SFIA comments that the Board has been developing a mercury TMDL for at least ten years and states that SFIA has the intention to implement the TMDL when approved. SFIA claims that the Cease and Desist Order requires extensive actions, including expenditures of public funds that would not be needed if the TMDL were in place. SFIA asserts that the Board should not set a limit based on objectives that are inappropriate and requests that mercury be taken out of the Cease and Desist Order.

Response f: We received similar comments from BACWA and our responses to these concerns are provided in the Consolidated Response to BACWA Comment 6 (Comment 5 for SFIA).

SFIA Comment g: **Cyanide.** SFIA comments that the Board has adopted a site-specific objective (SSO) for cyanide but claims this has not been finalized because of State Board inaction. SFIA also claims that cyanide is not a significant water quality issue for the Bay and has been commonly omitted from previous permitting because of a lack of monitoring data and the absence of risk to water quality. SFIA claims that the Cease and

Desist Order requires significant outlay of public funds to reduce cyanide from wastewater. SFIA asserts that it will not be able to comply with the expected final objective and proposes that the Board hold the limitation in abeyance until the SSO standard is in place and requests that cyanide be taken out of the Cease and Desist Order.

Response g: We removed cyanide from the Cease and Desist Order. We received similar comments from BACWA and our responses to these concerns are provided in the Consolidated Response to BACWA Comment 6 (Comment 5 for SFIA).

SFIA Comment h: Pesticides. SFIA comments that pesticides listed in the Cease and Desist Order have been banned from use in the U.S.A. since 1988. SFIA claims that the permit requires nine separate tasks to reduce these pesticides and that this is inappropriate and could be an irresponsible use of public resources, as the effluent limit was based on only one non-reproducible data point. SFIA notes that pesticides were not included in the EBMUD Remand Order and requests that pesticides be taken out of the Cease and Desist Order.

Response h: We received similar comments from BACWA and our responses to these concerns, are provided in the Consolidated Response to BACWA Comment 6 (Comment 5 for SFIA). Regarding the assertion that the Cease and Desist Order (CDO) should not include pesticides because they were not in the EBMUD remand order, the reason pesticides are in the CDO is not because of the EBMUD remand order. 4,4-DDE and dieldrin are in the CDO because SFIA demonstrated that it cannot comply with the final limits in the previous order. Since final limits were already imposed, no compliance schedule can be authorized. Therefore, a CDO is an appropriate vehicle to bring SFIA into compliance. Aldrin, 4,4-DDT, heptachlor, and heptachlor epoxide are in the CDO because the permit must end by May 18, 2010, and we predict SFIA may not be in compliance by that time. Therefore, a CDO is an appropriate mechanism to bring SFIA into compliance as soon as possible.

SFIA Comment i: Eliminate Cease & Desist Orders. SFIA comments that Cease and Desist Orders for both plants should be eliminated, or, if they are not eliminated, they should be modified to remove all requirements that may necessitate capital expenditures.

Response i: The Regional Water Board disagrees. Cease and Desist Orders are one of the enforcement mechanisms used by the Board to get a discharger into compliance with permit requirements. As indicated in the response to the comments in the cover letter, compliance schedules have to be enforceable. This can be achieved by use of a Cease and Desist Order that specifies the outcome required, not the means. References to capital expenditures would involve defining the means and would be inconsistent with Regional Water Board policy. We received similar comments from BACWA and our responses to these concerns are provided in the Consolidated Response to BACWA Comment 6 (Comment 5 for SFIA).

SFIA Comment j: Incorporation of BACWA Comments. SFIA states that it incorporates the Comments submitted by BACWA in its July 10, 2007 letter.

Response j: The Regional Water Board acknowledges the BACWA comments. Our responses to those concerns are provided in the Consolidated Responses to the BACWA Comments.

COMMENTS FROM OFFICE OF THE SUPERINTENDENT OF WATER QUALITY CONTROL, CITY OF SOUTH SAN FRANCISCO (SSF)

SSF Comment: The TO for SFIA – Sanitary, Table 8 lists the average monthly limit for cyanide at EFF-002 as 2.8 μ g/L. The corresponding CDO, Table 1 lists the limit as 3.2 μ g/L.

Response: We have removed cyanide from the Cease and Desist Order; thus, the comment no longer applies.

COMMENTS FROM BAY AREA CLEAN WATER AGENCIES (BACWA)

We received a comment letter from BACWA that specifically addressed the Tentative Order for the Sanitary Plant. At the same time, BACWA sent comment letters on the Tentative Orders and Tentative Cease and Desist Orders, for the Sausalito-Marin City Sanitary District and the Sewerage Authority of Southern Marin. Since there were common elements in the comments one consolidated response document was prepared to address all comments. This is titled Consolidated Response, and is attached.

CONSOLIDATED RESPONSE Bay Area Clean Water Agencies Written Comments

Item Nos. 8, 9, and 10

Sausalito-Marin City Sanitary District Sewerage Agency of Southern Marin San Francisco International Airport (Sanitary Plant)

The Regional Water Board received three comment letters from the Bay Area Clean Water Agencies (BACWA) regarding the Tentative Orders for the San Francisco International Airport (SFIA) (Sanitary Plant only), the Sausalito-Marin City Sanitary District (SMCSD), and the Sewerage Agency of Southern Marin (SASM), and the accompanying Cease and Desist Orders. Many of BACWA's comments are common to all three dischargers. Therefore, this Master Response replies to all of BACWA's comments here in one document. The comments are paraphrased below in *italics*, followed by our responses. For the full context of the comments, refer to the original comment letters.

BACWA Comment 1 (for SMCSD and SASM only)

An enforceable schedule for blending should not be included in the permit. A no feasible alternative analysis is not legally required. U.S. EPA's national blending policy is only a draft, and even the draft policy does not require an enforceable schedule to reduce the need for blending. These blending requirements should not be imposed in advance of national policy decisions.

Response: We disagree. In our view, requiring enforceable actions to reduce the need for blending is reasonable and consistent with existing federal laws and regulations (see 40 CFR 122.41(m)(4)), which require that dischargers document that there are no feasible alternatives to such bypasses as blending events. U.S. EPA developed draft guidance on this topic, and although the draft guidance is not legally enforceable, we consider it to be a useful tool as we interpret these federal laws and regulations. The provisions in the Tentative Order are necessary because dischargers need to show us the measures they are undertaking to minimize blending events so we can consider whether to allow blending the next time we reissue the permit. The schedules in the Tentative Orders were crafted to provide the dischargers with maximum flexibility in determining their preferred alternatives for minimizing blending events. Since SASM does not have a history of blending-related bypasses, we have removed the blending provisions in that Revised Tentative Order. SASM will nevertheless remain subject to 40 CFR 122.41 and thus will need to provide notice and undertake additional monitoring if blending even occurs.

BACWA Comment 2 (Comment 1 for SFIA)

BACWA objects to including numeric final effluent limits for dioxin-TEQ. There is no approved numeric water quality objective for dioxin-TEQ, and dischargers are unable to meet the dioxin TEQ limit. Moreover, no analytical methods can accurately detect dioxins at these levels. The dioxin sources are air emissions and combustion, neither of which these dischargers can control. Although an optional offset provision may provide an alternative to compliance with these limits, such a program does not currently exist.

Response: The numeric effluent limits for dioxin-TEQ are reasonable and appropriate. We derived them in accordance with 40 CFR 122.44(d)(1)(vi); they are based on the CTR objective for 2,3,7,8-TCDD and other relevant information. The Tentative Orders include dioxin-TEQ effluent limits because state and federal laws and regulations require them. By adopting the dioxin-TEQ limits, the Regional Water Board is complying with regulations implementing the Clean Water Act at 40 CFR 122.44(d), which require that permits include effluent limits for all pollutants that may be discharged at levels with a reasonable potential to cause or contribute to exceedances of water quality standards, including narrative objectives, such as the Basin Plan's bioaccumulation objective. The Basin Plan states, "Water quality-based effluent limits for the protection of the most sensitive beneficial uses of the receiving water."

Dioxin and similar compounds have bioaccumulated in San Francisco Bay fish in violation of the Basin Plan's narrative bioaccumulation water quality objective. Therefore, a numeric effluent limit is appropriate to protect San Francisco Bay's beneficial uses, which the bioaccumulation objective is intended to preserve. We used Toxic Equivalency Factors (TEFs) published by U.S. EPA and the World Health Organization, together with the CTR water quality objective for 2,3,7,8-TCDD (the most toxic of the dioxins), to translate the Basin Plan's narrative bioaccumulation objective into numeric water quality-based effluent limits.

We do not intend to enforce compliance with the dioxins limits in situations where we cannot determine whether the limits are exceeded. However, neither 40 CFR 122.44(d) nor the Basin Plan allows consideration of whether analytical methods can actually measure dioxin-TEQ at concentrations as low as the limits. The Basin Plan states, "…when pollutant concentrations in waters are relatively low, the limits of quantification will be taken into account in determining compliance with, rather than the calculation of, effluent limits." Following this policy and the State Implementation Policy's Minimum Level (ML) concept, we developed effluent limits consistent with the water quality objective. We will use analysis-based Minimum Levels for compliance determination and enforcement.

We disagree that dioxins cannot be controlled. U.S. EPA resolved this issue by placing San Francisco Bay on the 303(d) list of impaired waters due to dioxin concentrations in fish and other aquatic organisms. The Basin Plan states, "Controllable water quality

factors are those actions, conditions, or circumstances resulting from human activities that may influence the quality of the waters of the State and that may be reasonably controlled." Air emissions, which are created through combustion, are a source of dioxins, but wastewater treatment plants are also sources of dioxins. Dioxins in wastewater are primarily a result of human activity and their discharge to waters can be controlled by removing solids from wastewater (dioxins are hydrophobic and bind to particles). Additional dioxin removal could result from plant upgrades. This could be burdensome and may not be cost effective at this time; however, such actions could be necessary in the future.

We acknowledge that a formal mass offset program does not currently exist. The Tentative Order refers to such a program simply as one possible means to overcome any technical infeasibility in meeting the dioxin-TEQ limits.

BACWA Comment 3 (Comment 2 for SFIA)

BACWA has concerns about including final effluent limits in the permit with which dischargers cannot comply. The permits include effluent limits for mercury, selenium, cyanide, and various pesticides, but the dischargers cannot comply with them. Requiring unachievable final limits for compounds that are awaiting TMDLs (mercury, selenium, and certain pesticides) or site-specific objectives (cyanide) is inappropriate. U.S EPA opines that TMDLs cannot be used to delay implementation of final limits through compliance schedules, but BACWA urges the Water Board to challenge U.S. EPA's assertion. BACWA objects to having final limits and Cease and Desist Orders for pollutants for which it has worked with the Water Boards to have TMDLs adopted.

Response: We see no basis for removing any final effluent limits from the permits. The State Implementation Policy's prescriptive measures require that we include these limits because there is reasonable potential for the discharges to contain these pollutants at levels that could adversely affect water quality. The dischargers' inability to immediately comply with certain water quality-based limits does not obviate the requirement for effluent limitations for pollutants that have a reasonable potential to cause or contribute to exceedances of water quality standards. We recognize that some dischargers will be unable to immediately comply with certain limits. The accompanying Cease and Desist Orders address this foreseeable noncompliance. While the eventual adoption of TMDLs for mercury, selenium, and some pesticides and site-specific objectives for cyanide will likely require the recalculation of limits, we cannot legally delay implementation of existing water quality standards.

In a December 2006 letter to the Regional Water Board, U.S. EPA stated that the purpose of a compliance schedule could not be to allow time for such regulatory actions as TMDLs. Compliance schedules must be crafted to give dischargers time to undertake actions to meet water-quality based effluent limits. State Water Board Order WQ 2007-0004 (May 2007) reinforced U.S. EPA's position, stating that compliance schedules must contain an enforceable sequence of actions leading to compliance with effluent limits. The State Water Board specifically noted that U.S. EPA had formally disapproved the State Implementation Policy's provisions on TMDL-based compliance schedules in a October 2006 letter.

Although the Cease and Desist Orders require that the dischargers meet their effluent limits, the Cease and Desist Orders are constructed such that, when applicable TMDLs and site-specific objectives become effective, and the new effluent limits based on them, provisions of the Cease and Desist Orders related to these pollutants will cease to be in effect.

BACWA Comment 4 (Comment 3 for SFIA)

BACWA has legal concerns with the mercury mass limit. BACWA incorporated by reference earlier legal arguments it made in its petitions regarding other San Francisco Bay Region permits to preserve its rights to challenge the mercury mass limits if a mercury TMDL is not adopted as expected. BACWA intends to withdraw this comment once an acceptable mercury TMDL is adopted.

Response: BACWA's reference to prior comments is vague. It lacks the specificity necessary for us to respond in detail. Nevertheless, we stand by our decision to include mercury mass limits. The State Water Board has upheld the Regional Water Board's imposition of mercury mass limits on all four occasions when it reviewed this issue. Specifically, the State Water Board upheld mercury mass limits in its decisions on the permits for Tosco (WQ 2001-06), Napa (WQ 2001-16), Chevron (WQ 2002-0011), and East Bay Municipal Utility District (WQ 2002-0012). Since the State Water Board adopted the Mercury TMDL on July 17, 2007, and we expect the California Office of Administrative Law and U.S. EPA to approve it (U.S. EPA has expressed its support for the TMDL), we consider this comment to be withdrawn.

BACWA Comment 5 (Comment 4 for SFIA)

The Technical Support Document (TSD) should be used for the ammonia reasonable potential analysis. BACWA agrees that dilution should be taken into account in developing ammonia effluent limits because ammonia is neither persistent nor bioaccumulative. However, it disagrees with considering dilution only after the reasonable potential analysis has been completed. The Regional Water Board conducted reasonable potential analyses for ammonia because of State Water Board Order WQ 2007-0004, in which the State Board found, "...the [East Bay Municipal Utilities District] effluent can appropriately be characterized as having reasonable potential to exceed the ammonia objective.⁹⁰" Its reference to footnote 90 cites U.S. EPA's Technical Support Document for Water Quality-based Toxics Control. Because the State Water Board used the Technical Support Document to determine reasonable potential for ammonia in the context of that order, the Regional Water Board should also use it, instead of the State Implementation Policy as done here. **Response:** Following the State Implementation Policy (SIP) methodology to evaluate reasonable potential for ammonia makes more sense than using U.S. EPA's Technical Support Document (TSD). The Basin Plan directs us to use the SIP to calculate effluent limits for selected toxic pollutants (e.g., the criteria pollutants). It makes sense that we would take a similar approach for ammonia. Regardless of how we conduct our reasonable potential analyses, the limits are calculated in the same way, taking dilution into account as appropriate. The purpose of the reasonable potential analyses is to determine which (i.e., how many) dischargers need limits.

A reasonable potential analysis can be performed using either the SIP or TSD methodology. The SIP is more conservative than the TSD because the SIP does not account for dilution in its reasonable potential analysis methodology. Therefore, with the SIP, more dischargers get limits. These additional dischargers are relatively less likely to encounter problems complying with their limits. In our view, this approach allows us to better oversee the dischargers and more effectively monitor for any water quality concerns. Moreover, we already use the SIP methodology to complete the reasonable potential analyses for every other pollutant, and we see no reason to use a different method just for ammonia.

We disagree that the State Water Board Order WQ 2007-0004 instructed the Regional Water Board to use the TSD for reasonable potential analyses. The State Water Board referred to the TSD in a footnote to its findings when reaching its conclusion that there was reasonable potential for ammonia at the East Bay Municipal Utilities District wet weather facilities. This was only an example, and Order WQ 2007-0004 does not mandate the use of the TSD for determining reasonable potential for ammonia.

BACWA Comment 6 (Comment 5 for SFIA)

The compliance schedule action plans in the permit and in the Cease and Desist Orders are overly stringent. The permits include compliance schedules for pollutants that have been banned or for which wastewater treatment plants are non-significant sources. Many of these pollutants are already being addressed through alternative regulatory strategies. Therefore, the requirements are overly burdensome.

- Mercury—Dischargers are ready to implement the mercury TMDL, but the Cease and Desist Order requires extensive actions, including significant expenditures of public funds, within the next three to six months.
- Cyanide—Approval of the cyanide site-specific objective by the State Water Board is stalled at the State Water Board. The Cease and Desist Order requires significant outlay of public funds on all kinds of activities to reduce cyanide from municipal wastewater effluent.

- Pesticides (SFIA and SMCSD only)—To include nine separate tasks to reduce pesticides in municipal effluent because of only one non-quantified, non-reproducible data point is a waste of public resources.
- Dioxin (SFIA and SMCSD only)—The dioxin congeners found in fish tissue samples, which form the basis for the dioxin 303(d) listing, are different than the congeners detected in publicly-owned treatment works. The sources of dioxin are uncontrollable; therefore, the requirements for dioxin reduction will have little environmental benefit.
- Selenium (SMCSD only)—The activities being required for selenium are inappropriate because a TMDL for selenium will be developed in the future. Significant studies and capital improvements are premature. Quality control for sampling and analysis should be investigated first and further actions taken only if warranted.

The required action plans should be revised to remove all activities related to capital improvements. In addition, any pollution prevention activities should be identical to those required through resolutions or orders already adopted by the Regional Water Board for specific constituents, such as mercury and cyanide. At a minimum, the initiation of capital improvements should only be triggered if a quantified result of the respective constituent is observed.

Response: We are not removing the activities related to capital improvements from the Tentative Orders and Cease and Desist Orders. The purpose of these orders is to ensure compliance with final effluent limits by requiring specific tasks that will achieve this goal. These tasks are sequential, and the requirements of each task depend on the outcome of the previous tasks. The time frames are reasonable because they provide time to investigate alternatives to capital improvements before they require consideration of capital improvements. Capital improvements are only required if, by February 2011, other efforts to comply with the effluent limits have been unsuccessful. We are committed to working with the dischargers to implement measures that result in compliance while minimizing unnecessary public expenditures.

We agree that capital improvements should only be required when effluent data clearly exceed effluent limits. For many pollutants, one of the first prescribed actions is to investigate sample collection, sample handling, and analytical laboratory quality assurance and quality control practices to ensure that analytical results are accurately determined and reported. We encourage all dischargers to adopt rigorous sampling and analytical protocols. This would reduce false or questionable results and ensure that reasonable potential analyses, effluent limit calculations, and treatment option selection are based on sound data. We have also revised the Cease and Desist Orders, as follows, to clarify that capital improvements are only required when discharge data continue to show that the discharges are out of compliance:

If by February 28, 2011, <u>discharge data continue to show the discharge is out</u> of compliance (as defined in 2.4.5. of the State Implementation Policy) the above actions have not successfully brought the discharge into compliance with <u>the all</u> Permit effluent limits, submit a report, by the deadline for this action, identifying more aggressive actions to ensure compliance. These actions shall include, but not be limited to, reviewing options for pretreatment and upgrades to the treatment plant....

Responses to the comments on specific pollutants are provided below:

- Mercury—The Cease and Desist Orders do not require significant expenditures of public funds related to mercury within the next three to six months. Until 2011, the Cease and Desist Orders require a pollution prevention strategy that entails source identification and reduction. These actions are similar to what will be necessary to implement the Mercury TMDL. We expect the Mercury TMDL to be adopted before 2011. U.S. EPA has indicated that it may approve the Mercury TMDL as soon as April 2008. When it does, we expect that a mercury watershed permit will supersede all the mercury provisions in these permits. The Cease and Desist Orders contain explicit exceptions to all mercury-related requirements in the event that a mercury watershed permit becomes effective. We have adjusted the Cease and Desist Order time schedules slightly to reflect the TMDL timeline, so discharges may not need to complete any of the mercury-related actions in the Cease and Desist Order.
- **Cyanide**—We revised the cyanide limits in the Sausalito-Marin City Sanitary District permit and the two San Francisco International Airport permits. We expect these dischargers to now be able to comply with these new limits; therefore, cyanide-related requirements have been removed from the respective Cease and Desist Orders.

Cyanide is like ammonia in that it is a non-persistent pollutant that quickly disperses and degrades in the receiving water. We granted "full" dilution credit of 74:1 for the Airport and 84:1 for the District when calculating the ammonia limits. In the revised Tentative Orders, we now apply a greater dilution credit for cyanide, too, but the dilution factor is slightly less to reflect a mixing zone that is as small as practicable consistent with the SIP Section 1.4.2.2, and as required by antidegradation policies. The different approach for cyanide (versus ammonia) reflects the fact that cyanide has been regulated in permits for decades in this region. Our approach for cyanide is more stringent than our approach to ammonia to comply with antidegradation policies. Since the background documentation for the proposed cyanide site-specific objectives included an antidegradation analysis, which concluded that certain effluent limitations resulting from implementation of the site-specific objectives would not degrade water quality, the dilution credit now used in the revised Tentative Orders is the dilution credit that results in effluent limits no greater than those identified in the site-specific objectives documents for this Discharger. Moreover, consistent with the site-specific objective conclusion on antidegradation, to further ensure that water quality is not degraded, the Revised Tentative Order requires a cyanide action plan similar to that proposed with the site-specific objective.

We did not change the cyanide limits in the Sewerage Agency of Southern Marin permit, or the cyanide-related requirements of that respective Cease and Desist Order, because it did not provide a dilution study with its application for permit reissuance to justify greater dilution. Nevertheless, its Cease and Desist Order does not require significant expenditures of public funds related to cyanide during the early phases of its time schedule. Until 2011, the Cease and Desist Order requires improvements in sample handling and analysis, and a pollution prevention strategy that entails source identification and reduction. The requirements during this period are substantially similar to actions likely to be required to implement the cyanide site-specific objectives. We expect the cyanide site-specific objectives to be adopted before 2011, at which point the alternative cyanide limits specified in the permit will become effective. The Cease and Desist Order also contains an explicit exception to all cyanide-related requirements in the event that the alternative limits become effective.

- Pesticides (aldrin, chlordane, 4,4-DDT, 4,4-DDE, dieldrin, heptachlor, and heptachlor epoxide)—The dischargers' data demonstrate reasonable potential for several legacy pesticides. Despite their arguments that the data were erroneous, the dischargers have provided no substantive evidence to conclude that their data misrepresent actual concentrations found in their discharge. In any case, the Cease and Desist Orders require improvements in sample handling and analysis, and implementation of a pollution prevention strategy that entails source identification and reduction. Because these pesticides have been banned for many years, we expect that sampling and analysis improvements may be sufficient to demonstrate compliance. If not, source identification and reduction will be very important. The revised Cease and Desist Orders explicitly state that actions related to capital improvements will not be required if the discharger can demonstrate that it is no longer out of compliance by 2011.
- **Dioxin**—The dischargers cite no evidence to support their assertion that the dioxins in San Francisco Bay fish are different (i.e., come from a different source) than the dioxins discharged by wastewater treatment plants. As explained in our response to BACWA Comment 2 (Comment 1 for SFIA), dioxins are controllable. The State Water Board, in its recent East Bay Municipal Utilities District remand order (Order WQ-2007-0004), did not address the Regional Water Board's approach to final limits and compliance schedules for dioxin-TEQ. These Tentative Orders are consistent with the approach we have taken with recent permits.
- Selenium—The SMCSD Cease and Desist Order does not require significant expenditures of public funds related to selenium during the early phases of its time schedule. Until 2011, the Cease and Desist Order requires improvements in sample handling and analysis, and a pollution prevention strategy that entails source identification and reduction. We are proceeding with development of a selenium TMDL. Nevertheless, as discussed above under BACWA Comment 3, we cannot delay implementing the selenium limit solely to accommodate the time needed to complete the TMDL.

BACWA Comment 7 (for SMCSD and SASM only)

A pollution prevention program should not be required for this small permittee.

SMCSD and SASM do not have Pollution Prevention programs because their flows are less than 5 mgd. The permits should not require regionally developed pollutant minimization programs. Significant pollution prevention activities are already required as part of the compliance schedules and Cease and Desist Orders.

Response: While the level of effort should be less for small dischargers compared to large ones, all municipal wastewater treatment plants should develop and implement pollution prevention programs. We are committed to working with dischargers in this effort and will temper our expectations based on each discharger's size and resources. Additionally, these requirements are not burdensome because they are all narrative and give each discharger wide discretion to identify the pollutants for which it will pursue a pollution prevention program, and the actions it will take for those pollutants. In fact, the only concrete requirement is for the submittal of an annual report. Moreover, with certain pollutants for which the discharger cannot immediately comply, like mercury, the Cease and Desist Order (and, for mercury, the proposed permit implementing the mercury TMDL) also require pollution prevention requirements in the permit is that they provide a consistent structure and format for pollution prevention programs regionally.