Status of the Central Valley Salt & Nitrate Management Plan





Agenda Item #14

Central Valley Water Board Meeting 16 April 2015

Presenters

Jeanne Chilcott Central Valley Water Board

Phoebe Seaton Leadership Counsel for Justice and Accountability

David Cory Central Valley Salinity Coalition

Debbie Webster Central Valley Clean Water Association

Outline

- CV-SALTS Background
- CV-SALTS Approach & Management Zone
- Implementation Strategy
 - Addressing Nitrate Drinking Water Issues
 - Sustainable Salt Management
 - Connections with other developments
- Next Steps and Future





- Collaborative Basin Planning Effort
- Utilizing Stakeholder Process to Develop Salinity and Nitrate Management Plan

Central Valley Salt Issues



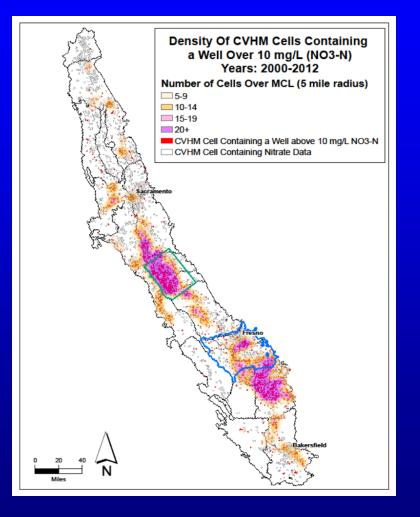
More salt enters the region than leaves

- Impacts (current/legacy)
 - Agricultural Production
 - Drinking Water Supplies
- Economic Cost
 - Direct Annual: \$1.5 Billion
 - Statewide annual income impact: \$3.0 Billion
- Diverse Sources

Agenda Item #14

Central Valley Water Board Meeting 16 April 2015

Central Valley Nitrate Issues



- <u>Legacy Conditions</u>
- <u>Current Loading</u>
- <u>Direct Impacts</u>
 Drinking Water Supplies
- Economic Costs
 - Treatment
 - Alternate Supply
- <u>Diverse Sources</u>

CV-SALTS Goals

Safe Drinking Water in Areas with Nitrate Impacted Groundwater





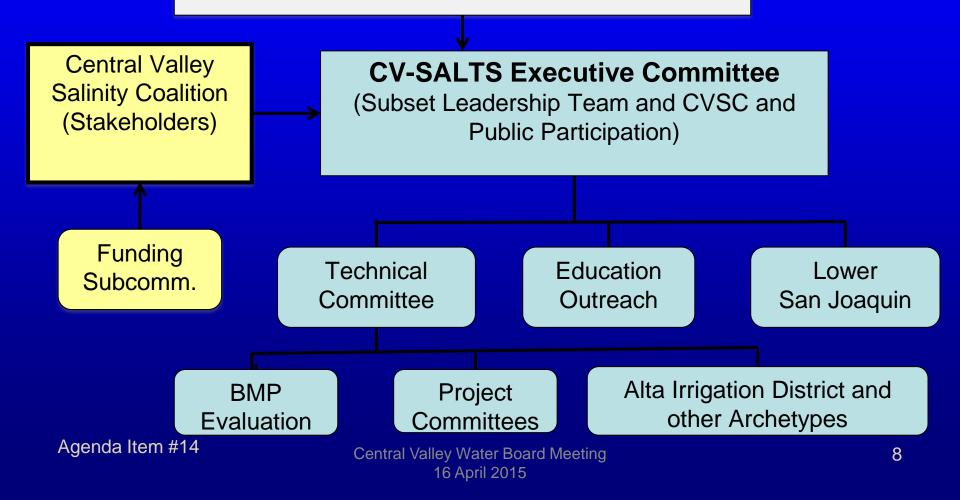
Environmental and Economic Sustainability

Agenda Item #14

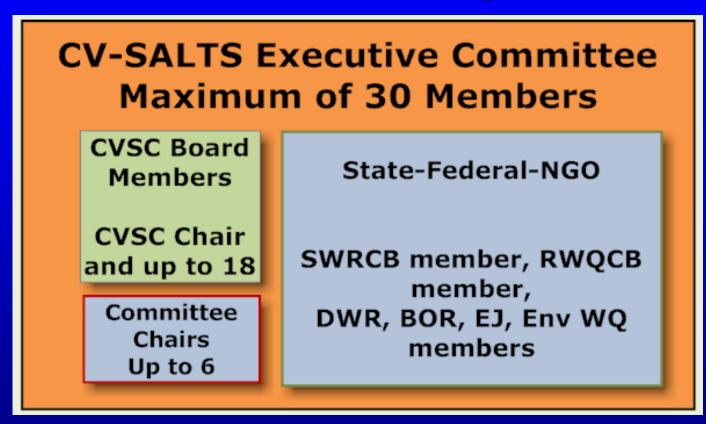
CV-SALTS Organization

Leadership Team

(State/Federal Agencies and Stakeholders)



CV-SALTS Executive Committee Membership



All Meetings are Noticed and Open to the Public

Agenda Item #14

CVSC 28 Member Benefit Non-Profit

- County of San Joaquin
- City of Stockton
- Stockton East Water District
- The Wine Institute
- City of Tracy
- California Rice Commission
- City of Manteca
- City of Modesto
- San Joaquin River Group
- City of Vacaville
- City of Fresno
- City of Davis
- Westlands Water District
- California Resources Corporation

- California Association of Sanitation
- Central Valley Clean Water Association
- California League of Food Processors
- Tulare Lake Drainage District/ Tulare Lake Basin Water Storage District
- San Joaquin Valley Drainage Authority
- Sacramento Regional County Sanitation
- Western Plant Health Association
- East San Joaquin Water Quality Coalition
- California Cotton Growers and Ginners
- Southern San Joaquin Valley Water Quality Coalition
- Northern California Water Association
- Dairy CARES/Western United Dairymen
- Pacific Water Quality Association
- Los Angeles County San District

2015 Policy Discussion Topics

Alternative Compliance Strategies

- Management Zones for Nitrate and/or Salt
- Interpreting narrative AGR objective

 Guidance for utilizing Secondary MCLs as Water Quality Objectives

• Factors to consider when evaluating antidegradation

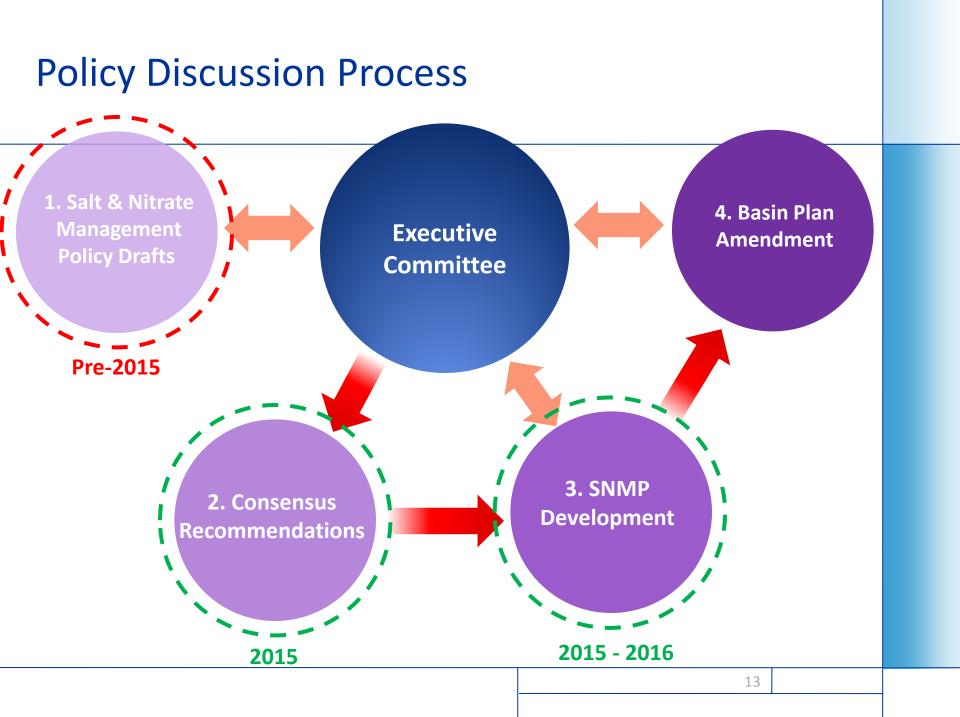
- BPTC; "best efforts; economically achievable
- Maximum Benefit

2015 Policy Discussion Topics

Integration with other state policies

- Conservation
- Recycled water
- Drought
- Stormwater harvest,
- Groundwater Sustainability Act

Extending and expanding variance and exceptions policies



Technical Foundation

Data Compilation and Modeling

- ✓ Conceptual Model
- ✓ GIS Beneficial Use/ AGR Zone Efforts
 Beneficial Use
- Tulare Lake Groundwater
- MUN in Ag Dominated Waterbodies
 Water Quality Objectives
- ✓ Aquatic Life
- ✓ Stock Watering
- ✓ Salt Effects on Irrigated Ag
- ✓ Salt Effects on MUN
- Lower San Joaquin River

Implementation

- SSALTS (Accumulation/Transport)
- > Alternate Compliance Strategy (Current & Legacy Nitrate)



Agenda Item #14

Central Valley Water Board Meeting 16 April 2015

Technical Area	Primary Activities	SNMP Support	2012	2013	2014	2015	2016 (May) Final SNMP
Conceptual Model Development	Initial Conceptual Model	Source identificationAssimilative capacityLoading estimates		\rightarrow			
	Phase 2	 Preliminary SNMP (technical elements) Background WQ/ assimilative capacity calculation methods Management zone study 					
	Phase 3	 Antidegradation analysis Monitoring/Surveillance plan Economics analysis 					
Data Development	GIS – Phase 2	Baseline database					
	Agriculture Zone Mapping	AGR implementation tools	1	1			
Beneficial Use Studies	Tulare Lake Bed MUN Archetype	MUN implementation tools		: :	:	:	
	MUN Beneficial Use in Agriculturally Dominated Water Bodies Archetype	MUN implementation tools		:			•
Water Quality Objectives	Salinity-related Effects on Agricultural Irrigation Uses Salinity Effects on MUN-related Uses of Water	 Evaluation of science behind establishment of salinity related abjectives 					
	Stock Watering Study Aquatic Life Study	objectives					
Implementation Planning	Strategic Salt Accumulation Land and Transport Study (SSALTS) Salt/Nitrate Management Alternatives Assessment	 SNMP implementation measures to manage salt and nitrate on a sustainable basis 				→	
Lower San Joaquin River Committee	Technical Analyses (salt loading characterization, modeling) Basin Planning Activities (WQOs, SED, economics, monitoring, implementation)	 Coordination with CV-SALTS SNMP development activities to ensure consistency 					

Technical Area	Primary Activities	SNMP Support	2012	2013	2014	2015	2016 (May) Final SNMP
Conceptual Model Development	Initial Conceptual Model	Source identificationAssimilative capacityLoading estimates		\rightarrow			
	Phase 2	 Preliminary SNMP (technical elements) Background WQ/ assimilative capacity calculation methods Management zone study 					
	Phase 3	 Antidegradation analysis Monitoring/Surveillance plan Economics analysis 					
Data Development	GIS – Phase 2	Baseline database					
	Agriculture Zone Mapping	AGR implementation tools		1			
Beneficial Use Studies	Tulare Lake Bed MUN Archetype	MUN implementation tools		:	:		
	MUN Beneficial Use in Agriculturally Dominated Water Bodies Archetype	MUN implementation tools		:			
Water Quality Objectives	Salinity-related Effects on Agricultural Irrigation Uses	 Evaluation of science behind establishment of salinity related objectives 					
	Salinity Effects on MUN-related Uses of Water						
	Stock Watering Study						
	Aquatic Life Study						
mplementation	Strategic Salt Accumulation Land and Transport Study (SSALTS)	 SNMP implementation measures to manage salt and nitrate on a sustainable basis 					
Planning	Salt/Nitrate Management Alternatives Assessment						
	Technical Analysis (salt loading						
Lower San Joaquin River Committee	characterization, modeling) Basin Planning Activities (WQOs, SED, economics, monitoring, implementation)	 Coordination with CV-SALIS SNMP development activities to ensure consistency 					

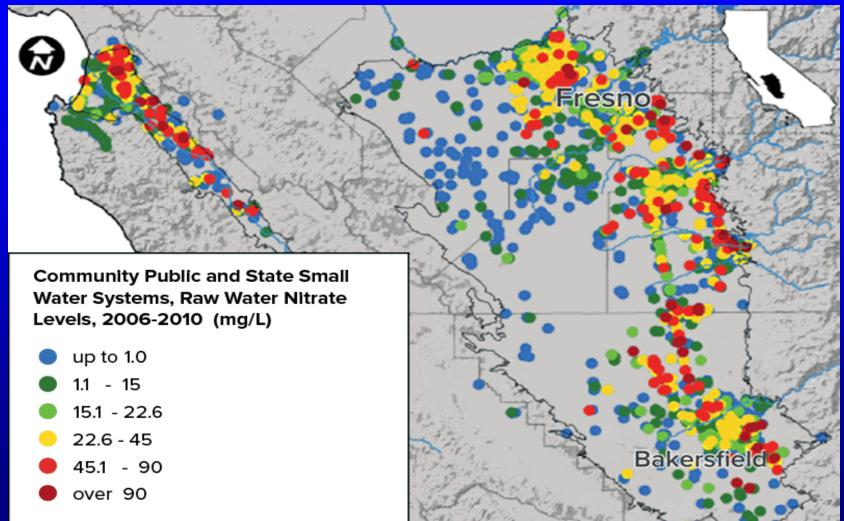
Implementation Strategy

- Addressing Nitrate Drinking Water Issues and remediation
 - Current Tools
 - Management Practice Implementation for current and future sources
 - Additional Tools
 - Alternative Compliance
 - Management Zones
- Sustainable Salt Management

Effective Groundwater Protection Program is Needed

- Nitrate contamination in groundwater is widespread
- Nitrate contamination has serious health implications
- Nitrate contamination undermines financial security for lower income residents
- Still uncertainty about the extent and degree of nitrate contamination

Nitrate in Raw Water



Agenda Item #14

Central Valley Water Board Meeting 16 April 2015

The Economic Burden of Nitrates

- Families spent an average of 4.6% of household income on drinking water*
 - Households spent an average of > \$30 on filters /bottled water <u>in</u> <u>addition</u> to monthly water*
- 95% of families one community paid over the affordability standard (1.5% of household income) for drinking water*
- Burdens fall hardest on small communities without economies of scale necessary to treat water and on communities reliant on domestic wells

*From "The Human Cost of Nitrate Contamination", a study of four representative communities

Agenda Item #14

And There is Much We Still Don't Know

- Counties, State don't maintain adequate information regarding state small and private wells
- 2 million Californians and an estimated 20% of rural Region 5 residents -- are not served by a public water system

All Impacted Residents Need Safe Drinking Water Now

Mitigation of Nitrate Contamination (Alternative Compliance Projects)

- Must mitigate both
 - Nitrate Contamination that causes / contributes to MCL exceedances
 - Nitrate Contamination that increases the cost of providing or acquiring drinking water
- Provide the best solution to provide currently impacted communities with safe and affordable drinking water
- Provide permanent solutions for communities / residents that will not have access to affordable, safe drinking water over the long term

16 April 2015

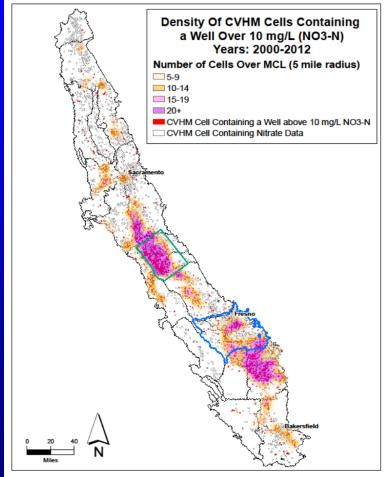
Protect current and future MUN Beneficial Use
Agenda Item #14
Central Valley Water Board Meeting

Restore Aquifers for Beneficial Uses Within An Enforceable Time Frame

- Include measurable, enforceable timelines and milestones to ensure restoration of impacted aquifers to Beneficial Uses
- Ensure that Pollution does not disproportionately impact lower income communities and communities of color
- Identify and require best management practices for nitrate application and management

Addressing Nitrate in Drinking Water

- Addressing current sources
- Addressing legacy nitrate will take years (decades)
- User protection needs to occur much sooner
- Current regulatory scheme could result in prohibited discharges without addressing drinking water
- Irrigated lands and dairy order are key strategies
 Agenda Item #14
 Central Valle



Current System: <u>Key State</u> <u>Board Orders that Control WDRs</u>

- Order No. 73-4 Rancho Caballero
 (WDRs must implement Basin Plan)
- Order No. 81-5 City of Lompoc
 - (Sets principles for establishing limits depending on if constituent is in receiving water above or below the water quality objective)
- Order No. 88-12 San Diego Co. Milk Producers
 (May need to prohibit the discharge)

<u>Order No. 88-12 – San Diego Co.</u> <u>Milk Producers</u>

- Water exceeds objectives, thus limits are required
- Limits could be applied beneath root zone of irrigated field or at point of discharge
- But, in this case, dairy unable to meet potential limits
- Unless new data and information is provided showing assimilative capacity, discharges should be prohibited

Need Alternative Compliance Strategy

- Would give Regional Board authority to permit discharges that cannot meet objectives
- Prioritize:
 - 1. Safe Drinking Water
 - 2. Reduce Ongoing Impacts
 - 3. Managed Restoration

Used at Regional Water Board Discretion

Agenda Item #14



Potential Regulatory Pathways

Traditional	Alternative Compliance
Meet water quality objective or better at first encountered groundwater	Conditional allocation of groundwater assimilative capacity; alternative compliance project; exceptions
Board adopts:Compliance ScheduleProhibition	 Discharger(s) proposes actions, jointly with local water users, that allow continued operations while implementing: Source control User Protection with Planned Managed Restoration and timelines Enforceable through WDR requirements

Alternative Compliance Strategy

Alterative Compliance Project

 Allows responsible discharge, along with proposed alternative compliance project (e.g., well-head treatment, point of use treatment, connection to surface water supply), to result in better user protection than if discharge were prohibited

Antidegradation Analysis Requirement

 Must show maximum benefit to people of the state, cannot unreasonably impact beneficial uses

Benefits of Alternative Compliance Strategy

- Addresses nitrate drinking water issues sooner – becomes an enforceable provision in WDR
- Provides immediate relief to impacted water users and protects the Central Valley's economy better than prohibition of discharge
- Provides for implementation of long-term compliance strategies and managed restoration

Agenda Item #14

Alternative Compliance -Management Zone Concept

- Defined basin or area
- Voluntary request to the Regional Board to take ownership of water supply, quality and supports dischargers needs in the region
- Includes most or all of the dischargers, groundwater producers, disadvantaged communities
- Links to IRWM Planning Areas and Groundwater Sustainability Agencies

Agenda Item #14



Alternative Compliance -Management Zone Concept

- Opportunity to utilize assimilative capacity for maximum benefit across the management zone
- Requirement to ensure drinking water supply quality for currently impacted water users
- Minimizes costs and maximizes benefits to community and water users

Ongoing Nitrate Actions in Existing WDRs

• POTWs, Dairy, Industry

- Effluent & Groundwater Limitations
- Monitoring
- Compliance and Enforcement Actions
- Ag
 - Groundwater Assessment Reports
 - Farm Evaluation Reports
 - Nitrogen Management Plan
 - Grower Outreach & Education

SSALTS – Identify Sustainable Salt Management Alternatives

- SSALTS investigating:
 - Magnitude of the problem
 - Requirements to achieve sustainability
 - Available salt management tools now vs. future
 - Implementation measures for inclusion in the SNMP

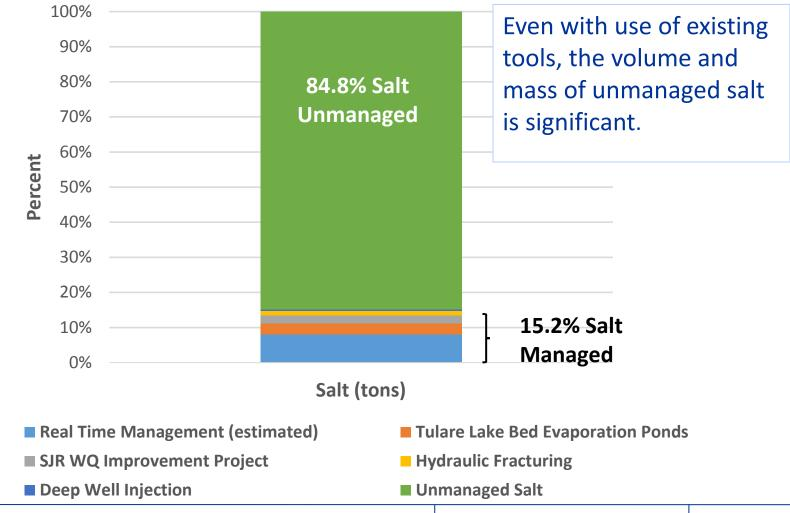




Key Salt Management Alternatives

Treatment & Salt Recovery Technology	Brine Disposal and Storage
 Mature Technologies Reverse Osmosis Ion Exchange Lime Softening Evaporation Ponds Emerging Technologies Smart Integrated Membrane System (SIMS) WaterFX Aqua4 System – Multi-effect Distillation Zero Discharge Distillation by Veolia – Electrodialysis Metathesis New Sky Energy – Temperature Control and Electrodialysis Element Renewal – addition of polymers to remove trace elements 	 Brine Supply for Hydraulic Fracturing Deep Well Injection Salt Management Disposal Areas Landfills Dedicated Disposal Sites San Joaquin River Improvement Project San Joaquin River Real Time Management Transport Brine Out of Valley Truck/Rail Brine Regulated Brine Line Bay Area WWTP New, permitted Bay Area Outfall

Achieving Salt Sustainability – Example Scenario from Southern Part of Central Valley

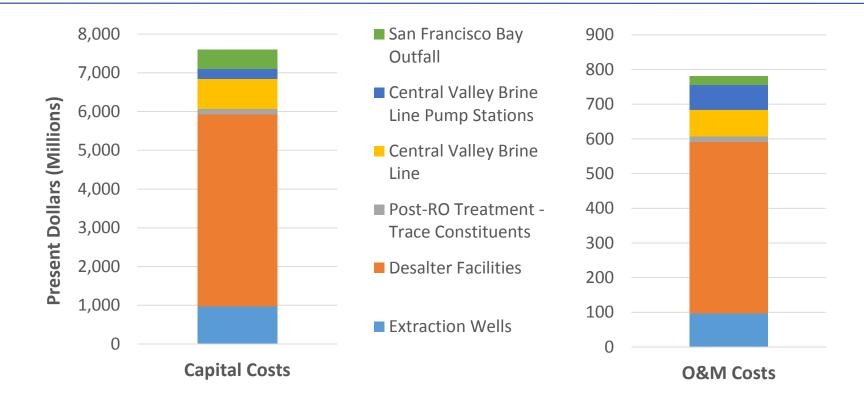


Achieving Sustainability Requires Having the Means to Move Salt Out of the Central Valley

- Central to all evaluated salt management alternatives is a *regulated Central Valley brine line*
- Concept level analysis completed
 - Alternative Central Valley routes
 - Preliminary Brine Discharge Alternatives
 - Via existing East Bay Municipal Utility District outfall
 - Via an alternative outfall to San Francisco Bay
 - Concept-level cost estimate –
 Capital and O&M

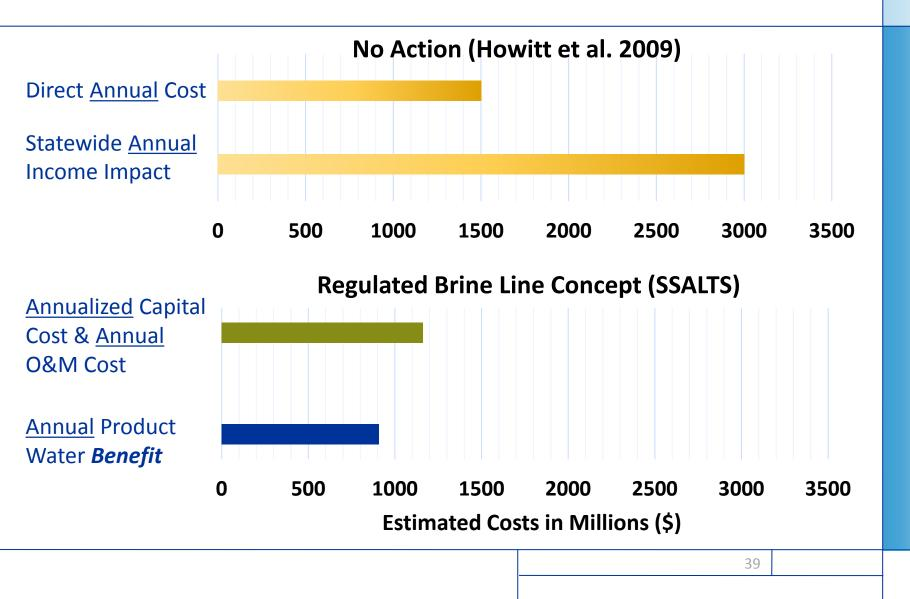


Conceptual Level Costs for Regulated Brine Line Alternative – Outfall to San Francisco Bay



Implementation of this alternative would yield product water with an estimated value of \$909M/year

Regulated Brine Line Concept vs. No Action



Implementation Measures – Next Steps

- Complete Salt Implementation Strategy (Phase 3 Report)
 - Finalize implementation process
 - Incorporate into SNMP
- Nitrate Alternatives Analysis
 - Parallel analysis to SSALTS
 - Nitrate implementation alternatives for SNMP
 - Short and long term measures





Moving Forward

Continued Plan Development



Agenda Item #14

Summarized CV-SALTS Workplan Schedule

Figure 2 - Summarized CV-SALTS Workplan Schedule

Revised 11/1/13					F	inal SNMP $ ightarrow$	1	вра →	
CV-SALTS Program Element	2011	2012	2013	2014	2015	2016	2017	2018	+
Program Management									
Technical Studies									
Archetypes/Case Studies									
Groundwater MUN (Tulare)									
Surface Water MUN (Sac Valley POTWs)									
Management Practice Development									
Lower San Joaquin River Salt and Boron Objectives								'	
Implementation Planning									
Documentation for Approval	<u> </u>								
CEQA Equivalent Documentation	<u> </u>								
BPA Documentation Process Support	<u> </u>								
Initial Implementation	<u> </u>								
Monitoring and Reporting									
Phase II SNMP	<u> </u>								

Water Board's Role

Step	Deliverable	Regional Board's Role				
1) Development	Salt and Nitrate Management Plan (SNMP)	Participate in collaborative stakeholder process to recommend an integrated regulatory strategy for managing salt and nitrates that: * Assures safe drinking water (near-term) * Minimizes water quality degradation * Restores degraded aquifers where feasible and practicable (long-term).				
2) Authorization	Basin PlanRevise Basin Plans to include the SNI expand the range of available regula tools/options needed to implement it					
3) Execution	Waste Discharge Requirements (WDRs); ACP	Traditional WDRs ACPs, Management Zones, Variances and Exceptions				
4) Implementation	Traditional and Alt. Compliance Programs, Enforcement	Ensure that dischargers take actions needed to comply with their commitments and implement the SNMP as required.				
Agonda Itom #14						

Approval Process

Many opportunities for public review and comment:

... As the SNMP is being developed by the stakeholders (2015);

...*and* when the SNMP is formally submitted to the Reg. Bd. (2016); ...*and* when the Reg. Bd. is considering any related BPAs (2017); ...*and* when the State Board reviews any BPAs (2018);

...and each time the Reg. Bd. issues, revises or renews WDRs (2018+);

... and each time the Reg. Bd. is asked to approve any ACP (2018+)

However, Decisions made now will determine the options that will be available for consideration in the future

Anticipated Outcomes

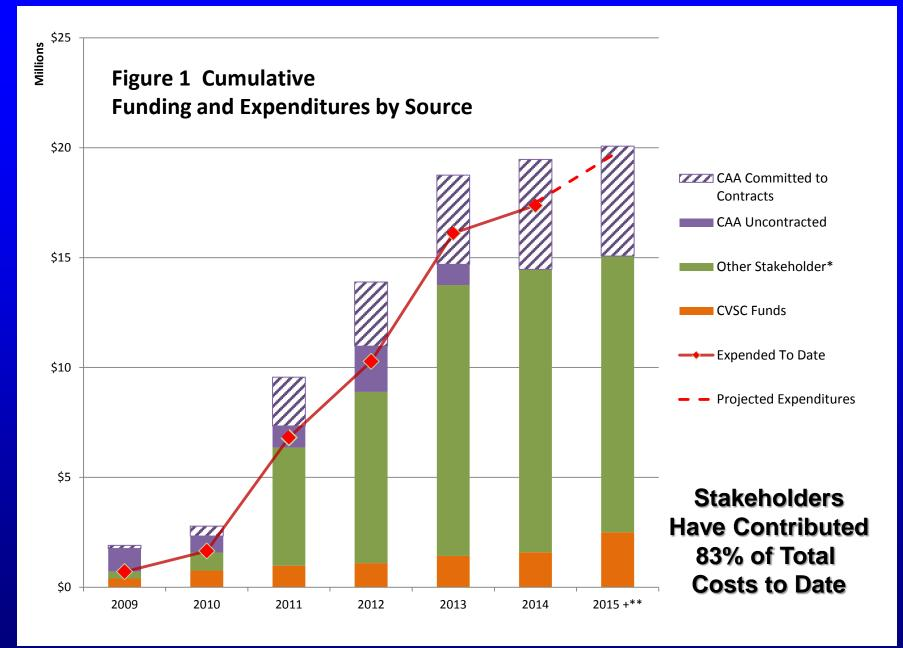
Compliance with Recycled Water Policy

Updated Central Valley Basin Plans

Implemented Strategies that:
 Address Nitrate Drinking Water Issues
 Achieve Salt Sustainability

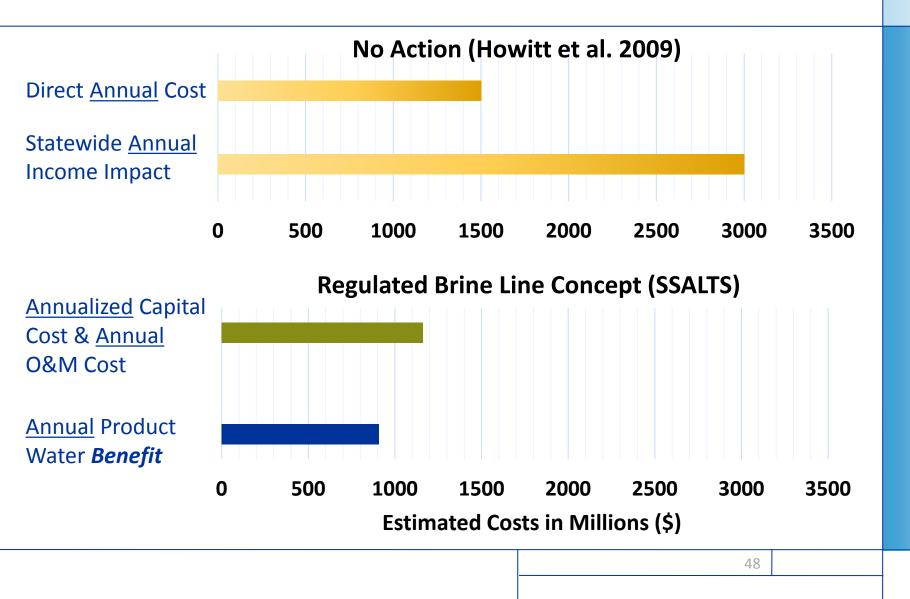
Moving Forward Short/Long-term Funding





Agenda Item #14

Regulated Brine Line Concept vs. No Action



Moving Forward

Extensive Outreach



Agenda Item #14

Outreach Target Audiences

- Federal, State & Local Policy Makers
- Agricultural Interests
- POTWs & Stormwater Agencies
- Industrial / Manufacturing Interests
- Water Supply and Delivery Interests
- EBMUD (Salt Management)

Outreach Target Audiences

- Environmental Justice Interest
- Environmental Advocacy Interest
- Cities and Counties
- Potential Sustainable Groundwater Management Act (SGMA) Entities

Outstanding Questions (Handout)

- Will ACPs fully mitigate impacts on existing and future drinking water users?
 - How does the program account for increase in impacted population?
 - How will the program ensure that drinking water contamination that extends beyond the lifespan of the permit is mitigated?
 - How will the program ensure that current and future beneficial uses are protected through Alternative Compliance Projects and / or a restored aquifer?
 - How will impacted communities play a meaningful role in choosing appropriate mitigation measures?
- What measures will be in place to ensure that the mitigation measure chosen is the best project to address the drinking water contamination in an impacted community / set of communities?
 Agenda Item #14

Outstanding Questions (Handout)

- Under what circumstances will exceptions be granted and what process will the Board apply to considering exceptions?
- What measures will be in place to ensure restoration of aquifers within strict timelines?
- What monitoring and reporting requirements will be in place to ensure accessible and robust data regarding nitrate application and contamination?
- What are the criteria for identifying management zones and how will management zones ensure inclusion of all impacted communities?
- How will management zones be governed and how will impacted communities be represented in a governance structure?
- How will assimilative capacity be calculated and allocated to dischargers / management zones?

Closing

- High Level of Commitment
- High Level of Coordination
- Addressing the Critical Questions
 - Implementation Planning
 - Basin Plan Changes
 - Drinking Water issues

Questions?

Agenda Item #14