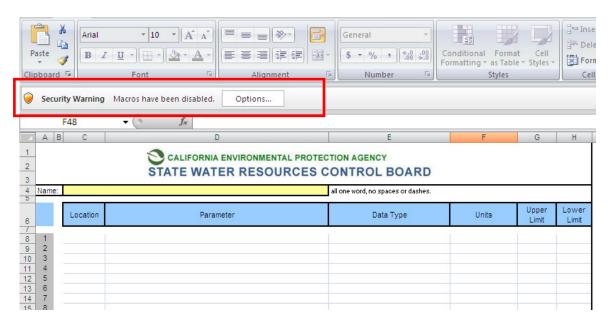


# **Limit Tool Users Guide**

Excel 2007

1. Open the Limit Tool.

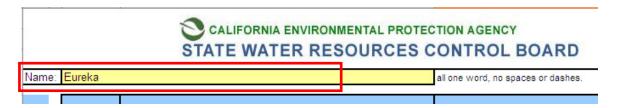


- 2. If you see the Security Warning
  - a. Click on Options.
  - b. Check "Enable this content" and click OK.

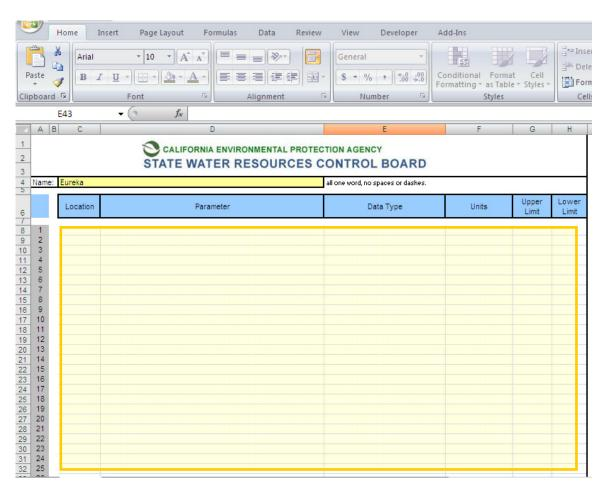




3. Enter in a Name, must be one word with no spaces or dashes.

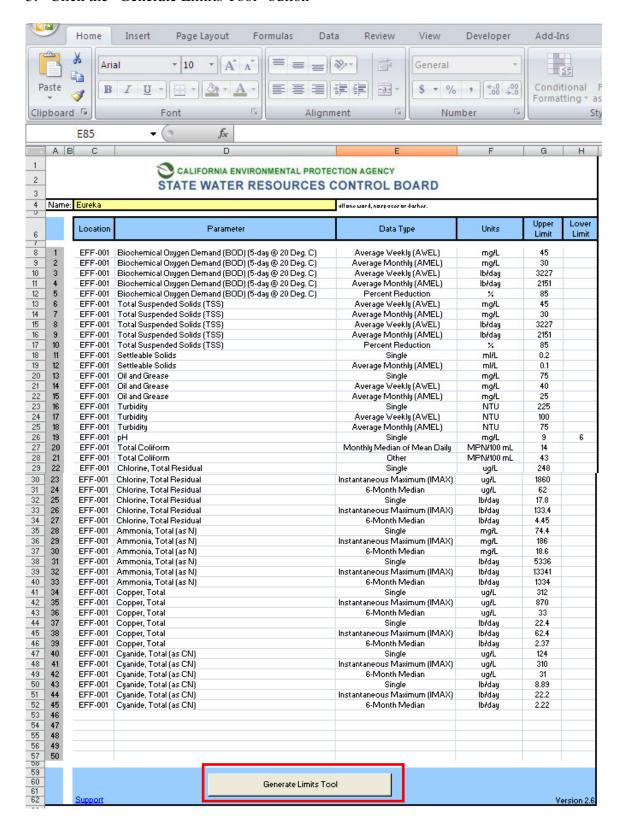


4. Enter in the Limitations. The Parameter, Data Type and Units are linked to a drop down menu.





#### 5. Click the "Generate Limits Tool" button





### 6. Click "Yes"



### 7. Click "OK"



In the "Add-Ins" section of your Ribbon, you will find the limit toolbar.

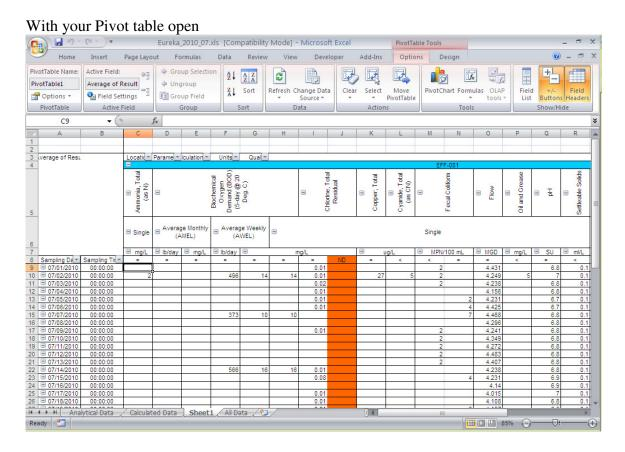


# The Limits have been added!

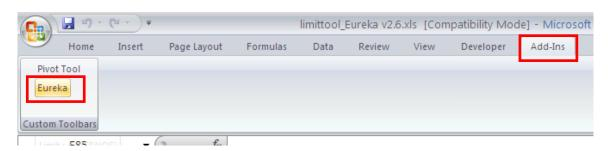


# Limit Use

The Limit will work on a Pivot table created from a single eSMR submittal.

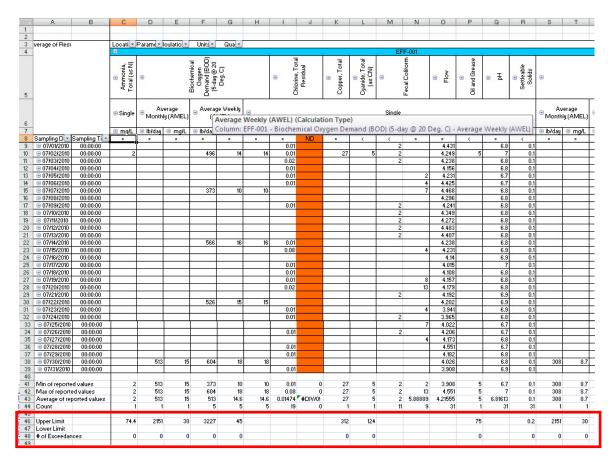


Click on the corresponding Limit for that facility.





At the bottom of the table you will notice a new set of items, Limits and # of Exceedances, for each Parameter that you entered in on the Limit Tool.





Cells that are highlighted red signify the result exceeded the Limit entered.

verage of Resu		Locati Parama culatio Units Qual									
		6 Ammenia, Total (ar N)	0		Binchemical Oxygen Demand (BOD) (5-day @ 20	94.0		© Chlorine. Total	Roridual	© Cappor, Tatal	Cyanido, Tatal (ar CN)
		© Single	Avorago Manthly     (AMEL)		Average Weekly     (AWEL)		0				
		⊕ mg/L	⊕ lb/day	⊕ mg/L	⊕ lbfday	0	т	gfL		· ·	qfL
Sampling D 🔄 :			-		-		-		ND		٠.
<b>⊕ 07/07/2010</b>	00:00:00				373	10	10				
9 07/08/2010	00:00:00										
07/09/2010	00:00:00							0.01			
9 07/10/2010	00:00:00										
9 07/11/2010	00:00:00										
07/12/2010	00:00:00										
9 07/13/2010	00:00:00										
07/14/2010	00:00:00				566	16	16	0.01			
07/15/2010	00:00:00							0.08			
07/16/2010	00:00:00										
07/17/2010	00:00:00							0.01			
0771872010	00:00:00							0.01			
0105491470	00:00:00							0.01			
⊕ 07/20/2010	00:00:00							0.02			
9 07/21/2010	00:00:00										
9 07/22/2010	00:00:00				526	15	15				
9 07/23/2010	00:00:00							0.01			
07/24/2010	00:00:00							0.01			
07/25/2010	00:00:00										
07/26/2010	00:00:00							0.01			
07/27/2010	00:00:00										
07/28/2010	00:00:00							0.01			
⊕ 07/29/2010	00:00:00							0.01			
@ 07/30/2010	00:00:00		513	15	604	18	18				
07/31/2010	00:00:00							0.01			
dia adama artis d		2	513	15	373	10	10	0.01	0	27	5
Min of reported values Max of reported values		2	513 513		604		18	0.01	0	27	
Max of reported values Average of reported values		2	513 513		513		18 14.6		DIV/0!	27	5
average orrepi Count	ar coa values	1	1		513		14.6	0.01414	0	1	-
Jppor Limit		74.4	2151	30	2225	15				312	124
Uppor Limit Lawor Limit		19.9	2151	30	2225	15				312	129
<b>‡</b> of Excoodancor		0	0	0	0	2				0	