## Impact of SJR & South Delta Flow Diversions on Water Quality

G. Fred Lee, PhD, DEE and Anne Jones-Lee, PhD

G. Fred Lee & Associates El Macero, CA
ph: 530-753-9630 www.gfrelee.com gfredlee@aol.com

January 2005

- Began Review SJR Low-DO Problem Spring 1999
  - Supported by CVRWQCB & DeltaKeeper Directed Funds
  - Flow SJR DWSC Available Since 1995 When SJR Garwood Monitoring Station Established
  - DWR Monitoring of DO in SJR DWSC at RRI & Via San Carlos
     D1641 Cruises in DWSC
- Findings:
  - High SJR DWSC Flow -- No DO WQO Violations
  - Low SJR DWSC Flow -- Frequent DO WQO Violations

[Presentation to CA Water Resources Control Board, D1641 Water Rights Review]

#### **Abbreviations/Definitions**

CVP Central Valley Project (Tracy Pumps) (Federal)

CVRWQCB Central Valley Regional Water Quality Control Board

CWA Clean Water Act

DIP Delta Improvement Package

DO Dissolved Oxygen

DWR CA Department of Water Resources

DWSC Deep Water Ship Channel

HOR Head of Old River

RRI Rough & Ready Island Monitoring Station

San Carlos DWR Cruise Boat Used in Delta for Water Quality

Monitoring

SJR San Joaquin River

SJR DWSC Flow Net Flow of the SJR in DWSC at Stockton

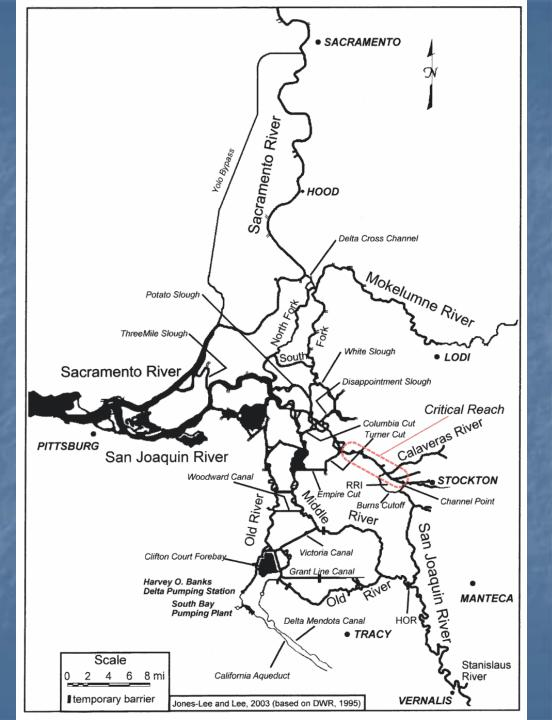
SWP State Water Project (Banks Pumps) (State)

SWRCB State Water Resources Control Board

TMDL
Total Maximum Daily Load

WQO Water Quality Objective

Sacramento River San Joaquin River Delta



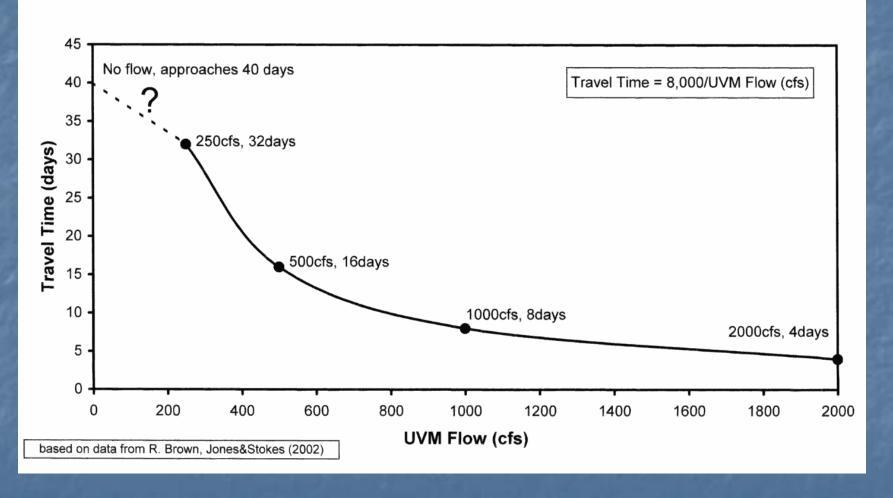
## Origin of Low-DO Problem in SJR DWSC

- Oxygen Demand Loads from
  - City of Stockton Ammonia
  - SJR Watershed Agriculture Nutrients That Develop into Algae That Die & Decompose in DWSC
- Development of Deep Water Ship Channel / Port of Stockton & Its Continued Maintenance

Impact of Both on DO Aggravated by Diversions of SJR Water That Leads to Low Flow in SJR DWSC

- Long Travel Times in Critical Reach of DWSC
  - Oxygen Demand Loads Exerted in DWSC

### Travel Time: DWSC (Channel Point) to Turner Cut as a Function of SJR DWSC Flow



#### **Observations**

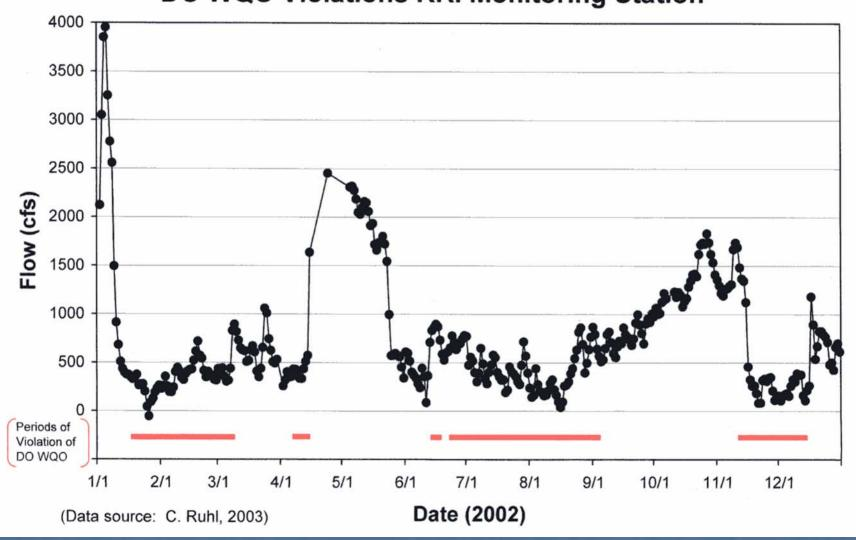
- SJR DWSC Flow > 1,500 cfs DO WQO Violations Did Not Occur
- Subsequently, Based on DWR DWSC DO and USGS Flow,
   1999-2004 Data

Low SJR DWSC Flows Associated with Violations of DWSC Water Quality Objectives near RRI

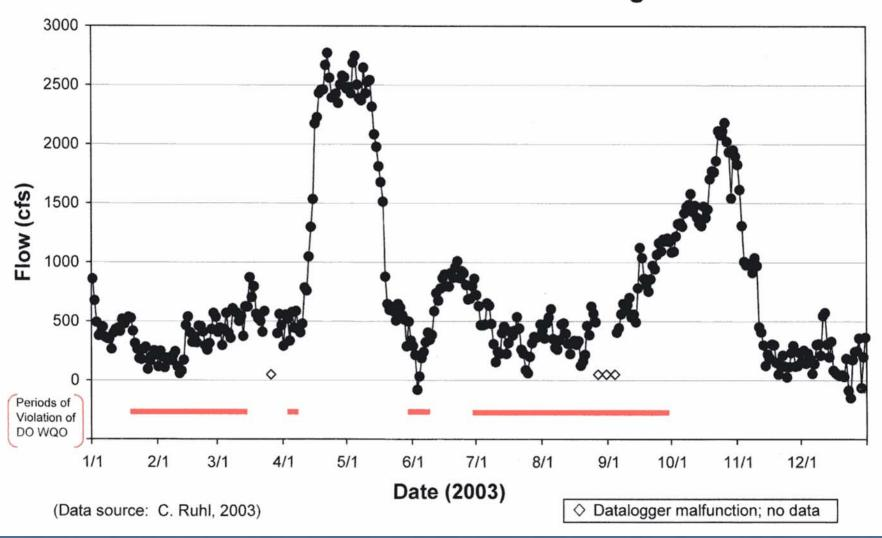
- SJR DWSC Flow Depends on
  - Reservoir Releases & Precipitation in SJR DWSC Watershed
  - Diversions of SJR & Tributary Water
- Key Issue for Violations of DO WQO:

Amount of SJR Vernalis Water Drawn to Federal CVP (Tracy) & SWP (Banks) South Delta Pumps through HOR

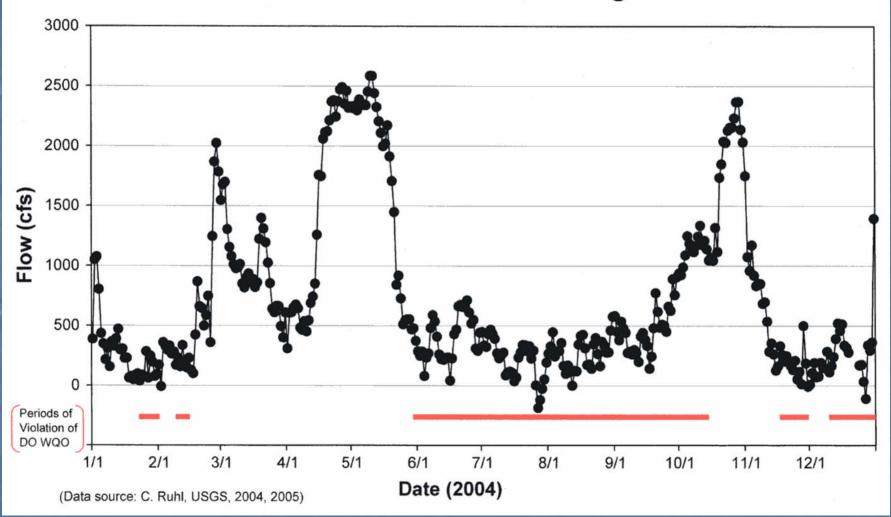




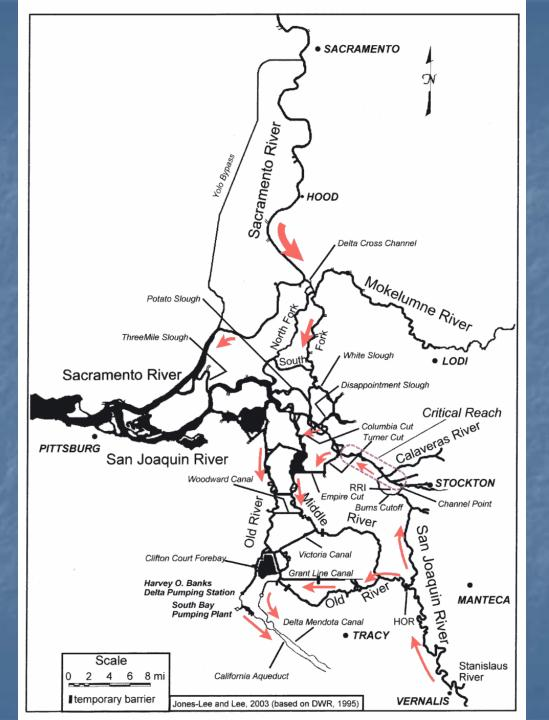
### 2003 SJR DWSC Flow & DO WQO Violations RRI Monitoring Station



### 2004 SJR DWSC Flow & DO WQO Violations RRI Monitoring Station



Delta Flow Pattern as Influenced by Export Pumping



#### **Current Plumbing of Delta**

- CVP & SWP Export Pumps Draw ~ 8,000 12,000 cfs
   of Sacramento River Water to South Delta
  - Transported through Central Delta via Old River & Middle River and
  - Transported through Delta Cross Channel to DWSC at Disappointment Slough to Columbia Cut & Turner Cut
- Since mid-1990s, Flow of SJR at Vernalis Typically
   1,000 2000 cfs during Summer/Fall
- SJR DWSC Water Mixes with Sacramento River Water by Turner Cut
  - Transported into Central Delta via Turner Cut
  - Mixture Transported to Middle River & to South Delta Export Pumps

#### Conclusions

- Each Time HOR Barrier Not in Place and closed, SJR Vernalis Water Drawn to CVP & SWP Export Pumps through South Delta
  - Leads to Violations of DO WQO in DWSC
- If Much of SJR Vernalis Water Is Allowed to Pass through DWSC to Turner Cut before Being Drawn South by CVP & SWP Pumps, Violations of DO WQO in DWSC Could Be Greatly Reduced (or Possibly Eliminated)
  - Would Reduce Cost of Oxygen Demand Control & Aeration
  - Would Help Reduce Magnitude of Other Water Quality
     Problems Arising from City of Stockton Runoff/Discharges
  - Would Not Adversely Affect South Delta Water Exports
    - Most of Water Being Exported Is Sacramento River Water
  - Will Tend to Increase Export of Salt from SJR Watershed
  - Does Not Appear to Cause Low DO Problems in Central Delta Since Oxygen Demand Not Exerted in DWSC Is Diluted by Sacramento River Water at Turner Cut

### Other Water Quality Impacts of CVP & SWP

- Presently, Water Quality Impacts of South Delta Exports Largely Focused on Drinking Water Issues
  - Ignoring Other Water Quality Impacts of Export Projects
- South Delta Water Quality Problems Caused by CVP & SWP
  - Low-DO Problems in South Delta Channels
    - Poor Circulation Due to Barriers Needed to Try to Maintain Water Levels
    - Excessive Growth of Algae
      - Fish Kills Caused by Low DO

## Other Water Quality Impacts of CVP & SWP

- Impact on Existing Delta WQO Violations/Problems
  - Toxicity to Fish, Zooplankton, Benthic Invertebrates,
     Algae Due to Currently Used Pesticides in Agricultural &
     Urban Areas
  - Bioaccumulation of "Legacy" Organochlorine Pesticides (e.g., DDT, Dieldrin, Chlordane, Toxaphene) & Non-Pesticides (e.g., PCBs, Dioxins) That Are Threat to Human Health and Higher Trophic-Level Organisms
  - Potentially Spread the Excessive Bioaccumulation of Mercury in Delta Edible Fish
  - Reduced Primary Production in Central Delta Arising from Drawing Low-Nutrient Sacramento River Water to South Delta by Export Projects

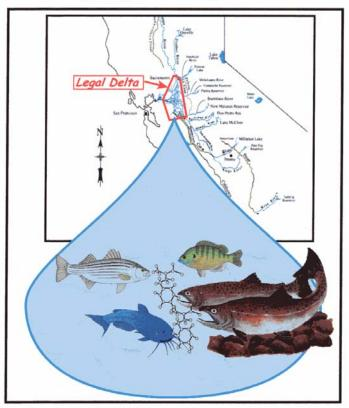
### Other Water Quality Impacts of CVP & SWP

- Loss of Chinook Salmon Home-Stream Signal in Upper San Francisco Bay & Western Delta during Fall, in SJR DWSC below Columbia Cut as Result of Export Projects' Drawing All San Joaquin River Watershed Water to Export Pumps.
  - Leads to Straying of Chinook Salmon from Home Stream for Reproduction
- Adverse Impacts of Low DO Problems in SJR DWSC & in South Delta
- Distribution of Heavy Metals (Copper, Lead, Cadmium, Selenium) in Water & Sediments – Impacts Aquatic Life
- Impacts of Excessive Salt/EC on Irrigated Agriculture & Domestic Water Supplies
- Distribution of Excessive TOC/DOC That Impacts Domestic Water Supply Water Quality
- Influences Distribution of Pathogens & Pathogen Indicators That Influences Contact Recreation Safety

303(d)-Impaired Channels in Delta Impacted by CVP & SWP Exports

#### Overview of Sacramento-San Joaquin River Delta Water Quality Issues

G. Fred Lee, PhD, DEE Anne Jones-Lee, PhD
G. Fred Lee & Associates
El Macero, California
gfredlee@aol.com www.gfredlee.com



Adapted in part from images in SJRGA (2000)

June 22, 2004

Available on the internet at: http://www.members.aol.com/apple27298/Delta-WQ-IssuesRpt.pdf

## HR 2828 Water Supply, Reliability, and Environmental Improvement Act

HR 2828, states,

- "D) PROGRAM TO MEET STANDARDS-
- (i) IN GENERAL- Prior to increasing export limits from the Delta for the purposes of conveying water to south-of-Delta Central Valley Project contractors or increasing deliveries through an intertie, the Secretary shall, not later than 1 year after the date of enactment of this Act, in consultation with the Governor, develop and initiate implementation of a program to meet all existing water quality standards and objectives for which the Central Valley Project has responsibility."
- How Will This Requirement Be Implemented?
  - Should Address All WQO Violations in Delta Impacted by Exports

# San Joaquin River Deep Water Ship Channel Low DO Problem and Its Control

G. Fred Lee, PhD, DEE and Anne Jones-Lee, PhD
G. Fred Lee & Associates
El Macero, CA

Characteristics of SJR DWSC Low DO Problem

Occurrence of Low DO

Cause of Low DO & Sources of Oxygen Demand

Factors Influencing Low DO

Management Approaches

Recommended Approach

(Presented at SETAC World Congress Portland, OR, November 2004, Updated December 2004)

## For Review of SJR DWSC Low-DO Problem

See Lee, G., F., and Jones-Lee, A., "San Joaquin River Deep Water Ship Channel Low DO Problem and its Control," PowerPoint Slides Presented at SETAC World Congress, Portland, OR, November 2004. Updated December (2004)

http://www.members.aol.com/annejlee/LowDOSummaryDec2004.pdf

#### **Further Information**

Consult Website of Drs. G. Fred Lee and Anne Jones-Lee



http://www.gfredlee.com

### www.gfredlee.com

#### Publications on:

- Landfills-Groundwater Quality
- Surface Water Quality
- Hazardous Chemical Sites
- Mine Waste Impacts
- Contaminated Sediment
- Domestic Water Supply
- Excessive Fertilization
- Reclaimed Wastewater
- Watershed Studies San Joaquin River Watershed & Delta
- Stormwater Newsletter