The Bay Institute

Recommendations to Improve Fishery Resources, Slow or Stop the Decline of Delta Smelt, and Improve Water Quality Conditions in the San Francisco Bay/Sacramento-San Joaquin Delta Estuary

June 19, 2007 SWRCB Workshop

Summary

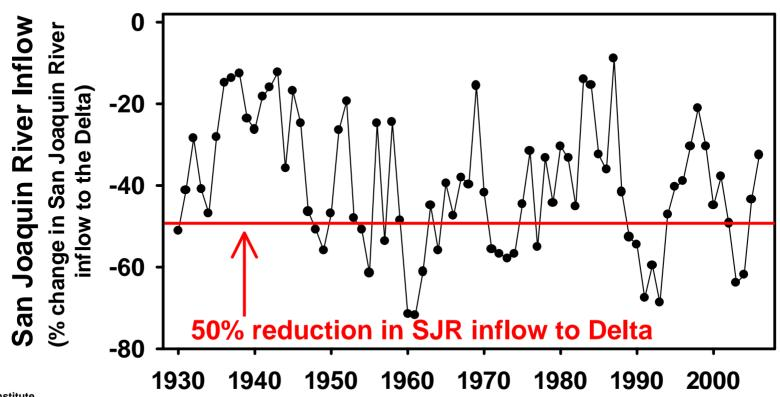
- Overall flow and water quality conditions in the Delta are deteriorating
- Delta smelt and other native species at imminent risk of extinction
- Research shows contributing factors are:
 - San Joaquin River flows
 - Delta outflows
 - Exports
 - In-Delta channel hydrodynamics
 - Episodic toxicity
 - Harmful invasive species

Summary

- Agency response has been inadequate
 - Protective measures have not been implemented
 - No valid ESA permits
- Long-term planning efforts will not provide nearterm protections for species at imminent risk of extinction
- SWRCB has sufficient information and the authority - to issue cease and desist orders, adopt new permit conditions and issue discharge permits to address unsustainable and deteriorating conditions in the Delta

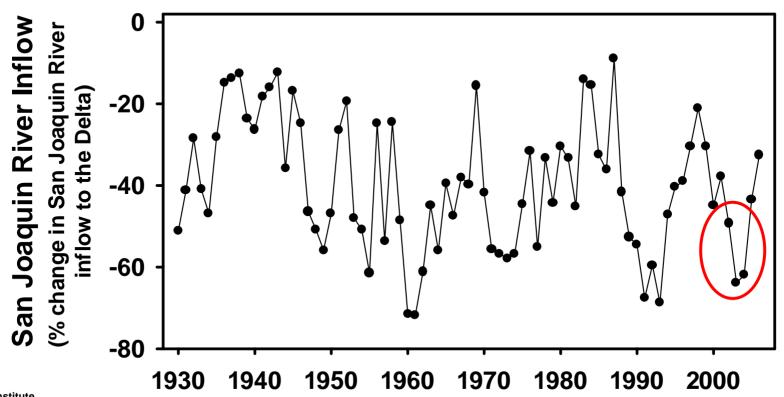
Low San Joaquin River Inflow to the Delta

- 2003 and 2004: 3rd and 4th lowest in 77-year period
- San Joaquin inflow to Delta cut by more than 60%
- Worse than most years 1987-1992 drought
- 2002, 2003, and 2004: Vernalis flow objective violated multiple months



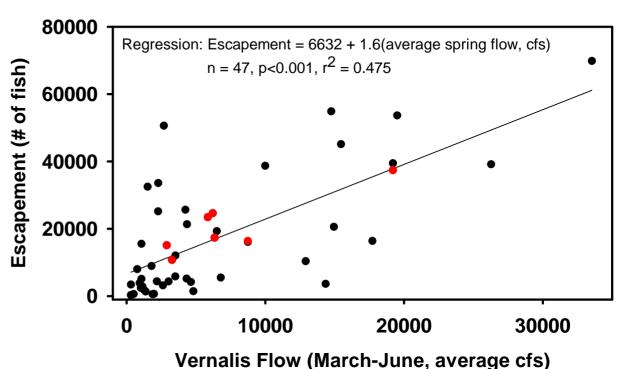
Low San Joaquin River Inflow to the Delta

- 2003 and 2004: 3rd and 4th lowest in 77-year period
- San Joaquin inflow to Delta cut by more than 60%
- Worse than most years 1987-1992 drought
- 2002, 2003, and 2004: Vernalis flow objective violated multiple months



Ecological and Fisheries Consequences of Low San Joaquin River Flows

 Reduced survival and abundance San Joaquin basin Chinook salmon



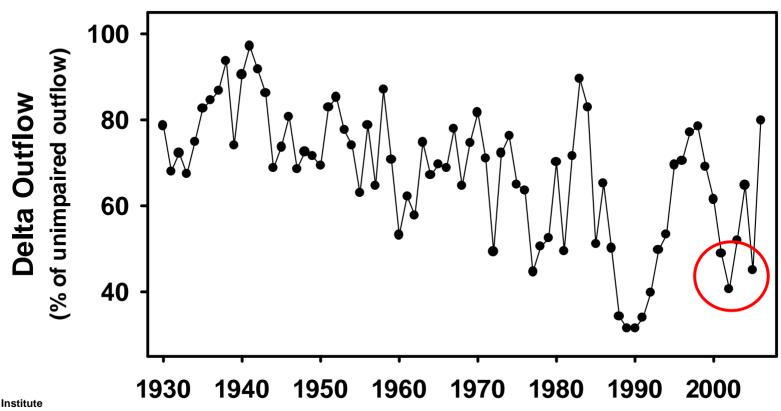
 Frequent low dissolved oxygen in lower San Joaquin River

From: TBI comments on Vernalis Flow Objective, March 15, 2005

 Reverse flows in lower San Joaquin River and Delta channels

Reduced Delta Outflow

- 2002 and 2005: 6th and 8th lowest in 77-year record
- Annual outflow cut by more than 50% in 2001, 2002, 2005
- 2005 was an "above normal" year
- Worse than all years except 1987-1992 drought

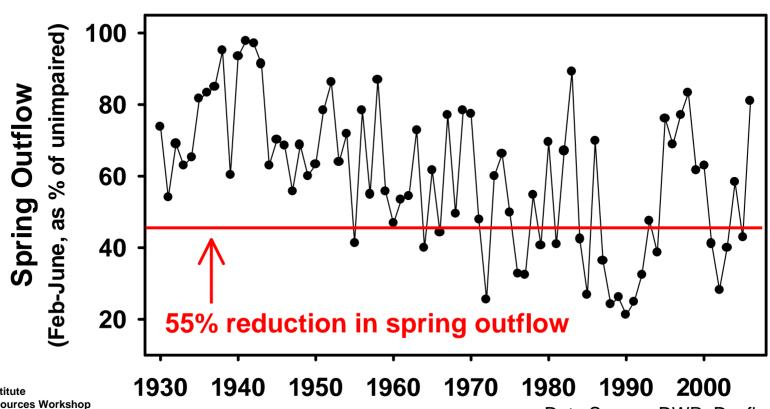


The Bay Institute
Fishery Resources Workshop
June 19, 2007

Data Source: DWR, Dayflow and CDEC

Greatest Outflow Reductions in Spring

- Spring outflow cut by more than 57% in 2001, 2002, 2003 and 2005
- Spring outflow cut by 72% in 2002
- Very poor spring X2 conditions in 2001 and 2002
- Reductions comparable to outflows during the 1976-1977 and 1987-1992 droughts



The Bay Institute
Fishery Resources Workshop
June 19, 2007

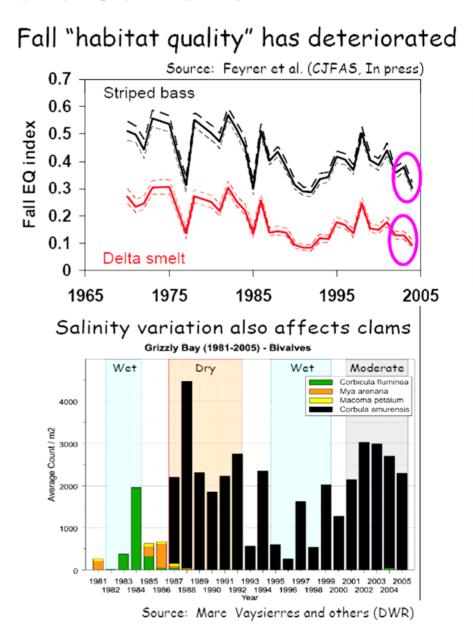
Data Source: DWR, Dayflow and CDEC

Ecological and Fisheries Consequences of Reduced Delta Outflows

Reduced Fall outflow:

- Declining habitat quality
- Increased range and abundance of harmful invasive species
- Low abundance juvenile
 Delta smelt

Graphs from: Comments of T. Sommer, DWR, IEP POD Management Team, at SWRCB Pelagic Organism Decline Workshop, March 22, 2007



The Bay Institute Fishery Resources Workshop June 19, 2007

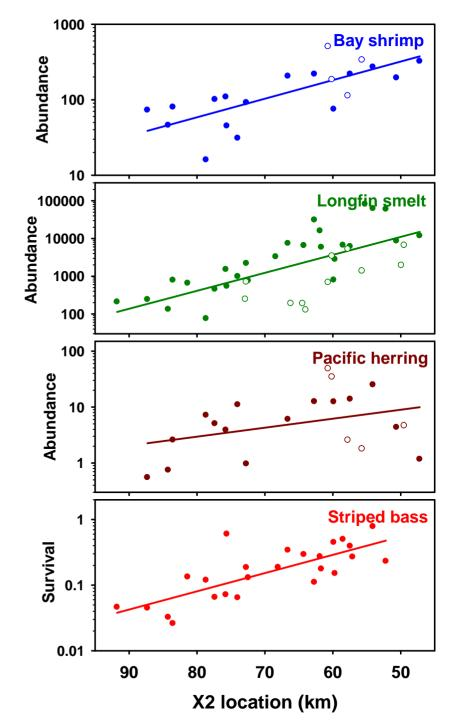
Ecological and Fisheries Consequences of Reduced Delta Outflows

Reduced Spring outflow:

 Low abundance estuarydependent fish and invertebrate species

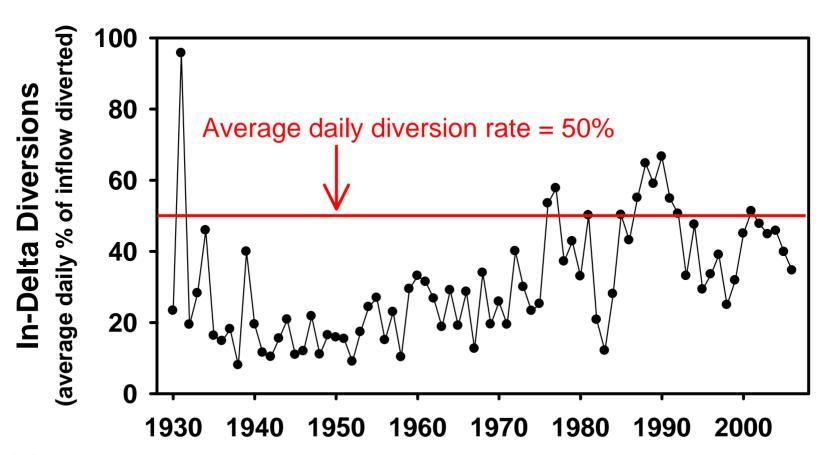
From: TBI comments on Spring Outflow Objective, Jan. 12, 2005, and Pelagic Organism Decline Workshop, March 22, 2007

Data source: W. Kimmerer, SFSU; DWR, Davflow



Delta Diversions Continue to Increase

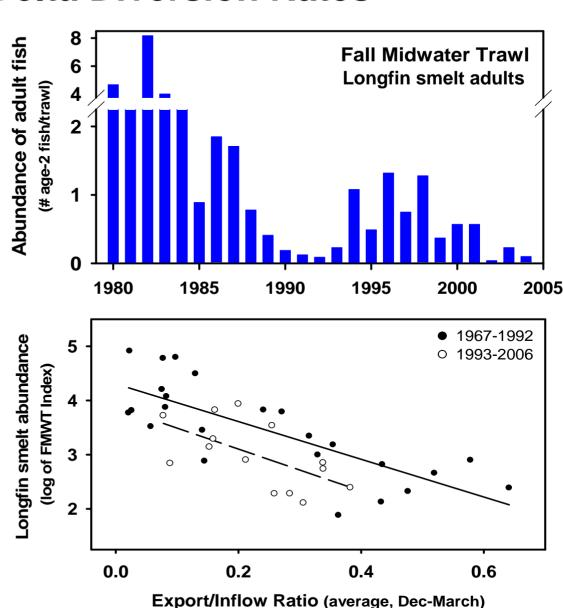
- 2001 = 9th highest in 77-year period
- 2000-2004 average = 47%
- Worse than nearly all years except severe droughts



Ecological and Fisheries Consequences of High Delta Diversion Rates

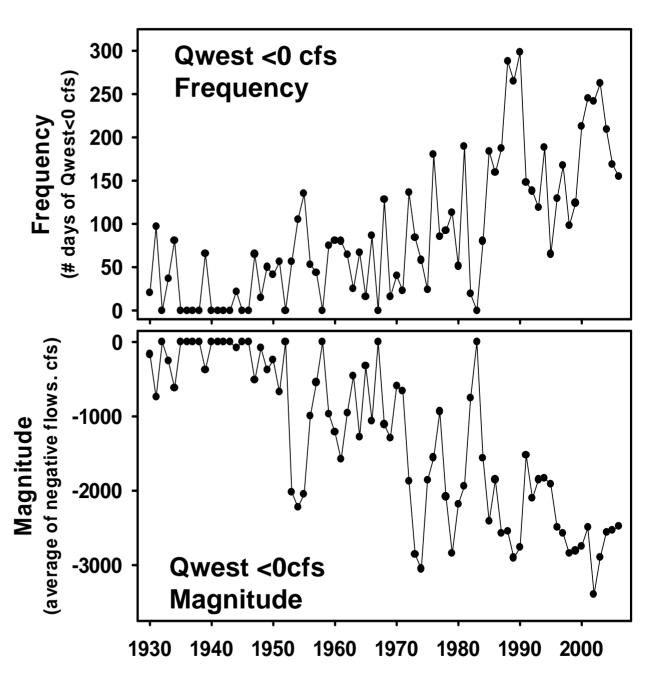
- Altered in-Delta hydrodynamics (reverse flows)
- Reduced Delta outflow
- Loss of nutrients, plankton and fishes
- Population-level effects (longfin smelt)

Data Sources: J.A Rosenfield; DFG, FMWT Index; and DWR, Dayflow



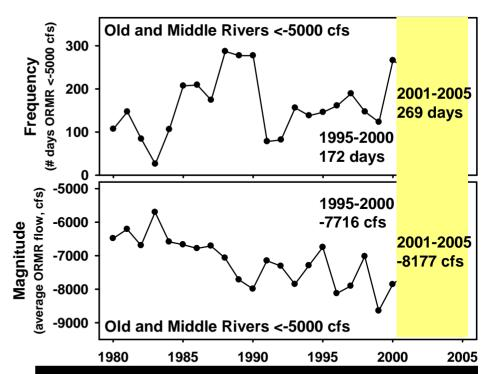
Reverse Flows Worsening

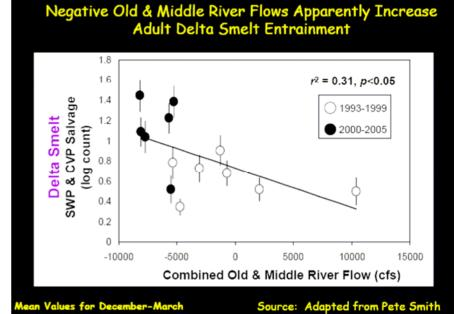
2001-2005:
 Combined
 frequency and
 magnitude of
 negative Qwest
 worse than any
 period in 77
 years



Ecological and Fisheries Consequences of Reverse Flows

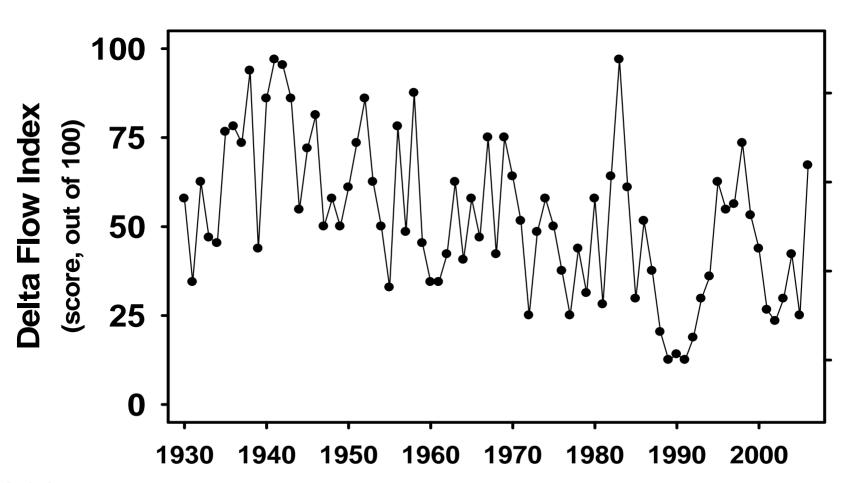
- Increased entrainment and incidental take at export facilities
- Reduced transport of nutrients, plankton, and fish downstream





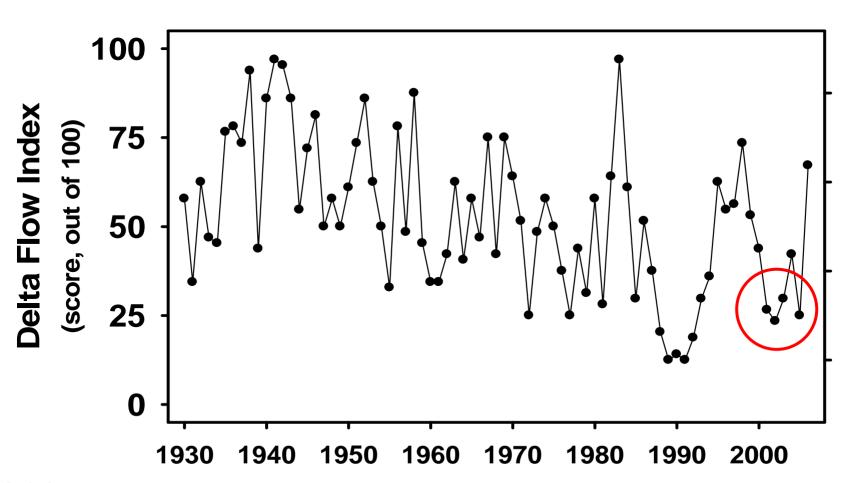
The Bay Institute's Delta Flow Index

8 Quantitative Indicators (Delta inflows, outflows, in-Delta hydrodynamics, and flow-related ecological conditions)

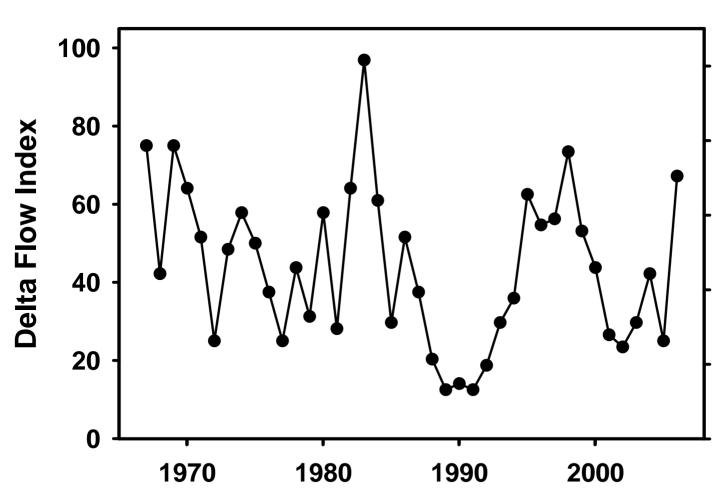


The Bay Institute's Delta Flow Index

8 Quantitative Indicators (Delta inflows, outflows, in-Delta hydrodynamics, and flow-related ecological conditions)

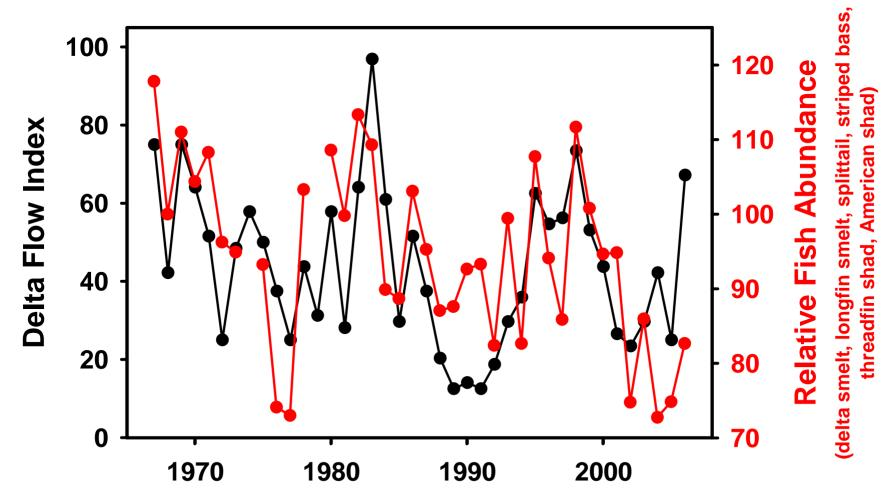


Delta Flow Index and Fish Abundance 1967-2006



Delta Flow Index and Fish Abundance

 Highly correlated with DFG Fall Midwater Trawl Survey results for 6 Delta pelagic species



Other Contributing Factors to Poor and Declining Delta Conditions

Episodic Toxicity

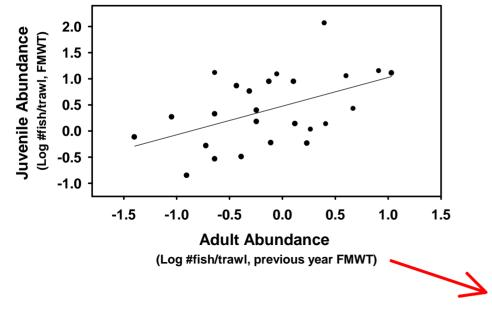
- Point and Non-point source pollution
- Agricultural discharges

Harmful Invasive Species

- Adversely affect native species
- Symptom of poor ecological, flow and water quality conditions
- Control of harmful invasives will require addressing flow and water quality stressors

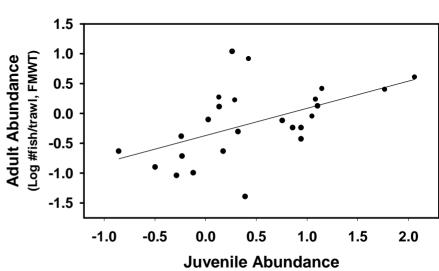
1. Imminent risk of extinction for several species

Delta ecosystem and fisheries in critical condition (POD, low population abundance, reduced resiliency)



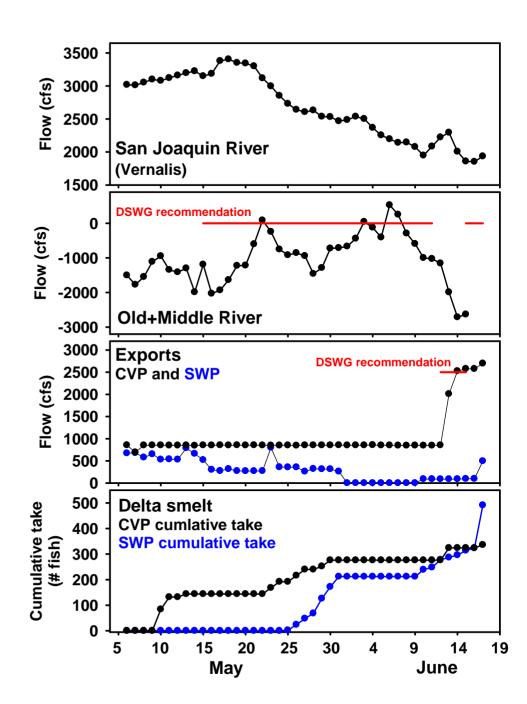
Longfin smelt

- Record low abundance (2002-2006)
- Significant stock recruitment relationships



(Log #fish/trawl, previous year FMWT)

- 2. Protective measures have not been implemented by federal and state agencies
- DSWG recommendations not implemented
- Tier 3 not invoked after Environmental Water Account assets exhausted



- 3. No valid ESA permits for project operations
- No CESA permit ever issued for CVP and SWP (in violation of water rights permits from SWRCB)
- Federal ESA biological opinion for delta smelt declared unlawful in May 2007 for ignoring data that indicated species was in jeopardy from project operations
- New biological opinions will not be completed until late 2008 or later

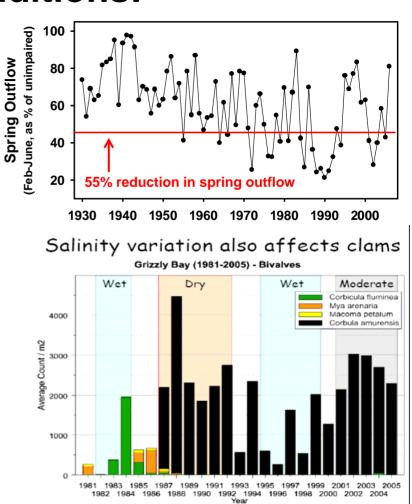
- 4. Long term planning efforts (Bay-Delta Conservation Plan and Delta Vision) are not timely enough to address imminent risk of extinction:
- Completion dates for planning phase in 2008 or later
- Plans will require subsequent NEPA/CEQA review
- Plans likely to propose major changes in Delta that will require legislative and voter approval as well as permits from SWRCB and other regulatory agencies

- 1. Issue cease and desist orders against CVP and SWP until actions taken to:
 - Reduce direct and indirect mortality associated with project operations
 - Improve outflow conditions for estuarine habitat and primary and secondary plankton production
 - Facilitate transport of food organisms and fish from south and central Delta to confluence and Suisun Bay
 - Reduce episodic toxicity from areas serviced by CVP and SWP deliveries
 - Modify operations to reduce range and abundance of invasive species

- 2. Require in-Delta diverters to cease diversions when POD species are nearby as determined by surveys and/or salvage results
- 3. Require non-project diverters upstream of the Delta to make releases for extended Vernalis pulse flows and improved Delta outflows
- 4. Require dischargers upstream of the Delta to reduce or eliminate toxic discharges that can cause episodic toxicity

5. Establish new criteria/permit conditions to Improve Delta outflow conditions:

- Improve February-June outflows to maintain a 1956-1962 level of protection
- Maintain fall (October-December) X2 downstream of 80 km to improve estuarine habitat quality and reduce the abundance and distribution of the invasive clam Corbula



6. Establish new criteria/permit conditions to improve San Joaquin River conditions

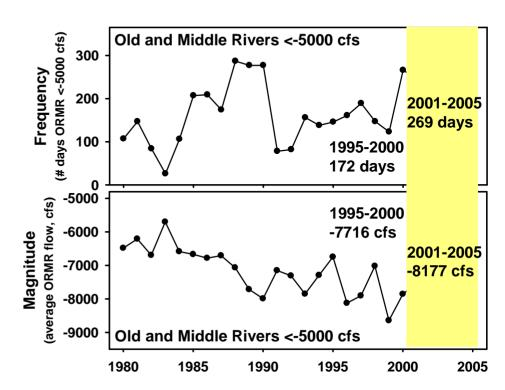
• Decrease or eliminate negative flows on Old and Middle Rivers to reduce entrainment mortality and facilitate

downstream transport of plankton and fish

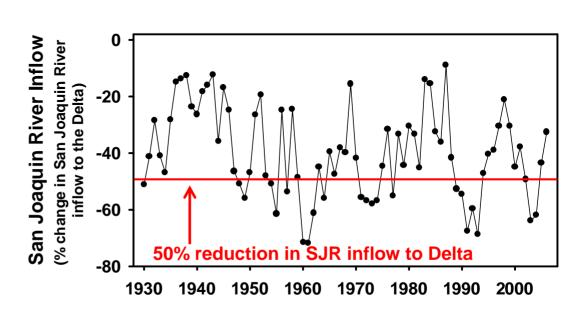
➤ 0 cfs February-April 15 and May 16-June

≥ -4000 cfs JulyOctober

≥ -4000 cfs during winter



- 6. Establish new criteria/permit conditions to improve San Joaquin River conditions (cont.)
- Ramp up Vernalis pulse flows and initiate export restrictions starting in March and continue until >95% of delta smelt are downstream of Sacramento-San Joaquin confluence



7. Prohibit installation of HORB and agricultural barriers until >95% of delta smelt are downstream of Sacramento-San Joaquin confluence (as determined by survey and salvage results)