Selfer from 7 the Sec. Sec. Sec.

USDA FOREST SERVICE General Technical Report PNW-96

INFLUENCE OF FOREST AND RANGELAND MANAGEMENT ON ANADROMOUS FISH HABITAT IN THE WESTERN UNITED STATES AND CANADA

William R. Meehan, Technical Editor

1. Habitat Requirements of Anadromous Salmonids

D. W. REISER AND T. C. BJORNN

Idaho Cooperative Fishery Research Unit University of Idaho, Moscow

1979

PACIFIC NORTHWEST FOREST AND RANGE EXPERIMENT STATION Forest Service, U.S. Department of Agriculture Portland, Oregon



PREFACE

This, the first in a series of publications summarizing knowledge about the influences of forest and rangeland management on anadromous fish habitat in the Western United States, describes habitat requirements of anadromous salmonids--the valuable salmon and trout species that use both freshwater and marine environments. Requirements of these unique fish must be understood before we can explore the effects that natural events and human activities can have on their habitat, and on their ability to maintain productive populations with our increasing use of other forest and rangeland resources. Reports on the effects of natural watershed disturbances and various land use activities will follow.

We intend to present information in these publications that will provide managers and users of the forests and rangelands of the Western United States with the most complete information available for estimating consequences of various management alternatives.

In this series of papers, we will summarize published and unpublished reports and data as well as observations made by resource scientists and managers made during years of experience in the West. These compilations will be valuable in planning management of forest and rangeland resources, and to scientists in planning future research. The extensive lists of references will serve as a bibliography on forest and rangeland resources and their use for this part of the United States.

Robert J. Jana

ROBERT F. TARRANT, Director Pacific Northwest Forest and Range Experiment Station 809 NE Sixth Avenue Portland, OR 97232





	1 2
DISSOLVED OXYGEN. TURBIDITY BARRIERS	2 2 2 2 4
SPAWNDKG	6
TEMPERATURE. SUBSTRATE COMPOSITION. REDD AREA. WATER DEPTH AND VELOCITY.	6 6 6 8 8 9
INCUBATION 1	.5
DISSOLVED OXYGEN. 1 TEMPERATURE. 1 BIOCHEMICAL OXYGEN DEMAND 2 APPARENT VELOCITY. 2 SUESTRATE MATERIALS. 2	.5 .6 .9 20 21 22
JUVENILE REARING 2	24
VELOCITY 2 DEPTH 2 SUBSTRATE 2 RIPARIAN VEGETATION 2	24 24 25 25 27
Dissolved Oxygen 2	27 28 29
STREAMFLOW 3	33 33 35
LITERATURE CITED	11

~



*







£

COMMON AND SCIENTIFIC NAMES OF TROUTS FAMILY SALMONIDAE $^{1/}$

Common name

Scientific name


Pink salmon Oncorhynchus gorbuscha (Walbaum) Oncorhynchus keta (Walbaum) Chum salmon Coho salmon Oncorhynchus kisutch (Walbaum) Oncorhynchus nerka (Walbaum) Sockeye salmon (kokanee) Chinook salmon Oncorhynchus tshawytscha (Walbaum) Salmo clarki Richardson Cutthroat trout Salmo gairdneri Richardson Rainbow (steelhead) trout Salmo salar Linnaeus Atlantic salmon Salmo trutta Linnaeus Brown trout Salvelinus alpinus (Linnaeus) Arctic char Salvelinus fontinalis (Mitchill) Brook trout Salvelinus malma (Walbaum) Dolly Varden Salvelinus namaycush (Walbaum) Lake trout

1/ From "A List of Common and Scientific Names of Fishes from the United States and Canada," American Fisheries Society Special Publication No. 6, Third Edition, 1970, 150 p.



INTRODUCTION

Habitat needs of anadromous salmonids (sea-run salmon and trout) in streams vary with the season of the year and the stage of their life cycle. Upstream migration of adults, spawning, incubation, juvenile rearing, and seaward migration of smolts are the major life stages for most anadromous salmonids. Insofar as possible, we have defined the range of habitat conditions for each life stage that will allow a population to thrive. Throughout this paper, we have included data for salmonids that are not anadromous because they illustrate the range of temperatures, velocities, and depths of waters preferred by salmonids, and these species are generally similar to the anadromous ones.





UPSTREAM MIGRATION OF ADULTS

Adult salmonids returning to their natal streams must arrive at the proper time and in good health if spawning is to be successful. Unfavorable discharges, temperatures, turbidity, and water quality could delay or prevent fish from completing their migration.

TEMPERATURE

Selected salmonid fishes have successfully migrated upstream in water temperatures ranging from 3° to 20°C (table 1). Temperatures above the upper limits have been known to stop the migration of fish.

Unusual stream temperatures can lead to disease outbreaks in migrating fish, altered timing of migration, and accelerated or retarded maturation. Most

" Unpublished report, "Fisheries handbook of engineering requirements and biological criteria. Useful factors in life history of most common species," by M. C. Bell. Submitted to Fish.-Eng. Res. Program, Corps of Eng., North Pac. Div., Portland, Oreg., 1973. stocks of anadromous salmonids have evolved with the temperature patterns of their home streams, and significant abrupt deviations from the normal pattern could adversely affect their survival.

DISSOLVED OXYGEN

Reduced dissolved oxygen concentrations can adversely affect the swimming performance of migrating salmonids. Maximum sustained swimming speeds of juvenile and adult coho salmon at temperatures of 10°-20°C were adversely affected when oxygen was reduced from air-saturation levels (Davis et al. 1963). A sharp decrease in performance was noted at 6.5-7.0 mg/l for all temperatures tested. A similar relation has been observed by Graham (1949) for brook trout. Low dissolved oxygen may also elicit avoidance reactions as noted by Whitmore et al. (1960) and may cause migration to cease. The oxygen levels recommended for spawning fish (at least 80 percent of saturation, with temporary levels no lower than 5.0 mg/l) should provide the oxygen needs of migrating fish.

TURBIDITY

Migrating salmon will avoid or cease migration in waters with high silt loads (Cordone and Kelley 1961, Bell, see footnote 1). Bell cited a study in which salmonid fish would not move in streams where the sediment content was more than 4 000 mg/l. The turbid water resulted from a landslide. Turbid water will absorb more radiation than clear water and thus may indirectly result in a thermal barrier to migration.

BARRIERS

Waterfalls, debris jams, and excessive velocities may also impede migrating fish. Falls that are insurmountable







ing many second second second

Species of	Temperature	Minimum	Maximum
fish	range ^{1/}	depth ^{2/}	velocity ^{2/}
<u></u>	<u>°C</u>	Meters	Meters/second
Fall chinook salmon Spring chinook salmon Summer chinook salmon Chum salmon Coho salmon Pink salmon Sockeye salmon Steelhead trout	10.6-19.4 3.3-13.3 13.9-20.0 8.3-15.6 7.2-15.6 7.2-15.6 7.2-15.6	0.24 .24 .18 <u>3/.18</u> <u>3</u> /.18 <u>3</u> /.18 .18	$2.442.442.442.443/2.44\frac{3}{2.44}\frac{1}{2.13}2.44$
Large trout	-	.18	2.44
Trout		.12	1.22

Table 1-Water temperature, depth, and velocity criteria for successful upstream migration of adult salmon and trout.

From Bell (see text footnote 1).

 $\frac{\dot{2}}{3}$ From Thompson (1972).

Based on fish size.

at one time of the year may be passed by migrating fish at other times when flows have changed. Stuart (1962) determined in laboratory studies that ideal leaping conditions for fish are obtained with a ratio of a height of falls to depth of pool of 1:1.25. Figure 1 from Eiserman et al. (1975) depicts the leaping behavior of salmonids observed by Stuart. Given suitable conditions, salmon and steelhead can get past many obstacles that appear to be barriers. Both Jones (1959) and Stuart (1962) observed salmon jumping 2-3 m.

Debris jams, whether natural or caused by human activities, can prevent or delay upstream migration. Chapman (1962) cited a study in which a 75-percent decrease in spawning salmon in one stream was attributed to debris blockage. Debris barriers often form large pools and sediment traps that, if released, could adversely affect downstream spawning areas.

Some logs, leaves, dams, and so on, in streams are beneficial as cover for adult and juvenile fish. All debris jams should be evaluated carefully before they are removed.

Water velocities may exceed the swimming ability of migrating fish at channel constrictions during snow melt and storm runoff. Migration resumes when streamflows and associated velocities have decreased. The swimming abilities of fish are usually described in terms of cruising speed--the speed a fish can swim for an extended period of time (hours), usually ranging from 2 to 4 body lengths per second; sustained speed--the speed a fish can maintain for a period of several minutes, ranging from 4 to 7 body lengths per second; and darting or burst speed--the speed a fish can swim for a few seconds, ranging from 8 to 12 body lengths per second (Bell, see footnote 1; Watts 1974; table 2). According to Bell, cruising speed is used

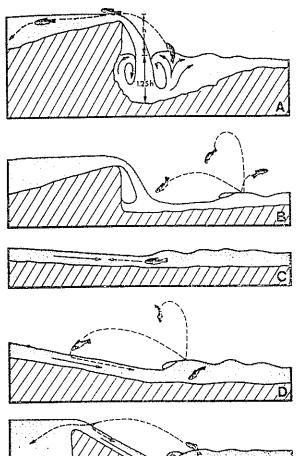


Figure 1—Leaping ability of salmonids (from Eiserman et al. 1975, diagrams drawn after Stuart 1962): A. Falling water enters the pool at nearly a 90° angle. A standing wave lies close to the waterfall where trout use its upward thrust in leaping. Plunge-pool depth is 1.25 times the distance (h) from the crest of the waterfall to the water level of the pool. B. The height of fall is the same, but pool depth is less. The standing wave is formed too far from the ledge to be useful to leaping trout. C. Flow down a gradual incline is slow enough to allow passage of ascending trout. D. Flow over a steeper incline is more than trout can swim against for much distance. Trout may even be repulsed in the standing wave at the foot of the Incline. They sometimes leap futilely from the standing wave. E. A shorter barrier with outflow over steep incline may be ascended by trout with difficulty.

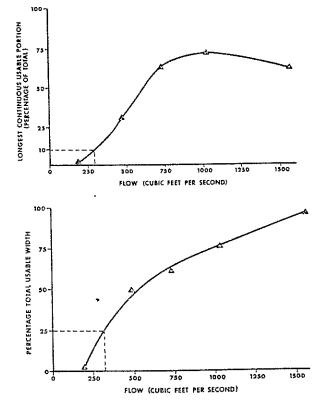


Figure 2—Salmonid passage flow determination (from Thompson 1972).

during migration, sustained speed for passage through difficult areas, and darting speed for escape and feeding. Velocities of 3-4 m/s approach the upper swimming ability of salmon and steelhead and may retard upstream migration.

STREAMFLOW

Migration can also be hampered by too little streamflow and resulting shallow water. Thompson (1972) established passage criteria for various salmonids based on minimum depth and maximum velocities (table 1). Stream discharges that will provide suitable depths and velocities for adult passage (figure 2) can be determined from the criteria and techniques described by Thompson (1972):



والمراجع والقراقة ومعالمة فتك

Species of fish	Cruising speed	Sustained speed	Darting speed
* <u>************************************</u>		Meters per second	
Chinook Coho Sockeye Steelhead Trout Brown trout	0-1.04 0-1.04 0-0.98 0-1.40 0-0.61 0-0.67	1.04-3.29 1.04-3.23 .98-3.11 1.40-4.18 .61-1.95 .67-1.89	3.29-6.83 3.23-6.55 3.11-6.28 4.18-8.08 1.95-4.11 1.89-3.87


Table 2—Swimming abilities of average size adult salmonids $\frac{1}{2}$

1/ From Bell (see text footnote 1).

... shallow bars most critical to passage of adult fish are located and a linear transect marked which follows the shallowest course from bank to bank. At each of several flows, the total width and longest continuous portion of the transect meeting. minimum depth and maximum velocity criteria are measured. For each transect, the flow is selected that meets the criteria on at least 25 percent of the total transect width and a continuous portion equalling at least 10 percent of its total width.

The mean selected flow from all transects is recommended as the minimum flow for passage. Thompson (1972) noted that maximum acceptable passage flows could theoretically be defined, but we have not attempted to do so in this paper. Baxter (1961) reports that salmon need 30-50 percent of the average annual flow for passage through the lower and middle reaches in Scottish rivers and up to 70 percent for headwater streams.

Mark to Should an one have the second



SPAWNING

Cover, substrate composition, and water quality and quantity are important habitat elements for anadromous salmonids before and during spawning.

COVER

Cover for fish can be provided by overhanging vegetation, undercut banks, submerged vegetation, submerged objects--e.g. logs and rocks, floating debris, and water depth and turbulence (Giger 1973). Cover can protect the fish from disturbance and predation and also provide shade. Some anad-romous fish--chinook salmon and steelhead, for example--enter freshwater streams months before they spawn, and cover is essential for fish waiting to spawn. Many spawning areas are relatively open segments on streams where fish are vulnerable to disturbance and predation during redd (nest) construction and spawning. Nearness of cover to spawning areas may be a factor in the actual selection of spawning sites by some species. Johnson et al. (1966) and

Reiser and Wesche (1977) noted that many spawning brown trout selected areas adjacent to undercut banks and overhanging vegetation. Reiser and Wesche (1977) speculated that the early spawners and large dominant fish may select areas by cover. As these areas become occupied, the late spawners and small fish are forced to use relatively unprotected sites. Given a choice between two spawning areas, one with cover and one without, the fish would select the area with cover.

TEMPERATURE

Successful spawning of salmonids has occurred in water temperatures ranging from 2.2° to 20.0°C (table 3). A sudden drop in temperature may cause all spawning activity to cease, resulting in lowered nest building activity and reduced production (see footnote 1).

SUBSTRATE COMPOSITION

The suitability of a particular size gravel substrate depends mostly on fish size. Large fish can build redds in large substrate. To determine the substrate composition preferred by various salmonids, many investigators (Burner 1951, Cope 1957, Warner 1963, Orcutt et al. 1968, Hunter 1973, Reiser and Wesche 1977) collected gravel samples from active redds and graded them through a series of sieves. The substrate composition selected in artificial spawning channels reflects the judgment of those who determined the particle sizes best suited for selected species. In the Robertson Creek spawning channels, gravel ranging from 2 to 10 cm was used for pink, coho, and spring chinook salmon (Lucas 1959). In the Jones Creek spawning channel, gravel ranged from 0.6 to 3.8 cm (MacKinnon et al. 1961). The Tehama-Colusa



Species	Spawning temperature	Incubation temperature ^{2/}
		° <u>C</u>
Fall chinook Spring chinook Summer chinook Chum Coho Pink Sockeye Kokanee Steelhead Rainbow Cutthroat Brown	5.6-13.9 $5.6-13.9$ $5.6-13.9$ $7.2-12.8$ $4.4-9.4$ $7.2-12.8$ $10.6-12.2$ $5.0-12.8$ $3.9-9.4$ $2.2-20.0$ $3/6.1-17.2$ $3/7.2-12.8$	5.0-14.4 5.0-14.4 5.0-14.4 4.4-13.3 4.4-13.3 4.4-13.3 4.4-13.3

Table 3—Recommended temperatures for spawning and incubation of salmonid fishes $\frac{1}{2}$

 $\frac{1}{2}$ From Bell (see text footnote 1).

The higher and lower values are threshold temperatures at which mortality will increase if exceeded. Eggs will survive and develop normally at lower temperatures than indicated, provided initial development of the embryo has progressed to a stage that is tolerant of colder water.

From Hunter (1973). 3/

Table 4-Water depth, velocity, and substrate size criteria for anadromous and other salmonid spawning areas

Species of fish	Source	Depth	Velocity	Substrate size
		Meters	Cm/s	Centimeters
Fall chinook Spring chinook Summer chinook Chum Coho Pink salmon Sockeye5/ Kokanee Steelhead Rainbow trout Cuthroat Brown trout	Thompson (1972) Thompson (1972) Reiser2/ Smith (1973) Thompson (1972) Collings4/ 3/ Smith (1973) Smith (1973) Smith (1973) Hunter (1973) Thompson (1972)	>0.24 >.24 >.30 >.18 >.18 >.18 >.15 >.15 >.15 >.15 >.24 >.24 >.24 >.24 >.24 >.24 >.24 >.24 .24 .24 .24 .24 .24 .24 .24	30-91 30-91 32-109 46-101 30-91 <u>3/21-101</u> 15-73 40-91 48-91 11-72 21-64	$ \frac{1}{1}, 3, -10.2 \\ \frac{1}{1}, 3, -10.2 \\ \frac{1}{1}, 3, -10.2 \\ \frac{1}{1}, 3, -10.2 \\ \frac{3}{1}, 3, -10.2 \\ \frac{1}{1}, 3, -10.2 \\ \frac{1}{1}, 3, -10.2 \\ \frac{1}{1}, 3, -10.2 \\ \frac{1}{1}, 3, -10.2 \\ \frac{6}{.6}, 6, -10.2 \\ \frac{6}{.6}, 6, -10.2 \\ \frac{6}{.6}, -7.6 \\ $

From Bell (see text footnote 1).

1/ 2/ Unpublished data of D. W. Reiser, Idaho Coop. Fish Res. Unit, Moscow. 1978.

Estimated from other criteria.

See text footnote 3.

No specific criteria established.

3/ 4/ 5/ 6/ From Hunter (1973).

and the second second

spawning channels contain gravel that ranges from 1.9 to 15.2 cm (Pollock 1969). Bell (see footnote 1) states that, in general, the spawning bed in artificial channels should be composed of 80 percent 1.3-to 3.8-cm gravel with the balance up to 10.2 cm. Acceptable ranges of substrate size for various salmonids are summarized in table 4.

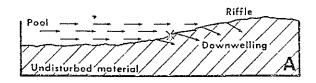
REDD AREA

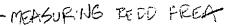
Area of gravel substrate required for a spawning pair varies with the species (table 5). Burner (1951) proposed that a conservative estimate of the number of salmon a stream could accommodate could be obtained by dividing the area suitable for spawning by four times the average redd area. Redd area can be computed by measuring the total length of the redd (upper edge of pit to lower edge of tailspill) and the average of several equidistant widths.

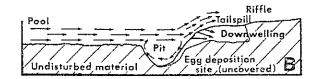
WATER DEPTH AND VELOCITY

Preferred water depths and velocities for various spawning salmonids have been determined by measuring water depth and velocity over active redds (Sams and Pearson, - Thompson 1972, Smith 1973, Hooper 1973, Hunter 1973, Reiser and Wesche 1977). These measurements were usually taken at the upstream edge of the redd because that point most closely approximates conditions before redd construction and reflects the depths and velocities selected by the fish. Preferred depth and velocity criteria have been variously

2/ Unpublished report, "A study to develop methods for determining spawning flows for anadromous salmonids," by R. E. Sams and L. S. Pearson. Oreg. Fish Comm., Portland, 1963. defined: Thompson (1972) used a 90-to 95-percent confidence limit; Hunter (1973) used the middle 80-90 percent of the measurements; Smith (1973) used a two-sided tolerance limit within which there was 95percent confidence that 80 percent of the measurements would occur with a normal distribution; others have simply listed ranges of depth and velocity. Water depth and velocity criteria for salmonids as defined by different investigators are found in tables 4 and 6.







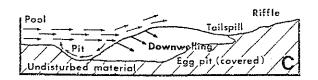


Figure 3—Longitudinal sections of spawning areas (from Reiser and Wesche 1977): A. Convexity of the substrate at pool-riffle interchange induces downwelling of water into the gravel. Area likely to be used for spawning is marked with an X. B. Redd construction results in negligible currents in the pit (facilitating egg deposition) and increased currents over and through (downwelling) the tailspill. C. Egg-covering activity results in the formation of a second pit which may also be used for spawning, as well as covering the eggs in the first pit. Increased permeability and the convexity of the tailspill substrate induces downwelling of water into the gravel, creating a current past eggs, bringing oxygen to them and removing metabolic wastes.





Species	Source	Average area of redd	Area recommended per spawning pair
<u></u>		Squa	re meters
Spring chinook Fall chinook Summer chinook Coho Chum Sockeye Pink Pink	Burner (1951) Burner (1951) Burner (1951) Burner (1951) Burner (1951) Burner (1951) Hourston and MacKinnon (1957) Wells and	3.3 5.1 5.1 2.8 2.3 1.8 .6 .69	13.4 20.1 20.1 11.7 9.2 6.7 .6
Steelhead Steelhead Rainbow Cutthroat Brown	McNeil (1970) Orcutt et al. (196 Hunter (1973) Hunter (1973) Hunter (1973) Reiser and Wesche (1977)		

Table 5—Average area of salmonid redds and area recommended per spawning pair in channels $\frac{1}{2}$

1/ Modified from Clay (1961).

Many salmonids prefer to spawn at the pool-riffle interchange (Hazzard 1932, Hobbs 1937, Smith 1941, Stuart 1953, Briggs 1953). Tautz and Groot (1975) reported that chum salmon chose to spawn in an accelerating flow, such as that found at a pool-riffle interchange. By placing crystals of potassium permanganate on the gravel surface, Stuart (1953) demonstrated the presence of a downwelling current at these interchange areas and suggested that the current may assist the fish in maintaining its position with a minimum of effort. The gravel in these areas was easy to excavate and relatively free of silt and debris. The nature of currents before, during, and after spawning is shown in figure 3.

STREAMFLOW

Streamflow regulates the amount of spawning area available. D. H. Fry in Hooper (1973) summarizes the effect of discharge on the amount of spawning area in a stream.

> As flows increase, more and more gravel is covered and becomes suitable for spawning. As flows continue to increase, velocities in some places become too high for spawning, thus canceling out the benefit of increases in usable spawning area near the edges of the stream. Eventually, as flows increase, the losses begin to outweigh the gains, and the actual spawning capacity of the stream starts to decrease.

> > 9

والمريق بتؤرث والمعركينية والبري وجريات وتحاذلها والمام الماليا والمعاد والمعاد



Table 6—Water depth, velocity, and size of substrate measured in spawning areas of salmonids

Species	Source	Depth	Velocity	Substrate	How and where developed	Remarks
		Meters	<u>Cm/s</u>	Centimeters		
Chinook salmon	Ramilton and	<u>></u> 0.24	31	••	Oregon-Coquille River	
	Remington (1962)					
Fall chinook	Warner 1/	.12-1.22	15-107		California-American, and Consumnes	
	Westgate ^{2/}				Rivers	
	Kier (1964)	<u>></u> .24	31-92		California-Feather, Eel, and Mad	
	Rantz (1964)	•			River Systems	
	Horton and Rogers $\frac{3}{2}$	<u>≥</u> .23	37-107		California-Van Duzen River	
	Chambers et al. $\frac{4}{}$.3046	30-69		Washington-Columbia River and tributaries	\vec{V} at 0.4 ft above bed
	Sams and Pearson <mark>5/</mark>	<u>></u> .18	.27-94		Oregon - 4 streams in Willamette	107 redds sampled; \overline{Y} at
					River Basin	0.63 depth or 0.2 ft and
					*	0.8 depth from surface
	Thompson (1972) ^{6/}	<u>></u> .24	30-91		90-95% confidence interval; Oregon,	440 redds sampled;
					wide range of streams	streams represented a
						wide variation of
						hydraulic characteristics
	Smith (1973)	≥.24	30-76		Tolerance interval: Oregon, 7 streams	50 redds sampled; \overline{V} at
					with varying hydraulic conditions	0.4 ft above bed
Spring chinook	Chambers et al. $\frac{4}{}$.4653	53~69		Washington-Columbia River and	\overline{V} at 0.4 ft above bed
· · · · · · · · · · · · · · · · · · ·					tributaries	
	Sams and Pearson ^{5/}	≥.18	.0885		Range; Oregon, 3 streams in	270 redds sampled; \overline{V} at
					Williamette River Basin	0.6 ft depth or 0.2 ft and
						0.8 ft depth from surface.
	Thompson (1972) ^{6/}	≥.24	30-91		90-95% confidence interval; Oregon,	158 redds sampled;
		-			wide range of streams	streams representative
						of a wide variation of
						hydraulic characteristics
	Smith (1973)	>.18	21-64		Tolerance interval; Oregon, 7 streams	142 redds sampled; \overline{V} at
					with varying hydraulic conditions	0.4 ft above bed
	Reiser ^{7/}	≥.15	14-69		Range; Idaho, 5 small streams	58 redds sampled; V at
					-	0.6 ft depth from surface
Summer chinook	Reiser 6/ 7/ 8/	.3085	25-109		Range; Idaho, Salmon River	50 redds sampled; ¥ at
						0.6 ft depth from surface
Chum salmon	Thompson (1972)	<u>></u> ,18	46-97		90-95% confidence interval; Oregon,	177 redds sampled;
		-			on a wide range of streams	streams represented a
						wide variation of
						hydraulic characteristics
	Smith (1973) ^{6/}	<u>≥</u> .18	46-101		Tolerance interval; Oregon, 5	2]4 redds sampled:∛at
					streams with varying hydraulic	0.4 ft above bed.
					conditions	
	Collings 9/	.1553	21-101			V measured 0.4 ft above be
Coho salmon	Chambers et al.4/	.3038			Washington, Columbia River and	Redds measured 0.4 ft abov
					tributaries	bed
	Sams and Pearson (19	63) ^{5/} >,15	14-93		Range; Oregon, 4 streams	123 redds sampled; ¥at
	(1)	/ 2002	, , J		y-,y, - ,	0.6 ft depth or 0.2 ft and



Table 6—Water depth, velocity, and size of substrate measured in spawning areas of salmonids—(Continued)

,

>

C

Species	Source	Depth	Velocity	Substrate	Kow and where developed	Remarks
Coho salmon	Thompson (1972) <u>6</u> /	<u>Meters</u> >0.18	<u>Cm/s</u> 30-91	Centimeters	90-95% confidence interval;	251 redds sampled;
Joho Salmon	(Noapson (1972)-	20.10	30.21		Oregon, 10-12 streams with varying	streams represent
					hydraulic conditions	wide variation of
						hydraulic characteristics
			<u>01 70</u>		Tolerance interval; Oregon, 7	128 redds sampled; V
	Smith (1973)	≥.15	21-70		streams with varying hydraulic	measured 0.4 ft above bed
					conditions	
	6/ 9/				condicions	V measured 0.4 ft above be
Pink salmon	Collings <u>6/ 9/</u>	.1553	21-101		111-2	V at 0.4 ft above bed
Sockeye salmon	Chambers et al. $\frac{4}{}$.3046	53		Washington	\overline{V} at 0.4 ft above bed
	Clay (1961)		53-55			106 redds sampled;
Kokanee	Thompson (1972)	.1218	24-64		9D-95% confidence interval; Oregon,	
					wide range of streams	streams represent wide
						variation of hydraulic
						characteristics
	Smith (1973) ^{6/}	2.05	15-73		Tolerance interval; Oregon, 3	106 redds sampled; V at
					streams with varying hydraulic conditions	0.4 ft above bed
	Hunter (1973)	.0936	12-41		Middle 80% of range; Washington,	177 redds sampled; \overline{V} at
					flow 2-30 ft ³ /s	0.4 ft or 0.25-0.30 above
Steelhead trout		.3543	60-69		95% confidence interval; Oregon	51 redds sampled
Winter steelhead	Smith (1973) ^{6/}	≥.24	40-91		Tolerance interval; Oregon, 11	115 redds sampled; V at
					streams with varying hydraulic conditions	0.4 ft above bed
	Engmar 10/	.10-2.9	23-117		Range; Washington	62 redds sampled
	Hunter (1973)	.2170		0.64-10.16	Middle 90% of range; Washington, 79	114 redds sampled; \overline{V} at
					streams with varying hydraulic	0.4 ft or 0.25-0.30 ft abo
					conditions	bed
	Hunter (1973)	.1236	44-109	0.64-12.70	Range; Washington	19 redds sampled; V at
	111112E1 (1575)	110 150			2 · 2	0.4 ft or 0.25-0.30 ft ab:
						bed
	Hunter11/	.2350	41-108		Range; Washington, on streams	30 redds sampled; V at
	nun ter	. 25 50	41-100		of 180 ft^3/s	0.4 ft or 0.25-0.30 ft ab
						bed
	Hunter11/	14 20	25-34		Range; Washington, Satsop River	4 redns sampled; V at
	HURLEY	. 1421	23-34		Runge, Rushington, Subsey Kite.	0.4 ft or 0.25-0.30 ft ab
						bed
			42.07		Tolorance Intonual. Owners	90 redds sampled; V
Summer steelhead	Smith (1973)	<u>></u> .24	43-97		Tolerance Interval; Oregon.	83 redds sampled D; V
					Deschutes River	at 0.4 ft above bed
	Orcutt et al. (1968)		.52 24-55	1.27-10.16	Range; Idaho, 6 streams in Clearwater	- 54 redds sampled; ¥

. .e

٢

Table 6—Water depth, velocity, and size of substrate measured in spawning areas of salmonids —(Continued)

Species	Source	Depth	Velocity	Substrate	How and where developed	Remarks
	1 <u></u>	Meters	<u>Cm/s</u>	Centimeters		
Summer steelhead	Reiser ^{8/}	0.1241	38-100		Range; Idaho, 3 streams	46 redds sampled; V
						measured at 0.6 ft depth
						from surface
Rainbow trout	Smith (1973) ^{6/}	<u>></u> .18	48-91	0.64-5.18	Tolerance interval; Oregon,	51 redds sampled; \overline{V} at
					Deschutes River	0.4 ft above bed
	Hooper (1973)	.2133	43-82	.64-7.62	Range; California, Feather River	10 redds sampled; V at
						0.21 above bed
	Bovee (1974)	.15	43-82		Estimated from literature	
	Waters (1976)	.0990	21-91		California, Pit River	
	Hartman (1969)		50-90		British Columbia, Kootenay Lake	
Cutthroat trout	Hooper (1973)		30-91	, 1664	Range; California 🕶	
	Cedarholm	.0815	8-26		Range; Washington	3 redds sampled
	(in Hunter 1973)					
(resident)	Hunter (1973)	.0627	11-38	.64-5.08	Range; Washington, streams	23 redds sampled; ∀ at
					0.5-2.0 ft ³ /s	0.4 ft or 0.25-0.30 ft from t
(sea-run)	Hunter (1973)	.1240	15-56	.64-10.15	Range; Washington, streams	l6 redds sampled; V at
					5.0-15.0 ft ³ /s	0.4 ft or 0.25-0.30 ft from t
Brown trout	Smith (1973)	<u>></u> .24	20-68	.64-7.62	Tolerance interval; Oregon, 5	ll5 redds sampled; V at
	(Hunter 1973)				streams with varying hydraulic conditions	0.4 ft from bed
Srown trout	Thompson (1972) ^{6/}	<u>.</u> .24	21-64		90-95% confidence interval; Oregon, on a wide range of streams	115 redds sampled
	Hooper (1973)		30-91	.64-7.62	Range; California	
	Bovec (1974)	<u>></u> .15	40-52		Estimated from literature	
	Reiser and Wesche (1977)	≥.09	14-45	.64-7.62	Hiddle 80% of range; Wyoming,	121 redds sampled; \overline{V} at
					5 small streams	0.6 ft depth from surface

 \mathcal{V} Unpublished report, "The relationship between flow and available salmon spawning gravel on the American River below Nimbus Dam," by K. Karner. Calif. Dep. Fish and Game Admin., Sacramento, 1953.

2/Unpublished report. "The relationship between flow and usable salmon spawning gravel, Consumnes River, 1956," by J. Westgate. Calif. Dep. Fish and Game, Inlend Fish. Admin. Rep. 58-2, Sacramento, 1958.

Unpublished report, "The optimum stream flow requirements for king salmon spawning in the Van Duzen River, Humboldt County, California," by J. L. Horton and D. W. Rogers. Calif. Dep. Fish and Game, Water Proj. Branch Admin. Rep. 69-2, Sacramento, 1969.

4/Unpublished report, "Research relating to study of spawning grounds in natural areas," by J. S. Chambers, G. H. Allen, and R. T. Pressey. Wash. Dep. Fish., Olympia, 1955.

5/See text footnote 2.

6/Recommended spawning criteria.

 $\mathcal{U}_{Unpublished}$ data of D. W. Reiser, Idaho Coop. Fish. Res. Unit, Moscow, 1977.

 $\frac{B}{See}$ footnote 2, table 4.

9/See text footnote 3.

ا د الم محمد معد و چې و د

÷.,

10/Unpublished progress report, steelhead redd study, by R. G. Engman. Wash. State Dep. Game, Olympia, 1970.

11/Personal communication, J. W. Hunter, Wash. Dep. Game, Olympia, 1976.



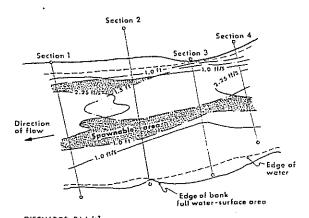
742) "Je 1663 6

If spawning area is plotted against streamflow, the curve will usually show a rise to a relatively wide plateau followed by a gradual decline.

Using the criteria described, methods have been developed for recommending stream discharges for spawning. Figures 4 and 5, taken from Collings (1972), exemplify the process of depth and velocity contouring to determine the area suitable for spawning at a given discharge. Another method (Thompson 1972) uses cross channel transects on spawning bars and consists of quantifying the width of the stream at different flows that meet depth and velocity criteria (fig. 6). When measurements have been taken over a wide range of flows, a graph is plotted of flow versus suitable spawning areas (Collings 1972, and fig. 7) or usable width (Thompson 1972, and fig. 8). The optimum spawning flow is defined as the discharge at which the largest spawning area or usable width occurs. Detailed descriptions of spawning flow methodologies are described by Sams and Pearson (see footnote 2), Thompson (1972), Collings (1972, 1974^{-/}), Waters (1976), and Stalnaker and Arnette (1976).

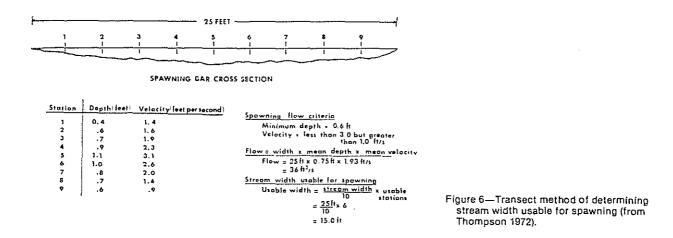
Section 2 Section 3 Section 1 10-5-DEPTH 6.2 CONTOURS IN FEET 1.75 Direction of flow Eda oł Edge of bank full water-surface are Section 2 Sec Section Section 1 VELOCITY CONTOURS IN FEET PER SECOND Direction of flow

Figure 4—Example of water depth and velocity contouring for one river discharge in a study reach of the North Nemah River (from Collings 1972).



DISCHARGE: 94.6 ft² AREA OF PREFERRED DEPTH: 1045 lt², BETWEEN 1.0 and 1.5 ft AREA OF PREFERRED VELOCITY: 1706 ft², BETWEEN 1.0 and 2.25 ft/s AREA PREFERRED FOR SPAWNING: 726 ft²

- Figure 5--Determining area of study reach that is preferred for spawning by fall chinook salmon at one river discharge, North Nemah River (from Collings 1972).
- ³⁷ Unpublished report, "Generalization of spawning and rearing discharges for several Pacific salmon species in western Washington," by M. R. Collings. U.S. Geol. Surv., open file report. 1974.



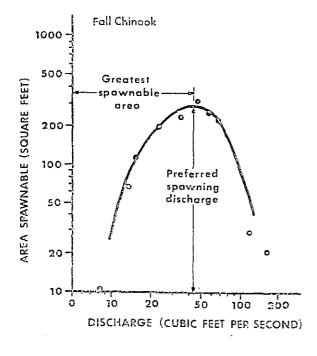


Figure 7—Method (usable area technique) for selecting preferred spawning discharge, North Nemah River (from Collings 1972).

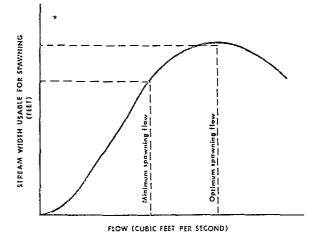
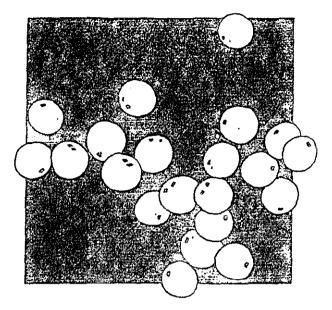


Figure 8—Method (usable width technique) for determining spawning flow (from Thompson 1972).

A STATE OF A

A RANGE AND A REAL AND A RANGE AND



INCUBATION

Although incubation is inextricably tied to spawning, the habitat requirements of embryos during incubation are different from those of adults while spawning and warrant a separate discussion. When an adult fish selects a spawning site, the incubation environment is also being selected. Successful incubation and emergence of fry, however, is dependent on both extragravel and intragravel chemical, physical, and hydraulic parameters--dissolved oxygen (DO), water temperature, biochemical oxygen demand (BOD) of material carried in water and in substrate, substrate size (percentage fines), channel gradient, channel configuration, water depth (head), surface water discharge and velocity, permeability, porosity, and apparent velocity in gravel.

SURFACE STREAM-INTRAGRAVEL RELATION

Interchange of water in a stream with that in streambed

gravels has been demonstrated by Stuart (1953), Sheridan (1962), Vaux (1962). Vaux (1962) stated that the initial source of oxygen in intragravel water is the atmosphere and listed the following three steps for transport of oxygen to the intragravel environment:

- Dissolution of oxygen through air-water interface into stream water.
- Transport of oxygenated water to the stream bottom.
- Interchange of oxygenated water from the stream into the porous gravel interior.

Factors that control the water interchange between stream and gravel bed are: stream surface profile, gravel permeability, gravel bed depth, and irregularity of the streambed surface (Vaux 1962, 1968). Sheridan (1962) noted in salmon spawning areas in southeast Alaska, that ground water contained very little oxygen and that the oxygen content of intragravel water decreased with gravel depth; thus the major source of oxygen in intragravel water is the stream itself. Wells and McNeil (1970) attributed high intragravel oxygen in pink salmon spawning beds to high permeability of the substrate and stream gradient.

Intragravel water temperatures are similarly influenced by temperatures of the stream. Ringler (1970) and Ringler and Hall (1975) observed that temperatures of intragravel water lagged 2-6 h behind those of surface waters in attaining diurnal maximum--a function of the interchange rate of surface and intragravel water.

Apparent velocity (velocity of water moving through gravel)

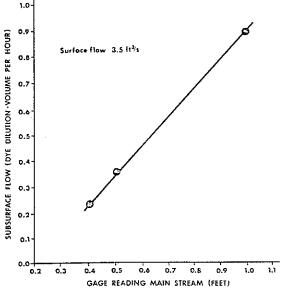


Figure 9—Relation between subsurface water flow 30 cm (12 in) in a controlled-flow side channel and main stream gage readings. The subsurface flow varied with changes in discharge of the main stream adjacent to the controlled-flow side channel (from Wickett 1954, courtesy of the Journal of the Fisheries Research Board of Canada). is a function of the hydraulic head and the permeability of the Thus, as gravel (Coble 1961). depth of surface water increases, a corresponding increase in apparent velocity can be expected. Wickett (1954) found a direct relation between gage height readings in a stream and subsurface flow (fig. 9). Reduction in permeability from fine sediment deposition will reduce both the interchange of surface and intragravel water and the apparent velocity of the intragravel water (Gangmark and Bakkala 1960, Wickett 1962, Cooper 1965).

DISSOLVED OXYGEN

Critical concentrations of dissolved oxygen have been experimentally determined for salmonid embryos at different

Table 7-Critical levels of dissolved oxygen for salmonid embryos at various stages	of
development	

Source S	pecies	Stage of development	Days	Temperature units ^{1/}	Critical value of dissolved oxygen
					<u>Mg/1</u>
Wickett (1954)	Chum salmon	Pre-eyed	0		0.72
, ,		Pre-eyed	0 5		1.67
		Pre-eyed	12		1.14
		Faintly eyed	85		3.70
Alderdice	Chum salmon			4.0	2/.72 2/1.67 2/1.14
et al. (1958)	Grain Su morr			4.8	$\frac{2}{2}$, 1.67
et al. (1958)				48.0	$\frac{2}{1.14}$
				121.2	
				162.1	<u>2</u> /3.96 3.70
				268.2	5.66
				353.0	6.60
				452.4	7.19
Lindroth (1942)	Atlantic salmon	Doomed		÷- •-	.76
	20 (110)1	Nearly hatching			, 5,80
		Hatching			10.00
Hayes et al.	Atlantic	Eyed	25		3.1
(1951)	salmon	Hatching	50		7.1

A temperature unit equals 1°F above freezing (32°F) for a period of 24 h. From Wickett (1954).

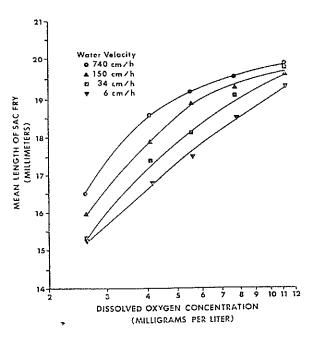


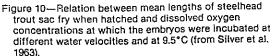
The state of the second state of the second

 $\frac{1}{2}$

developmental stages (Lindroth 1942, Hayes et al. 1951, Wickett 1954, Alderdice et al. 1958). Critical oxygen levels defined by Alderdice et al. (1958) are those that barely satisfy respiratory demands (table 7). Doudoroff and Warren (1965) believe the critical levels in table 7 are unreliable, because they found that embryos exposed to dissolved oxygen levels below saturation throughout development were smaller and that hatching was delayed or occurred From laboratory prematurely. tests with coho, chum, and chinook, and steelhead eggs by Alderdice et al. (1958), Silver et al. (1963), and Shumway et al. (1964), the following summary of oxygen concentration and egg development has been prepared:

- Sac fry from embryos incubated in low and intermediate oxygen concentrations were smaller and weaker than sac fry reared at higher concentrations, and thus they may not survive as well as larger fry (Silver et al. 1963, and figs. 10 and 11).
- c Reduced oxygen concentrations lead to smaller newly hatched fry and a lengthened incubation period (Shumway et al. 1964, and figs. 12 and 13).
- Low oxygen concentrations in the early stages of development may delay hatching, increase the incidence of anomalies, or both. Low oxygen concentration during the latter stages of development may stimulate premature hatching (Alderdice et al. 1958).





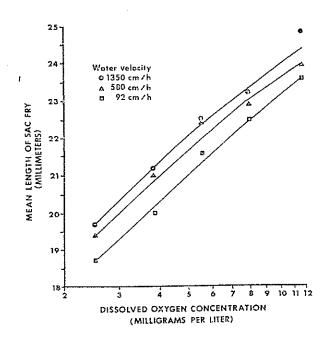


Figure 11—Relation between mean lengths of chinook salmon sac fry at hatching and dissolved oxygen concentrations at which the embryos were incubated at different water velocities and at 11°C (from Silver et al. 1963).

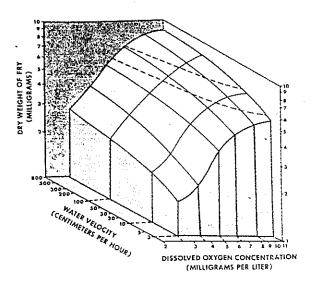


Figure 12—Three-dimensional diagram of effect of oxygen concentration and water velocity on the mean dry weights of newly hatched coho salmon fry. The two broken lines (curves) delimit the reduced oxygen concentrations at different water velocities, and also the reduced velocities at different oxygen concentrations that resulted in reductions of the dry weights of fry to less than 80 percent (upper broken line) and less than 67 percent (lower broken line) of the mean weight of fry that hatched at the highest oxygen concentration and water velocity tested (from Shumway et al. 1964).

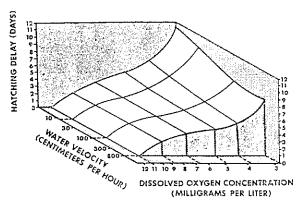


Figure 13—Three-dimensional diagram of "hatching delay" (median hatching time, in days, minus 44) of coho salmon fry in relation to both oxygen concentration and water velocity (from Shumway et al. 1964).

In field studies, Coble (1961) found a positive correlation between steelhead embryo survival and intragravel dissolved oxygen content (fig. 14). A similar relation was reported by Phillips and Campbell (1961) for coho salmon and steelhead (fig. 15). Based on their field experiments, Phillips and Campbell concluded that intragravel oxygen concentration must average 8 mg/l for high survival of coho salmon and steelhead Brannon (1965) comembryos. pared newly hatched sockeye salmon fry developed at three different oxygen levels, and found length and other anatomical differences in the three groups (table 8); however, those raised in low oxygen concentrations eventually attained nearly the same weight by the fry stage as did those incubated

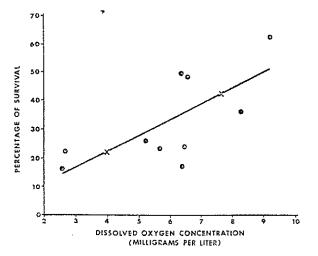


Figure 14—Relation between dissolved oxygen concentration and embryo survival (from Coble 1961).

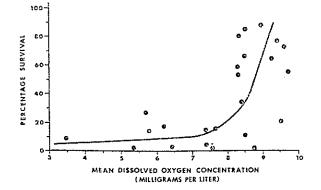


Figure 15—Relation of mean dissolved oxygen to survival of coho embryos, Needle Branch, December 20, 1960, to February 28, 1961 (from Phillips and Campbell 1961).



	0 ₂ concentration (mg/1)					
Description	3.0	6.0	11.9			
Temperature units to 50% hatching	1200	1200	1200			
Length in millimeters	16.3	18.6	19.7			
Yolk sac shape	Spherical	Longitudinal	Longitudinal			
Pigmentation	Lightly on head	On head and starting on back	On head and back			
Visibility of the dorsal and anal fin rays	Not visible	Distinguish- ⁺able	Readily visible			
Caudal fin development	Forming	Forming	Well advanced			

Table 8—Characteristics of alevins at hatching after being incubated in three oxygen concentrations (from Brannon 1965)

in water fully saturated with oxygen. Although dissolved oxygen concentrations required for successful incubation depend on both species and developmental stage, concentrations at or near saturation with temporary reductions no lower than 5.0 mg/l are recommended for anadromous salmonids.

TEMPERATURE

There are upper and lower temperature limits (thresholds) for successful incubation of salmonid eggs (table 3). Combs and Burrows (1957) and Combs (1965) noted that pink and chinook salmon eggs could toler-ate long periods of low temperature, provided the initial temperature was above 6.0°C and embryogenesis had proceeded to a particular developmental stage. Combs and Burrows (1957) believed salmon eggs deposited in water colder than 4.5°C would not produce as viable a fish as eggs spawned into warmer water.

In many streams containing incubating salmonid eggs, water temperatures are colder than 4.5°C during the winter; eggs develop normally and successfully, however, because spawning and initial embryo development occur when temperatures are warmer.

Extremely cold water and air temperature can cause mortality among incubating eggs and fry by the formation of frazil or anchor ice that reduces water interchange. Anchor ice normally forms in shallow water typical of spawning areas and may completely blanket the surface of the substrate and thereby prevent water interchange between stream and gravel. In addition, ice dams may form that can impede flow or even dewater spawning areas. Subsequent melting of the dam may cause floodlike conditions resulting in the displacement and scouring of redds. In an egg planting experiment, Reiser and Wesche (1977) found eggs in

Vibert boxes completely frozen even though buried 15 cm in the substrate and covered with more than 13 cm of water. Anchor ice had formed at least twice during the incubation period. Neave (1953) and McNeil (1966) also noted the problems of freezing on egg survival.

BIOCHEMICAL OXYGEN DEMAND

The oxygen demand of organic matter in the stream may reduce the oxygen concentration, particularly in the intragravel environment. The impact of organic matter in a stream depends on the chemical, physical, and hydraulic characteristics (for example, dissolved oxygen content, temperature, and reaeration capability) of the stream. Excessive recruitment of organic material to a stream may result in reduced oxygen concentrations and detrimental impacts on eggs.

APPARENT VELOCITY

The single most important hydraulic component in the intragravel environment used for egg incubation is apparent velocity, defined as the rate of seepage and expressed as the volume of liquid flowing per unit time through a unit area normal to the direction of flow (Terhune 1958, Coble 1961, Vaux 1968). Apparent velocity is important in bringing dissolved oxygen to the eggs and removing metabolic waste products.

High oxygen levels do not, in themselves, guarantee high egg survival. In two redds with similar dissolved oxygen concentrations but different apparent velocities, embryonic development may be better in the redd with the higher rate of water exchange (Coble 1961). Coble states that, in general, when apparent velocities are low, oxygen concentrations will be

low and, when they are high, oxygen levels are usually high. Others have found egg survival related to apparent velocity-for example, Pyper (in Cooper 1965) in sockeye eggs (fig. 16), Coble (1961) in steelhead (fig. 17), Gangmark and Bakkala (1960) in chinook, Wickett (1962) in pink salmon, and Phillips and Campbell (1961) in coho and steelhead. In the last study, high egg survivals were associated with apparent velocities of more than 20 cm/h. Wickett (1962) found low survival in areas where apparent velocities were 0.5-1.5 cm/h and high survivals where velocities were more than 7 cm/h. Silver et al. (1963) and Shumway et al. (1964) related apparent velocity to size of fry at a hatchery. Silver et al. found that size of steelhead and chinook fry depended on apparent velocities, even at velocities as high as 740-1350 cm/h. Shumway et al. found that reduced velocities (3-10 cm/h) resulted in decreased size of fry at all oxygen levels tested (2.5-11.5 mg/1).

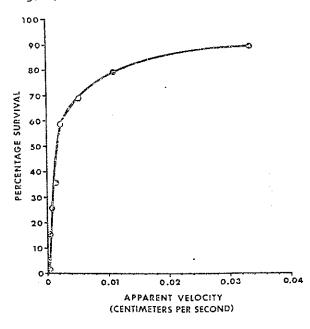


Figure 16—Relation between rate of flow of water through a gravel bed and the survival of eyed sockeye eggs in the gravel (from Cooper 1965).





براينها ليتن مناشرته ترمان

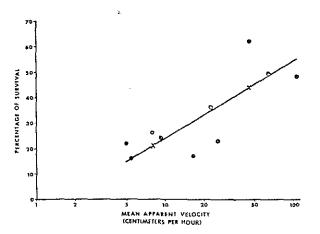


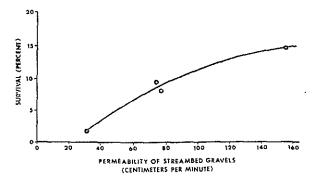
Figure 17—Relation between apparent velocity and embryo survival (from Coble 1961).

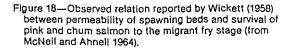
SUBSTRATE MATERIALS

Spawning bed materials also influence the development and emergence of fry. Permeability of the substrate (the ability of a material to transmit fluids) sets the range of subsurface water velocities (Wickett 1962). Low permeabilities result in lower apparent velocities and reduced oxygen delivery to and metabolite removal from the Wickett (1958) found that eqqs. survival of pink and chum salmon eggs was related to permeability (fig. 18). McNeil and Ahnell (1964) concluded that highly productive spawning streams had gravels with high permeability. Permeability was high (24,000 cm/h) when bottom materials had less than 5 percent (by volume) sands and silts that passed through a 0.833 mm sieve and was relatively low (less than 1 300 cm/h) when fine sediments made up more than 15 percent of the bottom material.

Successful fry emergence is hindered by excessive amounts of sand and silt in the gravel. Even though embryos may hatch and develop, survival will be poor if they cannot emerge. Koski (1966) examined redds

برايار المراجر فالمحاصل فيتعط المغا





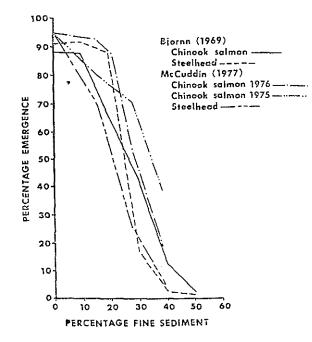


Figure 19—Percentage emergence of fry from newly fertilized eggs in gravel-sand mixtures. Fine sediment was granitic sand with particles less than 6.4 mm.

where eggs had developed normally but the hatched fry were unable to emerge because of sediment. Phillips et al. (1975) found an inverse relation between quantity of fine sediments and fry emergence. Bjornn (1969) and McCuddin (1977) demonstrated that survival and emergence of chinook salmon and steelhead embryos were reduced when sediments less than 6.4 mm in diameter made up 20-25 percent or more of the substrate (figs. 19 and 20).

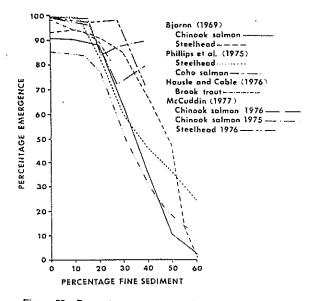


Figure 20—Percentage emergence of swim-up fry placed in gravel-sand mixtures. Sediments were 1- to 3-mm particles in the study by Phillips et al. (1975), less than 2 mm in the study by Hausle and Coble (1976), and less than 6.4 mm in studies by Bjornn (1969) and McCuddin (1977).

STREAMFLOW

Streamflow requirements of incubating salmonid eggs are largely unknown partly because of the lack of information on interactions of surface flows and the intragravel environment. According to Stalnaker and Arnette (1976), most agencies that are concerned with fish habitat do not attempt to deal specifically with streamflows for incubation but only for spawning, on the assumption that flows suitable for spawning will be suitable for incubation. U.S. Fish and Wildlife Service personnel at times have recommended an increase in flow for incubation over that present at spawning (Hale in Hooper 1973). Oregon Department of

Parameter	Recommended limit					
Dissolved oxygen	At or near saturation; lower threshold - 5.0 mg/l					
Water temperature	4°-14°C <u>1/</u>					
Permeability	More than 1 300 cm/h					
Sediment composition	Less than 25% by volume of fines <6.4 mm					
Surface flow	Sufficient to allow fry to emerge					
Surface velocity	Velocities should be less than those that scour the redds and displace spawning bed materials					
Apparent velocity	More than 20 cm/h					
Biochemical oxygen demand	Should not diminish or deplete the dissolved oxygen content below stated levels					


Table 9. General habitat guidelines for incubation of salmonid embryos

1/ Upper and lower values are threshold temperatures. Eggs will develop normally at lower temperatures provided initial development has progressed to where they become tolerant of cold.



Fish and Wildlife personnel use field observations to judge recommended incubation flows that are often equivalent to about two-thirds of the spawning Thompson (1972), however, flow. pointed out that the two-thirds rule does not always hold, and adequate flow depends largely on the particular stream. Research is currently underway in Idaho and Alaska to quantify the instream flow needs for successful incubation and hatching of salmonid eggs.

Forest practices, such as roadbuilding and clearcut logging, may increase the water yield from a watershed and sometimes contribute to the flooding in a stream (Rothacher 1971). Rapid fluctuations in streamflow can decrease egg survival by disturbing redds and thereby crushing and dislodging eggs. Gangmark and Broad (1956) attributed complete mortality of




WARD REAL PROPERTY

planted chinook eggs to stream flows that increased 100 times during egg planting. Other investigators have also noted the deleterious effects of flooding on egg survival (Hobbs 1937, Neave 1953, Gangmark and Bakkala 1960, Sheridan and McNeil 1968). As noted by Chapman (1962), abnormally high flow at the wrong time causes increased mortality. Moderately high flows are beneficial in assuring adequate interchange of intragravel and surface waters and improving the oxygen supply to embryos.

Because species-specific incubation criteria have not been,developed, generalization is needed to define suitable incubation for anadromous salmonids. General guidelines for salmonid incubation based on the preceding information are presented in table 9.





JUVENILE REARING

Habitat requirements of juvenile anadromous fish in streams vary with species, size, and time of year. The rearing period extends from fry emergence to seaward migration and can range from a few days for chum and pink salmon to 3 or 4 years for steelhead trout. For fish that spend an extended time in fresh water, the quantity and quality of the habitat sets the limits on the number of fish that can be produced. Important habitat components for juvenile salmon and trout are fish food production areas, water quality and quantity, cover, and space. The interaction of some of these habitat components with biological features of the environment have been studied (Giger 1973, Hooper 1973), but specific criteria for rearing habitat have not been completely defined for anadromous salmonids We will discuss in streams. features of stream habitat and relate them to salmonid production where warranted by the data available.

FISH FOOD PRODUCTION AREAS

Density of juvenile anadromous salmonids may be regulated by the abundance of food (perhaps expressed as competition for space) in some streams (Chapman 1966). Food for these salmonids comes primarily from the surrounding land and from the substrate within the stream; the relative importance of terrestrial and aquatic insects varies with stream size, location, riparian vegetation, and time of year.

VELOCITY

According to Scott (1958) and Allen (1959), velocity is the most important parameter in determining the distribution of aquatic invertebrates in streams. Most aquatic invertebrates live in a vertical boundary layer on the stream substrate where velocities are near zero. Water velocities just above the boundary layer, however, are typical of riffle areas (Pearson et al., 4/ Needham and Usinger 1956, Delisle and Eliason 1961, Arthur 1963, Ruggles 1966, Kimble and Wesche 1975, and table 10).

DEPTH

The influence of water depth on aquatic insect production is poorly understood, but Needham and Usinger (1956) and Kennedy (1967) found the largest numbers of organisms in shallow areas typical of riffles. In a study by Kimble and Wesche (1975), mayflies (Ephemeroptera), stoneflies (Plecoptera), and caddisflies (Trichoptera) were found in depths less than

4/ Unpublished report, "Factors affecting the natural rearing of juvenile coho salmon during the summer low flow season," by L. S. Pearson, K. R. Conover, and R. E. Sams. Fish. Comm. Oreg., Portland, 1970.



Source	Velocity range				
	Meters per second				
Kennedy (1967)1/	0.15-0.91				
Pearson et al. 🗹	.15-1.22				
Surber (1951)	.15-1.07				
Delisle and Eliason (1961)	.1591				
Hooper (1973)	.46-1.07				
Giger (1973)	.3061				
Needham and Usinger (1956)	.61-1.07				
Kimble and Wesche (1975)	>.15				
Thompson (1972)	.3046				

Table 10—Water velocity criteria for aquatic invertebrates

1/ See text footnote 4.

0.3 m. Hooper (1973) reported that areas of highest invertebrate productivity usually occur in streams at depths between 0.15 and 0.9 m if substrates and velocities are suitable.

SUBSTRATE

an old shares and a

Stream substrate composition is another factor that regulates the production of invertebrates; highest production is from gravel and rubble-size materials (Needham 1934, Linduska 1942, Smith and Moyle 1944, Sprules 1947, Ruttner 1953, Cummins 1966, Thorup 1966, Kennedy 1967, Corning 1969, Hynes 1970). Substrate size is a function of water velocity, with larger materials (rubble and boulder) associated with fast currents and smaller materials (silt and sand) with slow-moving water.

Pennak and Van Gerpen (1947) noted a decrease in number of benthic invertebrates in the progression rubblebedrock-gravel-sand. A similar decrease was noted by Kimble and Wesche (1975) in the series rubble-coarse gravel-sand and fine gravel-silt. Sprules (1947) reported that, in general, the diversity of available cover for bottom fauna decreases as the size of inert substrate particles decreases. Rubble seems to be the most productive substrate. Large rubble substrate provides insects with a firm surface to cling to and also provides protection from the current.


The importance of insects produced in riffles as food for fish is documented by Waters (1969), and Pearson et al. (see footnote 4) reported higher coho production per unit area in pools with large riffles upstream than in pools with small riffles upstream.

Velocity, depth, and substrate criteria for optimum fish food production are:


Velocity	0.46-1.07 m/s	
Depth	0.46-0.91 m	
Substrate	Composed largely o	f
	coarse gravel	
	(3.2-7.6 cm) and	
	rubble (7.6-30.4 c	(m:

RIPARIAN VEGETATION

Terrestrial insects are also important food items for salmonids. They may enter streams by falling or being blown off riparian vegetation and by being washed in from shoreline areas by wave action or rapid flow fluctuations (Mundie 1969, Fisher and LaVoy 1972). Once in the stream, these organisms are entrained by the current, become a part of the drift, and are fed upon by fish (Surber 1936, Kelley et al.,⁵ Delisle and Eliason 1961,

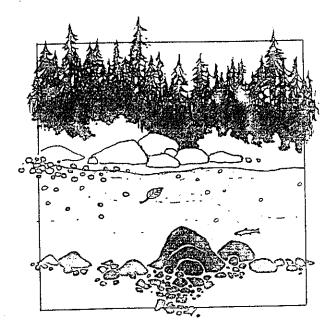


Kennedy 1967, Allen 1969). Plant material that falls into the stream from riparian vegetation may be an important source of food to aquatic invertebrates. Sekulich and Bjornn (1977) found that terrestrial insects were second only to chironomids (midges) in importance as food for juvenile anadromous salmonids in the streams they studied. Groups of insects and other arthropods that may become a part of terrestrial drift include: Diptera (flies), Orthoptera (grasshoppers and crickets), Coleoptera (beetles), Hymenoptera (bees, wasps, and ants), Lepidoptera (butterflies and moths), Homoptera, (leaf hoppers), and Araneida (spiders).



5/ Unpublished report, "A method to determine the volume of flow required by trout below dams: a proposal for investigation," by D. W. Kelley, A. J. Cordone, and G. Delisle. Calif. Dep. Fish and Game, Sacramento, 1960.





WATER QUALITY

Temperature

Salmonids are cold water fish with definite temperature requirements during rearing. Water temperature influences growth rate, swimming ability, availability of dissolved oxygen, ability to capture and use food, and ability to withstand disease outbreaks. Brett (1952) lists the upper lethal temperature for chinook, pink, sockeye, chum, and coho salmon as 25.1°C. The upper lethal temperature for rainbow trout lies between 24° and 29.5°C depending on oxygen concentration, fish size, and acclimation temperature (McAfee Slightly lower temper-1966). atures can be tolerated but are stressful.

Bell (see footnote 1) stated that, in general, all cold water fish cease growth at temperatures above 20.3°C because of increased metabolic activity. Fall chinook fingerlings had increasing percentage weight gains as temperature was increased from 10.0° to 15.7°C, and then weight decreased with a further increase in temperature to 18.4°C (Burrows in Bell, see footnote 1). Baldwin (1956) noted a similar relation for brook trout, with increases in percentage weight gain with increased temperature from 9.1° to 13.1°C and a subsequent decrease in percentage weight gain with temperatures exceeding 17.1°C. At 17.1°C, brook trout feeding decreased and, when temperature reached 21.2°C, the fish only ate 0.85 percent of their body weight per day. By comparison, a 100-mm-long salmonid that weighs 10 g would need to eat about 1.8 percent of its body weight each day to maintain itself and 2.5 percent to grow rapidly in 15°C water.

Salmonids prefer a rather narrow range of temperature in which to live (table 11), and temperature may help regulate density. In laboratory stream channels, Hahn (1977) found twice as many steelhead fry remained in channels with daily fluctuating (8°-19°C) or con-stant 13.5°C water temperatures than in a channel with constant 18.5°C water. Fry density in a channel with constant 8.5°C water was double that in channels with constant 13.5°C or fluctuating temperatures. Water temperatures in a particular stream vary seasonally, temporally, and spatially (for example, between forested and nonforested areas). Seasonal and temporal changes are largely out of human control; certain land-use practices (for example, channelization or removal of shade trees), however, can change the temperature in sections of streams. If riparian vegetation is removed, exposing the stream to direct sunlight, water temperatures usually increase in summer (Greene 1950,

Table 11-Preferred, optimum, and upper lethal temperatures of various salmonids 4 (from Bell 1973 unless otherwise noted)

Species	Preferred temperature range	Optimum temperature	Upper lethal temperature			
		° <u>C</u>				
Chinook	7.3-14.6	$\frac{\frac{2}{12.2}}{\frac{3}{20.0}}$	25.2			
Coho	11.8-14.6	$\frac{3}{4}$,20.0	25.8			
Chum	11.2-14.6		25.8			
Pink	5.6-14.6	<u>3</u> /10.1 15.0	25.8			
Sockeye	11.2-14.6	의 15.0	24.6			
Steelhead	7.3-14.6	10.1	24.1			
Cutthroat	9.5-12.9		23.0			
Brown	3.9-21.3		24.1			

From Bell (see text footnote 1).

- $\frac{1}{2}$ From an unpublished report, "Fish health and Management: concept and methods of aquaculture," by G. W. Klontz, Univ. Idaho, Moscow, 1976.
- <u>3/</u> 4/ From Brett et al. (1958).
- From Garside and Tait (1958).

Chapman 1962, Gray and Edington 1969, Meehan 1970, Narver 1972, Moring and Lantz 1974, Moring 1975). Colder winter temperatures may result from loss of canopy and adversely affect egg incubation (Greene 1950, Chapman 1962).

DISSOLVED OXYGEN

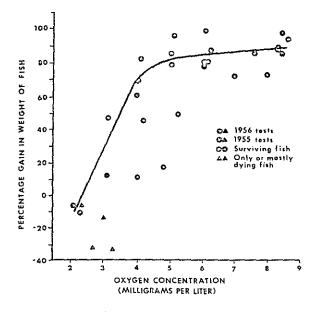
The concentration of dissolved oxygen in streams is important to salmonids during rearing. At temperatures above 15°C, concentrations of dissolved oxygen regulate the rate of active metabolism of juvenile sockeye salmon (see footnote 1). Fry (1957) proposed that where the oxygen content became unsuitable, the active metabolic rate decreased. Rainbow trout swimming speeds were reduced 30 and 43 percent when oxygen was reduced to 50 percent of saturation at temperatures of 21°-23°C and 8°-10°C, respectively (Jones 1971). Growth

rate, food consumption rate, and the efficiency of food utilization of juvenile coho salmon all declined when oxygen was 4 or 5 mg/l (Herrmann et al. 1962, and figs. 21, 22, and 23).

Juvenile chinook salmon avoided water with oxygen concentrations near 1.5-4.5 mg/l in the summer, but reacted less to low levels in the fall when temperatures were lower (Whitmore et al. 1960).

In a review paper, Davis (1975) examined information on incipient oxygen response thresholds for salmonids (table 12), and developed oxygen criteria with three concentrations (table 13). At the highest concentration, fish had ample oxygen and could function without impairment. At the middle concentration, the average member of a species begins to exhibit symptoms of oxygen





Flgure 21—Weight gains (or losses) in 19 to 28 days among frequently fed age-class 0 coho salmon, expressed as percentages of the initial weight of the fish, in relation to dissolved oxygen concentration. The curve has been fitted to only the results of tests performed in 1956. All of the 1955 positive weight-gain values are results of 21-day tests (from Herrmann et al. 1962).

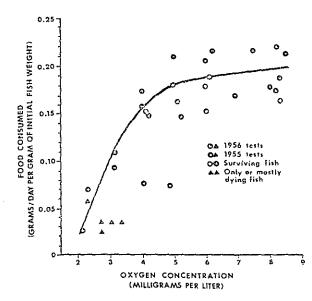


Figure 22—Grams of food (beach hoppers) consumed by frequently fed age-class 0 salmon per day per gram of initial weight of the fish, in relation to dissolved oxygen concentration. The curve has been fitted to only the 1956 data (from Herrmann et al. 1962).

distress; at the lowest concentration, a large portion of the fish population may be affected.

Dissolved oxygen concentrations are normally near

- 5

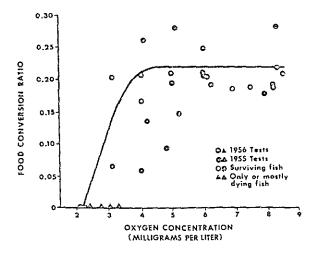


Figure 23—Food conversion ratios for frequently fed ageclass 0 coho salmon, or their weight gains in grams per gram of food (beach hoppers) consumed, in relation to dissolved oxygen concentration. A food conversion ratio of zero (not a ratio having a negative value) has been assigned to each group of fish that lost weight. The curve has been fitted only to the 1956 data (from Herrmann et al. 1962).

saturation, except in small streams with large amounts of debris from logging or other sources (Hall and Lantz 1969) or in larger, slow-moving streams receiving large amounts of municipal or industrial waste.

SUSPENDED AND DEPOSITED SEDIMENT

Suspended and deposited fine sediment can adversely affect salmonid rearing habitat if present in excessive amounts. High levels of suspended solids may abrade and clog fish gills, reduce feeding, and cause fish to avoid some areas (Trautman 1933, Pautzke 1938, Smith 1939, Kemp 1949, Wallen 1951, Cooper 1956, Bachman 1958, Cordone and Kelley 1961). According to Bell (see footnote 1), streams with silt loads averaging less than 25 mg/l can be expected to support good freshwater fish-State turbidity standards eries. for Colorado, Wyoming, Montana, and Oregon are set at no more



, ŧ

Table 12—Incipient oxygen response thresholds for various salmonids (modified from Davis 1975)^{$\frac{1}{2}$}

				Dissolved oxygen						
Species	Source	Size	Temperature	Concentrati	on Saturation		Response			
			<u>•c</u>	Mg/1	Percent	·	,			
Arctic char	Holeton (1973)		2 ± 0.05	2.18	15.8		Signs of asphixia and loss of equilibrium			
Brown trout	Irving et al. (1941)	682-1 136	ig 20	4.59	50		Blood not fully saturated with θ_2 below this level			
Brook trout	Irving et al. (1941)	682-1 136	g 20	4.59	50		مه به دو د			
	Graham (1949)	17-65 g	5	8.09	63.2		Onset of O ₂ -dependent metabolism			
	0 6	17.65 g	3	5.99	50.7		Reduced cruising speed			
	60 D	17-65 g	20	9.06	95.8		Onset of O ₂ -dependent metabolism			
	a 10	17-65 g	5-20	9.6-6.88	75		Reduced activity all temperatures			
	Beamish (1964)	56-140 g	10, 15	5.75-5.18	50.7-51.0		Standard oxygen uptake reduced below this level			
Rainbow trout	Irving et al. (1941)	682-1 135	g 20	4.59	50		Below this level, blood is not fully saturated			
	Pandal) and	100.050					with oxygen			
	Randall and Smith (1967)	120-250 g	8.5-15	5.18-7.34	50.7-63.7		Circulatory changes occur, including a slowing of the heart			
		13.3 <u>+</u> 1.4	17 <u>+</u> .5	9.74	100	•	Any reduction in oxygen led to more rapid death			
	Jones (1971)	20 mc, old	8-10	5.94-5.67	50		in cyanide			
	о н	20 mo, old		4.50-4.34	50		43 percent reduction in maximum swimming speed			
	ltazawa (1970)	235-510 g		8.73-6.74	63.1-63.6		30 percent reduction in maximum swimming speed Blood not fully saturated with 0 ₂ below			
	Kutty (1968)		15	5.08	50		this level Altered respiratory quotient, little capacity			
							for anaerobic metabolism below this level			
	Randall and		15	5.18-6.47	51.0-63.7		Changes in oxygen transfer factor and			
	Smith (1967)						effectiveness of 0_2 exchange occur			
ainbow trout	Hughes and Saunders (1970)	400-600 g	13.5	5.35	51.0		Breathing amplitude and buccal pressure elevated			
	Cameron (1971)	300 g	10, 15, 20	4.71-5.75	50.7-51.3		Blood not fully saturated with $\Omega_{\rm Z}$ below this level			
	Lloyd (1961)	1-11 g	17.5	5.78	60		Toxicity of zinc, lead, copper, phenols increased markedly below this level			
ockeye salmon	Brett (1964)	50 g	20-24	9.17-8.53	100		Available oxygen level appears to limit active metabolism and maximum swimming speed			
	Davis (1973)	1 579 g	13	6.74	63.6					
	Randall and	1.5-1.7 k		5.07	50		Blood not fully saturated with 0_2 below this level Elevated blood and buccal pressure, breathing			
· · · ·	Smith (1967)						rate increased			
oho salmon	Whitmore et 21. (1960)			4.5			Erratic avoidance behavior			
	Hicks and DeWitt (1971)	5.1-14.8 (cm 12 <u>+</u> 1	9.0	83.1		Acute mortality in kraft pulpmill effluent increased below this level			
	Davis et al. (1963)	Juvenile	10-20	11.33-9.17	100		Reduction of 0_2 below saturation produced some lowering of maximum sustained swimming speed			
	Dahlberg et ≥l. (1968)	-	20	9,17	100		* · ·			
	Herrmann (1958)	-	•	8.0-4.0	87.2-43.6		Growth rate proportional to oxygen level with			
hinook salmon	Whitmore et al. (1960)	6 3-11	. د. مدهنسترو				best growth at 8.0 mg/l, lowest at 4.0 mg/l			
	« (1960)						Marked avoidance of this level in summer			
	Davis et al. (1963)	5.3-11 cm	fall temp.		100		Little avoidance of this level in fall			
	Davis et dl. (1983)	Juvenile	10-20	11.33-9.17	100		Reduction of O ₂ below saturation lowered maximal sustained swimming speed			
itlantic salmon	Kutty and	87-135 g	15	4.5	44-33		Salmon stop swimming at a speed of 55 cm/s at 0_2 let			
	Saunders (1973)						below this; faster swimming requires more oxygen			



 $1^{\prime} \text{Courtesy of the Journal of the Fisheries Research Board of Canada.}$

30

à

	Ovucon	Saturation at given temperatures (°C)						
Response	Oxygen	0	5	10	15	20	25	
	<u>Mg/1</u>	Percent						
Function without impairment	7.75	76	76	76	76	85	93	
Initial distress symptoms	6.00	57	57	57	59	65	72	
Most fish affected by lack of oxygen	4.25	38	38	38	42	46	51	

Table 13—Response of freshwater salmonid populations to three concentrations of dissolved oxygen (modified from Davis 1975, courtesy of the Journal of the Fisheries Research Board of Canada)

than 10 JTU, 10 NTU, 5 JTU and 5 NTU over background levels, respectively.<u>6</u>/

Cordone and Kelley (1961) suggest that indirect rather than direct effects of too much fine sediment damage fish populations. Indirect damage to the fish population by destruction of the food supply, lowered egg or alevin survival, or changes in rearing habitat probably occurs long before the adult fish would be directly harmed (Ellis 1936, Corfitzen, 7/,

<u>6</u>/ JTU = Jackson turbidity units. NTU = Nephelometric turbidity units.

<u>7</u>/ Unpublished mimeographed report, "A study of the effect of silt on absorbing light which promotes the growth of algae and moss in canals," by W. D. Corfitzen. U.S. Dep. Int., Bur. Reclam., 1939.

الشانية المراجعة

Sumner and Smith, $\frac{8}{}$ Tebo 1955, 1957, 1974, Tarzwell₉1957, Ziebell 1957, Casey, Bartsch 1960, Cordone and Pennoyer, $\frac{10}{}$ Chapman 1962, Bjornn et al. 1977).

8/ Unpublished mimeographed report, "A biological study of the effects of mining debris dams and hydraulic mining on fish life in the. Yuba and American Rivers in California," by F. H. Sumner and O. R. Smith. Submitted to the U.S. District, Eng. Office, Sacramento, California, from Stanford Univ., 1939.

9/ Unpublished mimeographed report, "The effects of placer mining (dredging) on a trout stream," by O. E. Casey. Annu. Prog. Rep., Proj. F-34-R-1. Water Quality Investigations, Federal Aid in Fish Restoration, Idaho Dep. Fish and Game, Boise, 1959.

10/ Unpublished mimeographed report, "Notes on silt pollution in the Truckee River drainage," by A. J. Cordone and S. Pennoyer. Calif. Dep. Fish and Game, Inland Fish Admin. Rep., Sacramento, 1960.

Deposited sediment may reduce available summer rearing (fig. 24) and winter holding (fig. 25) habitat for fish (Stuehrenberg 1975, Klamt 1976, Bjornn et al. 1977). Bjornn et Bjornn et al. (1977) added fine sediment (less than 6.4 mm in diameter) to natural stream channels and found juvenile salmon abundance decreased in almost direct proportion to the amount of pool volume lost to fine sediment (fig. 26). Because sediment budgets are difficult to determine for each stream, Bjornn et al. recommended using the percentage of fine sediment in selected riffle areas as an index of the "sediment health" of streams. They reasoned that if the riffles contained negligible amounts of fine sediment, then the pools and interstitial spaces between the boulders of the stream substrate would also have negligible amounts of sediment.

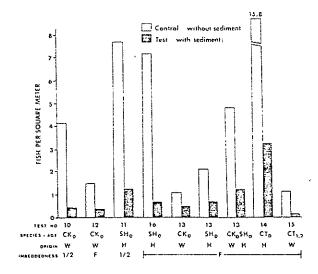


Figure 24—Densities of fish remaining in artificial stream channels after 5 days during winter tests, 1975: W = wild; H = hatchery; $\frac{1}{2}$ = boulders in pools $\frac{1}{2}$ imbedded with sediment; $F = fully imbedded; CK_0 = age 0 chinook salmon, SH_0 = age 0 steelhead trout; CT_0 = age 0 cutthroat trout, CT_{1,2} = age 1 cutthroat trout (from Bjornn$ et al. 1977).

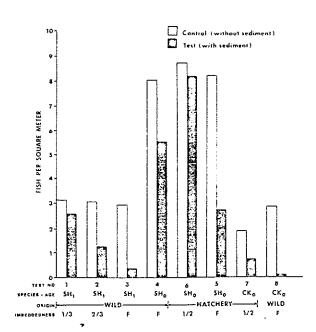


Figure 25—Densities of (ish remaining in the Haydon Creek artificial stream channels after 5 days during the summer tests, 1974 and 1975: $SH_1 = age 1$ steelhead; $CK_0 age 0$ chinook; 1/3 = key boulders in pools 1/3 imbedded with sediment; F = key boulders in pools fully imbedded (from Bjornn et al. 1977).

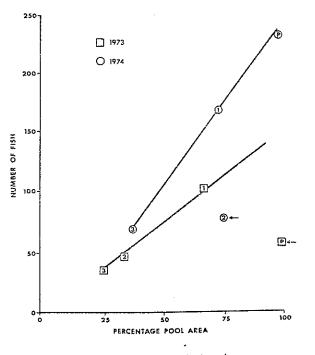


Figure 26-Fish numbers In upper test pool versus percentage pool area deeper than 0.30 m, during the sediment additions into Knapp Creek, 1973 and 1974. Arrows denote observations not used in fitting the regression line, P = prior to addition of sediment; 1 = after first addition; 2 = after second addition; 3 = afterthird addition (from Bjornn et al. 1977).





CHER COL.

COVER

Cover is perhaps more important to anadromous salmonids during rearing than at any other time, for this is when they are most susceptible to predation from other fish and terrestrial animals. Cover needs of mixed populations of salmonids are not easily determined (Giger 1973). Shelter needs may vary diurnally (Kalle-berg 1958, Edmundson et al. 1968, Allen 1969, Chapman and Bjornn 1969), seasonally (Hartman 1963, 1965, Chapman 1966, Chapman and Bjornn, 1969), by species (Hartman 1965, Ruggles 1966, Allen 1969, Chapman and Bjornn 1969, Lewis 1969, Pearson et al. (see footnote 4), Wesche 1973, Hanson 1977), and by fish size (Butler and Hawthorne 1968, Allen 1969, Chapman and Bjornn 1969, Everest 1969, Wesche 1973, Hanson 1977).

Overhead cover--riparian vegetation, turbulent water, logs, or undercut banks--is used by most salmonids (Newman 1956, Wickham 1967, Butler and Hawthorne 1968, Baldes and Vincent 1969, Bjornn 1969, Chapman and Bjornn 1969, Lewis 1969, Lister and Genoe 1970, Wesche 1973). Beside providing shelter from predators, overhead cover produces areas of shade near stream margins. These areas are the preferred habitat of many juvenile salmonids (Hartman 1965, Chapman 1966, Allen 1969, Everest 1969, Mundie 1969, -Everest and Chapman 1972).

Submerged cover--large rocks in the substrate, aquatic vegetation, logs, and so on--is also used by rearing salmonids. Hoar et al. (1957) and Hartman (1965) observed that newly emerged salmonids tend to hide under stones. Similar behavior is typical of overwintering juvenile steelhead and chinook

that seek refuge within rock and rubble substrate in Idaho streams (Chapman 1966, Chapman and Bjornn 1969, Everest 1969, Morrill and Bjornn 1972).

The relative importance of cover is illustrated by experiments in which salmonid abundance declined when cover was reduced (Boussu 1954, Peters and Alvord 1964, Elser 1968) and in experiments where salmonid abundance increased when cover was added to a stream (Tarzwell 1937, 1938, Shetter et al. 1946, Warner and Porter 1960, Saunders and Smith 1962, Chapman and Bjornn 1969, Hunt 1969, 1976, Hahn 1977, Hanson 1977).

STREAMFLOW

Recommended streamflows for rearing habitat have usually been based on the individual components (such as food, cover) of habitat rather than numbers or biomass of fish. Thompson (1972) listed guidelines for developing streamflow recommendations in rearing habitat:

- adequate depth over riffles
- riffle/pool ratio near
 50:50
- approximately 60 percent of riffle area covered by flow
 riffle melocities of 0.21
- riffle velocities of 0.31-0.46 m/s
- pool velocities of 0.09-0.24 m/s
- stream cover available as shelter for fish.

Such guidelines are obviously based on the food production, cover, and microhabitat needs of fish, rather than the relation between streamflow and fish production.

Streamflow has been related to cover (Kraft 1968, 1972, Wesche 1973, 1974, and figs. 27, 28, and 29); streamflow and pool area to standing crop of fish (Kraft 1968, 1972, Nickelson and Reisenbichler 1977, and fig. 30); standing crop to cover (Wesche 1974, Nickelson and Reisenbichler 1977, and figs. 31 and 32); and standing crop to a habitat quality index (Nickelson 1976, and fig. 33). Such studies suggest a definite relation between stream carrying capacity for fish and discharge.

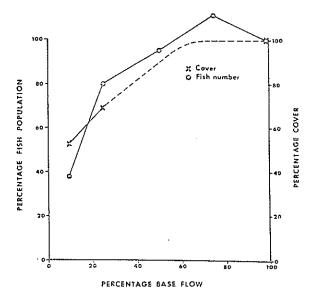
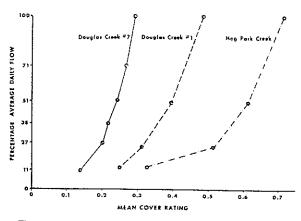
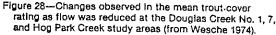
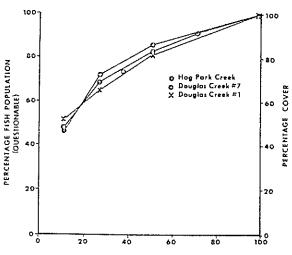


Figure 27—Comparison of percentage reductions of fish numbers and cover in three runs in Blacktail Creek, Montana (data from Kraft 1968, from White 1976).







PERCENTAGE AVERAGE DAILY FLOW

Figure 29—Comparison of percentage of habitat reduction with percentage decrease in average daily flow and hypothetical percentage decrease in fish population (data from Wesche 1974, from White 1976).

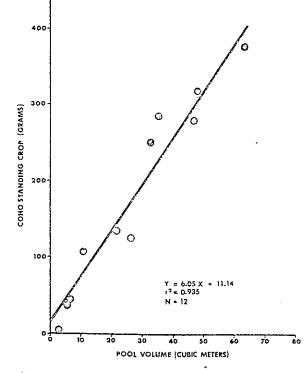


Figure 30-Relation between pool volume and juvenile coho standing crop (from Nickelson and Hafele 1978).



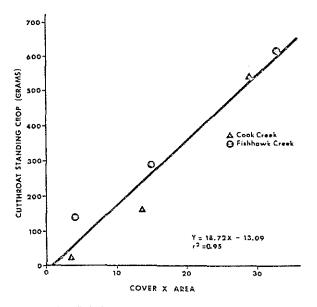


Figure 31—Relation between mean trout cover ratings and standing crop estimates of trout at eleven study areas (from Wesche 1974).

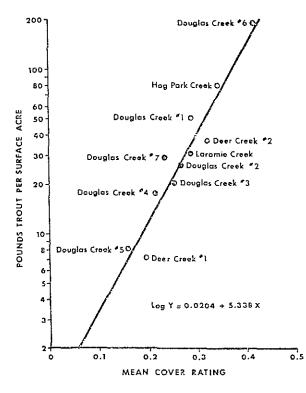
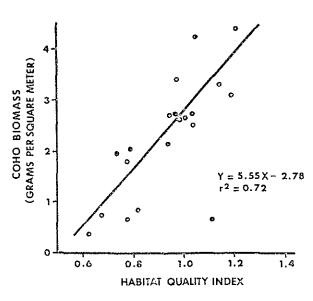
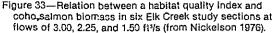


Figure 32—Relation between cover times area and cutthroat trout standing crop in two Oregon coastal streams (from Nickelson and Reisenblchler 1977).

•

1000





SPACE

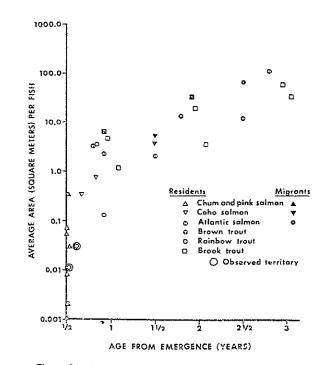
Space requirements of juvenile salmonids in streams vary with species, age, and time of the year and are probably related to abundance of food (Chapman 1966). The interactions and relation between cover, food abundance, and microhabitat preferences of the various species of salmonids are not well understood; until they are, spatial needs of the fish will be less than adequately defined.

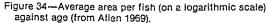
From measurements of fish densities in streams, we have some idea of spatial requirements of juvenile salmonids. Pearson et al. (see footnote 4) Nickelson and Reisenbichler (1977), and Nickelson and Hafele (1978, and fig. 30) found that coho standing crop was directly related to pool volume. Bjornn et al. (1977) found a similar relation for chinook salmon in small streams (fig. 26). Pearson et al. found a close relation between total stream area and coho numbers--perhaps

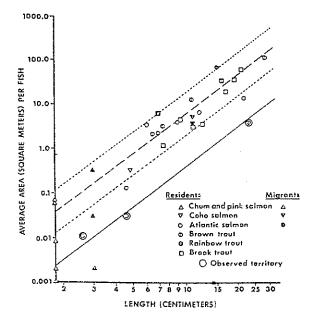
an example of the idea that more space equals more food equals Food and space are more fish. thought to be the most important factors influencing fish density in streams (Larkin 1956, Chapman 1966). Studies in California by Burns (1971) revealed significant correlations between living space and salmonid.biomass; decreased living space resulted in increased fish mortality. Not surprisingly, the highest mortality was associated with the summer low flow period. The studies of Kraft (1968, 1972 and fig. 27) and Wesche (1974, and fig. 29) lend support to the concept that reductions in discharge decrease living space and thus decrease numbers and biomass of salmonids.

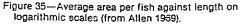
Changes in streamflow influence velocities and area of riffles more than area of pools. Giger (1973) suggested that if set spatial demands are the primary regulators of fish density in pools, then increasing the flow in streams may not lead to increased abundance. He accepts the logic of Chapman's (1965) idea that spatial requirements of fish control their density below ceilings set by the supply of food. Chapman (1966) suggested that salmonids have a minimum spatial requirement that has been fixed over time by the minimum food supply.

Space needed by fish increases with age and size. Allen (1969) assembled data on densities of salmonids in streams and found positive correlations between area per fish and age or length (figs. 34 and 35). Additional data on densities of salmon and trout with age, size, and locality are presented in table 14 and figure 36. Allen concluded from the data he examined that densities of 10-cm salmonids averaged about 0.17 fish/m² (1.7 g/m²).











Species	Age/ size	Area/ fish	Fish/ area	Weight/area	Stream size or a flow rate	Comments	Reference
	Yr/cm	<u>H²</u>	<u>м²</u>	<u>G/m²</u>		,,,,,,,,, _	· · · · · · · · · · · · · · · · · · ·
ank salmon	egg-alevin	0.001	1000		••	B.C.	Hunter (1959)
	n H	.070	14.3			Washington	Bliss and Heiser (1967)
	h 24	. 002	500			Alaska	Hoffman (1965)
	" "	.008	125				u v
	0+/2	.03	33.3	••	*-	B.C.	Hunter (1959)
	0+/2	.002	500			Aleska	Merrell (1962)
	0+/2	.33	3.0			B.C.	Wickett (1958)
hum salmon	egg-alevin	.001	1000	•-		B.C.	Hunter (1959)
	** **	.056	17.9			Washington	Bliss and Heiser (1967)
	0+/2	.03	33.3			B.C.	Hunter (1959)
oho salmon	0+/2	. 33	3.0		•-	B.C.	Wickett (1958)
	alevin			5-12		Oregon	Chapman (1965)
	1+	2.4 (2.94-2.00)	_42 (.3450)	2-4		Oregon	Chapman (1965)
		3.7	.3		*	B.C.	Hunter (1959)
	"	5.5	.2			В.С.	Wickett (1951)
	٣	2.9 (1.92-4.28)	.37 (.2652)		Avg. flows: range, 41.6-183 ft ³	Oregon	Hall and Lantz (1969)
lhinook salmon	0+	. 74	1.35	12.9	Median 4-5 m	Idano, est. of	Bjornn (1978)
	μ	1.69	. 59	5.4	6-10 m	summer rearing capacity	N U
	в	(.59-3.301)	(1.7030) (6.485)	Flows range 0.107-1.3 m ³ /s	4 streams in	Sekulich and Bjornn (1977,
	ю	(.94-2.27)	(1.0644) (4.4-1.01)	w ++	Idaho	e+ 1/
		. 53	1.90			Idaho	Bjornn et al. (1977)
Chinook salmon	1+	3.33	. 30			4 streams in Idam	o Bjornn et al. (1974)
Steelhead trout	0+	. 93	1.08	6.1	Medium, width about 4-5 m	ldaho, est. of	Bjornn (1978)
	0+	1.43	.70	3.2	6 P	Summer rearing	e ()
	0+	1.92	. 52	3.0	Medium, width about 6-10 m	capacity	н и
	1+	16.67	.05	4.3	Medium, 4-5 m	њ – 0	58 H
	1+	33.33	.03	1.9	17 T	1 1 11	и
	1+	5.88	- 17	13.0	Medium, 6-10 m	n 13	н Р
	0+	. 59	1.70	(4.4-1.01)	Flows range 0.107-1.3 m ³ /s	4 streams in Idah	o Bjornn et al. (1974)
	[+	6.67	.15	n %		м н	и п
	0+	3.88	.258	u 4	Small	n 11	Hanson (1977)
	1+	16.39	.061		μ	• "	и и
	11+	17.24	.058		Б	E a	и и
	0+	4.35	.23		Medium	* "	60 M
	1+	14.49	.059		"	• •	. .
	11+	19.61	.051		и		94 H
	11+	26.14 (m/fish)	.038 (fish/m)		Large	Idaho average	Graham (1977)
					(Lochsa River)	densities for	
						three sections;	אסנ
						densities resul	t
						from low spawni	ng

Table 14-Densities of salmon and trout in streams

.

4

Rei .

37

escapements

<u>:</u> נ

v. /2 +

.....

.

·

Table 14—Densities of salmon and trout in streams —(Continued)

Species	Age/ size	Area/ fish	fish/ area	Weight/arca	Stream size or flow rate	-	Connents	Reference
	<u>Yr/cn</u>	<u>H</u> ²	н ²	<u>G/m²</u>	· • ••• ••••••	 ,		
Steelhead salmon	1+	109.89	0.009		Large (Lochsa River)		(cont. from previous page)	Graham 1977
	1+	(m/fish) 60.06	(fish/m) .017		Large (Selway River)		л со р	-
	11+	(m/fish) 23.47	(fish/m) .043		u	н	n n	w 4
	I+	(m/fish) 17.84	(fish/m) .056		Small tributaries		Idaha anda ad Laskas a	
	11+	14.22	.070		such trouteries	4	Idaho, trib. of Lochsa R.	
	1+	32.15	.031		•1	н	Idaha baib of talues b	
	11+	18.12	.055		н		Idaho, trib. of Selway R.	
	1+	1.43-1.25			Small		Idaha događaja su doga	* •
			(Unes ()		Idaho, densities are those present in the fall after stocking in early spring	
	0+	52.23 (m/fish)	.019 (fish/m)	•	Large (Lochsa River)		Idaho, avg. density for	н н
	0+	204.08 (¤/fish)	.0049 (fish/m)		•	*	3 sections	62 M
	0+	22.75	. 439		Small (trib. streams)		H W	w 44
	0+	88.11	.111		, - · - · · · · · · · · · · · · · · · ·	н	7 - 11 11	
	0+	. 97	1.03	3.69	Flow - 0.2756 cms during July-August		Densities are those present in the fall after stocking in early spring	• •
	6+	1.07	.94	6.64	Flow - 0.59-0.95 cms		29 H	er n
lantic salmon	0+	5.00	.2	2.70	Small streams		Scotland, densities are	Mills (1969)
	0+ 0+	1.08	.93 .80	2.94 4.25		*	those present in the fall	6 V
	0+	2.78	. 36	2.81	*		after stocking in early spring	
	0+	2.56	. 39	2.83	•	0		
	0+	5.55	.18	1.17	н	н	n n	
	0+ 0+	9.09 1.64	.11	.96 1.04	Small streams		Scotland, densities are	Mills (1969)
	0+	6.67	. 15	1.18	•		those present in the fall after stocking in early	
	0+	4.55	. 22	1.34	•	74	spring	• "
	0+	2.56	. 39	1.66			и и	* L
	0+ 0+	14.29	.07	1.27			6 N	e> 12
	0+ 0+	6.25 1.85	- 16 - 54	1.09				• •
	0+	6.67	. 15	1.93	•			
own trout	0+	. 53	1.9	1.6	Mean width 0.9 m		England small based as a	(1000)
	0+	1.67	.6	1,1	2,2 m		LeCren (1969)	
	0+	5.00	.2	.2	3.0 m		в	•••••
	0+	5.00	. 2	.3	" 3,7 m		4 n	н н
	0+ 0-	1.0	1.0	2.8	" 2.5 m		8 H	
	1+ 0+	.42 2.00	2.4 .5		" 6.6 m		и и и	er H
	1+	5.00	.2	3.7 1.9	".9 m "2.2 m			
	1+	5.00	.2	1.1	" 3.0 m		lu pr	× •
	1+	10.0	.1	1.0	" 3.7 m		и	a 4
	1+	10.0	.1	2.9	" 2.5 m		n h	• •
	I+	5.00	.2		"б.бт		u v	н. н
	2.6-8.5 cm	4.55	0.22		Small, widths range 0.6	5-	Densities are averages of	Hills (1969)
	6.6-10.5 cm 10.6-14,5 cm		- 32		1.5 m, avg. 1.0 m		4 stream sections	· · ·
	10.6-14,5 cm 14.6-18.5 cm		.13 6.06		•		- *	
	0+/4.5	.13	7.69	••	•	Þ	Scotland England	
	1+/6.5	2.20	.45		•	*	England	LeCren (1965) Horton 1961
	0+/7	2.30	:43		•	u	California	Needham, et al. (1945
	0+/7.5	1.20	.83		•	۳	New Zealand	Allen (1951)
	11+/11	13.0	.77		•	4	England	Horton (1961)
	1+/22	14.0	.071		•	•	New Zealand	Allen (1951)
	1I+/28	120.0	.008		•	*	New Zealand	. Allen (1951)





t

Densities of age-0 trout and salmon at the end of their first summer (70-120 mm in length) average about 5 m² of stream per fish (mode about 2 m²). After 2 years of rearing, densities averaged 2-16 m²/fish, and for larger fish, 15-27 m²/ fish (fig. 36). The spread in densities portrayed in figure 36 results partly from differences in natural or artificial stocking rates, size of stream, and habitat quality.

Juvenile salmonids usually occupy sites in streams referred to as "focal points" from which they venture out to perform other functions (Wickham 1967). Characteristics of these focal points in water velocities, water depths, substrate, and cover represent the microhabitat preferences of the fish (table 15) to remain oriented into the

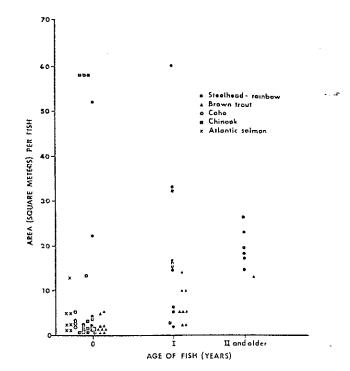


Figure 36—Densities of age 0, I, II, and older salmon and trout in streams usually after 1, 2, 3, or more summers of growth, respectively (see table 14 for sources of data).


Species	Reference	Age	Depth	Velocity	Substrate
			M	<u>M/s</u>	<u>Cm</u>
Steelhead	Everest and Chapman (1972)	0	<0.15	<0.15	Rubble
	и п	1	.6075	.1530	Rubble
	Hanson (1977)	1	.51 mean	.10 mean	10-30
	n k	2	.58 "	.15 "	10-30
	te U	3	.60 "	.15 "	10-30
	Stuchrenberg (1975)	0	<.30	.14 (range .0326)	
	H 4.0	1	>.15	.16 (range .0537)	
	Thompson (1972)	0	.18~.67	.649	
Chinook	Everest and Chapman (1972)	0	.1530	<.15	Silt
	Stuehrenberg (1975)	0	<.61	.09 (range .021)	
	II *I	1	<.61	.17 (range .05~.38)	
	Thompson (1972)	0	. 30-1.22	.0624	
Coho	Pearson et al. $\frac{1}{2}$	0		.0921	
•	Thompson (1972)	0	.30-1.22	.0524	
	Nickelson and	0	».30	<.30	
	Reisenbichler (1977)				
Cutthroat	Thompson (1972)	0,1	.40-1.22	.649	
	Hanson (1977)	1	.51 mean	.10 mean	5-20
	11 H	2	.56 "	. 14 "	5-30
	u #	3	.57 "	.20 "	5-30
	а И Ф	4	.54 "	. 14 "	30

Table 15-Depth, velocity, and substrate microhabitat preferences of salmonids in streams



current (Baldes 1968). Habitat selected by fish is influenced by their ability and the availability of food (Kalleberg 1958, Mason and Chapman 1965, Chapman 1966, Chapman and Bjornn 1969, Everest and Chapman 1972).

In summary, good rearing habitat for anadromous salmonids consists of a mixture of pools and riffles, adequate cover, water temperatures that average between 10° and 15°C during the summer, dissolved oxygen usually at saturation, suspended sediment less than 25 mg/l, and riffles with less than 20 percent fine sediment (less than 6.4 mm in diameter). The optimum combination of stream areas used by aquatic invertebrates and all ages of fish cannot be described until the interrelations between the components are better understood.



LITERATURE CITED

- Alderdice, D. F., W. P. Wickett, and J. R. Brett. 1958. Some effects of temporary exposure to low dissolved oxygen levels on Pacific salmon eggs. J. Fish. Res. Board Can. 15(2):229-250.
- Allen, K. R. 1951. The Horokiwi Stream: A study of a trout population. N.Z. Mar. Dep. Fish. Bull. No. 10, Wellington. 231 p.
- Allen, K. R. 1959. The distribution of stream bottom faunas. Proc. N.Z. Ecol. Soc. 6:5-8.
- Allen, K. R. 1969. Limitations on production in salmonid populations in streams, p. 3-18. <u>In</u> T. G. Northcote (ed.), Symposium on Salmon and Trout in Streams. H. R. MacMillan Lectures in Fisherics, Univ. B.C., Vancouver.

- Arthur, J. F. 1963. The relationship of water velocities to aquatic insect populations on the Kern River, Kern Co., Calif. Report for Independent Study 290, Dep. Biol. Fresno State Coll., Calif. Jan. 1963.
- Bachman, R. W. 1958. The ecology of four north Idaho trout streams with reference to the influence of forest road construction. M.S. thesis, Univ. Idaho, Moscow. 97 p.
- Baldes, R. J. 1968. Microhabitat velocity occupied by trout. M.S. thesis, Colo. State Univ., Fort Collins. 33 p.
- Baldes, R. J., and R. E. Vincent. 1969. Physical parameters of microhabitats occupied by brown trout in an experimental flume. Trans. Am. Fish. Soc. 98(2):230-238.
- Baldwin, N. S. 1956. Food consumption and growth of brook trout at different temperatures. Trans. Am. Fish. Soc. 86:323-328.
- Bartsch, A. F. 1960. Settleable solids, turbidity, and light penetration as factors affecting water quality. Biological Problems in Water Pollution, Trans. 1959 Seminar. U.S. Dep. Health, Educ. and Welfare, Tech. Rep. W60-3, R. A. Taft Sanit. Eng. Cent. Cincinnati, Ohio.
- Baxter, G. 1961. River utilization and the preservation of migratory fish life. Proc. Inst. Civ. Eng. 18:225-244.

- Beamish, F. W. H. 1964. Respiration of fishes with special emphasis on standard oxygen consumption. II. Influence of weight and temperature on respiration of several species. Can. J. Zool. 42:177-188.
- Bjornn, T. C. 1969. Embryo survival and emergence studies, Job. No. 5, Federal Aid in Fish and Wildlife Restoration. Job Completion Rep., Proj. F-49-R-7. Idaho Fish and Game Dep., Boise. 11 p.
- Bjornn, T. C. 1978. Survival, production, and yield of trout and chinook salmon in the Lemhi River, Idaho. Bull. No. 27, Coll. of For., Wildl. and Range Sci., Univ. Idaho, Moscow. 57 p.
- Bjornn, T. C. , M. A. Brusven, Myron Molnau, F. J. Watts, R. L. Wallace, D. R. Neilson, M. F. Sandien, and L. C. Stuehrenberg. 1974. Sediment in streams and its effects on aquatic life. Tech. Completion Rep. Water Resour. Res. Int. Proj. B-025-IDA. Univ. Idaho, Moscow. 27 p.
- Bjornn, T. C., M. A. Brusven, M. P. Molnau, J. H. Milligan, R. A. Klamt, E. Chacho, and C. Schaye. 1977. Transport of granitic sediment in streams and its effects on insects and fish. For. Wildlife and Range Exp. Stn., Completion Rep. Water Resour. Res. Inst. Proj. B-036-IDA. Univ. Idaho, Moscow. 43 p.
- Bliss, B., and D. Heiser. 1967. 1966 chum salmon hydraulic sampling. Wash. Dep. Fish Res. Div. Prog. Rep., Olympia. p. 8-16.

- Boussu, M. F. 1954. Relationship between trout populations and cover on a small stream. J. Wildl. Manage. 18:227-239.
- Bovee, K. D. 1974. The determination, assessment and design of "instream value" studies for the northern Great Plains region. Rep. for the Northern Great Plains Resour. Program. Denver, Colo. 205 p.
- Brannon, E. L. 1965. The influence of physical factors on the development and weight of sockeye salmon embryos and alevins. Int. Pac. Salmon Fish. Comm. Prog. Rep. No. 12. 26 p.
- Brett, J. R. 1952. Temperature tolerance in young Pacific salmon, genus <u>Oncorhynchus</u> sp. J. Fish. Res. Board Can. 9:265-323.
- Brett, J. R. 1964. The respiratory metabolism and swimming performance of young sockeye salmon. J. Fish. Res. Board Can. 21:1183-1226.
- Briggs, J. C. 1953. The behavior and reproduction of salmonid fishes in a small coastal stream. Calif. Dep. Fish and Game. Fish. Bull. 94. 62 p.
- Burner, C. J. 1951. Characteristics of spawning nests of Columbia River salmon. U.S. Fish and Wildl. Serv. Fish.Bull. 61(52):97-110.
- Burns, J. W. 1971. The carrying capacity for juvenile salmonids in some northern California streams. Calif. Fish and Game 57(1):24-57.

42

and the second sec

- Butler, R. L., and V. M. Hawthorne. 1968. The reactions of dominant trout to changes in overhead artificial cover. Trans. Am. Fish. Soc. 97(1):37-41.
- Cameron, J. N. 1971. Oxygen dissociation characteristics of the blood of rainbow trout, <u>Salmo</u> <u>gairdneri</u>. Comp. Biochem. Physiol. 38:699-704.
- Chapman, D. W. 1962. Effects of logging upon fish resources of the west coast. J. For. 60(8): 533-537.
- Chapman, D. W. 1965. Net production of juvenile coho salmon in three Oregon streams. Trans. Am. Fish. Soc. 94(1):40-52.
- Chapman, D. W. 1966. Food and space as regulators of salmonid populations in streams. Am. Nat. 100: 345-357.
- Chapman, D. W., and T. C. Bjornn. 1969. Distribution of salmonids in streams, with special reference to food and feeding. p. 153-176. <u>In</u> T. G. Northcote (ed.), Symposium on Salmon and Trout in Streams. H. R. MacMillan Lectures in Fisheries, Univ. B.C., Vancouver.
- Clay, C. H. 1961. Design of fishways and other fish facilities. Can. Dep. Fish., Ottawa. 301 p.
- Coble, D. W. 1961. Influence of water exchange and dissolved oxygen in redds on survival of steelhead trout embryos. Trans. Am. Fish. Soc. 90(4):469-474.

- Collings, M. R. 1972. A methodology for determining instream flow requirements for fish. Proceedings, Instream Flow Methodology Workshop. Wash. State Water Program, Olympia. p. 72-86.
- Combs, B. D. 1965. Effect of temperature on the development of salmon eggs. Prog. Fish-Cult. 27(3):134-137.
- Combs, B. D., and R. E. Burrows. 1957. Threshold temperatures for the normal development of chinook salmon eggs. Prog. Fish-Cult. 19(1):3-6.
- Cooper, A. C. 1956. A study of the Horsefly River and the effect of placer mining operations on sockeye spawning grounds. Int. Pac. Salmon Fish. Comm. Publ. 3. 58 p.
- Cooper, A. C. 1965. The effect of transported stream sediments on the survival of sockeye and pink salmon eggs and alevins. Int. Pac. Salmon Fish. Comm. Bull. 18. 71 p.
- Cope, O. B. 1957. The choice of spawning sites by cutthroat trout. Proc. Utah Acad. Sci., Arts, and Lett. 34:73-79.
- Cordone, A. J., and D. W. Kelley. 1961. The influence of inorganic sediment on the aquatic life of streams. Calif. Fish and Game 47(2):189-228.
- Corning, R. V. 1969. Water fluctuation, a detrimental influence on trout streams. Proc. 23rd Ann. Conf. Southeast. Assoc. Game and Fish Comm., p. 431-454.



si, ...

4 **1**1 g

Cummins, K. W. 1966. A review of stream ecology with special emphasis on organismsubstrate relationships, p. 2-51. <u>In</u> K. W. Cummins, C. A. Tyron, Jr., and R. T. Hartman (eds.), Organism-Substrate Relationships in Streams, Spec. Publ. No. 4, Pymatuning Lab. of Ecology, Univ. Pittsburgh, Pa.

الأسافين المتعالم والأعووان

- Dahlberg, M. L., D. L. Shumway, and P. Doudoroff. 1968. Influence of dissolved oxygen and carbon dioxide on swimming performance of largemouth bass and coho salmon. J. Fish. Res. Board Can. 25(1):49-70.
- Davis, G. E., J. Foster, C. E. Warren, and P. Doudoroff. 1963. The influence of oxygen concentration on the swimming performance of juvenile Pacific salmon at various temperatures. Trans. Am. Fish. Soc. 92(2):111-124.
- Davis, J. C. 1973. Sublethal effects of bleached kraft pulpmill effluent on respiration and circulation in sockeye salmon (Oncorhynchus <u>nerka</u>). J. Fish. Res. Board Can. 30(3):369-377.
- Davis, J. C. 1975. Minimal dissolved oxygen requirements of aquatic life with emphasis on Canadian species: a review. J. Fish. Res. Board Can. 32(12):2295-2332.
- Delisle, G. E., and B. E. Eliason. 1961. Stream flows required to maintain trout popu- lations in the Middle Fork Feather River Canyon. Water Proj. Branch Rep. No. 2, Appendix, Calif. Dep. Fish and Game, Sacramento. 19 p.

Doudoroff, P., and C. E. Warren. 1965. Environmental requirements of fishes and wildlife--dissolved oxygen requirements of fishes. Spec. Rep. No. 141. Oreg. Agric. Exp. Stn., Corvallis.

- ----

- Downing, K. M. 1954. The influence of dissolved oxygen concentration on the toxicity of potassium cyanide to rainbow trout. J. Exp. Biol. 31:161-164.
- Edmundson, E., F. H. Everest, and D. W. Chapman. 1968. Permanence of station in juvenile chinook salmon and steelhead trout. J. Fish. Res. Board Can., 25(7): 1453-1464.
- Eiserman, F., G. Dern, and J. Doyle. 1975. Coldwater stream handbook for Wyoming. USDA Soil Cons. Serv.
- Ellis, M. M. 1936. Erosion silt as a factor in aquatic environments. Ecology 17(1):29-42.
- Elser, A. A. 1968. Fish populations of a trout stream in relation to major habitat zones and channel alterations. Trans. Am. Fish. Soc. 97(4):389-397.
- Everest, F. H. 1969. Habitat selection and spatial interaction of juvenile chinook salmon and steelhead trout in two Idaho streams. Ph.D. thesis, Univ. Idaho, Moscow. 77 p.
- Everest, F. H., and D. W. Chapman. 1972. Habitat selection and spatial interaction by juvenile chinook salmon and steelhead trout in two Idaho streams. J. Fish. Res. Board Can. 29(1):91-100.

f = t1



- Fisher, S. G., and A. LaVoy. 1972. Difference in littoral fauna due to fluctuating water levels below a hydroelectric dam. J. Fish. Res. Board Can. 29(10):1472-1476.
- Fry, F. E. J. 1957. The aquatic respiration of fish, p. 1-64. In M. E. Brown (ed.), The Physiology of Fishes. Vol. 1, Academic Press, Inc., New York.
- Gangmark, H. A., and R. G. Bakkala. 1960. A comparative study of stable and unstable spawning areas for incubating king salmon at Mill Creek. Calif. Fish and Game. 46:151-164.
- Gangmark, H. A., and R. D. Broad. 1956. Further observations on stream survival of king salmon spawn. Calif. Fish and Game. 42:37-49.
- Garside, E. T., and J. S. Tait. 1958. Preferred temperature of rainbow trout (Salmo gairdneri Richardson) and its unusual relationship to acclimation temperature. Can. J. Zool. 36:563-567.
- Giger, R. D. 1973. Streamflow requirements for salmonids. Oreg. Wildl. Comm. Job. Final Rep., Proj. AFS 62-1, Portland. 117 p.
- Graham, J. M. 1949. Some effects of temperature and oxygen pressure on the metabolism and activity of the speckled trout, <u>Salvelinus fontinalis</u>. Can. J. Res. 27:270-288.
- Graham, P. J. 1977. Juvenile steelhead trout densities in the Lochsa and Selway

River drainages. M.S. thesis, Univ. Idaho, Moscow. 91 p.

- Gray, J. R. A., and J. M. Edington. 1969. Effect of woodland clearance on stream temperature. J. Fish. Res. Board Can. 26(2):399-403.
- Greene, G. E. 1950. Land use and trout streams. J. Soil and Water Conserv. 5:125-126.
- Hahn, P. J. K. 1977. Effects of fluctuating and constant temperatures on behavior of steelhead trout (Salmo gairdneri). Ph.D. thesis, Univ. Idaho, Moscow. 129 p.
- Hall, J. D., and R. L. Lantz. 1969. Effects of logging on the habitat of coho salmon and cuthroat trout in coastal streams. p. 355-375. <u>In</u> T. G. Northcote (ed), Symposium on Salmon and Trout in Streams. H. R. MacMillan Lectures in Fisheries. Univ. B.C., Vancouver.
- Hamilton, J. A. R., and J. D. Remington. 1962. Salmon and trout of the South Fork Coquille River in relation to the Eden Ridge hydroelectric project. Pac. Power and Light Co., Portland, Oreg. 83 p.
- Hanson, D. L. 1977. Habitat selection and spatial interaction in allopatric and sympatric populations of cutthroat and steelhead trout. Ph.D. thesis, Univ. Idaho, Moscow. 66 p.
- Hartman, G. F. 1963. Observations on behavior of juvenile brown trout in a stream aquarium during winter and spring. J. Fish. Res. Board Can. 20(3):769-787.



- Hartman, G. F. 1965. The role of behavior in the ecology and interaction of underyearling coho salmon (Oncorhynchus kisutch) and steelhead trout (Salmo gairdneri). J. Fish. Res. Board Can. 22(4):1035-1081.
- Hartman, G. F. 1969. Reproductive biology of the Gerrard stock of rainbow trout. p. 53-67. In T. G. Northcote (ed.), Symposium on Salmon and Trout in Streams. H. R. Mac-Millan Lectures in Fisheries. Univ. B.C., Vancouver.
- Hausle, D. A., and D. W. Coble. 1976. Influence of sand in redds on survival and emergence of brook trout. Trans. Am. Fish. Soc. 105(1):57-63.
- Hayes, F. R., I. R. Wilmot, and D. A. Livingstone. 1951. The oxygen consumption of the salmon egg in relation to development and activity. J. Exp. Zool. 116:377-395.
- Hazzard, A. S. 1932. Some phases of the life history of the eastern brook trout, (<u>Salvelinus fontinalis</u>). Trans. Am. Fish. Soc. 62:344-350.
- Herrmann, R. B. 1958. Growth of juvenile coho salmon at various concentrations of dissolved oxygen. M.S. thesis, Oreg. State Univ., Corvallis.
- Herrmann, R. B., C. E. Warren, and P. Doudoroff. 1962. Influence of oxygen concentrations on the growth of juvenile coho salmon. Trans. Am. Fish. Soc. 91(2):153-167.

- Hicks, D. B., and J. W. DeWitt. 1971. Effects of dissolved oxygen on kraft pulp mill effluent toxicity. Water Resour. Res. 5:693-701.
- Hoar, W. S., H. A. Keenleyside, and R. G. Goodall. 1957. Reaction of juvenile Pacific salmon to light. J. Fish. Res. Board Can. 14:815-830.
- Hobbs, D. F. 1937. Natural reproduction of Quinnat salmon, brown and rainbow trout in certain New Zealand waters. N.Z. Mar. Dep. Fish. Bull. No. 6.
- Hoffman, T. C. 1965. Southeastern Alaska pink salmon forecast studies. Preemergent fry program. Alaska Fish and Game Inf. Leafl. 47, Juneau. 29 p.
- Holeton, G. F. 1973. Respiration of Arctic char (Salvelinus alpinus) from a high Arctic lake. J. Fish. Res. Board Can. 30(6):717-723.
- Hooper, D. R. 1973. Evaluation of the effects of flows on trout stream ecology. Dep. Eng. Res., Pac. Gas and Elec. Co., Emeryville, Calif. 97 p.
- Horton, P. A. 1961. The bionomics of brown trout in a Dartmoor stream. J. Anim. Ecol. 30:311-338.
- Hourston, W. R., and D. Mac-Kinnon. 1957. Use of an artificial spawning channel by salmon. Trans. Am. Fish Soc. 86:220-230.
- Hughes, G. M., and R. L. Saunders 1970. Responses of the respiratory pump to hypoxia in the rainbow trout (<u>Salmo gairdneri</u>). J. Exp. Biol. 53:529-545.

- Hunt, R. L. 1969. Effects of habitat alteration on production, standing crops and yield of brook trout in Lawrence Creek, Wis., p. 281-312. In T. G. Northcote (ed.), Symposium on Salmon and Trout in Streams. H. R. MacMillan Lectures in Fisheries. Univ. B.C., Vancouver.
- Hunt, R. L. 1976. A long-term evaluation of trout habitat development and its relation to improving managementrelated research. Trans. Am. Fish. Soc. 105(3): 361-365.
- Hunter, J. G. 1959. Survival and production of pink and chum salmon in a coastal stream. J. Fish. Res. Board Can. 16(6):835-886.
- Hunter, J. W. 1973. A discussion of game fish in the State of Washington as related to water requirements. Rep. by Fish Manage. Div. Wash. State Dep. Game to Wash. State Dep. Ecol., Olympia. 66 pp.
- Hynes, H. B. N. 1970. The ecology of running water. Univ. Toronto Press. 555 p.
- Irving, L., E. C. Black; and V. Stafford. 1941. The influence of temperature upon the combination of oxygen with the blood of trout. Biol. Bull. 80: 1-17.
- Itazawa, Y. 1970. Characteristics of respiration of fish considered from the arterio-venous difference of oxygen content. Bull. Jap. Soc. Sci. Fish. 36:571-577.

Johnson, R. L., P. E. Giguere, and E. P. Pister. 1966. A progress report on the Pleasant Valley spawning channel. Admin. Rep. No. 66-4. Resour. Agency Calif., Calif. Dep. Fish and Game, Sacramento.

- Jones, D. R. 1971. The effect of hypoxia and anemia on the swimming performance of rainbow trout (Salmo gairdneri). J. Exp. Biol. 55:541-551.
- Jones, J. W. 1959. The salmon. Collins, London. 192 p.
- Kalleberg, H. 1958. Observations in a stream tank of territoriality and competition in juvenile salmon and trout (Salmo salar L. and S. trutta L.). Inst. Freshwater Res. Drottningholm 39:55-98.
- Kemp, H. A. 1949. Soil pollution in the Potomac River Basin. Am. Water Works Assoc. J. 41(9):792-796.
- Kennedy, H. D. 1967. Seasonal abundance of aquatic invertebrates and their utilization by hatchery reared rainbow trout. U.S. Bur. Sport Fish. and Wildl. Tech. Pap. 12, 41 p.
- Kier, W. M. 1964. The stream flow requirements of salmon in the lower Feather River, Butte County, California. Calif. Dep. Fish and Game, Water Proj. Branch, Sacramento. 17 p.
- Kimble, L. A., and T. A. Wesche. 1975. Relationship between selected physical parameters and benthic community structure in a small mountain stream. Univ. Wyo., Laramie. Water Resour. Res. Inst. Series 55. 64 p.



Klamt, R. R. 1976. The effects of coarse grantic sediment on the distribution and abundance of salmonids in the central Idaho Batholith. M.S. thesis, Univ. Idaho, Moscow. 85 p.

- Koski, K V. 1966. The survival of coho salmon (<u>Oncorhynchus</u> <u>kisutch</u>) from egg deposition to emergence in three Oregon coastal streams. M. S. thesis, Oreg. State Univ., Corvallis. 84 p.
- Kraft, M. E. 1968. The effects
 of controlled dewatering on
 a trout stream. M.S.
 thesis, Mont. State Univ.,
 Bozeman. 31 p.
- Kraft, M. E. 1972. Effects of controlled flow reduction on a trout stream. J. Fish. Res. Board Can. 29(10):1405-1411.
- Kutty, M. N. 1968. Respiratory quotients in goldfish and rainbow trout. J. Fish. Res. Board Can. 25(8):1689-1728.
- Kutty, M. N., and R. L. Saunders. 1973. Swimming performance of young Atlantic salmon (<u>Salmo salar</u>) as affected by reduced ambient oxygen concentration. J. Fish. Res. Board Can. 30(2): 223-227.
- Larkin, P. A. 1956. Interspecific competition and population control in freshwater fish. J. Fish. Res. Board Can. 13(3): 327-342.
- LeCren, E. D. 1965. Some factors regulating the size of populations of freshwater fish. Mitt. Verein. theor. angew. Limnol. 13:88-105.

- LeCren, E. D. 1969. Estimates of fish populations and production in small streams in England. p. 269-280. <u>In</u> T. G. Northcote (ed.), Symposium on Salmon and Trout in Streams. H. R. MacMillan Lectures in Fisheries., Univ. B.C., Vancouver.
- Lewis, S. L. 1969. Physical factors influencing fish populations in pools of a trout stream. Trans. Am. Fish. Soc. 98(1):14-19.
- Lindroth, A. 1942. Sauerstoffverbrauch der Fische. I. Verschiendene Entwicklungsund Altersstadien vom Lachs und Hecht. Z. vertl. Physiol. 29:583-594.
- Linduska, J. P. 1942. Bottom types as a factor influencing the local distribution of mayfly nymphs. Can. Entomol. 74:26-30.
- Lister, D. B., and H. S. Genoe. 1970. Stream habitat utilization by cohabiting underyearlings of chinook (<u>Oncorhynchus tshawytscha</u>) and coho (<u>O. kisutch</u>) salmon in the Big Qualicum River, British Columbia. J. Fish. Res. Board Can. 27(7):1215-1224.
- Lloyd, R. 1961. Effect of dissolved oxygen concentrations on the toxicity of several poisons to rainbow trout (<u>Salmo gairdneri</u> Richardson). J. Exp. Biol. 38:447-455.
- Lucas, K. C. 1959. The Robertson Creek spawning channel. Can. Fish. Cult. 25:4-23.
- McAfee, W. R. 1966. Rainbow trout. p. 192-215. <u>In</u> A. Calhoun (ed.), Inland



· \$



Fisheries Management. Calif. Dep. Fish and Game, Resour. Agency, Sacramento.

- McCuddin, M. E. 1977. Survival of salmon and trout embryos and fry in gravel-sand mixtures. M.S. thesis, Univ. Idaho, Moscow. 30 p.
- MacKinnon, D., L. Edgeworth, and R. E. McLaren. 1961. An assessment of Jones Creek spawning channel 1954-1961. Can. Fish. Cult. 3:3-14.
- McNeil, W. J. 1966. Effect of the spawning bed environment on reproduction of pink and chum salmon. U.S. Fish and Wildl. Serv. Fish. Bull. 65:495-523.
- McNeil, W., J. and W. H. Ahnell. 1964. Success of pink salmon spawning relative to size of spawning bed materials. U.S. Fish and Wildl. Serv. Spec. Sci. Rep. Fish.No. 469. 15 p.
- Mason, J. C., and D. W. Chapman. 1965. Significance of early emergence, environmental rearing capacity and behaviorial ecology of juvenile coho salmon in stream channels. J. Fish. Res. Board Can. 22(1): 173-190.
- Meehan, W. R. 1970. Some effects of shade cover on stream temperatures in southeast Alaska. USDA For. Serv. Res. Note PNW-113, 4 p., Pac. Northwest For. and Range Exp. Stn., Portland, Oreg.
- Merrell, T. R., Jr. 1962. Freshwater survival of pink salmon at Sashin Creek, Alaska. p. 59-72. In N. J. Wilimovsky (ed.), Symposium on Pink Salmon. Inst. Fish., Univ. B.C., Vancouver.

Mills, D. H. 1969. Survival of juvenile Atlantic salmon and brown trout in some Scottish streams. p. 217-228. In T. G. Northcote (ed.), Symposium on Salmon and Trout in Streams. H. R. MacMillan Lectures in Fisheries. Univ. B.C., Vancouver.

لايديج فجوا يدورهم بالمتحدث التراري والا

- Moring, J. R. 1975. The Alsea watershed study: effects of logging on the aquatic resources of three headwater streams of the Alsea River, Oregon. Part III - Discussion and recommendations. Oreg. Dep. Fish and Wildl. Fish. Res. Rep. No. 9, Portland. 24 p.
- Moring, J. R., and R. L. Lantz. 1974. Immediate effects of logging on the freshwater environment of salmonids. Oreg. Wildl. Comm., Res. Div., Proj. AFS-58, Final Rep., Portland. 101 p.
- Morrill, C. F. and T. C. Bjornn. 1972. Migration response of juvenile chinook salmon to substrates and temperatures. Idaho Water Resour. Res. Inst. Tech. Completion Rep. Proj. A-038-IDA, Moscow. 27 p.
- Mundie, J. H. 1969. Ecological implications of the diet of juvenile coho in streams. p. 135-152. <u>In</u> T. G. Northcote (ed.), Symposium on Salmon and Trout in Streams. H. R. MacMillan Lectures in Fisheries, Univ. B.C., Vancouver.
- Narver, D. W. 1972. A survey of some possible effects of logging on two eastern Vancouver Island streams. Fish. Res. Board Can. Tech. Rep. 323, 55 p.

ିଠ୍ତି

- Neave, F. 1953. Principles affecting the size of pink and chum salmon populations in British Columbia. J. Fish. Res. Board Can. 9(9):450-490.
- Needham, P. R. 1934. Quantitative studies of stream bottom foods. Trans. Am. Fish. Soc. 64:238-247.
- Needham, P. R., J. W. Moffett, and D. W. Slater. 1945. Fluctuations in wild brown trout populations in Convict Creek, California. J. Wildl. Manage. 9:9-25.
- Needham, P. R., and R. Usinger. 1956. Variability in the macrofauna of a single riffle in Prosser Creek, Calif., as indicated by a Surber sampler. Hilgardia 24:383-409.
- Newman, M. A. 1956. Social behavior and interspecific competition in two trout species. Physiol. Zool. 29:64-81.
- Nickelson, T. 1976. Development of methodologies for evaluating instream flow needs for salmonid rearing. p. 588-596. <u>In</u> J. F. Orsborn and C. H. Allman (eds.), Instream Flow Needs. Vol. II. Am. Fish. Soc. Spec. Publ.
- Nickelson, T. E., and R. E. Hafele. 1978. Streamflow requirements of salmonids. Prog. Rep. Oreg. Dep. Fish and Wildl. AFS-62. Contract 14-16-0001-77-538, Portland. 25 p.
- Nickelson, T. E., and R. R. Reisenbichler. 1977. Streamflow requirements of salmonids. Prog. Rep. Oreg. Dep. Fish and Wildl. AFS-62. Contract 14-16-0001-4247, Portland. 24 p.

Orcutt, D. R., B. R. Pulliam, and A. Arp. 1968. Characteristics of steelhead trout redds in Idaho streams. Trans. Am. Fish Soc. 97(1):42-45. 1. 13

-

- Pautzke, C. F. 1938. Studies on the effect of coal washings on steelhead and cutthroat. Trans. Am. Fish. Soc. 67(1937):232-233.
- Pennak, R. W., and E. D. Van-Gerpen. 1947. Bottom fauna production and physical nature of the substrate in a northern Colorado trout stream. Ecology 28:42-48.
- Peters, J. C., and W. Alvord. 1964. Man-made channel alterations in thirteen Montana streams and rivers. Trans. North Am. Wildl. Conf. 29:93-102.
- Phillips, R. W., and H. J. Campbell. 1961. The embryonic survival of coho salmon and steelhead trout as influenced by some environmental conditions in gravel beds. 14th Ann. Rep. Pac. Mar. Fish. Comm., Portland, Oreg. p. 60-73.
- Phillips, R. W., R. L. Lantz, E. W. Claire, and J. R. Moring. 1975. Some effects of gravel mixtures on emergence of coho salmon and steelhead trout fry. Trans. Am. Fish. Soc. 104(3):461-466.
- Pollock, R. D. 1969. Tehama-Colusa canal to serve as spawning channel. Prog. Fish-Cult. 31(3):123-130.
- Randall, D. J., and J. C. Smith. 1967. The regulations of cardiac activity in fish in a hypoxic environment. Physiol. Zool. 40(2): 104-113.

50

· ...

Rantz, S. E. 1964. Stream hydrology related to the optimum discharge for king salmon spawning in the Northern California Coast Ranges. U.S. Geol. Surv. Water-Supply Pap. 1779-AA. 16 p.

- Reiser, D. W., and T. A. Wesche. 1977. Determination of physical and hydraulic preferences of brown and brook trout in the selection of spawning locations. Wyo. Water Res. Inst., Laramie. Ser. No. 64. 100 p.
- Ringler, N. H. 1970. Effects of logging on the spawning bed environment in two Oregon coastal streams. M.S. thesis, Oreg. State Univ., Corvallis. 89 p.
- Ringler, N. H., and J. D. Hall. 1975. Effects of logging on water temperature and dissolved oxygen in spawning beds. Trans. Am. Fish. Soc. 104(1):111-121.
- Rothacher, J. 1971. Regimes of streamflow and their modification by logging. p. 40-54. In Forest Land Uses and Stream Environment, Oreg. State Univ., Corvallis.
- Ruggles, C. P. 1966. Depth and velocity as a factor in stream rearing and production of juvenile coho

salmon. Can. Fish Cult. 38:37-53.

Ruttner, F. 1953. Fundaments of limnology (Transl. by D. G. Frey and F. E. J. Fry). Univ. Toronto Press. 295 p.

- Saunders, J. W., and M. W. Smith. 1962. Physical alteration of stream habitat to improve brook trout production. Trans. Am. Fish. Soc. 91(2):185-188.
- Scott, D. 1958. Ecological studies on the Trichoptera of the River Dean, Cheshire Arch. Hydrobiol. 54:340-392.
- Sekulich, P. T., and T. C. Bjornn. 1977. The carrying capacity of streams for rearing salmonids as affected by components of the habitat. Completion Rep. for Suppl. 99, USDA For. Serv. 79 p.
- Sheridan, W. L. 1962. Waterflow through a salmon spawning riffle in southeastern Alaska. U.S. Fish and Wildl. Serv. Spec. Sci. Rep. - Fish No. 407. 22 p.
- Sheridan, W. L. and W. J. McNeil. 1968. Some effects of logging on two streams in Alaska. J. For. 66(2): 128-133.
- Shetter, D. S., O. H. Clark, and A. S. Hazzard. 1946. The effects of deflectors in a section of a Michigan trout stream. Trans. Am. Fish. Soc. 76:248-278.
- Shumway, D. L., C. E. Warren, and P. Duodoroff. 1964. Influence of oxygen concentration and water movement on the growth of steelhead trout and coho salmon embryos. Trans. Am. Fish. Soc. 93(4):342-356.
- Silver, S. T., C. E. Warren, and P. Doudoroff. 1963. Dissolved oxygen requirements of developing steelhead trout and chinook salmon embryos at different water velocities. Trans. Am. Fish. Soc. 92(4): 327-343.



Smith, A. K. 1973. Development and application of spawning velocity and depth criteria for Oregon salmonids. Trans. Am. Fish. Soc. 10(2):312-316.

4

- Smith, L. L., Jr., and J. B. Moyle. 1944. A biological survey and fishery management plan for the streams of the Lake Superior north shore watershed. Minn. Dep. Cons. Div. Game and Fish, Tech. Bull. 1, 228 p.
- Smith, O. R. 1939. Placer mining silt and its relation to salmon and trout on the Pacific coast. Trans. Am. Fish. Soc. 69:135-139.
- Smith, O. R. 1941. Spawning habits of cutthroat and eastern brook trout. J. Wildl. Manage. 5(4):461-471.
- Sprules, W. M. 1947. An ecological investigation of stream insects in Algonquin Park, Ontario. Univ. Toronto Studies, Biol. 56. Publ. Ont. Fish. Res. Lab. 69:1-81.
- Stalnaker, C. B., and J. L. Arnette. 1976. Methodologies for determining instream flows for fish and other aquatic life, p. 89-138. In C. B. Stalnaker, and J. L. Arnette (eds.), Methodologies for the Determination of Stream Resource Flow Requirements: An Assessment. U.S. Fish and Wildl. Serv., Office of Biol. Serv., Washington, D.C
- Stuart, T. A. 1953. Spawning migration, reproduction and young stages of the Loch trout (<u>S. trutta</u>). Freshwater Salmon. Fish Res. Home Dep., Scotland. Rep. No. 5. 39 p.

Stuart, T. A. 1962. The leaping behavior of salmon and trout at falls and obstructions. Freshwater Salmon. Fish. Res. Rep. No. 28, 46 p. 5. 63 6

- Stuehrenberg, L. C. 1975. The effects of granitic sand on the distribution and abundance of salmonids in Idaho streams. M. S. thesis, Univ. Idaho, Moscow. 49 p.
- Surber, E. W. 1936. Rainbow trout and bottom fauna production in one mile of stream. Trans. Am. Fish. Soc. 66:193-302.
- Surber, E. W. 1951. Bottom fauna and temperature conditions in relation to trout management in St. Mary's River, Augusta County, Virginia. Va. J. Sci. 2:190-202.
- Tarzwell, C. M. 1937. Experimental evidence on the value of trout stream improvement in Michigan. Trans. Am. Fish. Soc. 66:177-187.
- Tarzwell, C. M. 1938. An evaluation of the methods and results of stream improvement in the Southwest. Trans. North Am. Wildl. Conf. 3:339-364.
- Tarzwell, C. M. 1957. Water guality criteria for aquatic life. In Bio- logical Problems in Water Pollution. U.S. Dep. Health, Educ. and Welfare, R. A. Taft San. Eng. Cent., Cincinnati, Ohio. p. 246-272.
- Tautz, A. F., and C. Groot. 1975. Spawning behavior of chum salmon (<u>O. keta</u>) and rainbow trout (<u>S. gairdneri</u>). J. Fish. Res. Board Can. 32(5):633-642.

52

" & pix e

- Tebo, L. B., Jr. 1955. Effects of siltation resulting from improper logging on the bottom fauna on a small trout stream in the southern Appalachians. Prog. Fish-Cult. 17(2):64-70.
- Tebo, L. B., Jr. 1957. Effects of siltation on trout streams. Soc. Am. For. Proc. 1956 Meeting, p. 198-202.
- Tebo, L. B., Jr. 1974. Review of selected parameters of trout stream quality. <u>In</u> Symposium on Trout Habitat Research and Management. Appalachian Consortium Press. Boone, N.C. p. 20-32.
- Terhune, L. D. B. 1958. The Mark VI groundwater standpipe for measuring seepage through salmon spawning gravel. J. Fish. Res. Board Can. 15(5):1027-1063.
- Thompson, K. 1972. Determining stream flows for fish life. <u>In</u> Proceedings, Instream Flow Requirement Workshop, Pac. Northwest River Basin Comm., Vancouver, Wash. p. 31-50.
- Thorup, J. 1966. Substrate
 type and its value as a
 basis for the delimitation
 of bottom fauna communities
 in running waters. p. 59-74.
 <u>In</u> K. W. Cummings, C. A.
 Tryon, Jr., and R. T.
 Hartman (eds.), Organism Substrate Relationships in
 Streams. Spec. Publ. No.
 4., Pymatuning Lab. of
 Ecology, Univ. Pittsburg,
 Pa.
- Trautman, M. B. 1933. The general effects of pollution on Ohio fish life. Trans. Am. Fish Soc. 63:69-72.

- Vaux, W. A. 1962. Interchange of stream and intragravel water in a salmon spawning riffle. U.S. Fish and Wildl. Serv. Spec. Sci. Rep. Fish. 405. 11 p.
- Vaux, W. A. 1968. Intragravel flow and interchange of water in a streambed. U.S. Fish and Wildl. Serv. Fish Bull. 66:479-489.
- Wallen, E. I. 1951. The direct effect of turbidity on fishes. Okla. Agric. and Mech. Col., Arts and Sci. Studies, Biol. Ser. No. 2, 48(2):27.
- Warner, K. 1963. Natural spawning success of landlocked salmon (<u>Salmo</u> <u>salar</u>). Trans. Am. Fish. Soc. 92(2):161-164.
- Warner, K., and I. Porter. 1960. Experimental improvement of a bulldozed trout stream in Northern Maine. Trans. Am. Fish. Soc. 89(1):59-63.
- Waters, B. F. 1976. A methodology for evaluating the effects of different streamflows on salmonid habitat. p. 254-266. In J. F. Orsborn and C. H. Allman (eds.), Instream Flow Needs. Vol. II. Am. Fish. Soc. Spec. Publ.
- Waters, T. F. 1969. Invertebrate drift--ecology and significance to stream fishes. p. 121-134. <u>In</u> T. G. Northcote (ed.), Symposium on Salmon and Trout in Streams. H. R. MacMillan Lectures in Fisheries. Univ. B.C., Vancouver.



Watts, F. J. 1974. Design of culvert fishways. Idaho Water Resour. Res. Inst. Rep. Proj. A-027-IDA, Moscow. p. 62.

14

- Wells, R. A., and W. J. McNeil. 1970. Effect of quality of spawning bed on growth and development of pink salmon embryos and alevins. U.S. Fish and Wildl. Serv. Spec. Sci. Rep. Fish. No. 616. 6 p.
- Wesche, T. A. 1973. Parametric determination of minimum stream flow for trout. Wyo. Water Resour. Ser. No. 37. Water Resour. Res. Inst. Univ. Wyo., Laramie. 102 p.
- Wesche, T. A. 1974. Relationship of discharge reductions to available trout habitat for recommending suitable streamflows. Wyo. Water Resour. Res. Inst., Laramie. Ser. No. 53. 71 p.
- White, R. G. 1976. Predicted effects of water withdrawal on the fish populations of the Teton River, Idaho. Completion Rep. to U.S. Bur. Reclam., For. Wildl. and Range Exp. Stn. Contrib. No. 63, Univ. Idaho, Moscow. 47 p.
- Whitmore, C. M., C. E. Warren, and P. Doudoroff. 1960. Avoidance reactions of salmonids and centrachid fishes to low oxygen concentrations. Trans. Am. Fish. Soc. 89(1):17-26.
- Wickett, W. P. 1951. The coho salmon populations of Nile Creek. Fish. Res. Board Can., Prog. Rep. (Pac.) No. 89:88-89.

- Wickett, W. P. 1954. The oxygen supply to salmon eggs in spawning beds. J. Fish. Res. Board Can. 11(6):933-953.
- Wickett, W. P. 1958. Review of certain environmental factors affecting the production of pink and chum salmon. J. Fish. Res. Board Can. 15(5):1103-1126.
- Wickett, W. P. 1962. Environmental variability and reproduction potentials of pink salmon in British Columbia, p. 73-86. <u>In</u> N. J. Wilimovsky (ed.), Symposium on Pink Salmon 1960: H. R. MacMillan Lectures in Fisheries. Univ. B.C., Vancouver.
- Wickham, G. M. 1967. Physical microhabitat of trout. M.S. thesis, Colo. State Univ., Fort Collins. 42 p.
- Ziebell, C. D. 1957. Silt and pollution. Wash. Pollut. Control Comm. Info. Ser. 57-1. 4 p.





GPO 989-357

