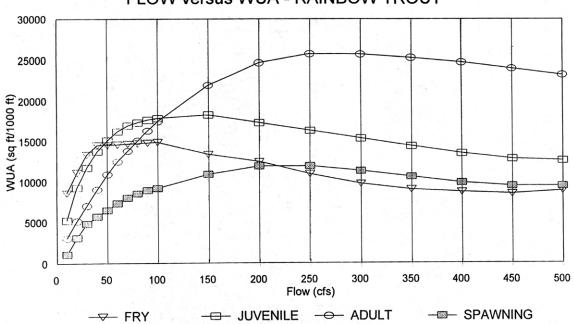
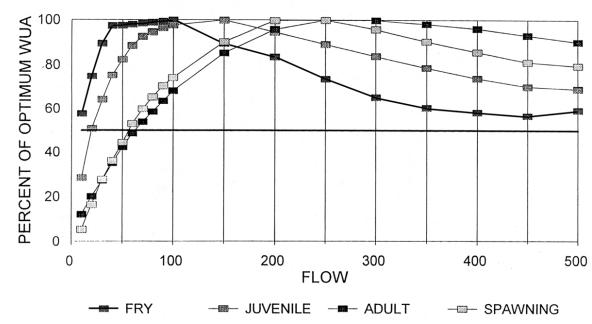
# Appendix E **Supporting Data for Fish Analysis**

### TRUCKEE RIVER, NEVADA TO BOCA FLOW versus WUA - RAINBOW TROUT



## TRUCKEE R REACH 1 - RAINBOW TROUT PERCENT OF OPTIMUM WUA v FLOW

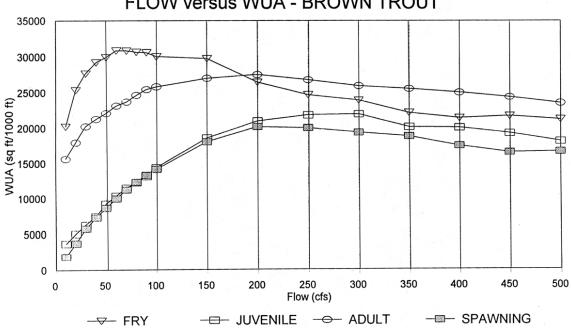


Source: California Department of Fish and Game 1996.

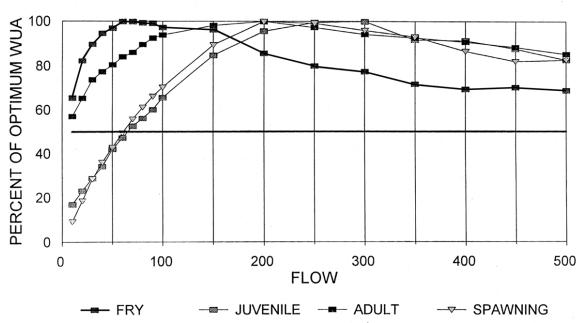
00475.00 001



#### TRUCKEE RIVER, NEVADA TO BOCA FLOW versus WUA - BROWN TROUT



## TRUCKEE R REACH 1 - BROWN TROUT PERCENT OF OPTIMUM WUA v FLOW



Source: California Department of Fish and Game 1996.

00475.00 001

